PERIO 1970 CATALOG NO. 210

1970

The industry's most complete line of marine lights, hardware and accessories



FOREWORD AND GENERAL INFORMATION

This catalog has been arranged for convenient reference by grouping the material according to its application in the marine field.

You will find illustrated herein a number of new items added to our fast growing line, indicating constant attention to changes in the marine field, our determination to keep abreast of the times and to retain the ability to supply the most desirable and modern equipment.

Of course we continue our strictest rules of adherence to highest quality and finish, fastest possible delivery and cooperation with our numerous friends and customers throughout the world.

Our products are sold only through marine supply jobbers and dealers, but we will gladly assist the boat-owner when he has need for same.

PRICES AND TERMS

Our costs are subject to change due to causes beyond our control. The prices listed herein are only intended for guidance of our jobbers and do not necessarily establish resale prices. Applicable governmental regulations, shipping costs and other complications should be considered in arriving at a fair price. All prices are subject to change without notice and are F.O.B. Miami, Florida, unless quoted otherwise. Terms are 30 days net; 2% if payment is sent 10 days from date of invoice.

We assume no responsibility or liability for any loss, damage or delay caused by strikes, fire, acts of God, or for any other cause which is unavoidable or beyond our reasonable control.

GUARANTEE

Every item bearing our trade-mark is guaranteed against defects at time of shipment. In case of defects, adjustments will gladly be made, provided the material is returned to our factory and repairs have not been attempted by other than our own workmen.

DESIGNS

For the purpose of constant improvement in our products, the designs and specifications are subject to change without notice.

RETURN GOODS

Material made to order is not returnable. Stock material is only returnable when permission has been granted by us, and is subject to a handling and refinishing charge. Shipping charges must be prepaid. Be sure to give date and number of invoice. Permission must be requested within 30 days after receipt of material.

WEIGHTS

The weights given in this catalog are not guaranteed, but have been carefully determined and should be sufficient for general purposes.

RATING

Orders from firms unknown to us and having no satisfactory commercial credit rating must be accompanied by cash or satisfactory references. C.O.D. shipments will be made if a 25% deposit is sent with order.

SHIPPING INSTRUCTIONS

Customers should send specific shipping instructions, if this is not done, we will use our own judgment in selecting route.

After delivery of goods to Carrier, we assume no responsibility for delay, loss or damage, same being beyond our control. We will, however, assist in tracing shipments upon request.

COPYRIGHT

This catalog including all of its illustrations, form and data is protected by copyright. Same may not be reproduced in other catalogs, circulars, leaflets, etc. without our written permission.







perkins perkins marine lamp and hardware corporation (ESTABLISHED 1907-INCORPORATED 1907-INCORPORATED 1907-

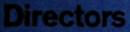
Factory and Main Office 16490 Northwest 13th Avenue • P. O. Box D Miami, Florida • 33164

> Telephone Area Code 305 - 621-7525

Cable Address "PERKO" Northmiamiflorida

Manufacturers of SHIP AND BOAT EQUIPMENT NAVIGATION LIGHTS MARINE HARDWARE FOR ALL SIZES AND TYPES OF VESSELS COPYRIGHT 1969 in U.S. and Canada by Perkins Marine Lamp and Hardware Corp.







MARVIN S. PERKINS President





WM. J. MURPHY Vice President and Gen'l Sales Manager





Staff



LEROY F. HOLLENBECK 2nd Vice President Manufacturing



JOHN P. RUSH Asst. Sales Manager



EMILY MANDELION Sales Department



-

ALLEN W. MATTHEWS, JR. Sales Department



JOHN W. LEE Export Manager



THOMAS H. THOMSON **Purchasing Agent**

11

DISTRICT SALES MANAGERS



FELIX F. TRANCHINA

Gulf Coast States Alabama to Texas and Tennessee

PACIFIC COAST AREA McCUNE WESTERN, INC. 1675 Rollins Road, Suite B2 Burlingame, Calif. 94010 McCUNE-WESTERN, INC. ASSOCIATE James Dugan 892 West 18th St. Costa Mesa, Calif. 92627 JOHN B. MERIFIELD CO., INC. 927 N. W. 50th St. P. O. Box 5429 Seattle, Wash. 98107

GULF COAST AREA

F. F. TRANCHINA COMPANY, INC. 1005-1013 Magazine St. New Orleans, La. 70130 F. F. TRANCHINA COMPANY OF TEXAS, INC. **Robert Tranchin** 2669 Myrtle Springs Ave. Dallas, Texas 72330 F. F. TRANCHINA COMPANY OF TEXAS, INC. **Robert Jones** 7123 Roos Houston, Texas 77036 F. F. TRANCHINA SALES COMPANY, INC. Frank R. Marnhout 214 N. Mendenhall Road Memphis, Tenn. 38117 F. F. TRANCHINA COMPANY, INC. Harold Bube 1121 Regent Drive Birmingham, Ala. 35226 SOUTHERN AREA HENRY S. GARTNER P.O. Box 1699 Fort Lauderdale, Fla. 33302 HENRY S. GARTNER ASSOCIATE Earl V. "Swede" Aronson 500 Brown Road Anderson, South Carolina 29621 HENRY S. GARTNER ASSOCIATE George P. Bunnell P.O. Box 611 Vero Beach, Florida 32960



ROLAND E. McCUNE California, Nevada, Utah, Colorado, Arizona, Wyoming, Southern Idaho, New Mexico, Hawaii

JOHN B. MERIFIELD Washington, Oregon, Northern Idaho, Montana, British Columbia, Alaska, Alberta

MID-ATLANTIC AREA RAYMOND J. MURPHY 946 Bayside Rockaway Point, N.Y. 11697

NEW ENGLAND AREA WM. K. CARSWELL 51 Old Road Eliot, Maine 03903

MID-WEST AREA

Eastern Division HERBERT M. HILL, JR. P.O. Box 340 Buffalo, N.Y. 14240 HERBERT M. HILL ASSOCIATE Edward Sheldon 4280 St. Paul Blvd. Rochester, N.Y. 14617 HERBERT M. HILL ASSOCIATE William Enright 4937 Pine Ridge Road Toledo, Ohio 43615

MID-WEST AREA Central Division WM. D. GREENE 945 Summit Dr. Deerfield, III. 60015

MID-WEST AREA Western Division MIDWESTERN SALES COMPANY, INC. W. Wm. Graham 7819 Wornall Road Kansas City, Mo. 64114

CENTRAL AMERICA AREA CHARLES S. ABERNATHY P.O. Box 3501 Panama, Rep. de Panama

114



HERBERT M. HILL, JA. New York State, Ohio, Western Pennsylvania, West Virginia, Michigan



HENRY S. GARTNER North and South Carolina Florida, Georgia



W. WM. GRAHAM

Iowa, Missouri, Arkansas, Okiahoma, Kansas, Nebraska The Dakotas



RAYMOND J. MURPHY New York City, Long Island, N.Y New Jackey, Eathern Recently Control Delinemers, Maryland



CHARLES S. ABERNATHY Paname

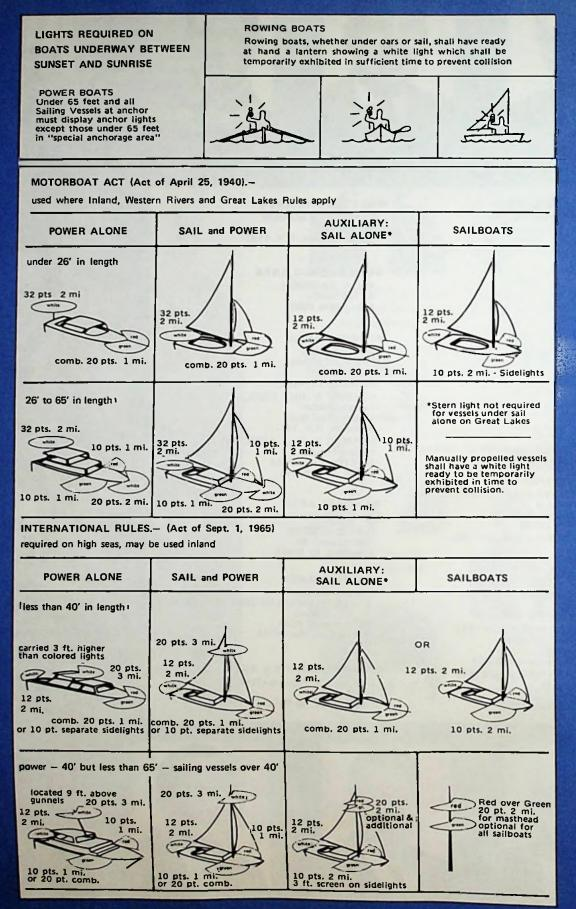


WILLIAM K. CARSWELL New England States



WILLIAM D. GREENE Ittinols, Indiana Kantucky, Minnesota

HIGHLIGHTS OF THE LAW AND REGULATIONS CG-290 JANUARY 1968



-

-

EQUIPMENT REQUIREMENTS FROM U.S. COAST GUARD (CG-290) DATED JANUARY 1968

MEASURING FOR "CLASS"

For determining "class" the length of a boat is the distance measured from end to end over the deck excluding sheer. It means a straight line measurement of the overall length from the foremost part of the vessel to the aftermost part of the vessel, measured parallel to the centerline. Bowsprits, bumpkins, rud-

ders, outboard motors and brackets, and similar fittings or attachments are not to be included in the measurement.

For additional information see "Recreation Boating Guide" (CG-340) or inquire at any Coast Guard Marine Inspection office.

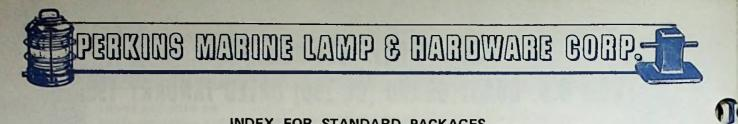
Minimum Required Equipment

EQUIPMENT	CLASS A (Less than 16 feet)	CLASS 1 (16 feet to less than 26 feet)	CLASS 2 (26 feet to less than 40 feet)	CLASS 3 (40 feet to not more than 65 feet)			
BACK-FIRE FLAME ARRESTOR	One approved devi 1940, except outbo	ice on each carburetor o pard motors.	of all gasoline engines	installed after April 25,			
VENTILATION	properly and efficient	tilator ducts fitted with ently ventilating the bilge or decked over after Ap 110° F.	s of every engine and fu	el-tank compartment of			
BELL	None.*	None.* One, which when struck, produces bell-like tone of full round characteris					
LIFESAVING	purpose water safe	e preserver, buoyant ve ty buoyant device, or bu being towed on water sk	oyant cushion for each	One approved life pre- server or ring buoy for each person on board.			
WHISTLE	None.*	One hand, mouth, or power operated, audible at least 1/2 mile.		One power operated, audible at least 1 mile.			
FIRE EXTINGUISHER_ PORTABLE When NO fixed fire extinguishing system is installed in machinery space(s).	able fire extingui- outboard motorbo- length and not car if the construction	type approved hand port- sher. (Not required on at less than 26 feet in rying passengers for hire of such motorboats will trapment of explosive or vapors.)	type approved hand portable fire extin- guishers; OR At least One B-11 type,	At least Three B-1 type approved hand portable fire extin- guishers; OR At least One B-1 type Plus One B-11 type approved hand portable fire ex- tinguisher.			
When fixed fire extinguishing system is installed in machinery space(s).	None.	None.	At least One B-1 type approved hand portable fire extin- guisher.	At least Two B-1 type approved hand port able fire extinguishers OR At least One B-11 type approved hand portable fire extin guisher.			

Fire extinguishers manufactured after 1 January 1965 will be marked, "Marine Type USCG Type Size Approval No. 162-028"

*NOTE.-Not required by the Motorboat Act of 1940; however, the "Rules of the Road" require these Vessels to sound proper signals.

** NOTE.—Toxic vaporizing-liquid type fire extinguishers, such as those containing carbon tetrachloride or chlorobromomethane, are not accepted as required approved extinguishers on uninspected vessels (private pleasure craft).



INDEX FOR STANDARD PACKAGES

NOTE - By Ordering In Units of Standard Packages, Your Orders Could Be Filled and Shipped Much Faster.

FIG. NO.	SIZE	PAGE	STANDARD PACKAGE	FIG. NO.	SIZE	PAGE	STANDARI
24		46	10	196		47	100*
27		57	10	197		147	5 pr.
28		57	10	211		150	10
33		57	10	212		150	10
34		57	10	218		124	5
36	-	57	10	219	Consultation (124	5
43	#1 thru #7	129	10	220		124	5
51		129	10	221		124	5
52		46	10	233		118	10 pr.
60		131	100*	234		9	10
61	nh ra Ann	131	100*	235		9	10
62		131	100*	236	#1	113	10
66		86	5	236	#3 & #4	113	5
86		86	5	237	#1, #2, #3	112	10
90	in a start and	131	100*	237	#4	112	5
95	#0 & #1	128	10	238		112	10
100		129	10	239		112	10
101		129	10	243		150	10
105		50	10	244		104	10
114		131	100*	247		104	10
115		131	100*	252	#1 thru #7	104	10
116		131	100*	252	#8 & #9	104	5
17		131	100*	253		104	5
118		131	100*	254		105	5
119	4", 5", 6"	108	5	255		51	10
20		146	5 pr.	258		150	10
21		47	100*	263		76	5
22		146	5 pr.	266		76	5
24		76	5	271		149	10 pr.
48		110	5 sets	275		54	10
49		149	5	295		95	10
55		123	10	298		95	10
56		131	100*	304		51	5
62		88	1 doz.	307		137	1 doz
63		47	100*	310		51	10
64		47	100*	315	Station Control of Station	71	10
65		47	100*	316		51	10
67 78		88	1 doz.	321		50	10
184		141	25	323		71	5
		55	10	324		71	5

5



*Minimum Quantity

PERKING MARINE LAMP & DARDWARE BORP.=

INDEX FOR STANDARD PACKAGES

FIG. NO.	SIZE	PAGE	STANDARD PACKAGE	FN
325				
325		133	10 sets	5
		74	12	5
328		95	10	5
330		72	10	5
334		73	10	5
335		73	10	5
336		73	10	5
338		71	5	E
339		71	5	5 5 5 5 5 5 5 5 5 5 5 5 5 5 5 5 5 5 5
342		76	5 pr.	5
				-
343		124	5	
344		111	5	į
345		105	5	
346		46	5	
349		88	1 doz.	
			1 002.	-
358		126	20	
363		76	5	
366		50	10	
381		50	10	
395		130	10	
				-
396		135	10	1
398		135	10	
405		45	5	
407	#2	104	10	
407	#2A & #3	104	5	
_				1
411		137	1 doz.	
414		76	10	
414-A		76	10	
423		113	5	
424		54	10	
424			10	
405		87	10	
435			10	
447		113	5	
454		154	6	
468		154	6	
469		154	10	
1		1000	0.67	-
472		45	10	
476		154	3 kits*	
490		49	10	
492		105	10 pr.	
495		5	10	
502		105	10 pr.	
503		102	5	
505		102	5	
506				
		102	10	
509		102	10 *Mini	imum Quantity

FIG. NO.	SIZE	PAGE	STANDARD PACKAGE
515		102	10
519		47	1 doz.
520		101	5
525		105	10
526	1½", 2"	100	5
526	Balance	100	1
528	¾" thru 2"	100	5
528	21/2", 3"	100	1
531		49	10
544-A		107	10
546		108	5 pr.
550		72	10
554		141	25
556		149	5 pr.
559		141	25
562		127	50
564		128	25
565		128	25
566	2", 3", 4½"	106	10
566	6", 7½"	106	5
572	4½"	107	10
572	5½", 6½", 8"	107	5
574		140	5
575		143	5
576		141	10
577		141	10
578		130	10 pr.
606	#1 & #1½	132	10
606	#2	132	5
610		145	20
611		128	25
612	#1 & #2	132	24
612	#3 thru #6	132	12
613	#1 & #2	132	24
613	#3 thru #5	132	12
626		48	5
627		48	5
629		48	5
634		128	25
635		145	10
647	Carlo Car	48	5
659		132	25
669		111	5 sets
679		95	10
688		50	10
Y			

VII

PERKINS MARINE LAMP & HARDWARE GORP;

INDEX FOR STANDARD PACKAGES

1-

FIG. NO.	SIZE	PAGE	STANDARD PACKAGE		FIG. NO.	SIZE	PAGE	STANDARD PACKAGE
692		95	10		896		131	100*
693		89	10		898		131	100*
694		48	5		900		131	100*
697		123	10		901		131	100*
704		77	5		906		131	100*
705		77	5		907		131	100*
709		77	5		917		131	100*
714		76	5		924		148	5 pr.
719		144	10		925		145	10
721		77	5		929		148	20 pr.
722		77	5		931		71	2
729		76	5		933		134	5 sets
732-SS		126	10		934		144	10
732 Cad.		126	25		935		144	10
737		76	5		937		144	10
747		46	10		947		140	5
749		45	10		948		139	10
751		45	10		949		139	10
754		126	25		950		148	5 pr.
765		106	10		951-PC		147	5 pr.
766	-	106	5		951-SC		148	5 pr.
767		108	10 pr.		952		146	5 pr.
768		148	10 pr.		954		144	10
769		123	10		956		140	10
770		144	10		957		140	5
772		148	10 pr.		958		145	10
775		115	10		959		145	10
776		143	5		961		96	10
786		54	10		967		123	10
789		70	See page		973		119	5
808		147	5 pr.		975		145	10
826		100	5		977		119	5
827		100	10		978		139	10
841		143	10	2 2 1 2	979		149	10
842		132	50		981		119	5
850		106	10		987		147	5 pr.
851		106	10		988		147	5 pr.
852		108	10 pr.	-	989		119	5
854		115	10		990		119	5
861		124	5		991		130	100*
863		124	5		992		119	5
	#0 & #1	127	50		993		119	5
	#2	127	25		994		130	100*
	#1	127	25		995		130	100*
882	#2	127	10		996		130	100*

*Minimum Quantity VIII PERKINS MARINE LAMP & DARDWARE CORP.=

INDEX FOR STANDARD PACKAGES

FIG. NO.	SIZE	PAGE	STANDARD PACKAGE	FIG. NO.	SIZE	PAGE	STANDARD PACKAGE
997		130	100*	1228	and have	116	10 pr.
998		149	10	1229		115	10
999		147	5 pr.	1230		5	10
1017		105	5	1231		115	10
1041	-	132	50	1232		112	10
1042		132	50	1234		115	10
1043	#0 & #1	114	10	1235		112	10
1043	#2	114	5	1238		72	10
1051		142	10	1239		5	10
1053		140	5	1240		109	10 pr.
1056		141	25	1241		128	25
1058		148	20 pr.	1242		127	50
1062		72	5	1243		125	10
1063		142	5	1244		115	5
1064		142	5	1245		101	5
1065		141	10	1246		110	20
1069		72	5	1247		123	10
1101		139	10	1249		130	50
1102		139	10	1250	3" & 4½"	106	10
1103		143	5	1250	6"	106	5
1105		139	10	1253		108	10 pr.
1006		145	10	1255	#1	128	25
1108		142	5	1255	#2	128	10
1110		145	10	1256		125	25
1112		142	5	1257		108	10 pr.
1113		142	5	1261		125	25
1131		54	10	1262		116	10 pr.
1132		54	10	1263		116	10 pr.
1177		141	10	1267		117	10 pr.
1188		107	10	1268		117	10 or.
1189		54	10	1269		117	10 pr.
1190		54	10	1271		72	10 pr.
1191		54	10	1275		102	10
1198		149	10	1277		128	25
1199		140	20	1285		116	10 pr.
1200		106	10	1286		116	10 pr.
1204		106	10	1287		140	20
1207		120	10	1288		128	25
1208 1216		120 142	10 10	1289 1292		132 108	25 10 pr.
			10				
1216-B	and the second s	142	5				
1220		143	10	1293		146	5 pr.
1221		115 115	10	1296		128	25
1222			10 pr.	1297		128	10
1223		108		Paranet -	-		
1224		114	20 10	1298 1299		120	10
1225	#0 & #1	114		6400		110	10
1225	#2	114	5 50	6400		103	10
1226		126 116	10 pr	1	*Minimu	m Quantity	
1227		110	to pr.	IX		anduantity	

EBKING MADINE LAMP & DABDWARE GORP:

COMBINATION BOW LIGHTS

Zamak Die Castings – Chromium Plated Red and Green Fresnel Lenses New Delrin Non-Corrosive D. C. Electric Socket Complete with 12 Volt 6 C. P. Bulb Wired Ready For Splicing

THE "FUTURA"-Fig. 1215

Smooth Attractive Styling Compatible With Our Deck Ventilators – Figs. 866,867, etc. Invisible Mounting Holes in Base, Assembled With One Bolt Inside Staff Socket.

Each	Height Inches	Width Inches	Length Inches	Staff Socket Inches	Weight Pounds
\$7.50	2-3/8	3-3/4	5-1/2	3/4	1-1/4

*

THE "FUTURA"-STUDDED-Fig. 1284

With two 12–24 Studs Projecting 2 Inches Complete With Washers and Hex. Nuts.

Each \$8.00	Height Inches 2-3/8	Width Inches 3-3/4	Length Inches 5-1/2	Staff Socket Inches 3/4	Weight Pounds 1-5/16

THE "HEFTY"-Fig. 1217

A Hefty Light For a Sturdy Boat - They Go Together.

Each \$7.50	Height Inches 3-3/8	Width Inches 3-5/8	Length Inches 6-3/4	Staff Socket Inches 3/4	Weight Pounds 1-3/8
\$7.50	3-3/6	3-576	0-3/4	3/4	1-3/6

THE "ROCKET"-Fig. 1260

Always a Popular Light With That Clean Forward Look. Invisible Mounting Holes.


Each \$7.75	Height Inches 2-3/8	Length Overall Inches 9-3/4	Height Lens Inches 1-1/2	Flagpole Socket Inches 3/4	Weight Pounds 1-3/8
----------------	---------------------------	--------------------------------------	-----------------------------------	-------------------------------------	---------------------------

SPARE PARTS FOR PAGE

Spare lenses \$.95 each. Spare Delrin Sockets Fig. 24, \$.65 each. Spare bulbs, see Fig. 337 No. 11 \$.28 each. Flag Staffs, for Figs. 1215, 1217, 1284 see Fig. 1230. \$3.20 each. Flag Staff for Fig. 1260 see Fig. 1239, \$3.60 each.



Fig. 1215






Fig. 1217



Fig. 1260





erking marine lamp & Dardware Corp.

COMBINATION BOW LIGHTS

Zamak Die Castings – Chromium Plated – Red and Green Fresnel Lenses – New Delrin Non Corrosive D.C. Electric Socket – Complete with 12 Volt 6 C.P. Bulb – Wired Ready for Splicing

THE "RANGER"-Fig. 1218

Always a popular light for small boats, it has a top rebulbing feature.

Each \$6.85	Height Inches 3-3/8	Size Base Inches 6-1/4x3-7/8	Height Lens Inches 2-1/2	Staff Socket Inches 3/4	Weight Pounds 3/4
----------------	---------------------------	---------------------------------------	-----------------------------------	----------------------------------	-------------------------



Fig. 1218 "RANGER"

THE "GUIDE"-Fig. 1202

Has invisible mounting holes in base. Light quickly assembled with one bolt inside staff socket.

Each \$8.75	Height Inches 2-3/4	Width Inches 7-1/2	Length Inches 5	Staff Socket Inches 3/4	Weight Pounds 1-5/8	

THE "GUIDE"-Fig. 1203

Complete with base flange for quick mounting. 3 screw holes.

Designed with wide contours for modern broad decked boats.

Each	Height Inches	Width Inches	Length Inches	Staff Socket Inches	Weight Pounds	
\$9.60	3	7-1/2	5-3/4	3/4	1-3/4	

Price does not include flag staff, see Fig. 1239.



Front View

Fig. 1203 With Base Flange

SPARE PARTS FOR PAGE

Spare Lenses \$.95 each. Spare Delrin Sockets, Fig. 24, \$.65 each. Spare Bulbs, see Fig. 337 No. 11, \$.28 each. Flag Staff for Fig. 1218, see Fig. 1230, \$3.20 each. Flag Staff for Fig. 1202 and 1203, see Fig. 1239, \$3.60 each. Spare rebulbing feature for Fig. 1218, consisting of plate and D. C. Socket, \$1.75 each.

•



Fig. 1202 Without Base Flange EDKING MADINE LAMP & DADIWABE CODP



Fig. 1146 "LITTLE JOE"



Fig. 1160 "SALTY"





Fig. 1236





"LITTLE JOE" COMBINATION BOW LIGHT-Fig. 1146

Zamak Die Casting - Chromium Plated - With 12 Volt, 6 C.P. Bulb

Each \$5.45	Height Inches 2-1/4	Base Inches 4-3/8x2-3/8	Height Lens Inches 1-7/8	Staff Socket Inches 1/2	Weight Ounces 7	
\$5.45	2-1/4	4-3/822-3/0	1-770	112	'	

Spare miniature bayonet socket, \$.65 each. Spare lenses, \$.95 each. Spare bulbs, see Fig. 56 No. 4, \$.50 each. Flag staff, see Fig. 495. Size No. 1

"SALTY" COMBINATION BOW LIGHT-Fig. 1160

All Brass – Chromium Plated – With 12 Volt, 6 C.P. Bulb Red and Green Fresnel Lenses. Double Contact Electric Socket.

- 🛧 -

The Flag Staff Socket is removable to permit quick rebulbing

Each	Height Inches	Length Base Inches	Width Base Inches	Height Lens Inches	Weight Pounds
\$12.50	3	8	4-3/4	2-1/2	5/8

Spare lenses, \$.95 each. Spare electric socket, \$.95 each.

COMBINATION BOW LIGHT-Fig. 1236

Zamak Die Casting – Chromium Plated – Self Contained Battery Type – with Flag Pole Socket and Switch – For Single Cell Flashlight Battery

- * ---

With red and green fresnel lenses, miniature socket and bulb. Battery not included. Alkaline batteries are recommended for longer life.

f et Weight is Pounds 1-1/8

Spare lenses, \$.95 each. Spare bulb, see Fig. 56, 1.3 volts, \$.38 each.

COMBINATION BOW LIGHT FOR SAIL BOATS-Fig. 1144 Wrought Brass - Electric

-*--

For mounting on forward part of mast. Complete with red and green fresnel lenses and double contact electric socket.

Chromium Plated Each	Height Overall Inches	Diam. Body Inches	Height Lens Inches	Weight Pounds
\$11.00	4-3/4	2-3/4	2-1/2	3/8

Spare lenses, \$.95 each. Spare electric socket, \$1.10 each. EBKINS MABINE LAMP & DABDWABE COBP,

FLAG STAFF-Fig. 1239

Zamak Die Casting - Chromium Plated

Attractive structural design adds a great deal of class to the bowlight.

Has neoprene "O" ring for firm grip in staff socket.

Each	Length Overall Inches	Diameter of Base Inches	Weight Ounces
\$3.60	12	3/4	10
Standard package	10 -		

Standard package 10 pieces

FLAG STAFF-Fig. 1230

Ultra Modern Dynaform Taper Design Zamak Die Cast Chromium Plated

Neoprene Rubber "O" Ring in base for holding in Flag Pole socket.

Each	Length Overall Inches	Diameter Base Inches	Weight Ounces
\$3.20	14	3/4	8

Standard package 10 pieces

FLAG STAFF-Fig. 495

Brass - Chromium Plated

With eyes for flag halyard. Sizes No. 2 and 3 have rubber "O" ring for firm fit in socket.

No.	Each	Length Inches	Diam. Base Inches	Weight Ounces
1	\$4.40	14	1/2	2
2	5.00	14	3/4	3
3	5.30	18	3/4	6

Standard package 10 pieces.

1000

WOOD FLAG STAFF-Fig. 496 Solid Mahogany - Varnished

No.	Each	Length Overall Inches	Diam. Base Inches	Weight Ounces
2	\$4.20	14	3/4	2-1/2
3	4.60	18	3/4	3-1/2
4	5.35	18	1	5
5	5.75	24	1	6
6	8.75	30	1-1/4	9-1/2
7	10.60	36	1-1/4	14
8	14.00	48	1-1/4	27

With brass ferrule, add \$1.00 each. With chromium ferrule, add \$1.30 each.

STERN FLAG STAFF-Fig. 580

Brass - Chromium Plated with Walnut Ball

Complete with base and spring operated button for quick detachment from base.

*

No.	Each	Length Overall Inches	Diameter Pole Inches	Dimensions Base Inches	Weight Pounds
23	\$10.25	24	3/4	3-3/8x2-1/4	3/4
	10.75	30	3/4	3-3/8x2-1/4	7/8

Fig. 495

Fig. 1239

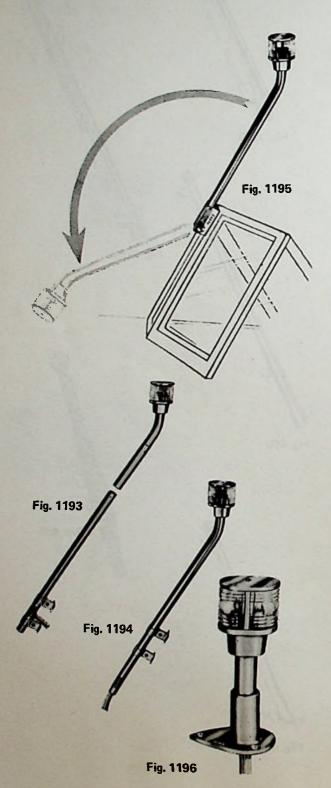
Fig. 1230



Fig. 580

COMBINATION BOW

Here's a dual purpose fitting designed with a compartmented globe section each of which contains a bulb. When the forward compartment is illuminated, the light serves as a bow light which easily meets the requirements for a 20 point light mounted at least 3' above the colored side or combination light. When both compartments are illuminated, it serves as a 32 point anchor light visible all round the horizon.



As a 20 point Bow Light

FOLD DOWN ASSEMBLY - Fig. 1195

For Windshield Mounting – Brass Pole – Chromium Plated – Stainless Steel Mounting Bracket – Complete with 2 Bulbs, 12 volt.

Each \$19.75	Length Overall Inches 20	Mounting Bracket Inches 1-11/16 x 3	Diameter Tubing Inches 3/4	Weight Pounds 7/8
------------------------	-----------------------------------	--	-------------------------------------	-------------------------

*-----

Glare Shield for above, see Fig. 1192.

PULL-APART ASSEMBLY - Fig. 1193

For Windshield Mounting – Brass Pole – Chromium Plated – Stainless Steel Mounting Brackets – Cap for Lower Section – Complete with 2 Bulbs, 12 Volt.

Electric connectors are inside tubing. Contact is made when upper section is mounted.

No.	Length Overall Inches	Each	Height Bottom Section Inches	Width Brackets Inches	Diameter Tubing Inches	Weight Pounds
2	24	\$22.00	16	1	3/4	1-1/4
3	30	22.95	16	1	3/4	1-1/2

Glare Shield for above, see Fig. 1192.

FIXED ASSEMBLY - Fig. 1194

For Windshield Mounting – Brass Pole – Chromium Plated – Stainless Steel Mounting Brackets – Wires May be Through Side or Out Bottom of Tubing – Complete with 2 Bulbs, 12 Volts

- * ---

No.	Length Överall Inches	Each	Width Brackets Inches	Diameter Tubing Inches	Weight Pounds
2	24	\$17.25	1	3/4	1
3	30	18.20	1	3/4	1-1/8

Glare Shield for above, see Fig. 1192.

FIXED ASSEMBLY - Fig. 1196

For Hard Top Mounting – Brass Pole – Chromium Plated – Complete with 2 Bulbs, 12 Volt

*----

No.	Each	Height Overall Inches	Size Base Inches	Weight Pounds
1	\$10.15	6	3 x 2	3/4
2	11.10	12	3 x 2	1

ELECTRIC LAMP FOR ALL ABOVE SEE FIG. 56 NO.4

LENGTHS OTHER THAN ABOVE, SUPPLIED TO ORDER ONLY, PRICE AND DELIVERY 'ON APPLICATION, IN MANUFACTURING QUANTITY. AND ANCHOR LIGHTS

This unit saves time and money for builders and do-it-yourself owners. The light is completely wired and color coded for three position switch. Bulbs are 12 volt miniature bayonet type readily obtainable at auto and marine supply stores.

This combination bow and anchor light feature can be supplied immediately in the products appearing below. Other assemblies to meet specific requirements can be made to order. Patent No. 3344264



IMPROVED FOLD DOWN

VARIABLE ANGLE ASSEMBLY – Figs. 1181, 1182 & 1184 For Windshield Mounting – Chromium Plated – Complete with Two 12 Volt Bulbs

This light can be adjusted to suit any probable angle of windshield or top. Bracket is serrated to hold desired angle.

Complete Each	Brackets Only Each	Height Overall Inches	Diameter Tubing Inches	Weight Ounces
\$12.95	\$1.35	13-1/2	3/4	13

Fig. 1181 for flat windshield or horizontal frame, dimensions, Width (A), 2" — Height (B), 5/8".

Fig. 1182 for V-type windshield. Dimensions, Width (A), 2" - Height (B), 5/8".

Fig. 1184 for flat or V-type center posts of windshield, dimensions, Width (A), 5/8" - Height (B), 2-1/4".

MAST ASSEMBLY - Fig. 1183

With Round Flange Mounting Base – Chromium Plated – Complete with Two 12 Volt Bulbs

Each	Height Inches	Diameter Base Inches	Weight Ounces
\$8.60	2-3/4	1-15/16	8

- 🛧 -

MAST ASSEMBLY - Fig. 1197

For Mounting Into Masthead or Over a Staff – Brass Mounting Tube – Chromium Plated – Complete with Two 12 Volt Bulbs

Each	Height Overall Inches	O.D. Tubing Inches	Length Tubing Inches	Weight Ounces
\$6.60	3-1/2	3/4	1	6

GLARE SHIELD - Fig. 1192

For Combination Bow and Anchor Lights - 18-8 Stainless Steel

Supplied with 2 stainless steel self tapping screws. Bottom of light is pre-drilled for easy installation of shield.

Each	Dimensions Inches	Weight Ounces
\$1.35	4-5/8 x 3-3/8	1-1/4

NOTE—This shield cannot be supplied with Figs. 1183 and 1196 except in manufacturing quantities.

Spare lenses for all above lights, \$.60 each. Spare Electric Sockets, Miniature Bayonet, \$.95 each. Three Position Switches, see Fig. 366.

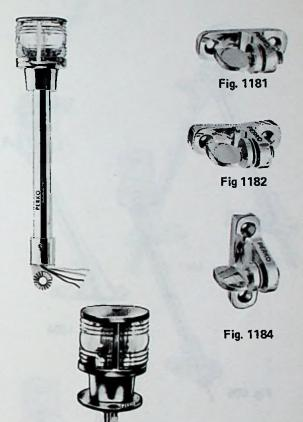
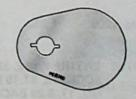


Fig. 1183







IMPROVED Stern Pole Lights For Deck Mounting

TO COMPLY WITH INLAND RULES ON "WHITE LIGHT AFT"

HIGH INTENSITY FRESNEL GLOBES, ALL BRASS 3/4" DIAMETER POLE, CAST METAL BASE AND GLOBE HOLDER ALL DUAL CHROMIUM PLATED.* NEW DELRIN NON-CORROSIVE D.C. ELECTRIC SOCKET. WITH 12 VOLT, 6 C.P. BULB – WIRED.

FIGS. 1233 and 1294

Bases and Globe Holders are Zamak Die Castings

Fig. 1233 Base, Length 3-3/4", Width 2-1/8" Fig. 1294 Base, Length 3-3/4", Width 1-5/8"

Size No.	Maximum Length Inches	Fig. 1233 Each	Fig. 1294 Each	Weight Pounds
1	20	\$10.15	\$10.15	1-1/8
2	24	10.75	10.75	1-1/4
3	30	11.70	11.70	1-1/2
4	36	12.65	12.65	1-3/4

FIGS. 605 and 645

Fig. 605 has Wrought Brass Base. Fig. 645 has Pressure Cast Silicon Bronze Base. Globe Holders on both are Zamak Die Castings.

Fig. 605 Base, Length 3-3/8", Width 2-1/4" Fig. 645 Base, Length 3-3/4", Width 1-5/8"

Size No.	Maximum Length Inches	Fig. 605 Each	Fig. 645 Each	Weight Pounds
1 2	20	\$11.40	\$13.75	1-1/8
	24	12.00	14.35	1-1/4
3	30	12.95	15.30	1-1/2
4	36	13.90	16.25	1-3/4

FIG. 1209 - REMOVABLE

Has Two Prong Electric Plug in bottom of Pole for Electric Socket in Base. Pole is instantly removable for stowing away.

Connections are tight friction type, no springs. Supplied with Bronze Cap for Base when Pole is removed. Base is Wrought Brass, Length 3-3/8", Width 2-1/4".

Size No. 1 2 3 4	Length Overall Inches 20 24 30 36	Each \$15.75 16.35 17.30 18.25	Weight Pounds 7/8 1 1-1/4 1-1/2
	30		1 1-1/4 1-1/2

Fig. 1209

NOTES-ENTIRE PAGE, SPARE GLOBES SEE FIG. 248-P. SPARE DELRIN ELECTRIC SOCKETS, \$1.15 EACH. SPARE BASES, \$4.50 EACH. SPARE BULBS, FIG. 337 NO. 11, \$.28 EACH.

*DUAL CHROMIUM PLATING MEANS, TWO COATS OF COPPER, ONE COAT OF NICKEL AND TWO COATS OF CHROMIUM.

Fig. 1233





IMPROVED FIG. 1206

Base and Globe Holder Are Zamak Die Castings.

The Improvement is a New Globe of Higher Intensity, Greater Distance, and our New Delrin Non-Corrosive D.C. Electric Socket.

Base, Length 3-3/4", Width 2-1/8"

No.	Maximum Length Inches	Each	Weight Pounds
1	20	\$11.00	1-1/8
ż	24	11.60	1-3/8
3	30	12.55	1-3/4
4	36	13.50	2

Flag Pole Socket only \$4.50 each - Spare Electric Sockets, \$1.15 each, Spare Globes, \$.75 each.

TELESCOPING TYPE-Fig. 1148 Improved

Base and Globe Holder are Zamak Die Castings. Improvement Same as Fig. 1206 Above.

The vertical height of this light is adjustable from a minimum of 6 inches to a maximum of 52 inches. Illustration shows two adjusting nuts; height can be changed at either point. Light is designed to extend above most obstructions such as navy tops, standing passengers, etc.

Each	Diameter Lower Tubing Inches	Dimensions Base Inches	Weight Pounds	
\$17.50	3/4	3-3/4 x 2-1/8	2	

*

ALL BRASS-Fig. 609

Every Metal Part of this Light is Brass. Supplied with Connector. The Globe is High Intensity Fresnel.

No.	Maximum Length Inches	Chromium Plated Each	Weight Pounds
1	20	\$15.50	1-1/4
2	24	16.10	1-1/3
3	30	17.05	1-1/2
4	36	18.00	1-3/4

Spare Globes, see Fig. 604-P. Flag Pole Socket only \$4.50 each.

LITTLE JOE-Fig. 1147

High intensity Fresnel Ball Globe. Anodized Aluminum Pole and Globe Holder. Zamak Die Cast Base, Chromium Plated with Connector, Wired.

- *

No.	Maximum Length Inches	Each	Diameter Pole Inches	Dimensions Base Inches	Weight Ounces
2	24	\$9.35	3/4	3x2	12
3	30	9.85	3/4	3×2	14


- 🛨 -

Spare Globes, See Fig. 604-P.

HALYARD EYES—Figs. 234 & 235 For Metal Flag Poles — White Nylon

For quick attachment of flag. Fits 3/4 inch diameter poles.

Fig. 234, \$.15 each. Fig. 235, \$.55 each. Standard Package, — 20 pieces.





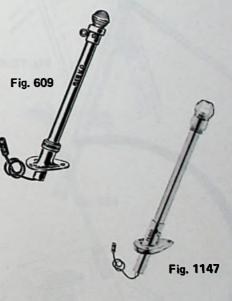
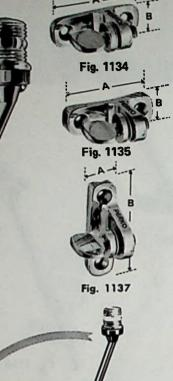




Fig. 234

With Brass Snap Fig. 235 Erkons marine lamp & Dardware Corp.



POLE LIGHTS FOR WINDSHIELD MOUNTING 360 DEGREE CLEAR OR WHITE LIGHT – FOLD DOWN TYPE

IMPROVED FOLD DOWN

VARIABLE ANGLE ASSEMBLY—Figs. 1134, 1135 & 1137 Die Cast Zamak Base and Globe Holder — Brass Pole — Chromium Plated — Complete with 12 Volt, 6 C.P. Bulb

This light can be adjusted to suit any probable angle of windshield or top. Bracket is serrated to hold desired angle. Electric socket is our new Delrin Non-Corrosive type.

ckets Height nly Overall ach Inches 1.35 13-1/2	Diameter Tubing Inches 3/4	Weight Ounces 13
	nly Overali ach Inches	nly Overall Tubing ach Inches Inches

Fig. 1134 for flat Windshield or Horizontal Frame. Dimensions, Width (A) - 2", Height (B) - 5/8". Fig. 1135 for V-type Windshield. Dimensions, Width (A) - 2", Height (B) - 5/8". Fig. 1137 for flat or V-type Center Posts of Windshield. Dimensions, Width (A) - 5/8", Height (B) - 2-1/4".

IMPROVED FIG. 1258 For Flat or V-Type Windshield

Zamak Globe Holder – Brass Pole – Chromium Plated Stainless Steel Mounting Bracket – New Delrin Non-Corrosive D.C. Socket – Complete with 12 Volt, 6 C.P. Bulb

Each	Length Overall Inches	Mounting Bracket Inches	Weight Pounds
\$14.25	20	1-1/16 × 3	7/8

IMPROVED-Fig. 1259

For Flat or V-Type Windshield

Stainless Steel Mounting Bracket – Zamak Globe Holder – Brass Pole – Chromium Plated

Bayonet D.C. Socket – Complete with 12 Volt, 6 C.P. Bulb The improvement is a new globe of higher intensity, greater distance, and our new Delrin Non-Corrosive Socket.

Each	
614.25	

Length Overall Inches

20

Mounting Bracket Inches 1-1/16 x 3

Weight Pounds 7/8

SPARE PARTS

Spare Globes for Figs. 1134, 1135, 1137 and 1258, see Fig. 248-P. Spare Globes for Fig. 1259 \$.75 each. Spare Electric Sockets for all above, \$1.15 each.

Fig. 1259

ig. 1258

For Windshield or Transom Mounting - Chromium Plated 1-3/4 Inch Fresnel Globe - Stainless Steel Brackets -With 12 Volt. 6 C.P. Bulb - Improvement is our New Delrin Non-Corrosive D.C. Electric Socket

Wired ready for installation. With adjustable brackets for mounting on transom. Width of bracket is 1 inch. Pole diameter is 3/4 inch.

No.	Length Overall Inches	Each	Weight Pounds
1	20	\$10.90	7/8
2	24	11.50	1
3	30	12.45	1-1/8
4	36	13.40	1-1/4

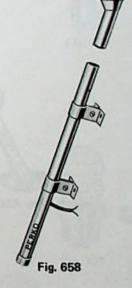
Fig. 687

IMPROVED "PULL-A-PART" POLE LIGHT-Fig. 658

For Windshield Mounting - Chromium Plated - With 12 Volt, 6 C.P. Bulb - Stainless Steel Brackets - Improvement is our New Delrin Non-Corrosive D.C. Electric Socket

Complete with two mounting brackets, glare shield and waterproof cap for lower portion when disassembled. Pole is 3/4 inch brass tubing. Globe is 1-3/4 inch in diameter, Fig. 248-P. Height of bottom section is 16 inches. Bracket width is 1 inch. Wired ready for installation.

No.	Length Overall Inches	Each	Weight Pounds
2	24	\$15.65	1-1/4
3	30	16.60	1-1/2
4	36	17.55	1-3/4





225⁰ Bow Shield Fig. 507



135⁰ Stern Shield Fig. 508

INTERNATIONAL SHIELDS-Figs. 50	7 & 508
Heavy Gauge Plastic	

For use with all lights using the 1-3/4 inch or 2-1/2 inch globe. Figs. 248-P and 250.

STERN OR ANCHOR LIGHTS FOR TOP OR MAST MOUNTING

360 DEGREE CLEAR OR WHITE LIGHT NEW DELRIN NON-CORROSIVE D.C. ELECTRIC SOCKET



12

404 ia.





HIGH INTENSITY TYPE-Fig. 404 All Brass - Chromium Plated

Spare Globes, see Fig. 604-P. - + -

STANDARD TYPE-Fig. 422

All Brass - Chromium Plated

No.	Each	Height Inches	Diameter Globe Inches	Diameter Base Inches	Weight Ounces
1	\$ 9.25	6	1-3/4	2-3/8	7
3	11.00	12	1-3/4	2-3/8	15

Diameter Base

Inches

2.3/8

Weight Ounces

7

Spare Clear Globes, see Fig. 248-P. With Colored Globes, Fig. 250, add \$2.00 each.

ECONOMY TYPE-Fig. 455

Die Cast Zamak - Chromium Plated

No.	Each	Height Inches	Diameter Globe Inches	Size Base Inches	Weight Ounces
1	\$6.60	6	1-3/4	3x2-1/8	12
2	7.15	9	1-3/4	3x2-1/8	15

-*-

- 🖈

Spare and Colored Globes, see above.

STANDARD STREAMLINE TYPE-Fig. 438

All Brass - Chromium Plated

Each	Height Inches	Diameter Globe Inches	Síze Base Inches	Weight Ounces
\$9.75	6	1-3/4	3-3/8x2-1/4	6

Spare and Colored Globes, see above.

TRUE-BEAM TYPE-Fig. 421

Die Cast Zamak Top and Base - Brass Tubing - Chromium Plated - Magnifying Globe for High Intensity

-*-

HeightGlobeBEachInchesInches\$8.80121-1/23x2	hes Ounces
--	------------

Spare Globes, \$.75 each.

STAINLESS STEEL TYPE-Fig. 966

18-8 No. 304 S.S. - Polished with Clear High Intensity Magnifying Globe

- + -

Each	Height Inches	Diameter Globe Inches	Diameter Base Inches	Weight Ounces
\$8.25	6	1-1/2	2-1/2	6

Spare Globes, \$.75 each.



Fig. 455



Fig. 421





Fig. 438

PERKING MARINE LAMP & HARDWARE COR

POLE LIGHT-Fig. 491

Brass - Chromium Plated - Clear Fresnel Globe - Double **Contact Socket**

No.	Each	Diameter Globe Inches	Height Overall Inches	1.D. Neck Inches	Weight Ounces
1	\$8.00	1-3/4	5	3/4	5
2	8.60	2-1/2	5-1/4	3/4	14

-*

Spare Globes No. 1, see Fig. 248-P. Spare Globes No. 2, see Fig. 250.

MAST LIGHTS-Figs. 362 & 371

Cast Bronze - Fresnel Globe - Double Contact Socket

Fig. 362 - Tapped for 1/2 inch pipe. Fig. 371 - Flat base drilled for two flat head screws.

Fig.	Bright Brass Each	Chromium Plated Each	Diam. Globe Inches	Height Overall Inches	Diam. Base Inches	Wt. Lbs.
362	\$9.50	\$11.00	1-3/4	3-1/4	2-1/8	1/2
371	8.25	10.00	1-3/4	2-7/8	2-1/8	3/8

Spare Clear Globes see Fig. 248-P With Red, Green, or Blue Globe, add \$2.00 each. See Fig. 250. -*-

POLE OR MAST LIGHT-Fig. 428

All Brass - Chromium Plated - Threaded Fresnel Globe **Bayonet Double Contact Socket**

Each	Diam. Neck Inches	Height Overall Inches	Weight Pounds
\$8.35	1-1/4	4-1/4	1/2

Spare Clear Globes See Fig. 248-P. With Colored Globes, See Fig. 250.

MAST AND YARDARM LIGHT-Fig. 103

Cast Bronze - Clear Fresnel Globe - Medium Screw Socket

- * -

Threaded for 1/2 inch pipe. Will accommodate 15 watt 2-1/8 inch diameter bulb.

Plain Bronze Each	Chromium Plated Each	Height Overall Inches	Diam. Globe Inches	Wt. Lbs.
\$11.25	\$16.00	6	3	2

Spare clear globes fig. 249, \$3.50 each. Spare sockets fig. 222, No. 1, \$1.10 each. With double contact socket fig. 276, add \$1.00 each.

MAST LIGHTS-Figs. 488 & 489 Cast Bronze - Clear Fresnel Globe - Medium Screw Socket

-*

Fig. 488 threaded 1/2 inch I.P.S.

Fig. 489 drilled for mounting on mast truck.

Plain Bronze Each	Height Overali Inches	Diam. Base Inches	Size Globe Inches	Opening in Globe Inches	Wt. Lbs.
\$10.50	6	2-5/8	5-1/2x2-5/8	1-7/8	0

Spare clear globes fig. 77, \$3.00 each. With red, green or blue globe, add \$1.25 each. Spare electric sockets see Fig. 222.





Fig. 362











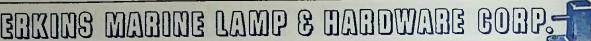






Fig. 375

STERN OR ANCHOR LIGHTS-Fig. 112

Cast Bronze - With Fig. 106 Threaded Globe for Bulb Up to 2-3/8 Inch Diameter Inclusive

Equipped with clear fresnel globe and fig. 222 No. 1 medium screw electric socket.

Plain Bronze Each	Chromium Plated Each	Height Overall Inches	Diam. Base Inches	Size of Globe Inches	Weight Pounds
\$16.00	\$22.50	8-3/4	3-1/8	5 x 3·1/2	3-3/4

STERN OR ANCHOR LIGHTS-Fig. 375 **Cast Bronze**

Equipped with 360 degree clear fresnel lens and double contact electric socket. Any height desired can be secured by placing required length of 1 inch brass pipe at joint marked 'A". These parts have standard 1 inch pipe thread.

Plain Bronze Each	Chromium Plated Each	Spare Fig. 2 Eac	261	Spare Socket Fig. 52 Each	
\$21.00	\$28.00	\$3.3	20	\$.60	
Height Overall Inches	Diam. Base Inches	Diam. Body Inches	Height Lens Inches	Weight Pounds	
7	3-1/2	3-1/2	3-5/16	2-3/4	

MAST LIGHTS-Fig. 521 **Cast Bronze**

Equipped with 360 degree clear fresnel lens and double contact electric socket. Extra long neck.

*

Plai Bron Eac	nze	Chromium Plated Each	Spare Lens Fig. 261 Each	Spare Soc Fig. 52 Each	ket
\$17.	00	\$22.75	\$3.20	\$.60	
Height Overall Inches	Diam. Body Inches	Height Lens Inches	Inside Length Neck Inches	Inside Diam. Neck Inches	Weight Pounds
6-3/4	3-1/2	3-5/16	2-1/2	1-1/4	2

MAST LIGHTS-Figs. 145 & 309

Cast Bro	nze – Wi	th Medium	Screw So	ocket -	Fig. 106 Clear
Threaded	Globe -	- For Bulb	s up to	2-3/8 1	nch Diameter
Inclusive	Plain	Height	Size	Taop	ed for

*

Fig.	Bronze Each	Overall	Globe	Pipe Size	Wt. Lbs.
145	\$21.00	7-3/8	5x3-1/2	1/2	3-1/4
309	13.00	6-1/2	5x3-1/2	1/2	2.1/2

- * -

Fig. 309 in Polished, Chromium Plated Finish, add \$5.00 each.

SPARE PARTS - ENTIRE PAGE

Spare clear globes for Figs. 112, 145, 309, \$4.20 each. Figs. 112, 145, 309 with red, green, blue or amber globes, add \$2.25 each. Figs. 375, 521 with red, green, blue or amber lens, add \$2.00 each. Spare medium screw sockets for Figs. 112, 145, 309, \$1.05 each. Figs. 112, 145, 309 with D.C. Socket, add \$1.00 each.

Figs. 375, 521 with medium screw socket, add \$2.25 each. Spare guards for Fig. 145, \$7.50 each.



Fig. 521



Fig. 309 without Guard



with Cast Guard



Perkins Marine LAMP & Dardware Corp.

HIGH INTENSITY SIDE LIGHTS WITH FRESNEL LENSES

Fig. 955

18-8 STAINLESS STEEL - POLISHED WITH NON-CORROSIVE D.C. BAYONET SOCKET AND STAINLESS STEEL SCREWS. RED AND GREEN LENSES. MEETS U.S.C.G. AND INTERNATIONAL RULES OF 10 POINTS, 112-1/2 DEGREES EQUIPPED WITH 12 VOLT 6 C.P. BULB INSTALLED 1 MILE VISIBILITY

Due to increasing boat population and more night running the importance of proper light visibility is being stressed more than ever by the U.S.C.G., various associations and agencies. This light has been produced to meet the need while retaining its small compact size.

Fresnel lenses have been proven to be far superior to other types in marine use.

Per Pair	Length Inches	Width Inches	Depth Inches	Weight Per Pair Ounces
\$12.50	4-1/8	2-1/4	1-1/2	6

Spare lenses \$.60 each. Spare sockets, \$.65 each.

HIGH INTENSITY STERN LIGHTS – Fig. 939 18-8 No. 304 Stainless Steel - Polished 12 Points – 112-1/2 Degrees – Clear Lens

For Flush Mounting in Transom Visibility Rating 2 Miles Rebulbing Thru Front or Back

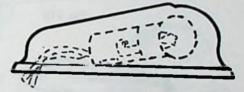
With Neoprene installation gasket. Bulb supplied is 12 volt, 15 C.P. . . . It is not a special type-but a new type, long life bulb readily available in auto supply stores. Used as standard equipment by one of the largest manufacturers of automobiles.

Each	Dimensions Overall Inches	Depth	Weight Pounds
\$11.75	5-3/16 x 3-3/8	1-1/2	1/2


NOTE-not available in 6 or 32 volts. Spare Bulb \$.60 each. Spare lens with gasket, \$.75 each. Spare Nylon socket with connectors, \$.90 each. Spare Installation Gaskets, \$.50 each.



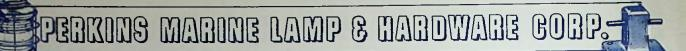
Øb



END VIEW OF REAR AND OUTLINE OF SOCKET INSTALLATION. DRILL SMALL HOLE FOR WIRE ONLY.

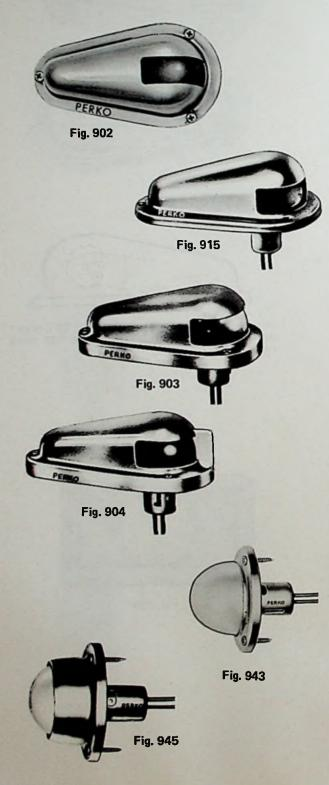






STAINLESS STEEL INTERNATIONAL NAVIGATION LIGHTS

18-8 NO. 304 STAINLESS STEEL – POLISHED DOUBLE CONTACT BAYONET TYPE ELECTRIC SOCKET WITH STAINLESS STEEL SELF TAPPING SCREWS FOR MOUNTING



SIDE LIGHTS-Fig. 902 10 Points 112-1/2 Degrees - Red and Green Lenses For mounting on side of deck house or hull.

Length Inches	Width Inches	Depth Inches	Weight Per Pair Ounces	
4	2-1/8	1-1/2	7	
	Inches	Inches Inches	Inches Inches Inches	Length Width Depth Per Pair Inches Inches Inches Ounces

SIDE LIGHTS-Fig. 915

10 Points – 112-1/2 Degrees – Red and Green Lenses For Mounting on Deck or Top of Deck House

Per Pair \$12.80	Length Inches 4	Width Inches 2-1/8	Depth Inches 1-1/2	Weight Per Pair Ounces 7	
-------------------------------	-----------------------	--------------------------	--------------------------	-----------------------------------	--

BOW LIGHT-Fig. 903

20 Points - 225 Degrees - Clear Lens

Each	Length Inches	Width	Height Inches	Weight Ounces
\$6.40	4	2-1/8	1-1/2	3-1/2

*

COMBINATION BOW LIGHT-Fig. 904 20 Points - 225 Degrees - Red and Green Lenses

Each	Length Inches	Width Inches	Height Inches	Weight Ounces	
\$7.15	4	2-1/8	1-1/2	3-1/2	

BOW LIGHT-Fig. 943

20 Points - 225 Degrees - Clear Lens

For mounting on vertical surfaces. Especially desirable for sailboats.


Each \$5.15	Height of Light Inches 1-3/8	Diameter of Base Inches 2-1/4	Diameter of Neck Inches 3/4	Length Neck Inches 7/8	Weight Ounces 3
		A Care and a	-		

TRANSOM STERN LIGHT-Fig. 945

12 Points - 135 Degrees - Clear Lens

Each \$5.15	Height of Light Inches 1-3/8	Diameter of Base Inches 2-1/4	Diameter of Neck Inches 3/4	Length Neck Inches 7/8	Weight Ounces 3

Spare Globes, Clear, Red or Green (Fig. 74-P) \$.75 Each. Spare D.C. Sockets (Fig. 52) \$.60 Each. Spare Red and Green Special Globe for Fig. 904-\$1.30 Each. 6 C.P. Bulbs recommended for above lights.



STAINLESS STEEL INTERNATIONAL NAVIGATION LIGHTS

18-8 NO. 304 STAINLESS STEEL – POLISHED DOUBLE CONTACT BAYONET TYPE ELECTRIC SOCKET WITH STAINLESS STEEL SELF TAPPING SCREWS FOR MOUNTING

Height Light Inches 1-3/8 Diameter Base Inches

2 - 1/4

Diameter Neck Inches 3/4

Length Neck Inches 7/8

Fig. 963

Weight Each Ounces 3

SIDE LIGHTS-Fig. 962 10 Points - 112-1/2 Degrees - Colored Lenses

For mounting on side of deck house or hull.

\$10.20 Per Pair

- * -

SIDE LIGHTS-Fig. 963 10 points-112½ Degrees-Colored Lenses

For mounting on deck or top of deck house.

\$10.20 Per Pair

- 🚖 -

BOW OR MASTHEAD LIGHT-Fig. 964 20 Points – 225 Degrees – Clear Lens

\$5.10 Each

+

STERN LIGHT-Fig. 965 12 Points - 135 Degrees - Clear Lens

\$5.10 Each

+-

BOW LIGHT—Fig. 944 20 Points — 225 Degrees — Clear Lens Height Overall 6". Diameter Base 2-1/2". Weight 6 oz.

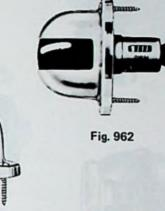
\$8.25 Each

+

COMBINATION BOW LIGHT-Fig. 972 20 Points - 225 Degrees - Red and Green Lenses

\$5.75 Each

Spare Globes, Clear, Red or Green (Fig. 74-P) \$.75 Each Spare D.C. Sockets (Fig. 52) \$.60 Each Spare Red and Green Special Globe for Fig. 972—\$1.30 Each 6 C.P. Bulbs recommended for above lights.










Fig. 944





EBRING MADINE LAMP & DADDWADE GODP.

ZAMAK INTERNATIONAL NAVIGATION LIGHTS

ZAMAK DIE CASTINGS – CHROMIUM PLATED DOUBLE CONTACT BAYONET TYPE ELECTRIC SOCKETS WATERTIGHT

Neck Has 1/2 Inch Female Pipe Thread For Mounting On Pipe. Base Drilled for Wood Screws for Mounting Directly to Deck, Cabin Top and Cabin Sides.



Fig. 1278



Fig. 1280



Fig. 1279

Fig. 1281

BOW OR MASTHEAD LIGHTS—Fig. 1279 20 Points — 225 Degrees — Clear Lens

SIDE LIGHTS—Fig. 1278 10 Points — 112-1/2 Degrees Colored Lenses 1 Red and 1 Green

STERN LIGHTS-Fig. 1280 12 Points - 135 Degrees - Clear Lens

Fig. 1278 1279 1280	Per Pair \$12,35	Each \$7.00 7.00	Length Overall Inches 4-7/8	Width Overall Inches 2-5/8	Weight Pounds 1 1	Weight Per Pair Pounds 2-1/4
Fig. 1278 1279 1280	Height Lens Inches 2-1/8 2-1/8 2-1/8	Hei Lig Inc 2-1 2-1	ht	Diam. Flange Inches 2-5/8 2-5/8	Diam. Neck Inches 7/8 7/8 7/8 7/8	Length Neck Inches 1-3/16 1-3/16 1-3/16

ANCHOR OR RANGE LIGHTS – Fig. 1281 32 Points – 360 Degrees – Clear Lens

Each	Height Lens Inches	Height Light Inches	Diam. Flange Inches	Diameter Neck Inches	Length Neck Inches	Weight Pounds
\$5.50	2-1/8	2-3/8	2-5/8	7/8	1-3/16	5/8

BOW LIGHT-Fig. 1201

20 Points - 225 Degrees - Clear Lens

This is Fig. 1279 mounted on brass tubing and an attractive base.

Each \$9.0 0	Height Overall Inches 8	Dimensions Base Inches 3 x 2-1/8	Weight Pounds 1	
------------------------	----------------------------------	---	-----------------------	--

ADJUSTABLE LIGHTS

Fig. 1282 Bow Light & Fig. 1283 Stern Light

When boats of classes A or 1 operate in international waters, the rules require a 225 degree 20 point clear bow light mounted 36 inches higher than the combination red and green light forward. Also a 135 degree 12 point clear stern light aft. Height is 36 inches.

Each \$16.25	Height Lens Inches 2-1/8	Dimensions Base Inches 3-3/4 x 2-1/8	Weight Pounds 2-3/4
-----------------	-----------------------------------	---	---------------------------

Mounting base for Figs. 1279, 1280, 1281 see Fig. 938. Spare globes – Clear, Red or Green Fig. 186-P \$.90 each. Spare D.C. Sockets Fig. 52, \$.60 each.





BRONZE INTERNATIONAL NAVIGATION LIGHTS

CAST BRONZE -- PLAIN OR CHROMIUM PLATED DOUBLE CONTACT BAYONET TYPE ELECTRIC SOCKETS WATERTIGHT

Neck Has 1/2" Female Thread for Mounting on Pipe - Drilled for Wood Screws for Mounting Directly to Deck, Cabin Top and Cabin Sides.

SIDE LIGHTS-Fig. 910 10 Points - 112-1/2 Degrees Colored Lenses 1 Red and 1 Green

Plain Bronze Per Pair	Chromium Plated Per Pair	Lens		Overall	Neck	Nečk	Weight Per Pair Pounds
\$25.00	\$31.50	2-1/8	5	2-5/8	15/16	1.1/4	2-1/2

- 🛨 --

For mounting on side of deck house or hull.

BOW OR MASTHEAD LIGHTS-Fig. 911 20 Points - 225 Degrees - Clear Lens

STERN LIGHTS-Fig. 912 12 Points - 135 Degrees - Clear Lens

ANCHOR OR RANGE LIGHT-Fig. 913

32 Points - 360 Degrees - Clear Lens

Fig.	Plain	Chromium	Height	Weight
	Bronze	Plated	Lens	Each
	Each	Each	Inches	Pounds
911	\$12.50	\$15.75	2-1/8	1-1/8
912	12.50	15.75	2-1/8	1-1/8
913	9.50	11.75	2-1/8	7/8
Fig.	Height	Diameter	Diameter	Length
	Light	Neck	Flange	Neck
	Inches	Inches	Inches	Inches
911	2-1/2	7/8	2-5/8	1-3/16
912	2-1/2	7/8	2-5/8	1-3/16
913	2-3/8	7/8	2-5/8	1-3/16

Spare Globes - Clear, Red or Green Fig. 186-P \$.90 each. Spare D. C. Sockets, Fig. 52, \$.60 each.

MOUNTING BASE-Fig. 938

For International Lights - Brass

Plain Each	Chromium Plated Each	Diam. Overall Inches	Pipe Thread Inches	Weight Ounces
\$2.65	\$3.85	2-3/8	1/2	3

 \star

- * -

BATTERY ANCHOR LIGHT-Fig. 48

All Brass - With Switch and Bulb - Switch Enclosed in Watertight Cover

Uses ordinary 1-1/2 volt dry cell such as Eveready No. 6 or equal. Bulb is Fig. 53, 1.35 volts, .06 amps.

PolishedChromiumBrassPlatedHeightEachEachInches\$23.50\$27.5010-1/2	Diam. Base Inches 3	Weight Pounds 1-1/4	
---	------------------------------	---------------------------	--

With battery, add \$2.75 each. With red, green or blue globe, add \$1.00 each. Spare globes, see Fig. 250 Spare bulbs, \$.48 each.



Fig. 911





Fig. 910



Fig. 912



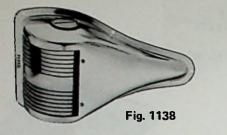
Fig. 938







EBIXING MARINE LAMP & HARDWARE GOR



ALL BRASS STREAMLINE SIDE LIGHTS-Fig. 1138

With Flush Type Rebuibing Feature Bayonet Double Contact Socket Red and Green Fresnel Lenses 10 Points – 112½ Degrees

Polished Chromium Extreme Brass Plated Height Per Pair Per Pair Inches \$41.00 \$43.00 6-3/16	Extreme Length Inches 9-5/8	Height Lens Inches 4·1/4	Weight Pounds 3-1/4
--	--------------------------------------	-----------------------------------	---------------------------

- ★ -

Spare lenses, see Fig. 259 Class 2. Spare electric sockets, see Fig. 52. Spare rebulbing feature, \$3.85 each. Specify finish.

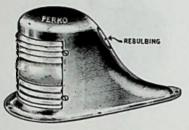


Fig. 1139

ALL BRASS STREAMLINE BOW LIGHT-Fig. 1139

With Flush Type Rebulbing Feature Bayonet Double Contact Socket Clear Fresnel Lens

Polished Brass Each \$25.00	Chromium Plated Each \$26.50	Extreme Height Inches 5-1/8	Extreme Length Inches 9-1/2	Height Lens Inches 4-1/4	Weight Pounds 2
--------------------------------------	---------------------------------------	--------------------------------------	--------------------------------------	-----------------------------------	-----------------------

Spare lenses, see Fig. 260 Class 2. Spare electric scckets, see Fig. 52. Spare rebulbing feature \$3.85 each. Specify finish.

Can be supplied with a 1 inch Flag Pole Socket. Add \$1.25 each.

 \star

COMPACT STREAMLINE SIDE LIGHTS-Fig. 1264

Zamak Die Casting – Chromium Plated With Delrin Non-Corrosive D. C. Socket Red and Green Fresnel Lenses 10 Points – 112½ Degrees

Chromium Plated Por Pair \$9.60	Longth Ovorall Inchos 5-1/2	Height Overall Inches 3-1/8	Thickness Inches 1-3/4	Weight Per Pair Pounds 1-3/4	
	0.14	0.170	1-3/4	1-3/4	

Spare lenses, \$.95 each. Spare Electric Sockets, \$.65 each.

COMPACT STREAMLINE BOW LIGHTS-Fig. 1265

Zamak Die Casting – Chromium Plated With Delrin Non-Corrosive D. C. Socket Clour Fresnel Lans 20 Points – 225 Degrees

Chromhun Plated Linch #6.76	Langth Overall Inchos	Width Overail Inches	Height Overall Inches	Weight Pounds
40,70	6-1/4	3-7/8	3-1/4	3/4

6

tipara lamaa, \$1,80 annt. Bpara alautrio makuta, \$,86 annt.



Fig. 1264



EBKINS MABINE LAMP & DABDWARE COBP.

ROYAL COMBINATION BOW LIGHT-Fig. 89

Sheet Metal - Galvanized Steel or Brass 20 Points - 225 Degrees -**Bayonet Double Contact Electric Socket Red and Green Fresnel Lenses**

Polished Chromium Galv. Brass Plated Height Each Each Each Inches \$16.50 \$23.50 \$26.00 3-3/4	Width Inches 4-1/4	Lens Inches 3-5/16	Weight Pounds 1-1/4	
--	--------------------------	--------------------------	---------------------------	--

-*

Spare Lenses, see Fig. 259, Cl. 1.

ROYAL SIDE LIGHTS-Fig. 91

10 Points - 112½ Degrees **Bayonet Double Contact Electric Sockets Red and Green Fresnel Lenses**

Class	Galv. Per Pair	Polished Brass Per Pair	Chromium Plated Per Pair	Height Inches	Height Lens Inches	Weight Per Pair Pounds
1	\$24.00	\$37.50	\$42.00	4-1/4	3-5/16	1-3/4
2	24.50	38.00	42.50	5	4-1/4	2
3	26.50	41.50	45.50	6	5-3/16	3

- ★ -

Spare Lenses, see Fig. 259.

ROYAL BOW LIGHT-Fig. 98

20 Points - 225 Degrees **Bayonet Double Contact Electric Socket Clear Fresnel Lens**

Class	Galv. Each	Polished Brass Each	Chromium Plated Each	Height Inches	Height Lens Inches	Weight Pounds
1	\$12.00	\$18.75	\$21.00	4-1/4	3.7/16	1
2	12.25	19.00	21.25	5	4-1/4	1-1/2
3	13.25	20.75	22.75	6	5-3/16	2

 \star

Spare Lenses, see Fig. 256.

ROYAL STERN LIGHTS-Fig. 99

12 Points - 135 Degrees **Bayonet Double Contact Electric Socket Clear Fresnel Lens**

Class	Galv. Each	Polished Brass Each	Chromium Plated Each	Height Lens Inches	Height Overall Inches	Weight Pounds
1	\$12.00	\$18.75	\$21.00	3-7/16	4-1/4	1
2	12.25	19.00	21.25	4-1/4	5-1/4	1-1/2
3	13.25	20.75	22.75	5-3/16	6	2

Spare Lenses, see Fig. 269

NOTES

Spare double contact adapters for above lights, specify Fig. 138, \$3.50 each. Figs. 98 and 99 with red, green or amber lens, add \$3.50 each.







Fig. 91



Fig. 98 **BOW LIGHT**





EBKING MARINE LAMP & HARDWARE CORP.



Fig. 268

Fig. 265

SPREADER FLOODLIGHT-Fig. 268

All Brass - Chromium Plated - Sealed Beam - 6-12 Volts

A fully watertight unit for flood-lighting decks, anchorages, docks or sails.

6 Volt Each \$15.50	12 Volt Each \$15.50	Diameter Overall Inches 4-5/8	Depth Inches 4-1/4	Mounting Plate Inches 5-5/8 x 3/4	Weight Pounds 1-1/4
C	-1-1		2 A	0.00h	

Spare sealed beam units, 6 or 12 volts, \$3.20 each 12 volt will be shipped unless otherwise specified

"JUNIOR" SPREADER LIGHT-Fig. 277

All Brass - Chromium Plated - With 12 Volt, 6 C.P. Bulb

-*-

For small sail boats with limited electrical facilities.

Each	Diameter Overall Inches	Depth Inches	Size Mounting Plate Inches	Weight Ounces
\$7.25	3	3	3-1/8 x 7/8	5

Can be furnished with 15 C.P. Bulb, add \$.25 each.

"NON-FOULING" SPREADER LIGHT-Fig. 265

All Brass - Chromium Plated - With 12 Volt, 6 C.P. Bulb

- 🛨 -

For mounting flush to spreader, will not foul sheets or halyards. Has many other uses aboard the boat.

Each	Diameter Overall Inches	Depth Inches	Weight Ounces
\$5.00	2-3/4	1.1/8	2-1/2

MEAL AND ABSENT LIGHT-Fig. 329

Cast Bronze - Watertight - Double Contact Bayonet Socket

For mounting on yardarm. Supplied with two fresnel globes, one blue, the other clear, Fig. 250.

Chromium Plated Each	Size Base Inches	Length Overall Inches	Diam. Globe Inches	Wt. Lbs.
\$27.50	3-3/8 × 1-3/4	9	2-1/2	2

Bulbs, see Fig. 337 all sizes listed.

ELECTRIC COMPASS LIGHT-Fig. 707

Brass - Chromium Plated

To be mounted on compass box for illuminating compass at night.

-*-

Chromium Plated Each	Height Overall Inches	Weight Ounces	
\$6.00	8	5	



Fig. 277

Fig. 329





NAVIGATION LIGHTS WITH FRONT DOOR SHEET METAL – GALVANIZED STEEL OR BRASS OIL OR ELECTRIC

ELECTRIC SOCKET IS BAYONET DOUBLE CONTACT TYPE

COMBINATION BOW LIGHT-Fig. 0-1

20 Points – 225 Degrees Red and Green Fresnel Lenses

Galvanized Each \$27.50	Polished Brass Each \$35.00	Height Less Ring Inches 9-3/8	Base Dimensions Inches 5x5-1/2	Height Lens Inches 3-5/16	Weight Pounds 3-5/8
-------------------------------	--------------------------------------	---	---	------------------------------------	---------------------------

- 🛨

SIDE LIGHTS-Figs. 0-4 and 0-8

10 Points – 112½ Degrees Red and Green Fresnel Lenses

Fig.	Galv. Per Pair	Polished Brass Per Pair	Height Less Ring Inches	Base Dimensions Inches	Height Lens Inches	Weight Per Pair Pounds
0-4	\$48.00	\$66.00	10-1/2	5-1/4x5-1/4	4-1/4	6-1/4
0-8	51.00	69.00	12-1/4	5-5/8x5-5/8	5-3/16	8

 $\mathbf{+}$

BOW LIGHTS-Figs. 0-5 and 0-9

20 Points - 225 Degrees

Fig.	Galv. Each	Polished Brass Each	Height Less Ring Inches	Base Dimensions Inches	Height Lens Inches	Weight Pounds
0-5	\$24.00	\$33.00	10-1/2	5 x5-1/2	4-1/4	3
0-9	25.50	34.50	12-1/4	5-1/2x6-1/8	5-3/16	4
NOT	: The abo	ove area of v	isibility apol	lies only to elec	tric bow	lights.

-

SIDE LIGHTS-Figs. 0-40 and 0-80

10 Points – 112½ Degrees – Electric Only Red and Green Fresnel Lenses

Fig.	Galv. Per Pair	Polished Brass Per Pair	Height Less Ring Inches	Base Dimensions Inches	Height Lens Inches	Weight Per Pair Pounds
0-40	\$34.00	\$49.50	7-1/4	5-1/8×5-1/8	4-1/4	5-1/2
0-80	38.00	53.00	8-1/2	5-5/8×5-5/8	5-3/16	7

*

BOW LIGHTS-Figs. 0-50 and 0-90

20 Points – 225 Degrees – Electric Only Clear Fresnel Lens

Fig. 0-50 0-90	Galv. Each \$17.00 19.00	Polished Brass Each \$24.75 26.50	Height Less Ring Inches 7-3/8 8-1/2	Base Dimensions Inches 5 x5-1/2 5-1/2x6-1/8	Height Lens Inches 4-1/4 5-3/16	Weight Pounds 2-3/4 4	
----------------------	-----------------------------------	---	---	---	---	--------------------------------	--

Figs. 0-1, 0-4, 0-5, 0-8, 0-9, Specify oil or electric otherwise oil only will be shipped. Bow lights with red, green, blue or amber lens, add \$3.50 each.

Spare comb. or side lenses, see Fig. 259.

Spare clear bow lenses, see Fig. 260.

Spare oil founts, Fig. 582, \$3.50 each.



Fig. 0-1



Fig. 0-5 - Class 2 Fig. 0-9 - Class 3



Fig. 0-50 - Class 2 Fig. 0-90 - Class 3

NOTES AND SPARE PARTS



Fig. 0-4 - Class 2 Fig. 0-8 - Class 3



Fig. 0-40 - Class 2 Fig. 0-80 - Class 3

Spare oil burners, see Fig. 246. Spare oil wicks, see Fig. 302. Spare electric sockets, see Fig. 276. Spare electric socket supports, \$1.10 each. Spare mounting brackets, \$1.75 each.



NAVIGATION LIGHTS WITH BOTTOM OPENING

SHEET METAL - GALVANIZED STEEL OR BRASS **OIL OR ELECTRIC - SPRING TYPE FOUNT** ELECTRIC SOCKET IS BAYONET DOUBLE CONTACT OR MEDIUM SCREW TYPE





Fig. 17 Class 2 Fig. 19 Class 3





Fig. 97 Class 2 Fig. 102 Class 3



Fig. 18 Class 2

Fig. 20 Class 3

Fig. 4

SPARE PARTS Comb. or side lenses, see Fig. 259.

Bow lenses, see Fig. 256. Stern lenses, see Fig. 269. Oil founts, see Figs. 286 and 733. Oil burners, see Fig. 246. Oil wicks, see Fig. 302. Electric adapters, see Figs. 291 and 292. Mounting brackets, \$1.75 each. NOTES

Fig. 5

COMBINATION BOW LIGHT-Fig. 1

20 Point - 225 Degrees - Red and Green Fresnel Lenses

Fig. 1	Oil	Galvanized Each \$21.00	Polished Brass Each \$30.00	Height Inches 9	Height Lens Inches 3-5/16	Weight Pounds 2-5/8
-----------	-----	-------------------------------	--------------------------------------	-----------------------	------------------------------------	---------------------------

Double Contact Electric-Specify Fig. 1-A

This light will not accommodate medium screw socket for navigational purposes. - * -

SIDE LIGHTS-Figs. 17 and 19

10 Points - 112-1/2 Degrees - Red and Green Fresnel Lenses

Fig. 17 19	Oil	Galvanized Per Pair \$37.00 38.50	Polished Brass Per Pair \$55.00 60.00	Height Inches 10-1/2 12-1/2	Height Lens Inches 4-1/4 5-3/16	Weight Pounds 5-1/2 7-1/2
19	Oil	38.50	60.00	12-1/2	5-3/16	7-1/2

Double Contact Electric-Specify Fig. 17-A or 19-A Medium Screw Electric-Specify Fig. 17-B or 19-B

BOW LIGHTS-Figs. 18 and 20

20 Points - 225 Degrees - Clear Fresnel Lens

Fig. 18 20	Oil Oil	Galvanized Each \$18.50 19.25	Polished Brass Each \$27.50 30.00	Height Inches 10-1/2 12-1/2	Height Lens Inches 4-1/4 5-3/16	Weight Pounds 3 3-1/2
------------------	------------	--	---	--------------------------------------	---	--------------------------------

*

Double Contact Electric-Specify Fig. 18-A or 20-A Medium Screw Electric-Specify Fig. 18-B or 20-B

STERN LIGHTS-Figs. 97 and 102

12 Points - 135 Degrees - Clear Fresnel Lens

Fig. Galvanized Brass Hei Each Each Incl 97 Oil \$18.50 \$27.50 10- 102 Oil 19.25 30.00 12-	nes Inches Pounds 1/2 4-1/4 3
--	----------------------------------

*

Double Contact Electric-Specify Fig. 97-A or 102-A Medium Screw Electric-Specify Fig. 97-B or 102-B

SIDE LIGHTS-Fig. 4

10 Points - 112-1/2 Degrees - Electric Only - Red and **Green Fresnel Lenses**

Class	Galvanized Per Pair	Polished Brass Per Pair	Height Inches	Height Lens Inches	Weight Per Pair Pounds
2	\$30.00	\$47.00	7-1/4	4-1/4	5
3	32.00	53.00	8-1/2	5-3/16	7

BOW LIGHTS-Fig. 5

20 Points - 225 Degrees - Electric Only - Clear Fresnel Lens

C'ass	Galvanized Each	Polished Brass Each	Height Inches	Height Lens Inches	Weight Pounds Each
2	\$15.00	\$23.50	7-1/4	4-1/4	2-1/2
3	16.00	26.50	8-1/2	5-3/16	3-1/4

Bow or Stern Lights with red, green or amber lens, add \$3.50 each. Figs. 4 and 5 supplied with double contact socket unless medium screw is specified.

EBKINS MARINE LAMP & DARDWARE CORP.

ANCHOR LIGHT-Fig. 0-2

32 Points - 360 Degrees - Clear Fresnel Lens - Oil or Electric

		Galvanized	Polished Brass Each	Height Inches	Diam. Base Inches	Height Lens Inches	Weight Pounds
Fig.		Each	E acri	Inches	Incues	thenes	Founds
0-2	Oil	\$14.25	\$20.00	8-5/8	4-1/2	3-5/16	2

For Double Contact Electric-Specify Fig. 0-2A. For navigational purposes this light will not accommodate a medium screw socket.

ANCHOR LIGHT-Fig. 0-6

32 Points – 360 Degrees – Clear Fresnel Lens – Oil or Electric

Fig.		Gaivanized Each	Polished Brass Each	Height Inches	Diam. Base Inches	Height Lens Inches	Weight Pounds
06	Oil	\$17.75	\$27.00	11-3/4	5-5/8	4-1/4	3

For Double Contact Electric-Specify Fig. 0-6A. For Medium Screw Electric-Specify Fig. 0-6B.

10-DAY OIL ANCHOR LIGHT-Fig. 596

360 Degree Clear Fresnel Lens - Latched Swivel Fount

At least 10 days of continuous light on one filling of good grade kerosene. Wick is non-carbonizing type.

-*-

Polished Brass Each	Height Lens Inches	Height Overall Inches	Diam. Fount Inches	Capacity Fount Pints	Weight Pounds
\$42.00	4-1/4	14	7	3-1/2	4-1/2

- -

Fig. 596-A as illustrated, \$19.80 each.

NAVY OR LIFE BOAT LANTERN-Fig. 49

Oil Burning - Hinged Top - Clear Globe

Gaivanized Each	Polished Brass Each	Height Inches	Size of Globe inches	Weight Pounds	
\$27.00	\$33.00	11	4x6-1/2	3	

SAIL BOAT SIDE LIGHTS-Fig. 69

10 Points - 112-1/2 Degrees - Red and Green Fresnel Lenses

Fig. 69	Oil	Galvanized Per Pair \$36,50	Polished Brass Per Pair \$50.00		Extreme Height Inches 9	Diam. of Base Inches 4-1/4	Weight Per Pair Pounds 4
------------	-----	-----------------------------------	--	--	----------------------------------	-------------------------------------	-----------------------------------

For Double Contact Electric-Specify Fig. 69-A.



Fig. 0-2 Junior



Fig. 0-6 Senior





Fig. 596

Fig. 596A





Fig. 69

NOTES AND SPARE PARTS

Figs. 0-2, 0-6, and 596 with red, green or amber lens, add \$3.50 each. Fig. 49 with red, green or blue globe, add \$2.25 each. Spare lenses for Figs. 0-2, 0-6 and 596, see Fig. 261. Spare lenses for Fig. 69, see Fig. 259. Spare globes for Fig. 49, see Fig. 262. Spare founts or adapters for Figs. 0-2 and 69, see Figs. 287 and 293. Spare founts or adapters for Figs. 0-6 and 49, see Figs. 286, 291 and 292.

Spare burners for Figs. 0-2 and 69, see Fig. 246 No. 0. Spare burners for Fig. 0-6 and 49, see Fig. 246 No. 1. Spare burners, wicks and chimneys for Fig. 596 see Figs. 245 and 272.



ELECTRIC NAVIGATION LIGHTS FOR VESSELS OVER 65 FT. LONG Waterproof – Cast Bronze Rebulbing Cap – Terminal Tubes Mogul 3-Wire Phenolic Sockets Fig. 270 For Double Filament Bulbs Size No. 2 Brass Listed in U.S.C.G. – 293 – Misc. Electrical Equipment List



Fig. 1150



Fig. 1151

SIDE LIGHTS-Fig. 1150

112-1/2 Degree Red and Green Lenses - 10 Point - With Bracket For Mounting

No.	Gal- vanized Steel Per Pair	Plain Brass Per Pair	Polished Brass Per Pair	Lens Fig. 259 Height Inches	Height Less Handle Inches	Weight Per Pair Pounds
1	\$150,00	\$198.00	\$218.00	6-3/4	11-1/4	16-1/4
2	190,00	244.00	268.00	7-1/2	13-1/4	24
3	224.00	280.00	310.00	8-1/2	15-1/2	30-1/4

MASTHEAD, RANGE AND TOWING LIGHTS—Fig. 1151 225 Degree Clear Lens — 20 Point — With Four Lugs For Mounting

No.	Gal- vanized Steel Each	Plain Brass Each	Polished Brass Each	Lens Fig. 256 Height Inches	Height Less Handle Inches	Weight Each Pounds
1	\$ 75.00	\$ 99.00	\$109.00	6-3/4	11-1/4	9-1/2
2	95.00	122.00	134,00	7-1/2	13-1/4	14
3	112.00	140,00	155.00	8-1/2	15-1/2	19
With	red or gre	en lens (s	pecial purp	ose), add	\$12.00	each.

With amber lens in Sizes No. 1 and 2 only, add \$12.00 each.

• ★ •

STERN LIGHTS-Fig. 1152

135 Degree Clear Lens - 12 Point - With Four Lugs For Mounting

No.	Gal- vanized Steel Each	Plain Brass Each	Polished Brass Each	Lens Fig. 269 Height Inches	Height Less Handle Inches	Weight Each Pounds
1	\$ 75.00	\$ 99.00	\$109.00	6-3/4	11-1/4	8-1/2
2	95.00	122.00	134.00	7-1/2	13-1/4	11
3	112.00	140.00	155.00	8-1/2	15-1/2	14-1/2

With red or green lens (special purpose) add \$12.00 each. With 45 degree red lens (for suction dredges) add \$16.50 each. With amber lens in Sizes No. 1 and 2 only, add \$12.00 each.

ANCHOR LIGHTS-Fig. 1153

360 Degree Clear Lens – 32 Point – With Four Lashing Eyes and Wire Guard

No.	Gal- vanized Steel Each	Plain Brass Each	Polished Brass Each	Lens Fig. 261 Height Inches	Height Less Handle Inches	Weight Each Pounds
1	\$ 75.00	\$ 99.00	\$109.00	6-3/4	10-1/2	10
2	95.00	122.00	134.00	7-1/8	12-3/4	14-1/4
3	112.00	140.00	155.00	8-1/2	14-5/8	20-1/4

BREAKDOWN LIGHTS-Fig. 1154

360 Degree Red Lens - 32 Point - With Four Lashing Eyes and Wire Guard

*

No.	Gal- vanized Steei Each	Plain Brass Each	Polished Brass Each	Lens Fig. 261 Height Inches	Height Less Handle Inches	Weight Each Pounds
1 2 3	\$ 83.00 103.50 124.00	\$107.00 130.50 152.00	\$117.00 142.50	6-3/4 7-1/8	10-1/2 12-3/4	10 14-1/4
•	124.00	152.00	167.00	8-1/2	14-5/8	20-1/4

NOTES

Above prices do not include bulbs. For double filament bulbs see Fig. 532. With medium screw phenolic sockets Fig. 346, deduct \$1.00 each. Spare cast bronze watertight caps with gasket, diameter overall 5-3/4", diameter across thread 5", \$9.50 each. Spare mounting brackets, No. 1 - \$1.75 each. Nos. 2 and 3, \$2.60 each.



Fig. 1152



Recommended For Size Vessel No. 1 -- 65 to 150 Ft. No. 2 -- 150 to 300 Ft. No. 3 -- Over 300 Ft.



OIL NAVIGATION LIGHTS FOR VESSELS OVER 65 FT. LONG American Improved Hinged Top -- Bottom Opening

SWIVEL FOUNT FIG. 282 - HINGED BURNER FIG. 242 - LIP CHIMNEY FIG. 267 - FLAT WICK FIG. 302

SIDE LIGHTS-Fig. 1155

112-1/2 Degree Red and Green Lenses - 10 Point - With **Bracket For Mounting**

No.	Gal- vanized Steel Per Pair	Plain Brass Per Pair	Polished Brass Per Pair	Lens Fig. 259 Height Inches	Height Less Handle Inches	Weight Per Pair Pounds
0	\$140,00	\$186.00	\$204.00	5-1/2	13-3/4	14
1	150.00	198.00	218.00	6-3/4	15	16
2	190.00	244.00	268.00	7-1/2	17-1/2	25
3	224.00	280.00	310.00	8-1/2	19-3/4	35
_			<u> </u>			

MASTHEAD, RANGE AND TOWING LIGHTS-Fig. 1156 225 Degree Clear Lens - 20 Point - With Four Lugs For Mounting

No.	Gal- vanized Steel Each	Plain Brass Each	Polished Brass Each	Lens Fig. 256 Height Inches	Height Less Handle Inches	Weight Each Pounds
0	\$ 70.00	\$ 93.00	\$102.00	5-1/2	13-3/4	8
ĭ	75.00	99.00	109.00	6-3/4	15	8-3/4
ż	95.00	122.00	134.00	7.1/2	17-1/2	15
3	112.00	140.00	155.00	8-1/2	19-3/4	20
-						

With red or green lens (special purpose), add \$12.00 each. With amber lens Sizes No. 0, 1 and 2 only, add \$12.00 each.

STERN LIGHTS-Fig. 1157

135 Degree Clear Lens - 12 Point - With Four Lugs For Mounting

No.	Gal- vanized Steel Each	Plain Brass Each	Polished Brass Each	Lens Fig, 269 Height Inches	Height Less Handle Inches	Weight Each Pounds
0	\$ 70.00	\$ 93.00	\$102.00	5-1/2	13-3/4	7
1	75.00	99.00	109.00	6-3/4	15	8
2	95.00	122.00	134.00	7-1/2	17-1/2	11
3	112.00	140.00	155.00	8-1/2	19-3/4	17
1011.1				and and	12	b

With red or green lens (special purpose), add \$12.00 each. With 45 degree lens (for suction dredges), add \$16.50 each. With amber lens Sizes 0, 1 and 2 only, add \$12.00 each. *

ANCHOR LIGHTS-Fig. 1158

360 Degree Clear Lens - 32 Point - With Four Lashing **Eyes And Wire Guard**

No.	Gal- vanized Steel Each	Plain Brass Each	Polished Brass Each	Lens Fig. 261 Height Inches	Height Less Handle Inches	Weight Each Pounds
0	\$ 70.00	\$ 93.00	\$102.00	5-1/2	13-1/4	8-3/4
ĩ	75.00	99.00	109.00	6-3/4	14-1/2	10
2	95.00	122.00	134.00	7-1/8	17-1/4	17
3	112.00	140.00	155.00	8-1/2	19-3/4	23

BREAKDOWN LIGHTS-Fig. 1159

360 Degree Red Lens - 32 Point - With Four Lashing Eyes And Wire Guard

No.	Gal- vanized Steel Each	Plain Brass Each	Polished Brass Each	Eens Fig. 261 Height Inches	Height Less Handle Inches	Weight Each Pounds
0	\$ 76.00	\$ 99.00	\$108.00	5-1/2	13-1/4	8-3/4
1	83.00	107.00	117.00	6-3/4	14-1/2	10
2	103.50	130.50	142.50	7-1/8	17-1/4	17
3	124.00	152.00	167.00	8-1/2	19-3/4	23

ELECTRIC ONLY With Fig. 288 Medium Screw Adapter, use above prices. With Fig. 1082 3 Wire Mogul Adapter, add \$4.00 each. OIL AND ELECTRIC With Fig. 288 Medium Screw Adapter, add \$7.00 each. With Fig. 1082 3 Wire Mogul Adapter, add \$11.00 each.





Fig. 1158

Fig. 1159



27

Fig. 1155



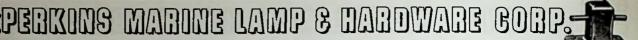
Fig. 1157



Recommended For Size Vessel No. 0 - 65 to 90 Ft. No. 1 - 90 to 150 Ft. No. 2 - 150 to 300 Ft. No. 3 - Over 300 Ft.







ELECTRIC NAVIGATION LIGHTS FOR VESSELS OVER 65 FT. LONG Flat Top Style – Bottom Opening

MEDIUM SCREW 2 WIRE PHENOLIC ADAPTER FIG. 288 FOR SINGLE FILAMENT BULBS



Fig. 30



Fig. 983

SIDE LIGHTS-Fig. 30

112-1/2 Degree Red And Green Lenses - 10 Point - With **Bracket For Mounting**

No.	Gal- vanized Steel Per Pair	Plain Brass Per Pair	Polished Brass Per Pair	Lens Fig. 259 Height Inches	Height Less Handle Inches	Weight Per Pair Pounds
0	\$114.00	\$158.00	\$174.00	5-1/2	10.1/2	10-1/2
1	120.00	168.00	186.00	6-3/4	11-3/8	12
2	150.00	210.00	232.00	7-1/2	13-1/4	21

MASTHEAD, RANGE AND TOWING LIGHTS-Fig. 983 225 Degree Clear Lens - 20 Point - With Four Lugs For Mounting

No.	Gal- vanized Steel Each	Plain Brass Each	Polished Brass Each	Lens Fig. 256 Height Inches	Height Less Handle Inches	Weight Each Pounds
0	\$ 57.00	\$ 79.00	\$ 87.00	5-1/2	10-1/2	6-3/4
1	60.00	84.00	93.00	6-3/4	11-3/8	7-1/2
2	75.00	105.00	116.00	7-1/2	13-1/4	12-1/4

With red or green lens (special purpose), add \$12.00 each. With amber lens, add \$12.00 each.

STERN LIGHTS-Fig. 986

135 Degree Clear Lens - 12 Point - With Four Lugs For Mounting

*-

No.	Gal- vanized Steel Each	Plain Brass Each	Polished Brass Each	Lens Fig. 269 Height Inches	Height Less Handle Inches	Weight Each Pounds
0	\$ 57.00	\$ 79.00	\$ 87.00	5-1/2	10-1/2	5-3/4
1	60.00	84.00	93.00	6-3/4	11-3/8	6-1/4
2	75.00	105.00	116.00	7.1/2	13-1/4	9-1/2

With red or green lens (special purpose) add \$12.00 each. With 45 degree red lens (for suction dredges) add \$16.50 each.

With amber lens, add \$12.00 each.

ANCHOR LIGHTS-Fig. 32

360 Degree Clear Lens - 32 Point - With Four Lashing Eyes And Wire Guard

-*-

No.	Gal- vanized Steel Each	Plain Brass Each	Polished Brass Each	Lens Fig. 261 Height Inches	Height Less Handle Inches	Weight Each Pounds
0	\$ 57.00	\$ 79.00	\$ 87.00	5-1/2	9-1/4	7-1/2
	60.00	84.00	93,00	6-3/4	10-1/4	8-1/2
2	75.00	105.00	116.00	7-1/8	13	12-3/4

BREAKDOWN LIGHTS-Fig. 84

360 Degree Red Lens - 32 Point - With Four Lashing Eyes And Wire Guard

+

No. 0 1 2	Gal- vanized Steel Each \$ 63.00 68.00 83.50	Plain Brass Each \$ 85.00 92.00 113.50	Polished Brass Each \$ 93.00 101.00 124.50	Lens Fig. 261 Height Inches 5-1/2 6-3/4 7-1/8	Height Less Handle Inches 9-1/4 10-1/4 13	Weight Each Pounds 7-1/2 8-1/2 12-3/4
				1 110		

NOTES

Above prices do not include bulbs. With 3 wire mogul adapter Fig. 1082 for double filament bulb, add \$4.00 each.



Fig. 986



Fig. 32 Fig. 84

Recommended For Size Vessel No. 0 - 65 to 90 Ft. No. 1 - 90 to 150 Ft. No. 2 - 150 to 300 Ft.

KINS MARINE LAMP & DARDWARE CORP.

OIL NAVIGATION LIGHTS FOR VESSELS OVER 65 FT. LONG

Turret Top -- Bottom Opening

SWIVEL FOUNT FIG. 282 - HINGED BURNER FIG. 242 - LIP CHIMNEY FIG. 267 - FLAT WICK FIG. 302

SIDE LIGHTS-Fig. 21

112-1/2 Degree Red And Green Lenses - 10 Point - With Bracket For Mounting

No.	Gal- vanized Steel Per Pair	Plain Brass Per Pair	Polished Brass Per Pair	Fig. 259 Height Inches	Height Less Ring Inches	Weight Per Pair Pounds
0	\$114.00	\$158.00	\$174.00	5-1/2	14	12-1/2
1	120.00	168.00	186.00	6-3/4	15	13-1/2
2	150.00	210.00	232.00	7-1/2	18-1/2	22

MASTHEAD, RANGE AND TOWING LIGHTS-Fig. 982 225 Degree Clear Lens - 20 Point - With Four Lugs For Mounting

- 🛨

No.	Gal- vanized Steel Each	Plain Brass Each	Polished Brass Each	Lens Fig. 256 Height Inches	Height Less Ring Inches	Weight Each Pounds
0	\$ 57.00	\$ 79.00	\$ 87.00	5-1/2	14	7-1/2
1	60.00	84.00	93.00	6-3/4	15	8
2	75.00	105.00	116.00	7-1/2	18-1/2	14

With red or green lens (special purpose), add \$12.00 each. With amber lens, add \$12.00 each.

STERN LIGHTS-Fig. 985

135 Degree Clear Lens - 12 Point - With Four Lugs For Mounting

No.	Gal- vanized Steel Each	Plain Brass Each	Polished Brass Each	Lens Fig. 269 Height Inches	Height Less Ring Inches	Weight Each Pounds
0	\$ 57.00	\$ 79.00	\$ 87.00	5-1/2	14	6
1	60.00	84.00	93.00	6-3/4	15	6-1/2
2	75.00	105.00	116.00	7-1/2	18-1/2	10-1/2

With red or green lens (special purpose), add \$12.00 each. With 45 degree red lens (for suction dredges), add \$16.50 each.

-+-

With amber lens add \$12.00 each.

ANCHOR LIGHTS-Fig. 23

360 Degree Clear Lens - 32 Point - With Four Lashing Eyes And Wire Guard

No.	Gal- vanized Steei Each	Plain Brass Each	Polished Brass Each	Lens Fig. 261 Height Inches	Height Less Ring Inches	Weight Each Pounds
0	\$ 57.00	\$ 79.00	\$ 87.00	5-1/2	13-3/8	7-1/2
1	60.00	84.00	93.00	6-3/4	14-3/8	9
2	75.00	105.00	116.00	7-1/8	17-1/2	14

BREAKDOWN LIGHTS-Fig. 129

360 Degree Red Lens - 32 Point - With Four Lashing Eyes And Wire Guard

-*

No.	Gal- vanized Steel Each	Plain Brass Each	Polished Brass Each	Lens Fig. 261 Height Inches	Height Less Ring Inches	Weight Each Pounds
0	\$ 63.00	\$ 85.00	\$ 93.00	5-1/2	13-3/8	7-1/2
1	68.00	92,00	101.00	6-3/4	14-3/8	9
2	83.50	113.50	124.50	7-1/8	17-1/2	14

ELECTRIC ONLY

With Fig. 288 Medium Screw Adapter, use above prices. With Fig. 1082 3 Wire Mogul Adapter, add \$4.00 each. OIL AND ELECTRIC With Fig. 288 Medium Screw Adapter, add \$7.00 each. With Fig. 1082 3 Wire Mogul Adapter, add \$11,00 each.

Fig. 21





Fig. 985

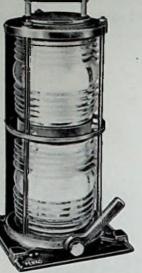


Fig. 23 or 129

Recommended For Size Vessel No. 0 - 65 to 90 Ft. No. 1 - 90 to 150 Ft. No. 2 - 150 to 300 Ft.

erking marine lamp & hardware corp.

30



20 Point - 225⁰

Fig. 1165

10 Point - 112%⁰ Fig. 1164



Fig. 1172-P Fig. 1172-S



Fig. 1169-Clear Fig. 1170-Red



TWO LENS NAVIGATION LIGHTS FOR SHIPS

Per I.E.E.E. Specification No. 45 Section 34 Paragraph 34.01 - Watertight - Electric Only - Cast Bronze - Listed in U.S.C.G. - 293 - Misc. Electrical Equipment List

Two individual lights in one body. Each section contains a Fresnel Lens, a medium screw phenolic socket for single filament lamp and a watertight cap for relamping and cleaning. A watertight terminal tube for cable entrance to each section and shields for light angle are included.

Fig.	0	escription	Degrees of Light	Each
1164-P		– Port – Red	112-1/2	\$165.00
1164-S		– Starboard – Green	112-1/2	165.00
1165	Towing - Cit	Clear	225	156.00
1166		Bar	135	156.00
1167	Anchor – C		360	147.00
1168	Breakdown		360	163.00
	Height Overall Inches	Height Lens Inches	Weight Pounds	
	18	6-3/4	30	

FIGS. 1165 OR 1166 WITH COLORED LENSES, RED OR GREEN, ADD \$12.00 EACH LIGHT. -*-

SINGLE LENS LIGHTS

Per Above Specifications - Cast Bronze

Fig.		Description	Degrees of Light	Each
1169	Anchor -	Clear	360	\$88.00
1170	Breakdow		360	96.00
1172-P	Side Light	- Port - Red	112-1/2	99.00
1172-S			112-1/2	99.00
1173	Masthead,			
	Towing -	Clear	225	96.00
1174	Stern - Cl	lear	135	96.00
۲	leight	Height		
0	nches	Lens	Weight Pounds	
	10	6-3/4	14-1/2	

FIGS, 1173 OR 1174 WITH COLORED LENS, RED OR GREEN, ADD \$8.00 EACH.

With 3 wire mogul socket, special construction add \$24.00 each. - + -

NEW PORTABLE SIGNAL LIGHT FIG. 412

Cast Bronze 32 Point - 360 Degrees - Clear Lens Medium Screw Electric Socket

Each \$70.00	Height Overali Inches 14-1/2	Height Lens Inches 5-1/2	Weight Pounds 12-1/4
	1.1.11 C	J-1/2	12 1/ 4

With colored lens, red, green or amber, add \$7.00 each. With 3 wire mogul socket, add \$5.00 each. Shielded to 112-1/2, 135 or 225 degrees, add \$12.00 each.

SPARE PARTS

Spare lenses for Fig. 412, see Fig. 261 No. 0. Spare lenses for balance, see Fig. 261 No. 1. Spare medium screw sockets, for Fig. 412, see Fig. 346 No. 2. Spare medium screw sockets for balance, \$1.55 each.

Spare mogul sockets, see Fig. 270. Spare lens gaskets, \$1.00 each. Spare sockets supports, \$3.00 each. Spare caps with gasket, \$11.50 each. EBKINS MARINE LAMP & BARDWARE CORP.

MAST OR BLINKER SIGNALING LIGHTS—Fig. 403 With Hinged Top For Rebulbing — Cast Bronze — Watertight Plain Finish With 360° Fresnel Lens

Size No.	Height Lens Inches	Height Overall Inches	I.P.S. Thread Inches	Weight Pounds
2	4-1/4	8-1/4	3/4	6
3	5-1/2	9-3/4	1	10
Size No.	Clear Each	Colored Each	Elect Equip	
2	\$38.00	\$41.00	1 medium s	crew socket
2-C	42,00	45.00	1 mogul 3 v	wire socket
3	54.00	61.00	1 medium s	crew socket
3-D	56.50	63.50	1 mogul 3 v	wire socket
		-	-	

Shielded to 112-1/2°, 135°, or 225°, add \$12.00 each.

All above sockets are Phenolic (Bakelite). For spare lenses, see Fig. 261. Colored lenses are red, green or amber.

BULBS FOR ABOVE

120 Volt 50 Watt Fig. 340 clear for Nos. 2, 3 \$.70 each. 120 Volt 50/50 Watt Fig. 532 clear for Nos. 2-C, 3-D, \$9.00 each.

VISIBLE SIGNAL WHISTLE LIGHT—Fig. 494 Cast Bronze Body With Amber Or Clear Lenses — Watertight — Plain Finish

Flashes Brilliant Light in Unison With Whistle Signal --Medium Screw Electric Socket - Hinged Cover for Rebulbing

Has a cylindrical fresnel lens which gives illumination for 360 degrees around the horizon. Another circular fresnel lens on top of the light beams rays skyward which reflect from the moisture in the atmosphere to provide a distinctive illuminated backdrop.

Each	Height Lens Inches	Height Overall Inches	1.P.S. Thread Inches	Weight Pounds
\$79.00	5-1/2	9-3/4	1	10

Please specify color otherwise amber will be shipped.

TOWING OR SIGNAL LIGHTS-Figs. 540, 541 & 542 All Cast Bronze – With Watertight Box – Medium Screw Socket – Clear Fresnel Globes – Cast Bronze Guard

-*

SINGLE - DOUBLE AND TRIPLE LIGHTS (Triple not illustrated)

Fig. 540 541	Single Double	Each \$33.00 78.00	Height Overall Inches 10-1/4 46-1/2	Weight Pounds 6-3/4 16 25 1/2	
542	Triple	119.00	82-1/2	25-1/2	

Note: Double and triple lights with 1/2 inch brass pipe, lights 3 feet apart. Globe accommodates bulb up to 2-3/8 inch diameter inclusive.

TAPPING Fig. 540 with 1/2 inch pipe tap, add \$1.50, with two 1/2 inch pipe taps, add \$2.00

Figs. 541 and 542 are tapped for the connecting pipe only. If additional taps are required, see above.

SPARE GLOBES clear Fig. 106, \$4.20 each.

COLORED GLOBES can be supplied. Colors are red, green, blue or amber. Add \$2.25 for each globe.

SPARE SOCKETS Porcelain Fig. 222 No. 1, \$1.05 each. SPARE GUARDS Cast Bronze, \$7.50 each.

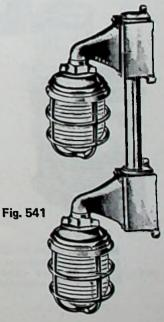




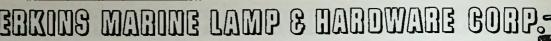








32



SELF CONTAINED BATTERY NAVIGATION LIGHTS

For Oil Carriers, Barges, Scows, Etc.




Fig. 1001 Side Lights 112½ Degrees



Fig. 1003 Stern Light 135 Degrees



Fig. 1002 Masthead or Range Light 225 Degrees



Standard No. 6 Dry Cells used with These Lights




Fig. 1008 Side Lights 112½ Degrees

G S



Fig. 1014 Stern Light 135 Degrees Watertight Type

Figs. 1001, 1002 & 1003

FOR 4 NO. 6 DRY CELLS IN SERIES - PARALLEL (3 VOLTS) - WITH SWITCH

	Fig. 1001 Red and Green Per Pair	Fig. Clear Each	1002 Amber Each	Fig. 1003 Clear Amber Each Each	
Galvanized	\$165.00	\$105.00	\$118.00	\$105.00	\$118.00
Spare Lenses	34.50	28.00	39.00	16.75	26.50

Fig.	Height Lens Inches	Height Less Handle Inches	Weight Pounds
1001	6-3/4	11-1/2	17
1002	7-1/2	13-1/2	15
1003	7-1/2	13-1/2	12

Above prices include bulbs, no batteries.

Spare bulbs, double contact 2.9 volts, .15 amp. Fig. 337, \$2.50 each.

Waterproof Type

Figs. 1008, 1013 & 1014

FOR 2 NO. 6 DRY CELLS IN SERIES WITH SWITCH

	Fig. 1008 Red and Green Per Pair	Fig. 1013 Clear Amber Each Each		Fig. 1014 Clear Amber Each Each	
Galvanized	\$128.00	\$87.00	\$101.00	\$87.00	\$101.00
Spare Lenses	34.50	28.00	39.00	16.75	26.50

DIMENSIONS

Fig.	Height Lens Inches	Height Less Handle Inches	Weight Pounds
1008	6-3/4	11-1/4	13
1013	7-1/2	13	12
1014	7-1/2	13	9-1/4

Above prices include bulbs, no batteries. Bulb is double contact, 2.9 volts, 15 amp. Fig. 337, \$2.50 each. Battery containers as illustrated, complete with reflector, socket, bulb and switch, without batteries, \$20.00 each.



Fig. 1013 Masthead or Range Light 225 Degrees EBKING MARINE LAMP & DARDWARE CORP.

30 DAY BATTERY ANCHOR LIGHT—Fig. 470 360 Degree Clear Fresnel Lens — Waterproof — With Switch and 6 Volt .04 Amp. Bulb

For use with four standard 1-1/2 volt dry cells such as Eveready No. 6, readily obtainable.

No.	Galvanized Steel Each	Plain Brass Each	Height Lens Inches	Height Overall Inches	Weight Pounds
1	\$50.00	\$57.50	4-1/4	14-1/2	5-1/2
2	68.00	76.50	5-1/2	15-3/4	8

Light shielded to 112-1/2, 135 or 225 degrees, add \$12.00 Each. Spare Battery Containers, Galv. \$15.00 each. Brass \$19.00

Each.

FIG. 443

This light is same construction as Fig. 470 No. 1 with a larger container for 8 dry cells. The bulb supplied is 6 Volt, .4 Amps., 1.5 C.P. The batteries to be wired series parallel. The purpose, to offer greatly increased candle-power but less life.

Galvanized Each	Height Overall Inches	Weight Pounds
\$74.50	22	6

60 DAY BATTERY ANCHOR LIGHT—Fig. 474 360 Degree Clear Fresnel Lens — Waterproof — With Switch and 6 Volt .04 Amp. Bulb

Uses 6 standard 1-1/2 volt No. 6 dry cells available anywhere.

Galvanized Steel Each	Plain Brass Each	Height Lens Inches	Height Overall Inches	Weight Pounds
\$89.00	\$95.00	5-1/2	16-3/4	9

Light shielded to 112-1/2, 135 or 225 degrees, add \$12.00 each. Spare Battery Containers, Galv. \$19.00 each. Brass \$24.00 each.

- +--

60 DAY BATTERY FLASHING LIGHT—Fig. 485 360 Degree Clear Fresnel Lens — Waterproof — With Watertight Switch and 5 Volt .09 Amp. Bulb

Flashes continuously at 75 to 80 flashes per minute. Supplied complete with incandescent bulb, sealed watertight timing mechanism and 4 No. 6 Dry Cells. All wired and hooked up ready for operation. Replacement batteries available anywhere.

Galvanized Steel Each	Plain Brass Each	Height Lens Inches	Height Overall Inches	Weight Pounds	
\$104.00	\$110.00	4-1/4	14-1/2	13	

- * -

Light Shielded to various degrees. Add \$12.00 Each.

SPARE PARTS FOR FIGS. 443, 470 & 474

No. 1 Red, Green or Amber Lens, add \$3.50 each. No. 2 Red, Green or Amber Lens, add \$7.50 each. Spare Bulbs, 6 Volt .04 Amp. Miniature Base. \$.40 each. Spare Lenses Fig. 261. Spare Switches Fig. 745. Spare Sockets, \$.60 each. Spare Socket Holder with socket, \$2.65 each.



Fig. 470



Fig. 443



Fig. 474



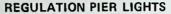
Fig. 485

SPARE PARTS FOR FIG. 485

Spare Bulbs, \$.55 each. Spare Timing Mechanisms, \$25.00 each. With Red, Green or Amber Lens, add \$3.50 each. Spare Lenses, see Fig. 261. Spare Switches, see Fig. 745. Spare Battery and Timer Containers, Galvanized, \$15.25 each. Brass \$20.00 each. Errons marine lamp & hardware Gorp

"PERKO" Bridge and Pier Lights

In strict accordance with specifications and regulations of the Treasury Department, U. S. Coast Guard, on marking and lighting of bridges. See "Aids To Navigation" C.G. 208 Subpart 68.15, January 1st, 1953 with amendments.



For Piers, Axis, Abutments, Channel Sides, or Channel Margins. 180 Degree Red Fresnel Lens. Body of Sheet Steel or Sheet Brass. Electric Socket Is Medium Screw

Fig. 29-For electric only. With bottom opening and brass swivel electric adapter.

Fig. 31-Watertight, for electric only, with cast bronze threaded cap and brass packing gland for cable.

Fig. 59—For Oil only, Electric only, or Oil and Electric. Has bottom opening and brass swivel fount with burner, wick and chimney for oil, or brass electric adapter for electricity. Both supplied for "Oil and Electric."

All above supplied with four brackets for mounting.

Fig.		Galv. Steel Each	Plain Brass Each	Height Lens Inches	*Height Overall Inches
29 31 59 59	Electric only Electric only Oil or Electric Oil and Electric	\$ 89.00 108.00 89.00 96.00	\$119.00 138.00 118.00 125.00	7-3/8 7-3/8 7-3/8 7-3/8	13-1/4 13-1/4 18 18
		Width Overall Inches	Ē	Size Base Iches	Weight Pounds
29 31 59 5 9	Electric only Electric only Oil or Electric Oil and Electric	14-1/2 14-1/2 14-1/2 14-1/2	9-7/1 9-7/1	8x9-1/8 8x9-1/8 8x9-1/8 8x9-1/8 8x9-1/8	10-1/4 12 12 12

With Clear Lens for main channel markers on fixed bridges or with green or amber lens for special purpose, use above prices. Fig. 59 not available in clear.

*Height of light does not include handle or ring.

SPARE PARTS

	Each
Fresnel Lenses, Fig. 260, Mld. 59	\$28.00
Electric Socket	1.30
Electric Adapter, Fig. 288, No. 2	7.25
Oil Fount, Fig. 282, No. 2	7.25
Oil Burner, Fig. 242, No. 2	3.75
Oil Wicks, Fig. 302, No. 2	.13
Chimneys, Fig. 267, No. 2	1.70

SPECIAL PURPOSE LIGHTS ON PEDESTAL-Fig. 126

With 360 Degree Red, Green or Clear Lens. For Sheer Booms, Isolated Piers, Obstructions, etc. Cast Bronze or Cast Aluminum – Plain Finish – Watertight – Electric Only

Mounted on 1" brass pipe and good sturdy cast bronze flange. Has medium screw socket. Cast threaded cap.

Cast Cast	Height	*Height	Bronze	
Bronze Aluminum	Lens	Overall	Weight	
Each Each	Inches	Inches	Pounds	
\$145.00 \$120.00	7-1/8	19	24	

Mounted on 1-1/2" Brass Pipe and Flange, add \$16.50 Each. Mounted on 2" Brass Pipe and Flange, add \$34.00 Each.

This light can be supplied shielded to various degrees. Prices on application.

*Height of light does not include handle. Special Heights available. Prices on request.



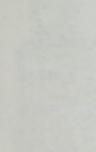




Fig. 31



Fig. 126



EBRINS MABINE LAMP & DABDWABE COBP:

REGULATION PIER LIGHTS

Cast Bronze or Cast Aluminum – Plain Finish – Watertight. For Piers, Axis, Abutments, Channel Sides or Channel Margins. 180 Degree Red Fresnel Lens. Electric Only – With Medium Screw Socket.

Fig. 1005-Has four integral mounting lugs drilled for 3/8 inch diameter bolt and brass packing gland for cable.

Fig. 125-This is fig. 1005 mounted on 1 inch brass pipe and good sturdy cast bronze flange.

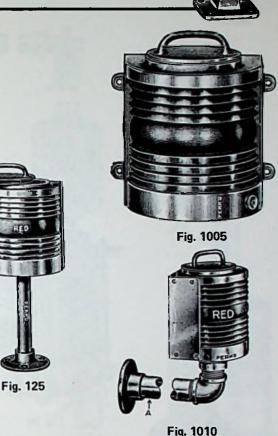
Fig. 1010-This is fig. 1005 mounted on 2 inch brass pipe and fittings. Standard length of pipe "A" is 3-1/2 inches.

*Height Overall Inches
9-1/4 19 17-1/2
Bronze Weight Pounds
18-3/4 24 28
NP 12

*Height of light does not include handle. **Width is to centers of mounting holes

Fig. 125 mounted on 1-1/2" brass pipe and flange, add \$15.00 each. Fig. 125 mounted on 2" brass pipe and flange, add \$34.00 each. With clear lens for main channel markers on fixed bridges or with green or amber lens for special purpose, use above prices. NOTE-Figs. 125 and 1010 with special length of pipe, add \$16.50 set up charge then the following for length longer than standard.

1" pipe-add \$.55 per inch 1-1/2" pipe-add .95 per inch 2" pipe-add 1.25 per inch



LIGHT COLORS AND HORIZONTAL ARCS OF VISIBILITY IN ACCORDANCE WITH "AIDS TO NAVIGATION" REGULATIONS ON LIGHTING FOR BRIDGES

180 DEGR channel side

180 DEGREE RED — For piers, axis, abutments, channel sides or channel margins

180 DEGREE CLEAR — For main channel markers on fixed bridges. Electric only.

360 DEGREE RED, GREEN OR CLEAR – For sheer booms, isolated piers and obstructions not part of the bridge or bridge approach structure. May be shielded to various degrees as required.



60 OR 90 DEGREE ALTERNATE RED AND GREEN — For draw span of draw bridges or swing span of through swing bridges. When required for swing span of deck or half-through swing bridges, one red lens is shielded.

360 DEGREE GREEN – For mid-channel or channel center, for span of fixed bridge over a navigable channel.

180 DEGREE GREEN AND RED – For span of single and double-lift bascule bridges. Green when lift span is fully open for navigation, red for all other positions of lift span. SPARE PARTS FOR BRIDGE AND PIER LIGHTS

- 180 DEGREE LENSES-For Figs. 22-29-31-59-125-1005-1010-1012. Clear \$20.00 each. Colored \$28.00 each.
- 360 DEGREE LENSES—For figs. 68-80-126-1006-1011. Clear \$21.00 each, Colored \$32.00 each.

WATERTIGHT CAPS complete with rubber gasket and safety chain For figs. 22 - 31 - 35 - 39 - 125 - 126 -127 - 1005 - 1006 - 1007 - 1010 - 1011 - 1012

\$9.50 each.

RUBBER GASKETS—For caps\$.35 each.

RUBBER GASKETS-For 360 degree lenses \$3.00 each.

ELECTRIC SOCKETS—Medium screw — For all lights \$1.20 each.

ELECTRIC ADAPTER-For figs. 29-50-59-68-80

	\$7.25 each.
OIL FOUNTS-Brass - For figs. 50-59-80	.\$7.25 each.
OIL BURNERS-Brass-For above founts	.\$3.75 each.
OIL WICKS-For above burners	\$.13 each.
CHIMNEYS—For above burners	

EBKINS MABINE LAMP & HABDWABE COBP

Fig. 35




Fig. 39

Fig. 68



Fig. 50



Fig. 1006

REGULATION SWING, DRAW OR FOLDING BRIDGE LIGHTS

For Span of Through, Deck and Half Through Swing Bridges or Single Opening Draw Bridges with Alternate Red and Green 60 or 90 Degree Fresnel Lenses. Socket is Medium Screw.

Fig. 35-Watertight, for electric only. Made of sheet metal, either galvanized steel or brass with cast bronze threaded cap and brass packing gland for cable.

Fig. 39-Watertight, for electric only. Made of cast bronze or cast aluminum in plain finish. With cast threaded cap and packing gland for cable.

Fig. 50-For Oil, Electric or Oil and Electric. Made of sheet metal, either galvanized steel or brass. Has bottom opening and brass swivel fount with burner, wick and chimney for oil, or adapter for electricity. Both supplied for "Oil and Electric."

FIG.	Galv. Each	Plain Brass Each	Cast Bronze Each	Cast Aluminum Each	Spare Lenses Each
35 Elec. only 39 Elec. only	\$120.00	\$156.00	\$191.00	\$169.00	\$13.00 13.00
50 Oil or Elec. 50 Oil and Elec.	101.00 108.00	134.50 141.50			13.00 13.00

FIG.	Height Lens Inches	Height Overall Inches	Bronze Weight Pounds
35 Elec. only	7-3/8	13-1/4	14-1/4
39 Elec. only	7-3/8	11-3/4	21
50 Oil or Elec.	7-3/8	18	14
50 Oil and Elec.	7-3/8	18	14-1/2

60 Degree Lenses are standard and will be shipped unless 90 degree is specified.

Supplied with one lens shielded for 3-way light (one red,

two green) use above prices. Specify. Fig. 39 - Mounted on pedestal per Fig. 126, 1" pipe add \$16.50 each. 1-1/2" pipe add \$33.00 each. 2" pipe add \$51.00 each. *-

REGULATION MID-CHANNEL SPAN LIGHTS

For Fixed Bridges - 360 Degree Green Fresnel Lens -Electric Socket Is Medium Screw.

Fig. 68 - For electric only, with bottom opening and brass swivel electric adapter. Made of sheet metal, either galvanized steel or brass.

Fig. 1006 - Watertight, for electric only. Made of cast bronze or cast aluminum in plain finish. With cast threaded cap and brass packing gland.

Fig. 80 - For oil only, electric only, or oil and electric. Made of sheet metal, either galvanized steel or brass. Has bottom opening and brass swivel fount with burner, wick and chimney for oil, brass electric adapter for electricity.

FIG.	Galvanized Steel Each	Plain Brass Each	Cast Bronze Each	Cast Aluminum Each
68 Electric only 1006 Electric only 80 Oil or Elec.	\$ 83.50 103.50	\$113.50 130.50	\$118.00	\$103.00
80 Oil and Elec. FIG.	110.50 Height Lens Inches	137.50	*Height Overall Inches	Bronze Weight Pounds
68Electric only1006Electric only80Oil or Elec.80Oil and Elec.	7-1/8 7-1/8 7-1/8 7-1/8		12-3/4 9-1/2 17-1/4 17-1/4	13 19 15-1/2 15-1/2

Fig. 1006 - Mounted on pedestal, see Fig. 126.

Can be supplied with clear or red lenses for special purpose.

eeking marine lamp & hardware corp.

37

REGULATION MID-CHANNEL SPAN LIGHTS WITH PIVOT MOUNTING-Fig. 1011

Cast Bronze or Cast Aluminum – Plain Finish Watertight – Electric Only – Medium Screw Socket 360 Degree Green Fresnel Lens – 2 Inch Pipe

This is Fig. 1006 with pivot mounting allowing light to be seen beneath the bridge yet can be swung to the upper level for rebulbing or cleaning. Entrance is through cast threaded cap in bottom of light body. Standard length at "A" and "B" is 2 inches.

Cast	Cast	Height	*Height	Bronze
Bronze	Aluminum	Lens	Overall	Weight
Each	Each	Inches	Inches	Pounds
\$224.00	\$193.00	7-1/8	20-1/4	36

With Alternate Red and Green 60 degree or 90 degree Lenses per Fig. 39, add \$38.50 Each.

Special length of pipe at "A" or "B", add \$16.50 set up charge then \$1.25 for each additional inch. *Height does not include handle.

LIFT SPAN LIGHTS FOR BASCULE BRIDGES

For Single and Double Lift Bridges. 180 Degree Red and Green Fresnel Lenses. Cast Bronze or Cast Aluminum Plain Finish – Watertight – Electric Only – Medium Screw Socket

Fig. 22 – Swinging type with fixed extension. Pipe is 2 inch size, 6 inches long. Light contains two medium screw sockets, one for each lens. Entrance for rebulbing or cleaning is through two 4-1/2 inch openings, one in back of upper section, the other in bottom of lower section, both closed by threaded cast caps. Complete with brass grease cup.

Fig. 127 — Fixed type, has eight integral mounting lugs, drilled for 3/8 inch diameter bolt. Two brass packing glands for cable and two threaded caps for entrance to each section.

Fig. 1012 – Swinging type with pipe extension, pipe "A" and "B" is 2 inch size, 2 inches long at "A" and 6 inches long at "B". Light is the same as Fig. 22 above.

Fig.	Cast	Cast	*Height	Height	Bronze
	Bronze	Aluminum	Overall	Lens	Weight
	Each	Each	Inches	Inches	Pounds
22	\$383.00	\$327.00	30-1/2	7-3/8	54
127	304.00	254.00	18-1/2	7-3/8	36
1012	448.00	387.00	32	7-3/8	56

Supplied in special color combinations if required . . . such as two red or two green lenses . . . also clear or amber lenses at above prices. Special length of pipe at "A" or "B", add \$16.50 set up charge then \$1.25 for each additional inch.

*Height does not include handle.



Fig. 1011



-R

GREEN

RED

Fig. 1012



ERKINS MARINE LAMP & HARDWARE GORP.

ANTIQUE DESIGN SHIPS LANTERNS

Although these lanterns are manufactured now the design is unchanged from that of centuries ago.

Old sailing vessels used Fig. 44 with a clear globe for cabin illumination and with a red globe for signaling "Breakdown" or "Not Under Command."

The oil burning bulkhead lantern Fig. 46 was used for illumination in cabins, passageways, decks, etc.

These lanterns are hand made for outdoor use by the countries oldest and leading manufacturer of marine navigation lights. They are authentic marine lanterns, not imitations.



Fig. 44





Fig. 46



Fig. 1045

OIL SIGNAL LIGHT-Fig. 44 With Clear Globe

No.	Diam. Globe Inches	Galvanized Steel Each	Polished Brass Each	Height Overall Inches	Weight Pounds
1	6	\$29.50	\$38.50	11	3
2	8	36.00	46.00	14-1/2	6
3	10	65.00	80.00	17-3/8	8-1/2

Distress Light with Red Globe, Add \$8.00 Each. Also available blue or white frosted globe -Same price as red. Electric with Medium Screw Socket, same price.

SPAR	EPARIS		Fou	ints
Size	Globes	Burners	Oil	Elec.
6	Fig. 264	Fig. 246 No. 0	Fig. 287	Fig. 274
8	Fig. 264	Fig. 246 No. 1	Fig. 286	Fig. 292
10	Fig. 264	Fig. 242 No. 2	Fig. 282	Fig. 288

- 🛨 -

10 Inch Size supplied with Fig. 267 Chimney.

OIL BULKHEAD LANTERN-Fig. 46 Polished Brass

No.	Each	Size Body Inches		
1	\$69.00	7 x 9-1/2 x 13		
2	81.00	9 x 13 x 17		

Spare brass founts only, \$9.00 each. Specify size required. Spare reflectors, \$6.50 each. Specify size required. Spare burners, see Fig. 242 No. 2. Spare chimneys, see Fig. 267 No. 2.

★

ELECTRIC BULKHEAD LANTERN-Fig. 1045 With Medium Screw Electric Socket - Polished Brass

No,	Each	Dimensions Inches		
1 2	\$73.00 85.00	7 x 9-1/2 x 13 9 x 13 x 17		

EBKINS MABINE LAMP & HABDWABE COBP:

ELECTRIC SIGNAL LIGHT-Fig. 1032

Canopy and Chain With White Frosted Globe - Polished Brass Supplied with 12 inches of chain and dome glass bottom for illumination of deck.

No.	Each	Height Lamp Only Inches	Diam. Globe Inches	Approx. Weight Pounds
1	\$48.00	11	6	3
2	55.00	14	8	4-1/2
3	83.50	16-1/2	10	6-1/2

With colored Globe Nos. 1 and 3 (red or blue), No. 2 (red, green or blue), add \$2.50 each.



ELECTRIC ANCHOR LIGHTS With dome glass bottom for illumination of deck. **Globe is clear Fresnel** All Brass - Medium Screw Electric Socket - Wired

Flush Canopy-Fig. 1023

No.	Polished Brass Each
1	\$28.00
2	33.00

Canopy and Chain - Fig. 1024

Polished Brass Each
\$29.00 34.50 97.00 116.00

No.

1

23

4





FLUSH CANOPY Fig. 1023



WALL BRACKET Fig. 1025

Length d	of Chain,	12	inches
----------	-----------	----	--------

Wall Bracket - Fig. 1025

Polished Brass Each

CANOPY AND CHAIN Fig. 1024

\$29.50 35.50

Sizes No. 1 and 2 Have Vertical Guards Only Per Illustration of Fig. 1023.

Dimensions: Figs. 1023, 1024 & 1025

No.

12

	Height Lamp Only	Diam. Lamp	Height Lens	Approx. Weight		ED LENSES
No.	Inches	Inches	Inches	Pounds	No.	Add Each
1	8-5/8	4-1/2	3-5/16	3	1	\$2.50
2	11-3/4	5-5/8		4	2	2,90
3	14-1/2	7-1/2		10	3	6.50
4	17-3/4	9-3/4	7-1/8	14	4	7.75

PERKING MARINE LAMP & DARDWARE GORP.

HINGE BURNERS-Fig. 242 All Brass Used in all cabin lamps, large running lights, bulkhead lamps. Width Wick Inches Diam. Thread Inches Per Dozen No. 2 \$45.00 1-1/4 7/8 **BRASS BURNERS-Fig. 246** No. 0 used in Class 1 lights. No. 1 used in Classes 2 & 3 Lights Diam. Thread Inches Width Wick Per Dozen Inches No. 7/8 7/8 \$14.40 1/2 0 Fig. 246 14 40 5/8 1 FLAT WICKS-Fig. 302 Per Dozen Flat Wicks, No. 0, 1/2 inch wide Flat Wicks, No. 1, 5/8 inch wide \$1.20 1.32 Flat Wicks, No. 2, 7/8 inch wide 1.56 = LONG TIME BURNER AND CHIMNEY-Figs. 245 & 272 Brass - Used in 10-day Anchor Light Fig. 596 Height Chimney Inches Diameter Chimney Burners Per Dozen Chimneys Per Dozen Wicks Per Dozen \$72.00 1 - 1/2\$3.00 \$21.60 1 - 3/4Fig. 245 * NAVY LANTERN GLOBE-Fig. 262 Standard equipment on Navy Lantern Fig. 49. Diameter of top - 2-1/2 inches. Diameter of bottom - 4 inches. Overall height - 6-1/2 inches. Net weight per dozen - 9 pounds. Clear Each Red Each Green Each Blue Each PERKO \$4.50 \$8.00 \$6.50 \$6.50 LIP OR DUAL CHIMNEYS-Fig. 267 Diam. Bottom Per Dozen Height Inches No. Inches 2 \$21.60 6 2-1/16 Fig. 262 HORNET CHIMNEY AND BURNER-Figs. 230 & 231 Clear Chimney - Brass Burner Used on Cabin Lamp Fig. 141 Size 1 and Fig. 168 Size 0. Burner uses Flat Wick Fig. 302, No. 0 Chimney Size Inches Burner Thread Inches Chimneys Per Dozen Burners Per Dozen \$12.00 \$20.40 7/8 4-5/8 x 1-1/2 ÷ ROUND GLOBES-Fig. 264 Fig. 231 Fig. 230 For Fig. 44 Globe or Distress Lights. Supplied in clear, colored or frosted. Colors are Red, Green or Blue. 6 and 10 Inch sizes NOT available in

Size		Frosted or		meter	Height
Inches	Clear	Colored	Top	Bottom	Overall
	Each	Each	Inches	Inches	Inches
68	\$ 8.25	\$13.00	3-1/8	3-1/8	6-3/16
	11.00	17.50	4	4	7-1/2
10	16.50	26.00	5-3/8	5-3/8	10-1/8

EAGLE CHIMNEY AND BURNER-Figs. 94 & 173

Fig. 94 is 6-1/2 or 8-1/2 inches high and 3 inches diameter base. Base Weight – 4 ounces. Please specify height.

Clear	 • •	 \$16.80	per dozen
Erected			

Frosted. \$19.20 per dozen

Fig. 173 uses Flat Wick Fig. 302, No. 2. Thread diameter is 1-3/16 inches. Weight is 1-1/2 ounces. All Brass \$18.00 per dozen.

Fig. 302



Fig. 272



Fig. 267

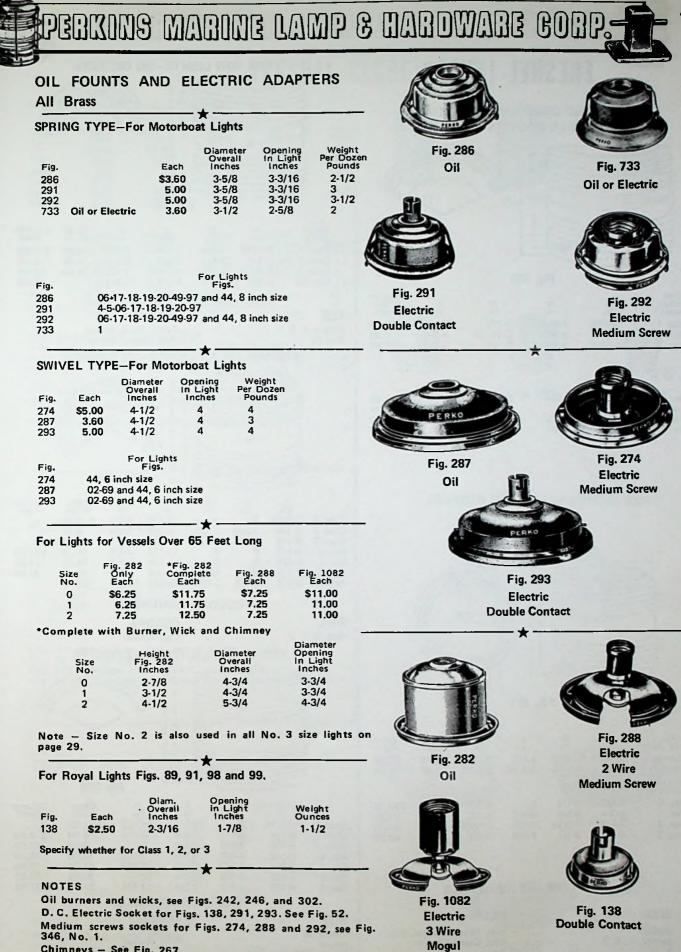


Fig. 264



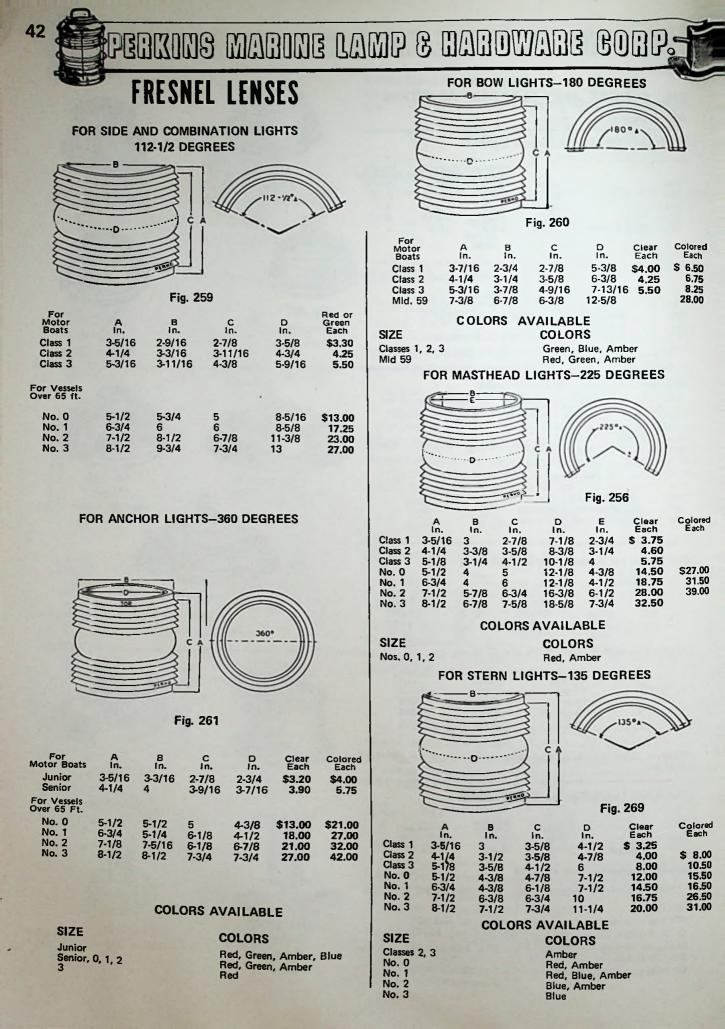
Fig. 94

Fig. 173



Chimneys - See Fig. 267

41



eekong marine lamp & hardware gor

FRESNEL GLOBES

FOR POLE, MAST AND STERN LIGHTS

Fig.	Clear Each	Red Each	Green Each	Blue Each	Amber Each
77	\$3.00	\$4.00	\$4.00		
106	4.20	5.75	5.75	\$5.75	\$5.75
248-P	1.20				
249	3.50				
250	2.65	3.20	3.20	3.20	3.20
604-P	1.20	2.10	2.10		
	Outside Diam,	Height Overall	Diam. Opening	Diam. Thread	Weight
Fig.	Inches	Inches	Inches	Inches	Ounces
77	2-5/8	5-1/2	1-7/8	2-3/8	8
106	3-1/2	5	2-3/4	3-3/16	20
248-P	1-3/4	2-1/2	1-11/16	2	1-1/2
249	3	3-5/8	2-1/4	2-3/4	10
250	2-1/2	2-5/8	1-1/2	2	6
604-P	1-1/2	1-7/8	13/16	1-1/16	1-3/4

FIG. 77 for FIGS. 488 and 489. FIG. 106 for Figs. 112, 145, 309, 540, 541, 542. FIGS. 248-P and 250 for Light Figs. 48, 329, 362, 371, 422, 428, 438, 455, 491, 605, 645, 658, 687, 1134, 1135, 1137, 1209, 1233, 1258, 1294. FIG. 249 for Light Figs. 103. FIG. 604 for Light Figs. 404, 609, 1147.

*Globes are high grade acrylic plastic.

PLASTIC GLOBES ACRYLIC

Fig.	Each	Height Inches	Inside Diam. Inch e s	Weight Ounces
74-P	\$.75	1-1/4	1-3/8	1/2
186-P	.90	2-1/8	1-1/2	3/4

÷

Figs. 74 and 186 in clear, red or green. Fig. 74 for S.S. Lights, Figs. 902, 963, etc. Fig. 186 for Figs. 910A, 911A, 1278, 1279, etc. Fig. 74 has Internal Magnifying Section for higher intensity.

GLOBES FOR DOME LIGHTS

				Diar	neter Overa	11
Trade Size Inches	Fig. 132 Each	Fig. 133 Each	Fig. 257 Each	Fig. 132 Inches	Fig. 133 Inches	Fig. 257 Inches
3 4			\$1.75 2,30			2-3/4 4
5		4.00	2.50		5-3/8	5
8	\$3.60			7-3/4		

Fig. 132 frosted, for Fig. 753. Fig. 133 Opal, for Fig. 385. Fig. 257 diffusing, for Figs. 294, 300, 308 and 555.

Fig. 74-P

Fig. 186-P

Fig. 132



Fig. 133



Fig. 257



*Fig. 248-P

Fig. 249

Fig. 77




Fig. 106



*Fig. 604-P

PEBKINS MARINE LAMP & DARDWARE CORP.

ALL ILLUSTRATIONS SHOW ACTUAL SIZE OF BASE





44



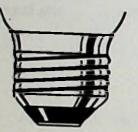
Miniature

Screw

Bayonet

(D.C.)

Miniature Bayonet





Medium


Prefocus

1 2

Medium Screw







Cartridge Type

ELECTRIC LIGHTING LAMPS D DAYONET D C DAGE

		Fł	G. 337 B	AYONEI	D.C. BASE		
No.	Volts	Candle Power	Amps.	Watts.	Diameter Bulb Inches	Clear Each	Frosted Each
2 -	2.9		.15		1	\$2.50	
4 -	6-8	6			3/4	.25	
10 —	12-16	4			3/4	.21	
11 -	12-16	6			3/4	.28	
12	12-16	15			3/4	.37	
13 —	12-16	21			1	.40	
17 -	32	3			3/4	.65	
18 –	32	6			1	.75	
19 —	32	15			1	.95	
23	120			10	7/8	.53	

Packed 10 Lamps to a box.

		FIG.	53 MINIATU	RE SCREW BASE	
1 –	1.35		.06	3/8	.48
2	6		.04	9/16	.40
		FIG. 5	6 MINIATUR	E BAYONET BASE	E
1 -	1.3	FIG. 5	6 MINIATUR .1	E BAYONET BASE 7/16	E .38
1 – 2 –	1.3 6	FIG, 5			

FIG. 340 MEDIUM SCREW BASE

5 —	12	15	2-1/8	1.45 \$1	.20
6 —	12	25	2-3/8	1	.10
7 -	12	50	2-5/8	1	.22
11 —	32	15	2-1/8		.95
12 -	32	25	2-3/8		.80
13	32	50	2-5/8		.80
17 —	120	50	2-3/8	.70	
19	120	100	2-3/8	.70	
20 -	120	15	1-3/8	.65	

FIG. 532 MOGUL SCREW BASE

		Double Filament		3-1/8	9.00
-	120	Double Filament	100-100	3-1/8	9.00

FIG. 70 CARTRIDGE TYPE BASE

0 -	12	6	.74	17/32×1-3/4	.55
1 -	12	15	1.17	17/32×1-3/4	.55

FIGS. 800 to 820 HIGH POWER LAMPS FOR SEARCHLIGHTS -SEE PAGE 66.



4-WAY CONNECTOR FOR TRAILER LIGHTS-Fig. 739

This lustrously, chromium plated, die cast 4-way plug-in socket set is the convenient answer to connecting all trailer lights with auto electrical system. The receptacle end is recessed into the auto body. It features a snap cover which keeps moisture out when plug is not in use and also serves to lock the male plug fast into socket when lights are hooked-up. The plug is keyed to assure all lights are properly connected. Both the socket and the plug are easily wired to inside screw terminals.

Each	Length Overali Inches	Width Flange Inches	Weight Ounces
\$3.55	3-3/4	2-1/8	4-1/2

4-PRONG CONNECTOR-Fig. 751

Bakelite Body -- Soft Rubber Caps -- Screw Terminals --Fixed Polarity -- All Brass

Excellent for boat trailer electrical hookups.

Each	Length Overall Inches	Diameter Overali Inches
\$1.65	2	1-1/8
Standard package 10	pieces.	

DOUBLE CONTACT CONNECTOR-Fig. 749

Hard Rubber Insulation – Brass Contacts – Soft Rubber Waterproof Caps

- + -

n es

· ★ ·

Each	Size	Dozen Ounces
\$1.25	15/16 x 2-1/2	10
Standard package 10 p	ieces.	

DOUBLE CONTACT CONNECTOR-Fig. 42 Hard Rubber Insulation - Brass Contacts

Each	Size Inches	Weigh Doze Ounce
\$1.05	1 x 9/16	6

BAYONET SOCKETS-Fig. 472

Phenolic – Single and Double Contact

No. 20	Each \$1.70	Type Double contact	Height Inches 1	Diam. Base Inches 1-3/8	Weight Dozen Ounces 9
21	1.70	Single contact	1	1-3/8	9
Stand	lard packa	age 10 pieces.			

ELECTRIC SOCKET ADAPTERS—Fig. 405 For Converting Various Types of Sockets

No.	Each

1-From Bayonet Dble. Contact to Med. Screw\$1	.35
2-From Med. Screw to Bayonet Dble. Contact 1	.65
3-From Mogul to Medium Screw 1	.65

Standard package 5 pieces.

MEDIUM SCREW SOCKET-Fig. 222 Porcelain - 250 volts - 660 Watts

No. 1	Complete Each \$1.00	Gaskets Only Each \$.12	Height Inches 1-5/8	Size Base Inches 2x1-1/4	C to C of Siots Inches 1-1/2
----------	----------------------------	----------------------------------	---------------------------	-----------------------------------	---------------------------------------




Fig. 739



Fig. 751

Fig. 749



Fig. 42



Fig. 472



Fig. 405



46



Fig. 24

Fig. 52



Fig. 747



Fig. 276



Fig. 346 **Medium Screw** 2 Wire



Fig. 270 Mogul 3 Wire

NEW BAYONET DOUBLE CONTACT SOCKETS-Fig. 24

Delrin Body - Bronze Spring - Non Corrosive - with Pigtails

Α	new	socket	with a	single	phosphor	bronze	spring,	positive	
CO	ntact	•							

No.	Each	Pigtails	Diameter	Length Inches	Weight Ounces
		-			
1	\$.65	12	3/4	3/4	3/8
2	1.15	60	3/4	3/4	3/4

Standard package, 10 pieces

KING MARINE LAMP & HARDWARE CORP.

No. 1 used in Figs. 89, 91, 98, 99, 421, 422, 428, 438, 455, 491, 955, 1202, 1203, 1215, 1217. No. 2 used in Figs. 605, 645, 658, 687, 1134, 1135, 1137, 1148, 1206, 1209, 1233, 1258, 1259, 1294.

- * -

BAYONET DOUBLE CONTACT SOCKET-Fig. 52

Brass Case - Bronze Spring

Each	Outside Diameter Inches	Length Inches	Length Pigtails Inches	Weight Ounces
\$.60	11/16	7/8	5	1/2
Stan	dard package 10) pieces.		

This socket used with the following items:

Iso	all	International	Lights	such	as	Figs.	962,	910A	and
	348	385			113			1283	
	329	375			- 98	34		1282	
	296	371			- 98	30		1144	
	277	362			52	21		1139	

1278 series. ÷

BAYONET DOUBLE CONTACT SOCKETS-Fig. 747 Brass

: Case – H	ard Rubber	Insulation	
Each	Length Inches	Outside Diameter Inches	Weight Dozen Ounces
\$1.25	1-1/8	11/16	6

Wires enter bottom, screws in side. Standard package 10 pieces.

BAYONET DOUBLE CONTACT SOCKETS-Fig. 276 Brass C

No.	Each	Length Overail Inches	Weight Per Dozen Ounces
0	\$1.20	1-1/2	7
2	1.20	2	11
3	1.20	2-3/8	14
4	1.20	3	16

- -

SCREW TYPE SOCKETS-Figs. 270 & 346 PHENOLIC

Fig. 346 - 250 Volts - 660 Watts - C.G. Approved

	No. 1 2	Each \$.80 .80	Size Thread Inches 1/8 3/8	Height Inches 1-7/8 1-7/8	Extreme Diameter Inches 1-3/8 1-3/8	Weight Dozen Pounds 1 1
_	Standard	package	5 pieces.			

Fig. 270 - 600 Volts - 1500 Watts - Navy 9-4779-L

Each .	Height Inches	Outside Diam. Inches	Weight Ounces
\$4.00	2-3/16	2-1/8	6

With white metal mounting cap tapped 3/8 inch I.P.S. add \$.50 each.



erkons marine lamp & hardware corp

PLASTIC CABLE STRAPS - Fig. 196

Made of pliable butyrate in clear color and ultra-violet stabilized for weather resistance, this new strap eliminates the need for insulating cushion and provides excellent cable support at low cost. Single screw saves labor and fastenings. Width for all cable sizes 1/2". I.D. of fastening hole 3/16".

No.	Cable Diameter Inches	Per 100	No.	Cable Diameter Inches	Per 100
1	3/16	\$2.90	5	1/2	\$4.20
2	1/4	3,10	6	5/8	5.25
3	5/16	3,35	7	3/4	6.25
4	3/8	3.55			

+

Standard package 100 pieces per size.

BRASS CABLE STRAPS—Fig. 121

For Cable, Tubing, Control Wire, Etc.

No.	Inside Diam. Inches	Per 100	Length Inches	Width Inches	No.	Inside Diam. Inches	Per 100	Length Inches	Width Inches
1	1/8	\$3.50	1-7/16	1/2	6	7/16	\$5.00	1-5/8	1/2
2	3/16	3.75	1-3/8	1/2	7	1/2	5.35	1-1/2	1/2
3	1/4	4.15	1-5/16	1/2	8	5/8	6,25	1-3/4	1/2
4	5/16	4.15	1-3/16	1/2	9	3/4	7.00	1-7/8	1/2
5	3/8	4.60	1-5/8	1/2					

- 🛨 -

Standard package 100 pieces per size.

LINE SUPPORT CLIPS-Figs. 163, 164 & 165

Aluminum – Synthetic Rubber Cushion

Used in the aircraft industry for supporting electrical, fuel, instrument, oil and water lines.

No.	For O.D. Line Inches	FIG. 163 Per 100	F1G. 164 Per 100	FIG. 165 Per 100	Width Inches
1	3/16	\$11.00	\$19.50		3/8
2 3	1/4	10.25	18.00		3/8
3	5/16	11.00	18.00	\$25.00	1/2
4	3/8	11.00	18.50	26.50	1/2
5	1/2	12.00	21.00	31.00	1/2
6	5/8	15.00			

*-

Standard package 100 pieces per size.

BLACK BAKELITE SWITCH NAME PLATES—Fig. 519 Engraved White Lettering

Stock name plates are:

Anchor Light Horn Anchor Winch Ignition **Bilge Pump** Lights Blower Master **Bow Light** Masthead Light Cabin Lights Misc. Choke Neutral Off Compass Deck Lights On **Outdrive Tilt** Docking Light Panel Lights Dome Lights Pilot Engine Room Fan Port Light Flood Lights Radio Range Light Forward Reverse Fuel Fuel Pump **Running Lights** Searchlight Heater

Siren Spreader Light Stbd. Light Starter Stern Light Switch Tachometer Throttle Towing Lights Water System Wiper 12 Volt 32 Volt 110 Volt 110V DC

Weight Per Dozen Ounces

1/2

Per
DozenLength
InchesWidth
InchesScrew
Size No.\$4.801-1/21/24

Standard package, one dozen each name. Less than one dozen each name, \$.60 each. Special name plates in standard size, \$.90 each. Minimum quantity 1 dozen each name. Special name plates in special sizes. Price on application. Minimum quantity, 1 dozen each name.



Fig. 196



Fig. 121







Fig. 163 Single

Fig. 164 Double

Fig. 165 Triple

BE SURE TO SPECIFY SIZE




Fig. 519



erking marine lamp & hardware corp

Sp Sp



48



BACK VIEW OF

Fig. 517



Fig. 626




Fig. 647




Fig. 629



Fig. 694



Fig. 627

BLACK BAKELITE SWITCH PANEL-Fig. 517

Engraved White Lettering – Chromium Plated Brass Switches – Improved 5 Gang Panel – With Fuse Holders

Our stock panel is illustrated. Dealer or user may change name plates as desired as they are removable. For additional selection see Fig. 519. For changes made at factory, add \$1.00 per panel.

The fuse holders will accommodate standard $1/4 \times 1-1/4$ glass tube fuses.

Each	Size Inches	Weight Ounces
\$23.50	6-1/2×4-1/4	10
are Switches, See are Fuse Holders,		

FUSE PANELS-Fig. 626

Molded Plastic Base – Brass Parts – For 20 Amp. Glass Fuses

Number of Gangs	Each	Dimensions Inches	Weight Ounces
3	\$2.00	2-1/4x2-7/16x3/16	2
4	2.75	3 x2-7/16x3/16	2-1/4
5	3.25	3-3/4x2-7/16x3/16	2.1/2
6	4.00	4-1/2x2-7/16x3/16	2-3/4

Standard package 5 pieces

COMBINATION FUSE

AND TERMINAL BLOCK-Fig. 647

With Heavy Duty Binding Posts - Molded Plastic Base -Brass Parts - For 20 Amp. Glass Fuses

Number Of Gangs	Each		nensions inches	Weight Ounces
4	\$ 7.50	3 x	3-5/16x3/16	3-1/2
6	10.50		3-5/16x3/16	5
8	13.00	6 x	3-5/16x3/16	7
12	20.00	9 x	3-5/16x3/16	11

Standard package 5 pieces.

FUSE PANELS—Fig. 629 With Single Buss Bar — Molded Plastic Base — Brass Parts — For 20 Amp. Glass Fuses

Number Of Gangs	Each	Dimensions Inches	Weight Ounces
4	\$3,25	3 x2-7/16x3/16	2
6	4.85	4-1/2x2-7/16x3/16	3
8	6.50	6 x2-7/16x3/16	4
12	9.00	9 x2-7/16x3/16	6-1/2

Standard package 5 pieces.

FUSE PANEL-Fig. 694

Molded Plastic – Brass Metal Parts – For Glass Fuses up to 30 Amp

For two active fuses and one spare.

Each \$1.50	Dimensions Inches 2-7/16x1-1/2x3/16	Fuse Inches 1-1/4	Weight Ounces 1-1/2
Standard paci	kana 5 nieces		

S

TERMINAL BLOCKS-Fig. 627

Molded Plastic Base - Brass Parts

Number of Gangs	Each	Dimensions Inches	Weight Ounces
2	\$1.25	1-1/2x1-1/2x3/16	1-3/4
4	2.30	3 x1-1/2x3/16	2
6	3.50	4-1/2x1-1/2x3/16	2-1/4

Supplied in even number of gangs only. Standard package 5 pieces.

NEW MODULAR SWITCH PANELS

CHROMIUM PLATED

Embossed Turquoise Lettering – Aluminum Matte Background – Self-Adhesive Name Plates – Chromium Plated Brass Toggle Switches – Bakelite Fuse Holders for Glass Fuses.

Add to or remove sections as desired, size of panel and quantity of switches regulated only by the space available.

ASSEMBLED 5 POSITION PANEL-Fig. 512

This is a stock panel but section "B" may be added or names changed by dealer or owner. See selection of name plates below.

Each	Dimensions Inches	Weight Ounces
\$21.00	6-1/4x3-3/4	16

Note – This panel assembled with one section "A". Four section "B". One section "C".

MODULAR SECTIONS - Fig. 511

Eac

\$3.1

С

To be purchased individually and assembled by owner to meet requirements.

SECTION "A"

As illustrated, consists of top mounting panel, one switch, one fuse holder, no name.

.h	Dimensions Inches	Weight Ounces
15	1-3/4x3-3/4	3-1/2

SECTION "B"

Consists of one switch, one fuse holder, no name.

Each	*Dimensions Inches	Weight Ounces
\$3.15	7/8x3-3/4	2-1/2

SECTION "C'

onsists of bottom m	nounting panel.	
Each	* Dimensions Inches	We Ou
\$1.20	1x3-3/4	2-

*Does not include assembly eyes.

NAME PLATE FRAMES - Fig. 531

Chromium Plated

To accommodate any of the following embossed self-adhesive name plates.

Each	inches	Ounces
\$.25	$1 \cdot 1/2 \times 1/2$	1/2
Standard package-10	pieces.	

ALUMINUM NAME PLATES - Fig. 490

Embossed turquoise lettering - self adhesive. For all above panels and frames.

+

Name Selection Available.

Bilge Pump Fue Blower Hor Cabin Lights Mas		Dome Light Fuel Horn Masthead Light Misc.	Radio Running Lights Spreader Light Starter Wiper
	Each	Dimensions Inches	
	\$.30	15/16 × 3/8	

Standard package-10 pieces

Note – Personalized Name Plates for Section "C" supplied in minimum quantity of 50 pieces. Price on application.

nces 1/4




Fig. 512




Fig. 511




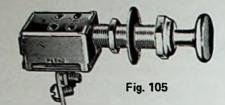
Fig. 531

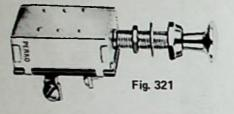


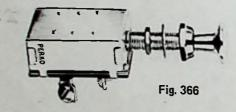
Fig. 490

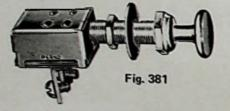
50


MABINE LAMP & DABDWARE GOBF KUUS











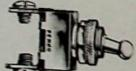


Fig. 688



in. 745

PUSH AND PULL SWITCHES-Fig. 105 All Brass - 2 Terminal - Off-On

~~	D1033 - 2	. or minimum	••			
		With	Screw Term	ninals		
No.	Chromium Plated Each	Diam. Neck Inches	For Wood Thickness Inches	Length Overall Inches	Diam. Knob Inches	Weight Ounces
1	\$1.80	3/8	1	3	3/4	2
2	1.90	3/8	1-1/4	3-1/4	3/4	2-1/2
	Wi	ith Quick	Disconnec	t Termina	als	
3	\$1.80	3/8	1	3	3/4	2
C+++	dave nackao	a 10 mia	cat			

*

Standard package 10 pieces.

PUSH-PULL SWITCH-Fig. 321

All Brass – 3 Terminal – Off-On-On

First "On" Position Energizes One Circuit.

Second "On" Position Energizes Other Circuit.

Ideal for Anchor Light on separate circuit from Running Lights, all on one switch.

Chromium Plated Each	Diam. Neck Inches	Diam. Knob Inches	For Wood Thickness Inches	Weight Ounces
S2.40	3/8	3/4	1	3-1/4

 \star

Standard package 10 pieces.

3-POSITION PUSH-PULL SWITCH-Fig. 366

All Brass - 2 Circuit - Off-On-On

For use with combination bow and anchor lights illustrated on pages 6 and 7. First position is off; second position for side, stern and bow lights third position is for anchor light illuminates both compartments of bow-anchor light.

Chromium Plated Each \$2.40	Diam. Neck Inches 3/8	Diam. Knob Inches 3/4	For Wood Thickness Inches 1	Weight Ounces 3-1/4
--------------------------------------	--------------------------------	--------------------------------	--------------------------------------	---------------------------

Standard package 10 pieces.

\star 3-POSITION PUSH-PULL SWITCH-Fig. 381

All Brass -	3	Terminal -	3/4	Inch	Chromium	Plated	Knob
0							

3 position switch - OFF - ON - ON

First "on" position energizes one circuit. Second "on" position energizes all circuits,

	1	With Scre	w Terminal	s	
No. 1	Chromium Plated Each \$2,25	Diam. Neck Inches 3/8	For Weed Thickness Inches	Length Overali Inches 3-314	Weight Cunces 3
			connect Ter		-

3	\$2.25	3/8	1	3-3.4	3
Standard	Dackana 1	0			

TOGGLE SWITCH-Fig. 68S

All Brass - Screw Posts - No Leads - 30 Amp.

Nickel Plated Each \$1,15	Length Nack Inches 3/8	Diam. Neck Inches	Max, Thiomess of Fanol Incres	Weight Cunces
	20	7/16	3.16	4

Standard package 10 pieces.

TOGGLE SWITCHES-

Rmm .		3- FIG. 140	>				
chass with	Bakelite	Insulation	- Witch	S lash	Wine	Leads	
20 Amn	- sector	madiation	- 11101	O HIGH	unc	Louis	

Nichel Piated Each S1.00	Lengin Neck Inches 7/16	Diam. NACK Inches 7/16	Sotwoon Look Nuts Inches	Weight Ounces 3/4	
	1110	4110	5/16		

With watertight cap and chain, add \$1.20 each. NOTE-Spare knobs for above Push-Puil switches, \$.50 each.

PERKINS MARINE LAMP & HARDWARE CORP.

MOMENTAR				
OR DASHBO	DARD HO	RN BUTTO	DN—Fig. 255	
		••	2 Point, 2 T n – 20 Amp	erminal Spring
	Wit	h Screw T	erminals	
		Diameter Neck	For Wood Thickness	Weight
No.	Each	Inches	Inches	Ounces
1	\$2.20	5/8 als Disaars	1 nect Terminal	2-1/2
3	\$2.20	5/8	1	2-1/2
	Standa		e, 10 Pieces	
IGNITION L	OCK SWI		316	
		•		- 2 Keys - 3
Amp.				,
No. 1 Die Ca	st Zinc He	ousing		
No. 2 All Bra	ass	Diameter	Length	
No. E	ach	Neck	Neck	Weigh Ounce
	3.00	3/4	5/8	4
2 4	4.85	13/16	1	4-1/2
Standard Pac	kage, 10 F			
		¥ -		
IGNITION-S				
			inal – 2 Key	
			TON - STAR to ignition p	
			ings are stain	
acc nat is c		neter	Length	1035 50001.
Each		sck :hes	Neck Inches	Weight Ounces
\$5.10		/4	1-1/16	4-1/2
Standard Pac	kage, 10 P	lieces		
		* -		
MAGNETO I	IGNITION	STARTE	R SWITCH-	Fig. 304
All Brass -	5 Termi	nais — 2 i	Keys —	
3 POSITION	IS - OFF	RUNNIN	G - START	
Face Nut Ch	romium P	ated, Stain	less Steel Sp	rings
		neter eck	Length Neck	Weight
Each	Inc	hes .	Inches	Ounces
\$5.75	13	/16	1-1/4	8
	ckade 5 F	ieces.		
Standard pag	situge, o i			

Red Lexan Plastic Housing - Vapor Tight - Bakelite Control Knob - Copper Contacts - Brass Terminals -Stainless Steel Spring.

For Use With Alternators or Generators.

Rated at 210 amperes continuous, 315 amperes intermittent. (6, 12, and 32 volts)

Supplied for flush mounting with battery cable through bulkhead.

Tested and accepted for labeling and listing by the Yacht Safety Bureau, Inc.


Fig. 85-A for 2 or more batteries

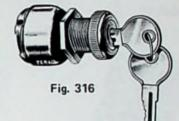
Fig. 96 for a single battery.

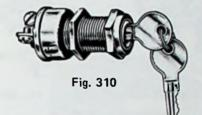
oo lor a sing				
Each	Diameter Inches	Depth Inches	Weight Ounces	
\$15.00	5	1-3/4	10	

If offset mounting is required permitting cable to pass in back of housing, we supply a set of offset legs 1/2 inch long. Per set \$.65.

Spare Control Knobs \$.85 each.







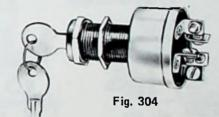




Fig. 85-A



ins madine lamp & Dardware Corr





Fig. 191



NOTE: All boxes have one 1/2" I.P.S. Tapping. Extra tappings add \$1.00 for each hole. Packing Glands for above, \$2.00 each.

KNIFE OR BATTERY SWITCHES-Fig. 191

Ebony Asbestos Base - High Jaws - One or Two Pole -Single or Double Throw - 250 Volt D.C. - 500 Volt A.C.

SINGLE POLE - SINGLE THROW

			Dimensions	
Na	Each	0.000	Base	Weight Pounds
No.	Each	Amps		
1	\$ 7.50	60	6-3/4 x 1-5/8 x 5/8	3/4
23	15.00	100	6-3/4 x 2 x 3/4	2-1/2
3	24.50	200	10 x 3 x 1	4
SINGLE F	POLE - C	OUBLE	THROW	
4	\$12.00	60	9-1/4 x 2 x 3/4	3-1/2
5	27.50	100	10 × 3 × 3/4	4
6	40.00	200	12 x 4 x 1	8
DOUBLE	POLE -	SINGLE	THROW	
7	\$11.50	60	6 x 4-1/2 x 5/8	3
8	22.75	100	7-1/8 x 5 x 3/4	3
9	38.00	200	9-1/2 x 6 x 1	10-1/4
DOUBLE	POLE -	DOUBLE	THROW	
10	\$17.00	60	9-1/2 x 6 x 3/4	5-1/4
11	41.00	100	10-1/4 x 7 x 3/4	8-1/2
12	57.50	200	15 x 7-3/4 x 1	16

RECEPTACLES AND PLUGS-Figs. 968, 969, 970 & 971 YACHT SIZE - WATERTIGHT - CAST BRONZE BOXES -6 TO 125 VOLTS

Fig. 968 Round Flush Type Without Box - 5 Amp. - 2 Wire

Each	Each	Inches	Inches	Pounds
\$21.50	\$7.25	2-1/4	3/4	1/2
Complete With Plug	Plug Only	Diam. Plate	Depth	

Fig. 969 Round Flush Type With Box - 5 Amp. - Bottom Inlet - 2 Wire

Complete With Plug Each \$25.00	Plug Only Each \$7.25	Diam. Plate Inches 2-1/4	Diam. Box Inches 1-5/8	Depth Box Inches 1-1/4	Weight Pounds 3/4

Fig. 970 Heavy Duty Flush Type – 10 Amp. – 2 Wire Fig. 971 Heavy Duty Surface Type – 10 Amp. – 2 Wire

Fig. 970 Complete Each \$25.00	Fig. 971 Complete Each \$25.00	Plugs Only Each \$7.25	Diam. Plate Fig. 970 Inches 3-1/2	Diam. Box Fig. 971 Inches 2-3/4	Weight Fig. 970 Pounds 1-3/4
---	---	---------------------------------	---	---	---------------------------------------

WATERTIGHT SNAP SWITCH-Fig. 974

Flush or Surface Types – Cast Bronze – 10 Amp. – 2 Wire Ratchet under knob to prevent turning in wrong direction.

Single Pole	Flush Type \$19.80	Surface Type \$18.00	Diam, Plate Inches 4	Diam. Box Inches 3	Depth Box Inches 1-1/2	Weight Pounds 2
				-		

WATERTIGHT CONNECTION BOX - Fig. 1252

Cast Bronze - Surface Type

With 4-wire phenolic connection block and rubber gasket. Price does not include packing glands in illustration.

CompleteSpareInsideBiocksDiam.EachEachInches\$14.00\$2.853	Inside Depth Inches 1-3/8	Weight Pounds 1-3/4
--	------------------------------------	---------------------------

erking marine lamp & Dardware Corp

SHIP RECEPTACLES-FIGS. 1122 & 1125 FOR POWER INLET

3 WIRE GROUNDING - TWIST LOCK

FIG. 1122 - 30 AMP - 125 VOLT A.C. OR D.C.

Polished chromium plated forged bronze cap and flange. Completely watertight when energized or when not in use. Flange face measures $3'' \times 3''$; through hull depth is 13/16''; thickness outside hull is 1-1/8''. Weight 1-1/4 pounds.

Each \$29.00

FIG. 1125 - 20 AMP - 125 VOLTS A.C. OR D.C.

Polished chromium plated wrought brass with Neoprene stopper and brass chromium plated bead chain, contacts and screws are brass. All corrosion resistant. Diameter of flange is 2-7/8 inches. Depth through hull is 1-3/4 inches. Weight 1/2 pound.

Each \$7.00

LIVE CONNECTORS-FIGS. 1123 & 1126

FEMALE DESIGN-NO "LIVE" PRONGS

FIG. 1123 - 30 AMP - 125 VOLTS A.C. OR D.C.

High impact bakelite body with seal-tite Neoprene cover forming a moisture proof gasket when locked into ship receptacle. Contacts and screws are brass. For Fig. 1122 receptacle. Overall length is 3-7/8 inches. Weight 12 ounces.

Each \$15.25

FIG. 1126 - 20 AMP - 125 VOLTS A.C. OR D.C.

Same as above but for Fig. 1125 receptacle. Overall length is 3-5/8 inches. Weight 9 ounces.

Each \$7.75

SHORE PLUG TO DOCKSIDE OUTLET-FIGS. 1124 & 1127

For conventional 3 wire grounded dockside receptacles, same quality and features as connectors above. Overall length is 3-5/8 inches. Weight 7 ounces.

Fig. 1124 for Fig. 1123 connector. Each \$9.75 Fig. 1127 for Fig. 1126 connector. Each \$5.50

LIGHT DUTY SHIP TO SHORE CONNECTOR-Fig. 72 110 Volts - 25 Amps. - 2 Wire

Bakelite base has light duty male terminal. Plug is phenolic with bronze female prongs, all rubber covered. Will accommodate No. 10 wire. Plug locks in base. A chained rubber cap for base when disconnected.

Complete Each \$4.25	Diam. Base Overall Inches 3-1/8	Depth Of Base Inches 3/4	Diam. Hole Required Inches 1-3/4	Weight Ounces 5	
----------------------------	---	--------------------------------------	--	-----------------------	--

Part A – Complete with Cap and Chain, each \$2.50 Part B – Live Connector only, each \$1.25 Parts B and C – Connector with cover, each \$2.50 Part C – Less Part B, each \$1.80 Part A – only supplied complete as illustrated




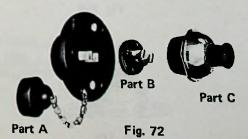
Fig. 1122-30 AMP.



Fig. 1123-30 AMP. Fig. 1126-20 AMP.



Fig. 1124–30 AMP. Fig. 1127–20 AMP.



54

EDKING MARINE LAMP & DARDWARE CORP



Fig. 1189



Fig. 1190

WATERTIGHT DECK CONNECTIONS-Fig. 1189 Brass with Black Plastic Caps - Double Contact **Chromium Plated**

The caps snap on or off for quick connection. The connector is brass, well insulated.

Each	Diameter Inches	Height Inches	Weight Ounces
\$4.95	1-5/8	1-3/16	2
Standard Package	10 Pieces		

WATERTIGHT DECK CONNECTION-Fig. 1190

Zamak with Plastic Caps - Double Contact - Chromium Plated

+

Same as above Fig. 1189 in every detail except metal flange is Zamak.

Each \$2.65

Standard Package, 10 Pieces

WATERTIGHT CABLE OUTLETS-Figs. 424 & 1191 All Brass or Zamak - Chromium Plated

Has rubber grommet for watertight passage of cable through deck or bulkhead, also prevents chafing of cable insulation.

Fig. 424 Each	Fig. 1191 Each	Diameter Base Inches	For Cable Inches	Weight Ounces
\$2.85	\$1.80	1-1/4	5/16	1

Standard Package, 10 Pieces

DUPLEX WALL RECEPTACLE-Fig. 1131

Specially designed for Marine Use in Highly Corrosive Atmosphere

Fig. 1131 receptacle is a Navy type unit with all brass metal parts and phosphor bronze contacts. Body is made of high impact Bakelite. Each receptacle will accommodate either standard two pronged plugs or grounded 3 pronged plugs. Unit is fitted with two grounding screws for recommended 3 wire systems. 15 Amp. - 125 Volts.

Each \$2.90

-*-STAINLESS STEEL MARINE COVER PLATE-Fig. 1132

Fig. 1132 cover plate is made of high quality, noncorrosive 18-8 stainless steel. Its beautiful natural satin finish will last for years.

Each \$1.30

+-

Standard Package, 10 Pieces

Standard Package, 10 Pieces

FUSED LINE CONNECTOR - Fig. 786 Molded Bakelite - With 20 AMP. Fuse and Wire Leads

For Standard Glass Fuses 1-1/4 Inches Long.

Each	Length Inches	Diameter Inches	Weight Ounces
\$.80	2-1/8	5/8	3/4
Standard Baskass	10 0		

HOF	RN PUSH	BUTTON -	Fig. 275		
Bras	s - Chrom	nium Plated	- Bakelite	Button	and Interior
	Chromium Plated Each	Length Overall Inches	C to C Holes Inches	Diam. Inches	
	\$1.45	2-5/8	2-1/8	1-1/2	1

Standard Package, 10 Pieces








Fig. 1132



Fig. 786







erkons marine lamp & hardware cor

NEW INDICATOR LIGHT-Fig. 134 WITH DIMMER FOR NIGHT RUNNING

Polished Chromium Plated Brass Bezel

Chromium Plated Facing Washer – Red Lens Screw Terminals – For 12 Volt No. 1815 Lamp

To regulate the brightness of light simply rotate the Bezel-

Each \$3.75	Diameter Lens Inches 1/2	Max. Panel Thickness Inches 1/2	Diameter Bezel Inches 7/8	Weight Ounces 1-1/2
		<u> </u>		

NEW INDICATOR LIGHT-Fig. 135

WITHOUT DIMMER

Polished Chromium Plated Brass Bezel Chromium Plated Facing Washer – Red Lens Screw Terminals – For 12 Volt No. 1815 Lamp

Diameter Lens Inches	Panei Thickness Inches	Diameter Bezel Inches	Weight Ounces
3/4	1/2	7/8	1-1/2
	Lens	Diameter Panel Lens Thickness Inches Inches	Diameter Panel Diameter Lens Thickness Bezel Inches Inches Inches

Printed discs indicating switch or light, available for this unit. Also colored lenses, prices on application.

NEW "GLO-LITE" INDICATOR LIGHTS-Figs. 136 & 137 With 12 Volt Bulb - Red Color

 \star

Fig. 136 for snap in mounting in thin panels. Fig. 137 with Tinnerman nut for mounting in thick panels.

Fig.	Each	Diameter Lens Inches	For Diameter Hole Inches	Overali Length Inches	Weight Ounces
136	\$1.35	3/8	3/8	1-5/8	1/2
137	1.50	7/16	1/2	1-3/8	1/2

Available in green or blue, price on application.

NEW INSTRUMENT PANEL LIGHT-Fig. 139

Non Corrosive – Waterproof – For 12 Volt No. 1815 Lamp – Chromium Plated

- * -

An excellent shielded light for instruments or charts.

Each	Diameter Shleid Inches	Diameter Bezel Inches	Max. Panel Thickness Inches	Weight Ounces
\$3.60	1/2	3/4	3/8	3/4

NEW UTILITY LIGHT—Fig. 140 White Nylon — With 12 Volt Lamp


For instruments, charts or general fair illumination.

Each	Size	Weight Ounces
\$1.50	1-3/8 x 5/8	1/4

DASHBOARD LAMP — Fig. 184 Brass — Chromium Plated — Double Contact Socket With Switch — For 6 C.P. Bulb

Bulb is not included.

Each	Length Overall Inches	Size Base Inches	Weight
\$4.00	2-1/2	1-11/16 x 1-3/16	1-3/4












Fig. 184

56





Fig. 217 - Zamak Fig. 450 - Bronze

ELECTRIC CABIN FIXTURES

With Medium Screw Sockets For 6 - 12 - 32 or 110 Volts

STREAMLINE PATTERN - Figs. 217 and 450

Zamak Die Casting or Cast Bronze with Turn Switch

Fig.	Polished Bronze Each	Chromium Plated Each	Size Base Inches	Projection Less Lamp Inches	Weight Ounces
217	\$7.15	\$2.75	2-1/2x2-1/4	2-1/2	8
450		7.70	2-1/2x2-1/4	2-1/2	11

· ★ ·

Spare socket with switch, \$1.00 each.



Fig. 1295

STREAMLINE PATTERN - Fig. 1295

	– Zamak I	Receptacle for Die Casting –		tazor and Plated —
Chromium Plated Each \$3.25	Size Base Inches 2-1/2x2-1/4	Drop Less Lamp Inches 2-1/4	Depth Less Lamp Inches 2-1/2	Weight Ounces 8-1/2

*-

Spare socket with switch \$1,00 each Spare power receptacle \$.45 each.

OVAL BASE PATTERN - Fig. 1237

Zamak Die Casting - Chromium Plated - Turn Switch

Chromium	Size
Plated Each	Base
\$4.00	4-1/2x1-5/8

Drop Less Lamp Inches Projection 4-1/2

Projection Less Lamp Inches

2-5/8

Lamp 2-5/8 Weight Ounces 6

Spare socket with switch, \$1.00 each.

ELECTRIC CABIN FIXTURE - Fig. 1219

Zamak Die Casting - Chromium Plated - Turn Switch

+

- Each \$4.30
 - Base Dimensions Inches 3-7/8x1-1/2



ADJUSTABLE UTILITY LIGHT - Fig. 1254

Zamak Die Casting - Chromium Plated - Bayonet D.C. Socket - Complete With 12 Volt 6 C.P. Bulb - Shield Swivels To Any Desired Position

A shielded light serving numerous requirements. For berths, instrument panels, chart table, etc.

Each \$4.00	Diameter Overali Inches 2-5/8	Length Neck Inches 3/4	O.D. Neck Inches 7/8	Weight Ounces 6



Fig. 1237





Fig. 1219



ERKINS MARINE LAMP & DARDWARE CORP.

CABIN FIXTURE—Fig. 370

Anodized Aluminum - Chrome Satin Finish - Translucent White Plastic Shade - Medium Screw Socket - Turn Switch - Adjustable Angle

Each \$7.25	Height Overall Inches 6	Normal Projection Inches 6	Diameter Wall Plate Inches 3-1/4	Weight Ounces 6

ADJUSTABLE BERTH LIGHT-Figs. 341 & 372

Anodized Aluminum with Satin Chrome Finish - Push Switch in Wall Plate - Adjustable Angle.

With aluminum shade for directional light or with translucent white plastic shade for diffused light.

No. 1 has double contact bayonet socket. No. 2 has medium screw socket.

No. 1 2	Fig. 341 Each \$ 9.50 10.75	Fig. 372 Each \$8.50 9.75	Normal Projection Inches 4-1/4 4-3/4	Diameter Wall Plate Inches 3-5/16 3-5/16	Weight Ounces 5-1/2 7	
---------------	---	---------------------------------------	--	--	--------------------------------	--

DOUBLE ADJUSTABLE BERTH LIGHT-Fig. 354

Anodized Aluminum with Satin Chrome Finish.

For ship and shore current. Shades are adjustable to any angle. Has two push switches, one for each socket.

No. 1 has two bayonet double contact sockets. No. 2 has two medium screw sockets.

No.	Each	Height Overall Inches	Normal Projection Inches	Diameter Wall Plate Inches	Weight Ounces
1	\$15.00	5-1/2	4	3-3/8	10-1/2
2	16.25	7	4-3/4	3-5/8	13

MARINE SHIELDS FOR FIXTURES - Figs. 27 & 28

Translucent Plastic - Washable - Hand Laced to Brass Plated Frame - Painted or Plain

Colorful painted marine design makes these shields very decorative and appropriate for a yacht stateroom, cabin, club or marine room. Metal clip is for bulb up to 60 watts.

Painted	Plain	Width	Height	Weight
Each	Each	Inches		Ounces
\$2,60	\$2,00	4-1/2	4-5/8	1

Standard Package, 10 Pieces

SHIELD DESIGNS - Figs. 33, 34, & 36

Same quality and construction as Figs. 27 and 28 above. Attractive two color marine designs suitable for hanging and upright bulb.

Painted	Width
Each	Inches
\$2.60	4-1/2
Standard Package,	10 Pieces

Height Inches
4-5/8





Fig. 341 With Aluminum Shade Fig. 372 With Plastic Shade



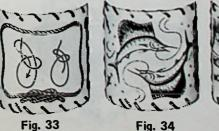
Fig. 354





For Hanging Bulb Fig. 27

For Upright Bulb Fig. 28



57

Ering Marine LAMP & Dardware Corp.







58

Fig. 300



Fig. 294



Fig. 385



FLUSH TYPE DOME LIGHTS-Fig. 308

Brass - Chromium Plated - With Switch - With Fig. 257 Globe - Double Contact Socket

For installation into the ceiling, providing more headroom and modern lighting.

No.	Diameter Glass Inches	Each	Diameter Overall Inches	Depth Above Flange Inches	Depth Below Flange Inches	Weight Ounces
1	4	\$8.00	4-1/2	3/4	1-1/4	7
2	5	9.00	5-1/2	3/4	1-1/2	9
			- T			

DOME LIGHTS - Fig. 300

Brass - Chromium Plated - With Push Switch - With Fig. 257 Globe - Double Contact Socket

No. 1 2	Diameter Glass Inches 4 5	Each \$ 9.00 10.00	Diameter Overall Inches 5-3/8 6-1/2	Depth Overall Inches 1-7/8 2	Weight Ounces 9 11
-	3	10.00	0-1/2	2	

* •

DOME LIGHT - Fig. 294

Wrought Brass - Chromium Plated - Toggle Switch -**Double Contact Socket**

With Fig. 257 Diffusing Globe.

No.	Diam. Glass Inches	Each	Base Inches Diam.	Depth Overall Inches	Weight Ounces
1	3	\$11.75	4-1/4	2	6
2	4	12.50	5-1/2	2-1/4	9
3	5	15.00	6-1/2	2-1/2	15
4	6	18.00	7-1/2	2-3/4	20

DOME LIGHT - Fig. 385

Wrought Brass - Chromium Plated - Opal Globe - Toggle Switch

With Fig. 346 Medium Screw Socket

Each \$17.50	Diam. Base Inches 7	Diam. Globe Inches 5-3/8	Depth Inches 2-5/8	Weight Ounces 16
-----------------	------------------------------	-----------------------------------	--------------------------	------------------------

Bulb with medium screw base for this light, see Fig. 340. Spare globes, see Fig. 133.

DOME LIGHT - Fig. 555

Cast Bronze - Chromium Plated - Toggle Switch - With Fig. 257 Diffusing Globe

Has Fig. 346 medium screw socket and will accommodate a 15-watt bulb. Fig. 340.

Each \$35.00	Diam. Globe Inches 6	Diam. Base Inches 7-7/8	Depth Inches 3-1/8	Weight Pounds 3-3/4	
-----------------	-------------------------------	----------------------------------	--------------------------	---------------------------	--



EBKINS MABINE LAMP & DABDWARE CORP.

59

SHIP-N-SHORE DOME LIGHT - Fig. 318

White Translucent Plastic Globe – 18-8 Stainless Steel Base – Brass Sockets – 3 Position Toggle Switch for Dual Voltage

Complete with 2, 12 voit and 2, 110 volt bulbs, all double contact bayonet base.

Each \$17.50	Length Inches 9-3/4	Width Inches 3-3/4	Depth Inches 1-7/8	Weight Ounces 14	

DOME LIGHT - Fig. 753

Wrought Brass — Toggle Switch — Nickel Plated Reflector Frosted Glass Fig. 132 — Medium Screw Socket Fig. 346

Will accommodate bulbs up to 100 watts.

No. 1 has one socket and switch.

No. 2 has two sockets and switches. This light is desirable for ship and shore current.

No.	Chromium Plated Each	Diameter Base Inches	Diameter Glass Inches	Depth Overall Inches	Weight Pounds
1	\$42.00	9-1/2	8	3	2
2	45.00	9-1/2	8	3	2-1/4

MODERN DESIGN DOME LIGHTS - Figs. 761 & 763

Chromium Finish – Nylon Base and Globe – With 12 Volt, 15 C.P. Fig. 70 Bulb – Impervious to Heat and Salt Atmosphere

Figs.	Each	Length Overall Inches	Width Overall Inches	Depth Overall Inches	Weight Ounces
761	\$3.00	7	2-3/4	3/4	2
763	3.25	6-1/8	2-3/4	1-1/8	2-1/2

+

WATERTIGHT DOME LIGHT - Fig. 1266

Cast Bronze - Double Contact Socket - Diffusing Globe

For small boats. Will accommodate up to a 21 C.P. bulb. With stainless steel reflector, toggle switch and one packing gland for cable.

Plain Bronze Each \$17.50	Chromium Plated Each \$23.50	Extreme Diam. Inches 3-1/2	Diam. Globe Inches 3-1/4	Extreme Depth Inches 2-3/4	Weight Pounds 1-3/4
------------------------------------	---------------------------------------	-------------------------------------	-----------------------------------	-------------------------------------	---------------------------

Spare Sockets, \$.70 each. Spare Globes, \$1.00 each. Extra packing glands installed, \$2.50 for each gland.

VAPOR-PROOF FIXTURES-Figs. 1087 & 1090 Combination Junction Box - Ceiling and Bulkhead Type Cast Bronze with 6" Cast Guards - Screw Glass Globes

Fig.	Туре	Each	For Lamp Wattage	Weight Pounds
1087	Keyless	\$21.00	60 to 100	4
1090	Keyless	21.00	60 to 100	4-1/2

Spare Guards, \$7.50 Each. Spare Globes, \$1.80 Each.

Above fixtures have one 1/2 inch I.P.S. tapping. Extra tapping \$1.00 per hole.







Fig. 753



Fig. 761



Fig. 763



Fig. 1266



Fig. 1087 Ceiling Type



Fig. 1090 Bulkhead Type 60









Fig. 128

Fig. 168

UNIVERSAL WALL OIL LAMP - Fig. 312

Brass

erking marine lamp & Dardware Corp.

Has polished reflector and gives excellent illumination. Uses No. 2 size wick. Fig. 94 clear chimney and Fig. 173 burner.

Polished Brass Each \$11.75	Spare Chimneys Each \$1.40	Spare Burners Each \$1.60	Height of Back Inches 9	Diam, of Fount Inches 5	Weight Pounds 1-1/2
			L		

JUNIOR CABIN OIL LAMP - Fig. 168

Double Swing - Weighted Base - All Brass

Same construction as our well known Newport Cabin Lamp Fig. 141, but reduced in size for use where space or headroom is limited.

	Polished Brass Each \$20.00	Chromium Plated Each \$22.25	Overall Height Inches 9	Exten- sion Inches 5	Capacity Fount Pints 1/2	Weight Ounces 19
--	--------------------------------------	---------------------------------------	----------------------------------	-------------------------------	-----------------------------------	------------------------

* -

NEWPORT CABIN OIL LAMP - Fig. 141

Double Swing - Weighted Base - All Brass

This lamp is of very study construction, refined appearance and minimum practical extension from wall. Diameter of wall plate 2-1/2 inches.

No.	Polished Brass Each	Chromium Plated Each	Overall Height Inches	Exten- sion Inches	Capacity Fount Pints	Weight Pounds
1	\$23.50	\$25.75	10.1/2	5-1/2	1	1-3/4
2	24.50	26.75	12-1/2	6	1-1/4	2

+

SMOKE BELL AND ARM - Fig. 128

All Brass

No.	Polished Brass Each	Chromium Plated Each	Diam. Bell Inches	Extension to Center Inches	Weight Ounces
0	\$5.25	\$6.75	3-1/2	3-1/2	3-1/2
1	5.25	6.75	4	3-3/4	4
2	5.25	6.75	4	4	4

No. 0 size is for lamp Fig. 168.

No. 1 and 2 sizes are for lamp Fig. 141.

SPARE PARTS FOR CABIN LAMPS

No,	Each
0 and 1 Spare Burners Fig. 231	. \$1.70
U and 1 Spare Chimneys Fig. 230	1.00
Z Spare Burners Fig. 242 No. 2	3.75
2 Spare Chimneys Fig. 267 No. 2	1.80


DECK TYPE FLOODLIGHT - Fig. 228

With Medium Screw Socket

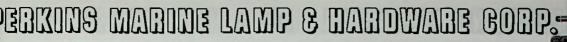
With aluminum enameled reflector and weatherproof sealed lens. Gray tone enamel exterior and 6 foot approved cord and plug.

Each	Diam, Lens Inches	Length Housing Inches	Diam. Base Inches	Maximum Wattage	Weight Pounds
\$10.75	7-1/2	8	4-1/4	100	3
Spare lo	enses with	gasket \$4 3	25 each		

Spare rim for lens, \$2.66 each







PERKO SEALED BEAM SEARCHLIGHTS

All Brass - Chromium Plated - Clear Lens - Not Fluted

The one piece sealed beam unit is most practical for marine searchlights because it is absolutely waterproof and vibration proof.

DECK CONTROLLED SEARCHLIGHT - Fig. 538 With Switch in Head

12 Volts - 50,000 Beam C.P. - Range About 1/4 Mile

Each	Diam. Lens Inches	Diam. Base Inches	Height Overall Inches	Weight Pounds
\$18.50	4-1/2	3-1/2	7-1/2	1-1/2

DETACHABLE HEAD SEARCHLIGHTS - Fig. 539 With Switch in Head - 8 Feet of Coiled Cord

No. 1 – 12 Volts – 50,000 Beam C.P. – Range About 1/4 Mile

No. 3 -12 Volts - 250,000 Beam C.P. - Range About 5/8 Mile

No. 3 -32 Volts - 260,000 Beam C.P. - Range About 3/4 Mile

No.	12 Volt Each	32 Volt Each	Diam. Lens Inches	Weight Pounds
1	\$26.00		4-1/2	1-7/8
3	41.00	\$45.50	7	2-1/2

HAND SEARCHLIGHTS - Fig. 440

Push Button Switch – 8 Feet of Coiled Cord – With Cigar Lighter Plug

No. 1 – 12 Volts – 50,000 Beam C.P. – Range About 1/4 Mile

No. 3 -

12 Volts - 250,000 Beam C.P. - Range About 5/8 Mile No. 3 -

32 Volts - 260,000 Beam C.P. - Range About 3/4 Mile

No.	12 Volt Each	32 Volt Each	Diam. Lens Inches	Weight Pounds
1	\$24.00		4-1/2	1-3/4
3	36.00	\$40.50	7	2-3/4

SPARE SEALED BEAM SPOTLIGHT UNITS - Fig. 433

No.	12 Volt Each	32 Volt Each	Watts	Amps.	Diam. Lens Inches	Beam C.P.
1	\$4.00		30	2.5	4-1/2	50M
2	6.50		100	8.3	6	200M
3	6.75		100	8.3	7	250M
3		\$11.00	200	6.4	7	260M






Fig. 539







BOKONS MADONE LAMP & DADDWARE COBP.

PERKO SEALED BEAM SEARCHLIGHTS

Brass Head – Cast Bronze Base – Chromium Plated – High Power – Long Distance Sealed Beam Spotlight Units

12 or 32 Volts

Size No. 2 – 12 Volts – 200,000 Beam Candlepower – Range About 1/2 Mile. Size No. 3 – 12 Volts – 250,000 Beam Candlepower – Range About 5/8 Mile. Size No. 3 – 32 Volts – 260,000 Beam Candlepower – Range About 3/4 Mile. Horizontal Rotation 350 Degrees



Fig. 534



With Toggle Switch

No.	12 Volt Each	32 Volt Each	Nominal Diameter Inches	Dimensions Base Inches	* Height Above Deck Inches	Weight Pounds
2	\$57.00			/8 x 3-1/8 x 2		4-5/8
**3	58.00	\$62.50	7 4-7	/8 x 3-1/8 x 2	12-1/2	5

*Height is overall, from deck to top of head. Length of head excluding handle 6 inches.

NOTE -

**This size has a larger, more powerful sealed beam unit. It does not have the lens bezel illustrated. The unit is held in by a snap ring. Easily removable for quick replacement.

PILOT HOUSE CONTROL - Fig. 535

With White Rubber Grip on Lever Handle

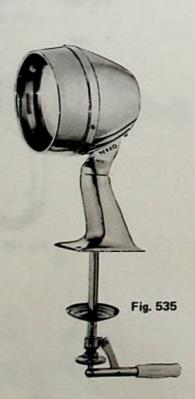
With finishing plate for underside of cabin top and position locking device.

No.	12 Volt Each	32 Volt Each	Nominal Diameter Inches	Dimensions Base Inches	*Height Above Deck Inches	Weight Pounds
**3	\$69.50 71.00	\$75.50		/8 x 3-1/8 x 2 /8 x 3-1/8 x 2	12 12-1/2	5 5-1/2

For thickness of top or deck maximum 4-1/2 inches •Height is overall, from deck to top of head. Length of control below base, 7-1/4 inches. Length of head overall, 6 inches.

For special length of control, price on application.

**See note on fig. 534. Spare Sealed Beam Units for Above, See Fig. 433.



EBKINS MABINE LAMP & HABDWARE CORP.

FLEXIBLE REMOTE CONTROL - Fig. 536

For Operation From Dash

Smooth operation in vertical and horizontal planes by single control handle on dash. Has attractive knob tightening device on dash for maintaining set position of head

	With 3			18 inch htrol	With 6 Con	
No.	12 Volt Each	32 Volt Each	12 Volt Each	32 Volt Each	12 Volt Each	32 Volt Each
2 3	\$75.00 76.50	\$81.00	\$77.00 78.50	\$83.00	\$79.00 80.50	\$85.00
No.	Nominal Diameter Inches	В	ensions ase ches	*Height Above Deck	Length Head Inches	Weight Pounds
••3	6 7	4-7/8 x 3 4-7/8 x 3		12 12-1/2	6 6	5 5-1/2

SPECIFY SIZE NO. WHEN ORDERING

Height is overall, deck to top of head.
Above cable lengths are standard stock.
Special lengths longer than above.
add \$2.50 per foot or fraction thereof.
Maximum length for smooth operation is 12 feet.
*See note on fig. 534.



Fig. 536

SEALED BEAM YACHT SEARCHLIGHTS

All Brass Body – Cast Bronze Base and Parts – Waterproof Construction with Terminal Tube Cable Entrances – Position Holding Device – Highly Concentrated Spotlight Beam

12 or 32 Volts

12 Volts – 250,000 Beam Candlepower – Range About 5/8 Mile 32 Volts – 260,000 Beam Candlepower – Range About 3/4 Mile

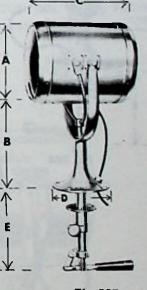
LEVER CONTROL - Fig. 305 WHEEL CONTROL - Fig. 313

Painted Gray Each \$158.00	Polish Bras Eacl \$158.	is h	Chromium Plated Each \$179.00
"A"	"B"	"C"	"D"
Inches	Inches	Inches	Inches
8	8-1/2	10	5-5/8
"E"	"F"	"G"	Weight
Inches	Inches	Inches	Pounds
8-1/2	7-1/4	2	14

For thickness of top or deck, maximum 4 inches. Spare Sealed Beam Units, see Fig. 433 No. 3.

Supplied with standard length of controls only. Special lengths in manufacturing quantity of 25 or more, price on application.







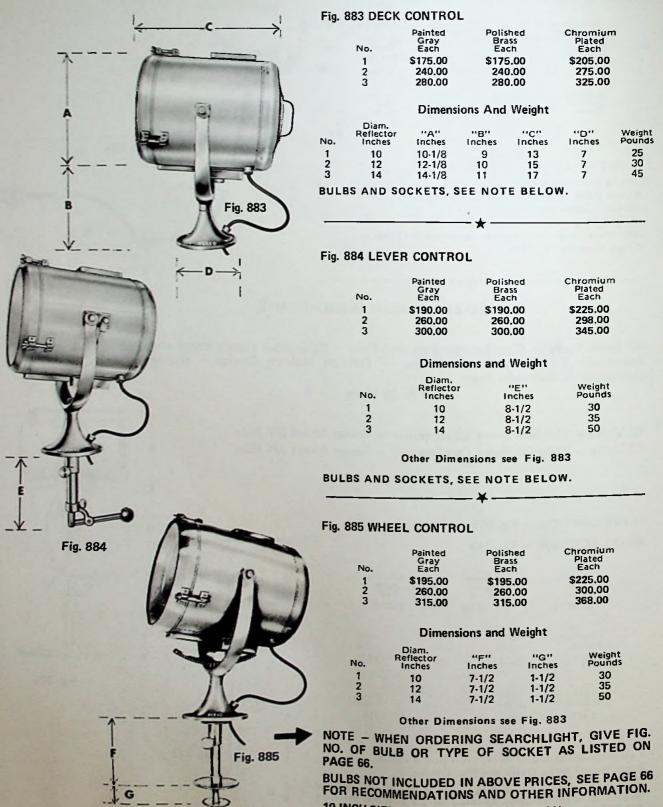
Bring marine lamp & Dardware Corp.

PERKO "SOLAR-RAY" SEARCHLIGHTS

ALL VENTED

64

High Power – Mirror Reflector – 6-12-32-120 Volts – Heavy Gauge Brass Body – Cast Bronze Base and Parts – Waterproof Construction – Conventional Focusing Device



10 INCH SIZE HAS SINGLE VENTILATION 12 AND 14 INCH SIZES HAVE DUAL VENTILATION EBRING MABINE LAMP & DABDWARE CORP.

PERKO HIGH POWERED DE LUXE SEARCHLIGHTS

HEAVY DUTY - MARINE - ALL VENTED

With Mirror Reflector – 6-12-32-120 Volts – Packing Glands at Cable and Control Rod Entrances

BODIES: constructed of heavy wrought brass.

STANDS, YOKES and CONTROL MECHANISM are all cast bronze.

REFLECTORS: glass mirror which projects a highly concentrated beam of light a great distance.

FOCUSING DEVICE: new remote control type permits changing beam diameter from pilot house.

PILOT HOUSE CONTROLS: wheels or lever type. With locking device.

WIRING: enclosed in flexible metal hose, fully protected from weather.

LEVER CONTROLLED SEARCHLIGHT-Fig. 297

	Detiched	Churry live
Size	Polished Brass	Chromiur Plated
Inches	Each	Each
8	\$300.00	\$330.00
10	330,00	360,00
12	405.00	445.00
14	485.00	525.00

WHEEL CONTROLLED SEARCHLIGHT-Fig. 529

	Polished	Chromium
Size	Brass	Plated
Inches	Each	Each
8	\$320.00	\$355.00
10	355.00	390.00
12	435.00	470.00
14	510.00	550.00

		~	
Size Inches	Diameter Reflector Inches	*Range	*Beam Candle Power
8	8	up to 3/4 mile	350,000
10	10	up to 1 mile	590,000
12	12	up to 1-1/2 miles	700,000
14	14	up to 2 miles	850,000

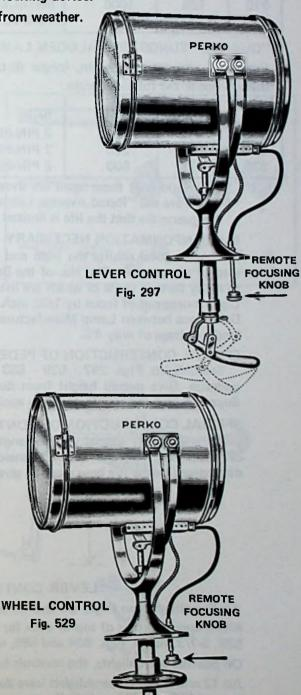
Size	Length of Body Inches	of Glass in Door Inches	Above Deck Inches	Diameter of Base Inches	Weight Pounds
8	12-3/4	7-3/4	19	6-7/8	30
10	14-3/4	9-1/2	21	6-7/8	34
12	17	11-3/4	24	6-7/8	41
14	19	13-1/2	26	8-1/8	56

NOTES

Standard length of control below base; Fig. 297 all sizes. from base to fulcrum of handle is 8 inches; Fig. 529, all sizes from base to center of upper wheel rim is 6-1/2 inches.

NOTE - GIVE FIG. NO. OF BULB TO BE USED - SEE PAGE 66. BULBS NOT INCLUDED IN ABOVE PRICES SEE PAGE 66 FOR RECOMMENDATIONS AND OTHER INFORMATION

8 and 10 INCH SIZES HAVE SINGLE VENTILATION 12 and 14 INCH SIZES HAVE DUAL VENTILATION



Errong Marine Lamp & Dardware Corp.

PERKO SEARCHLIGHTS IMPORTANT INFORMATION

INCANDESCENT LAMP RECOMMENDATIONS

				and the second sec		
FIG.	VOLTS	WATTS	*TYPE BASE	**RATED LIFE	SEARCHLIGHT SIZE-INCHES	PRICE
800	6	108	MEDIUM SCREW	50 HOURS	8-10-12	\$ 9.75
801	12	130 C.P.	D.C. BAYONET	50 "	8-10-12	4.25
802	32	300	MEDIUM SCREW	50 "	8-10-12	16.00
805	32	500	MEDIUM PREFOCUS	50 ″	8-10-12-14	24.50
806	32	900	MOGUL	100 "	12-14	34.00
807	120	500	MEDIUM PREFOCUS	25 "	8-10-12-14	8.00
809	120	750	MEDIUM PREFOCUS	25 "	12-14	15.00
810	120	1000	MEDIUM PREFOCUS	25 ″	12-14	14.75
811	120	1000	MOGUL	25 ″	12-14	20.00

"QUARTZ" TUNGSTEN-HALOGEN LAMP RECOMMENDATIONS

For more concentrated beam, longer distance, brighter light, longer life etc. we suggest these lamps in the following sizes.

FIG.	VOLTS	WATTS	BASE	**RATED LIFE	SEARCHLIGHT SIZE-INCHES	PRICE
816	12	100	2 PIN-PREFOCUS	50	8-10-12-14	\$10.00
817	32	225	2 PIN-PREFOCUS	50	8-10-12-14	16.50
820	120	600	2 PIN-PREFOCUS	75	8-10-12-14	11.25

* Illustrations of these bases are shown on page 44.

** These are the "Rated Average Laboratory Life-Hours" of the Bulb Manufacturer. No guarantee that the life is limited to the time indicated.

BULB INFORMATION NECESSARY -

To give good results the bulb and reflector must be perfectly compatible, therefore be sure to mention the Fig. No. of the Bulb desired. Peak candlepower is exceedingly sensitive to many factors, some of which are listed below, reduction may range up to 20%. Light source out of focus by 1/32 inch.

Difference between Lamp Manufacturers

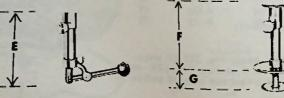
Under-voltage of only 4%.

SPECIAL CONSTRUCTION OF PEDESTAL -

Searchlights Figs. 297 - 529 - 883 - 884 - 885 can be supplied with special height of pedestal. Give overall height from deck to top of searchlight head not including controls. Supply sketch if possible. Price on application.

SPECIAL CONSTRUCTION OF CONTROLS -

We will supply special vertical length of controls to order. For Lever Controls per Figs. 297, 305 and 884 the "E" dimension, on Figs. 313, 529 and 885 the "F" and "G" dimensions below the base must be given.



LEVER CONTROL

WHEEL CONTROL

All Searchlights on Pages 64 and 65 are equipped with Halo Deflectors. Maximum thickness of top or deck for standard searchlights. Fig. 297, 4-1/4 inches. Fig. 529, 5-1/2 inches. Figs. 884 and 885, 4 inches.

On painted searchlights, the controls below the base have brushed brass finish. Not painted. All 12 and 14 inch searchlights have dual ventialtion, very necessary to dissipate the high heat of 500 or 1000 watt bulbs.

EBKINS MABINE LAMP & DABDWABE COBP:

PERKO STAINLESS STEEL ALCOHOL STOVE - Fig. 364 2 BURNER - PRESSURE TYPE - SATIN FINISH

18-8 Stainless Steel Body and Tray. Cast Bronze Slotted Burners. Brass, Chromium Plated Guard Rail. Tray is removable for cleaning. Air pressure gauge shows best working pressure.

Pressure pump is brass and has back pressure valve. Fuel tank is hidden behind front apron and holds 1-1/8 gallons. Its top is lined with sheet asbestos for heat insulation. Front section of guard rail is removable.

Perko Burners are by reputation the most dependable and fastest heating of all alcohol burners in the marine field. Using a good grade of "burning alcohol," both burners will operate for 14 hours on one gallon of fuel and one pound of pressure.

Complete Each	Extreme Length Inches	Extreme Width Inches	Extreme Height Inches	Weight Pounds
\$120.00	20-1/2	12	8-1/2	27

-*-

Above price includes a Fig. 365 funnel for filling.

ALCOHOL STOVE PARTS - Fig. 368 For Fig. 364

No.		Each
1	Fuel Tank Air Pump Complete\$	4.50
2	Pump Check Valve Spring	50
3	Pump Check Valve	70
4	Leather Plunger for Pump	
5	Needle Valve Stem	
6	Plastic Control Knob	1.20
7	Air Pressure Gauge	3.50
8	Wing Nut for Filter Entrance	
9	Filler Cap for Fuel Tank	
10	Knob for Removable Tray	
11	Fitting for Fuel Supply Line	
12	Screw for Air Escape Valve	
	"O" Rings for Wing Nut No. 8	
14	"O" Rings for Filler Cap No. 9	35
15	Graphite Packing for Valve Stem	15
	Spare Fuel Tanks	25.00
17	Grates only	2.75

PERKO ALCOHOL BURNER - Fig. 367 **Cast Bronze**

Complete	\$23.00
Wire Brush Filters Only	3.00
Priming Pan Only Packing Nut for Valve Stem	2.00

OFFSET FUNNEL - Fig. 365

Heavy Gauge Zinc - Brass Strainer

In addition to filling stoves, this funnel is handy for many purposes on the boat or at home.

> Diam Spout

> > 3/8

Weight Ounces

2

Each	Capacity Ounces	Diam. Mouth Inches	
\$3.25	3	3	

3	
	60
	Fig. 364

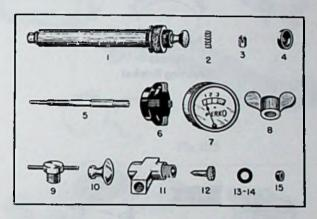


Fig. 368



Fig. 367



ECCING MADING LAMP & DADDWADE GODP







Speedy Mounting Bracket




Fig. 791







IMPROVED MARINE EXHAUST BLOWERS-Fig. 778

HEAVIER DUTY MOTOR WITH 18-8 NON-MAGNETIC STAINLESS STEEL SHAFT - WHITE DELRIN IMPELLER – 12 VOLTS

BOTH SIZES IMPROVED TO MEET YACHT SAFETY BUREAU STANDARD E-30 AND ARE LISTED AND LABELED BY THAT AGENCY.

For removing dangerous gasoline fumes from the bilge and engine room, exhausting excess heat and cooking odors from the galley. Getting rid of foul air or odors from cargo holds and bilges.

An absolute necessity to the motor boat because their use decreases the hazard of fires and explosions from gasoline fumes.

Size No. 1 has Zamak Housing, White Enameled Over Zinc Chromate – Supplied complete with speedy mounting bracket.

Size No. 2 has Cast Aluminum Housing, painted white.

No.	Size Intake Inches	Size Outlet Inches	Dimensions Overall Inches	Rated C.F.M.	Size Flange Inches
1	3	2-1/2	6-1/2 × 6 × 5	109	3 x 3
2	4	3-3/4	7 × 8 × 7	250	4-3/4 x 4-3/8
1	No.	Each	Spare Impellers Each	Spare Motors Each	Weight Pounds
	1	\$21.00	\$2.25	\$11.00	3-1/2
	2	43.00	2.75	14.00	6-1/2

*

IMPROVED EXHAUST BLOWERS FOR BILGE INSTALLATION-Fig. 791 12 Volts

This is our improved Fig. 778 Blower with the motor enclosed in an additional housing. The stainless steel shaft passes through a neoprene seal and the electric cable through a waterproof rubber gland.

No. 1 2	Size Intake Inches 3 4	Size Outlet Inches 2-1/2 3-3/4	Dimensions Overall Inches 7-1/2 x 6 x 5 8 x 8 x 7	Rated C.F.M. 109 250	Flange Inches 3 × 3 4-3/4 × 4-3/8
	No. 1 \$ 2	Each 23.00 45.50	Spare Impellers Each \$2.25 2.75	Spare Motors Each \$11.00 14.00	Weight Pounds 3-3/4 6-3/4

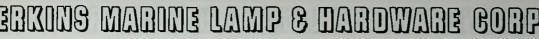
BLOWER AND IGNITION SWITCH-Fig. 193 RED LEXAN PLASTIC HOUSING - VAPOR PROOF -MULTIPLE POLE - COPPER CONTACTS - STAINLESS STEEL SPRING.

MEETS Y.S.B. STANDARD E-37 AND IS LISTED AND LABELED BY THE YACHT SAFETY BUREAU, INC.

With these improved switches the engine cannot be started before the blower has been turned on, then before the engine can be stopped the blower must again be started thus clearing out any remaining fumes before and after engine operations.

> light nces 10

Each	Diameter Inches	Depth Inches	Ou	
15.00	5	1-3/4	1	



VENTILATION KITS - FIG. 871

KIT No. 1 - \$11.75 Each

Consists of: 2 Chrome Fig. 870 No. 1 Vents. 2 S.S. Fig. 6400 Hose Clamps. 4-1/2 Ft. Fig. 789 2-1/2" Duct.

Weight - 4-1/2 Pounds

KIT No. 2 - \$13.75 Each

Consists of: 2 Chrome Fig. 870 No. 2 Vents. 2 S.S. Fig. 6400 Hose Clamps. 4-1/2 Ft. Fig. 789 3" Duct. Weight - 5-1/2 Pounds

KIT No. 3 - \$15.75 Each

Consists of: 2 Chrome Fig. 870 No. 3 Vents. 2 S.S. Fig. 6400 Hose Clamps. 6 Ft. Fig. 789 3-1/2" Duct. Weight - 6 Pounds

BLOWER AND VENT KIT -- FIG. 872 \$32.25 Each

-*-

Consists of: 1 Fig. 791 No. 1 – 12 Volt Blower. 1 Fig. 784 Mounting Adapter. 1 Chrome Fig. 870 Vent for 3" Duct. 4-1/2 Ft. Fig. 789 3" Duct. 2 S.S. Fig. 6400 Hose Clamps. Weight – 8 Pounds

BLOWER AND VENT KIT – FIG. 873 WITH MOUNTING ADAPTER

*

\$27.50 Each

Consists of: 1 Fig. 870 Vent with 3" neck. 1 Fig. 790 Adapter. 1 Fig. 791 No. 1 – 12 Volt Blower. Weight – 5-1/2 Pounds

> BLOWER TO VENT MOUNTING ADAPTER - FIG. 790 Zamak Die Casting - Painted White

*

\$1.20 Each

For mounting a Fig. 778 or 791 No. 1 Blower as high as possible directly to vent without duct in between. For Vent with 3'' neck. Complete with attaching screws.

Weight - 5-1/2 Ounces

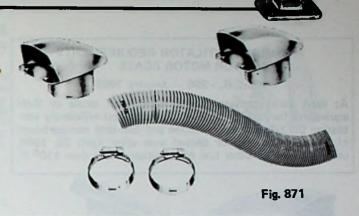
MOUNTING ADAPTERS FOR EXHAUST DUCT - Figs. 784 & 787

Zamak Die Casting – White Enameled

Fig. 784 for mounting blower and leading duct to outlet ventilator.

Fig. 787 for outlet end of duct or to support free end of duct in various installations. Can be fastened thru base under deck or thru side if preferred.

Fret	Dimensions	Weight
Each	Inches	Ounces
\$2.40	3-3/4 x 3-1/2 x 1-5/8	14



69

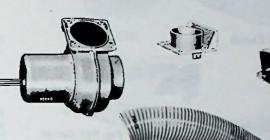






Fig. 872







Errong Marone Lamp & Dardware Corr

MINIMUM VENTILATOR REQUIREMENTS FOR MOTOR BOATS

U.S.C.G. - 290 - January 1968

70

At least two ventilator ducts fitted with cowls or their equivalent for the purpose of properly and efficiently ventilating the bilges of every engine and fuel-tank compartment of boats constructed or decked over after April 25, 1940, using gasoline or other fuel of a flashpoint less than 110° F.



Fig. 789

SHELL TYPE VENTILATORS

Cast Bronze or Zamak Die Castings - Chromium Plated

		Zamak D	imensions		
Size No.	For I.D. Duct inches	Mouth Opening Square Inches	Length Overall Inches	Width Overall Inches	Average Weight Ounces
1	2-1/2	5	5-1/8	3-7/8	22
2	3	7	5-1/8	3-7/8	25
2 3	3-1/2	10	6-1/4	4-3/4	27
		Bronze D	imensions		
1	3	5	5-1/8	3-7/8	30

Fig. 866 has base drilled and tapped for three 1/4-20 screws.

	No. 1	No. 2	No. 3
Fig.	Each	Each	Each
866	\$2.40	\$2.65	\$3.30

Fig. 867 has three studs 12.24 x 1.1/2 inches long. Nuts and washers included.

Fig.	No. 1	No. 2	No. 3
	Each	Each	Each
867	\$3.10	\$3.30	\$4.00

Fig. 868 has base drilled and tapped for three 1/4-20 screws. With neck for exhaust duct.

Fiq.	No. 1	No. 2	No. 3
	Each	Each	Each
868	\$3.60	\$4.00	\$5.25

Fig. 869 has three studs 12 - 24 x 1-1/2 inches long. With neck for exhaust duct. Nuts and washers included.

Fig.	No. 1	No. 2	No. 3
	Each	Each	Each
869	\$4.40	\$4.80	\$5,85

Figs. 654 and 870 have flange on front and hole in rear for No. 10 wood screw mounting. With neck for exhaust duct. Cowl of Fig. 654 is Bronze but flange and neck is Zamak.

Fig.	No. 1 Each	No. 2 Each	No. 3 Each	
654 870	\$11.60 4.00	\$4.40	\$5.50	

★

IMPROVED FLEXIBLE EXHAUST DUCT - Fig. 789

Vinyl - with high tensile spring wire coil non-flammable resists many corrosive chemicals - long life under exposure to sunlight - color is blue.

Stock Length Feet	Inside Diameter Inches	Inside Diameter Inches	Inside Diameter Inches	Inside Diameter Inches	Lengths Per Carton
	2-1/2	3	3-1/2	4	
4-1/2 Ft. Ea. 6 Ft. Ea. 9 Ft Fa	\$3.00	\$3.50	\$4.75		20 20 10
9 Ft. Ea. 12 Ft. Ea.	5.80	6.80	9.25		10
25 Ft. Ea.	15.00	18.00	19.50	\$22.00	2

SHIPPED ONLY IN FULL CARTONS

Special lengths available in quantity, price and delivery on application.

EBKING MABINE LAMP & DABDWABE BOBP:

MIDGET CLAM SHELL VENTILATOR - Fig. 315

18-8 Stainless Steel - Polished - Heavy Gauge

Here's a streamlined, midget ventilator with many uses including shielding gas tank vents. Drilled for No. 6 screw.

No.	Each	Base Dimensions Inches	Height Opening Inches	Thickness Inches	Weight Ounces
1	\$.60	1-5/8×1-1/2	7/16	.045	1/2
2	.70	2 x2	9/16	.062	1-1/4

*

Standard Package, 10 Pieces

CLAM SHELL VENTILATOR - Fig. 339

Brass - Chromium Plated

Beautifully styled to enhance the appearance of any boat. Bored and countersunk for No. 6 screw.

Each	Width Opening Inches	Height Opening Inches	Base Dimensions Inches	Weight Ounces	
\$3,40	2-1/2	1-5/8	4 x 3-3/4	5	
tandard D	akana 5 Di	0005			

Standard Package, 5 Pieces

CLAM SHELL VENTILATORS - Fig. 323

Cast Bronze

No.	Chromium Plated Each	Width Opening Inches	Height Opening Inches	Size Base Inches	For Screw No.	Weight Ounces	
4 5	\$5.25 7.60	2-5/8 3-1/2	1-1/2 2	3-1/2x3-1/4 3-7/8x3-1/2	777	10 13	
Stan	Standard Package, 5 Pieces						
STREAMLINE VENTILATORS - Fig. 324							

Cast	Bronze					
No.	Chromium Plated Each	Width Opening Inches	Height Opening Inches	Size Base Inches	For Screw No.	Weight Ounce
2	\$4.60	1-3/4	1	2-5/8x3-3/8	7	6
3	6.75	2-7/8	1-5/8	3-5/8×4-3/4	7	12
Star.	dard Backs	a E Dias				

Standard Package, 5 Pieces

DECK VENTILATOR – Fig. 931 Cast Bronze – Chromium Plated

A very handsome and practical fitting.

Each	Extreme Length Inches	Extreme Width Inches	Opening Inches	Weight Pounds
\$16.50	8-3/4	5-1/2	5-1/4 x 1	2-1/2
Standard	Package, 2 Pi	eces.		

FIBRE GLASS VENTILATORS - Fig. 338 Lustrous White Outside Finish

No.	Each	Length Overall Inches	Width Overali Inches	Weight Ounces
1	\$6.00	6-3/4	5-1/2	3-1/2
2	8.00	7-1/2	7-1/8	4-1/2
Standard	Package, §	5 Pieces.		

CRUISER VENTILATOR-Fig. 908

Cast Bronze

An extremely neat ventilator for cruiser decks and cabin roofs.

An integral water guard inside mouth prevents spray or rain from entering ventilator. A bronze screen permanently installed to keep insects out of cabin.

Brushed Bronze Each	Polished Bronze Each	Chromium Plated Each	Size Base Inches	Height Overall Inches	For Screw No.	Weight Pounds
\$21.50	\$28.50	\$31.00	6-3/8×5-3/4	3-1/4	8	4



Fig. 339



Fig. 315

Fig. 323







PERKING MARINE LAMP & HARDWARE CORP



72

Fig. 1069

JUNIOR TRANSOM VENTILATOR - Fig. 1069

Cast Bronze

Plain Bronze Each	Chromium Plated Each	Size Flange Inches	For Screw No.	Weight Pounds
\$2.75	\$5.00	6-1/2x2-1/8	6	1/2

Standard Package, 5 Pieces

SENIOR TRANSOM VENTILATOR - Fig. 1062

Cast Bronze

Plain Bronze Each	Chromium Plated Each	Dimensions Inches	For Screw No.	Weight Pounds
\$5.00	\$8.25	10 x 4	8	1

-*-

Standard Package, 5 Pieces

TRANSOM OR LOCKER VENTILATOR - Fig. 550 18-8 Stainless Steel - Polished

Each	Dimensions Inches	For Screw No,	Weight
\$1.75	7 x 2-1/2	8	3
Passadana da Da da			

Standard Package, 10 Pieces

TRANSOM OR LOCKER VENTILATOR - Fig. 1271 Zamak Die Casting - Chromium Plated - With Grill Type Screen

Each \$1.60	Dimensions Inches 6 x 2	For Screw No. 8	Weight Ounces 3
Standard Package,	10 Pieces		

+ TRANSOM OR LOCKER VENTILATOR - Fig. 1238 Zamak Die Casting - Chromium Plated - With Grill Type Screen

Each	Dimensions Inches	For Screw	Weight Ounces	

Each	Inches	Screw No.	Ounces
\$1.45	8-3/8 x 2-1/4	8	3

Standard Package, 10 Pieces

LOCKER VENTILATORS - Fig. 330

+

		18-8	Stainless S	iteel – Polished	
R	No. 1 2 Standard P	Each \$.60 .80 ackage, 1	Diameter Inches 2-1/2 3-1/4 0 Pieces	For Screw No. 6 6	Weight Ounces 1 2
	LOCKER Cast Bronz	VENTILA e – Chro	TORS – I mium Plat	Fig. 783 ed	
1	Ea \$10		Diam. of Opening Inches 1-5/8	Size Plate Inches 2-1/2 x 2-1/2	Weight Pounds 1/2



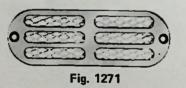
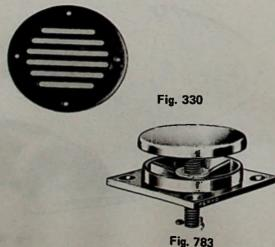




Fig. 1238



BRING MARINE LAMP & DARDWARE CORP

COMBINATION TRANSOM VENT AND 135⁰ STERN LIGHT - Figs. 980 & 984

18-8 Alloy No. 304 Stainless Steel - Polished

Fig.	No.	Complete Each	Length Inches	Width Inches	Length Louvers Inches	Weight Ounces
980	1	\$ 8,00	8	3	2	6
980	2	8.80	10	3-1/2	3	7-1/2
984	1	9,60	13-1/4	3	2	8-1/2
984	2	10.50	17	3-1/2	3	10

Makes a very neat dual purpose installation. For details on light see Fig. 945 Stainless Steel International Light.

*

STAINLESS STEEL LOUVER VENTILATORS 18-8 Alloy No. 304 - Polished

Fig. 334 Length Louvers Size Inches Weight Ounces No. Each Inches x 2-1/2 \$1.65 2 2 3 1 3 x 2-1/2 4 x 2-1/2 5-1/2 x 2-1/2 7-1/2 x 2-1/2 8 x 2-1/2 2·A 1,80 32 1-1/2 2 2-1/2 3 4 2,20 4 4-A 2.40 323 2.85 6 6-A x 2-1/2 3.15 11

Standard Package, 10 Pieces per size

— ★ — Fig. 335

No.	Each	Size	Length Louvers Inches	Weight Ounces
3	\$1.90	3 x 3	2	1-1/2
3-A	2,10	4 x 3-1/2	3	2
6	2.65	5-1/2 × 3	2	2-1/2
6-A	2.90	7-1/2 × 3-1/2	3	3-1/4
9	3.50	8 x 3	2	3-1/2
9-A	3.75	11 x 3.1/2	3	4

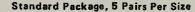
Standard Package, 10 Pieces Per size

— ★ ----Fig. 336

No.	Each	Size Inches	Length Louvers Inches	Weight Ounces
4	\$2.20	3-3/4 × 3	2	1-3/4
4-A	2.40	4-3/8 x 4	3	2
5	2.65	4-1/2 x 3	2	2
5-A	2,90	5-3/8 x 4	3	2-1/4
6	3.10	5-1/4 x 3	2	2-1/2
6-A	3.30	6-3/8 × 4	3	3
Standard	Package	10 Pieces Per size		

ANGLE TYPE - Fig. 342

In Pairs, P	ort and Starboard			5	10 C
Per Pair	Size	Length Louvers Inches	Weight Pair Ounces	000	000000
\$3.90	4-3/4 x 2-1/2	2	1-3/4	a alanti ()	
4.25	6 x 3	3	2-1/4		
6.25	7-3/4 x 2-1/2	2	2-3/4	#3	#6
6.80	9-3/4 x 3	3	3-1/4		шv



Supplied I

No. 3-A 6-A

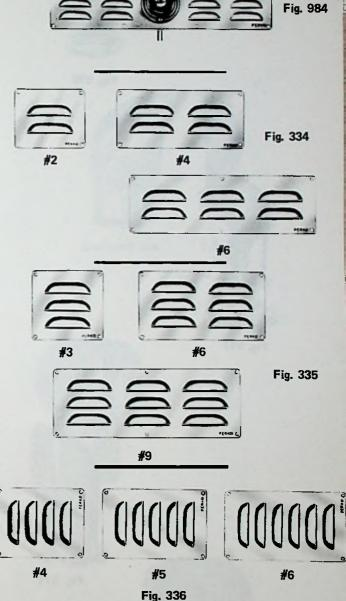


Fig. 980

Ering Marine LAMP & Dardware Corf



Fig. 510

COWL VENTILATORS - Fig. 510

Round Mouth – With Threaded Deck Plate – Sheet Steel or Sheet Brass – Cast Bronze Deck Plate

Steel ventilators are hot galvanized after fabrication.

Deck Plate Size Inches 2 2-1/2 3 4	Galv. Each \$ 23.00 23.50 29.00 38.50	Polished Brass Each \$ 36.00 39.50 49.00 61,50	Chromium Plated Each \$ 39.50 43.50 53.00 67.00	Diam, Mouth Inches 4 5 6 8	Height Overall Inches 5-1/2 6-1/2 8 11	Weight Pounds 1-1/8 1-3/4 2-1/2 4
5	49.50	79.00	85.00	10	13	6
6	74.00	125.00	134.00	12	16	9
8	101.00	210.00	255.00	16	21	15-1/2
_			×			

COWL VENTILATORS - Fig. 513

With Swivel Deck Plate – Sheet Steel or Sheet Brass – Cast Bronze Deck Plate

Deck Plate Size Inches	Galv. Each	Polished Brass Each	Chromium Plated Each	Diam. Mouth Inches	Height Overall Inches	Weight Pounds
3	\$26.00	\$ 52.50	\$ 59.00	6	8	2
4	34,50	63.00	71.50	8	12	3-3/4
5	43.50	76.50	85.00	10	13-1/2	4-3/4
6	62.50	114.00	125.00	12	17-1/2	7.1/2
8	82.50	198.00	247.00	16	20-1/2	11-1/2

When ordering Fig. 510 & 513 without deck plate, specify with or without ring on neck.

Figs. 510 and 513 sizes are standard; special sizes and heights made to order.

OVAL MOUTH COWL VENTILATOR - Fig. 571

Cast Bronze - Swivel Type

Deck Plate Size nches 3	Polished Bronze Each \$44.50	Chromium Plated Each \$47.50	Size Mouth Inches 6-1/4 x 4

ze Jth Height nes Inches x 4 9-1/8

Weight Pounds 6

ZINC MARINE OILERS—Fig. 326 Spring Brass Bottom

Complete Per Dozen \$21.00	Extra Spouts Per Dozen \$6.00	Capacity Ounces 8	Diam. Inches 4	Length Spout Inches 4	Weight Per Dozen Pounds 3-1/2
-------------------------------------	---	-------------------------	----------------------	--------------------------------	---

Standard Package, 12 Pieces.



Fig. 513



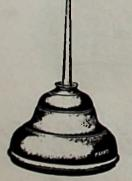


Fig. 326

ERKINS MARINE LAMP & DARDWARE CORF

STREAMLINE SPACE SAVER VENTILATOR - Fig. 771 Cast Bronze - Chromium Plated

Bosses for fastening are inside ventilator out of sight but angled toward mouth for insertion of wood screws. Drilled for No. 8 F.H. wood screw.

Supplied in pairs for starboard and port sides. When ordering a half pair mention side required.

Per Pair \$21.75	Length Overall Inches 9-3/4	Height Overall Inches 4-1/2	Dimensions Mouth Inches 4 x 1-3/4	Weight Per Pair Pounds 2-3/4

SPACE SAVER VENTILATORS - Fig. 782

Cast Bronze - Chromium Plated

No.	Per Pair	Inside Diameter of Base Inches	Inside of Mouth Inches	Height Overall Inches	For Screw No,	Weight Per Pair Pounds	
1 2	\$27.50 47.00	2-1/2 3-1/2	2-3/8x5 3-1/8x7-1/2	6-3/4 9	8	3-3/4 6	

When ordering a half pair, please mention whether for port or starboard side.

+

TURBINE VENTILATORS - Fig. 744

For Marine Use – Improved Bearing Running in Oil – Steel or Copper

Inside Diam. Inches	Steel Each	Copper Each	Height Overall Inches	Diam. Overall Inches	Capacity C.F.M.	Weight Pounds
4	\$14.75	\$27.50	10	7	140	2-3/4
5	15.00	27.75	12	8-1/2	152	3-1/2
6	15.50	28.50	13	9-1/2	196	4-1/2
7	18.30		15	11	243	6
8	19.75		16	12-1/2	285	7
10	23.75		18-1/2	15	445	10
12	26.75		20	17-1/2	650	12

With reinforcing band around bottom of neck supplied to order, price on application.

Steel vents are painted aluminum.

TURBINE VENTILATOR WITH MOUNTING FLANGE - Fig. 748

 \star

For removing gasoline fumes from engine room and bilge, cooking odors from the galley, ventilation of the cabins, etc.

The moving breeze whirls the head and the resulting vacuum causes a powerful upward lift to the air below.

Absolutely quiet in operation, durable and rainproof.

Inside Diameter Inches	Steel Each	Copper Each	Base Diameter Inches	Height Overall Inches	Weight Pounds
4	\$19.00	\$30,75	6	10-1/4	3-1/2
5	20,50	33.00	7	12-1/4	41/2
6	22.75	35.75	8	13-1/4	6
8	29.00		10	16-1/2	9



Fig. 771





Starboard Side

Port Side

Fig. 782



Fig. 744



Erving Marine Lamp & Hardware Corp



Fig. 414 — Brass Fig. 414-A — Aluminum



76



Fig. 363



Fig. 714 No. 1



Fig. 714 No. 2



Fig. 266



Fig. 737 No. 2



Fig. 124



IMPROVED

TRANSOM DRAIN PLUGS - Fig. 414 & 414-A Brass or Aluminum - Expanding Plug with Safety Chain

				3 3		
	Co	omplete	Plu	g Only	Τu	be Only
No.	Brass Each	Aluminum Each	Brass Each	Aluminum Each	Brass Each	Aluminum Each
1	\$2.10	\$1.90	\$1.65	\$1.55	\$.60	\$.55
2	2.30	2.15	1.65	1.55	.80	.75
Stan	dard Pa	ckage, 10 Pi	eces			
		Diam.	Length	Length		

No.	Tube Inches	Overall Inches	Length Tube Inches	Weight Ounces	
1	1	2.1/2	2	4-1/2	
2	1	3-1/4	2-3/4	5	

GARBOARD DRAIN PLUGS - Figs. 263, 363 & 266 Cast Bronze

Figs. 263 and 266

Each \$4.50	Pipe Size Inches 3/4	Diam. Flange Inches 2-5/8	Depth Inches 5/8	Weight Ounces 11
----------------	-------------------------------	------------------------------------	------------------------	------------------------

Fig. 363 For plywood, fibreglass or metal hulls.

No.	Each	Pipe Size Inches	Diam. Flange Inches	Length Threaded Neck Inches	Max. Hull Thickness Inches	Weight Ounces
1	\$6.60	3/4	2.3/8	9/16	3/16	13-1/2
2	8.25	3/4	2-3/8	1	1/2	14
3	8.25	3/4	2-3/8	1-1/4	3/4	14-1/2

Standard Package, 5 Pieces

GARBOARD DRAIN PLUGS - Figs. 714 & 737

Pressure Cast Silicon Bronze

Figs. 737 No. 1 and 737 No. 2 have extra brass flange and 3 F.H. machine screws, maximum space between flanges is 7/16 inches.

Fig.	No.	Each	Pipe Size Inches	Diam. Flange Inches	Depth Inches	Weight Ounces
714	1	\$2.30	1/2	2	5/8	3
714	2	2.60	1/2	2	5/8	4
737	1	3.45	1/2	2	5/8	6
737	2	3.85	1/2	2	5/8	7
Stand	ard Pac	kane 5 P	iecos			

Standard Package, 5 Pieces

GARBOARD DRAIN PLUGS - Fig. 124

Cast Bronze

A few of these drain plugs installed in garboard allows quick drainage of boat when hauled out. Threads are tapered pipe sizes and plugs are watertight.

Each	Pipe Size Inches	Diam. Flange Inches	Depth Inches	Weight Ounces	
\$7.20	1	3-1/8	1	10	

Furnished complete with galvanized wrench. Spare wrench \$.75 each.

Standard Package, 5 Pieces

FLUSH DRAIN PLUG - Fig. 729

Pressure Cast Silicon Bronze

Has wide slot for screw driver or large coin

Plain Bronze Each \$3.50	Chromium Plated Each	Pipe Size Inches	Diameter Flange Inches	For Screw No.	Weight Ounces 3-1/2
\$3.50	\$4.20	1/2	2	8	3-1/2

Standard Package, 5 Pieces

EBKINS MABINE LAMP & DABDWABE COBP:

SMALL BOAT DRAINER - Fig. 386

Threaded Type - Cast Bronze

Starts draining at speed of 5 miles per hour. Install in after end of boat and be sure that mouth is toward the stern. Made for hulls 3/8 inch or thicker but may be used with thinner hulls by cutting away necessary portion of neck. Depth of mouth below hull is 3/4 inch.

Each	Height Inside Boat Inches	Width Overall Inches	Weight Pounds
\$7.00	2-3/4	2-1/2	1-1/4

LIFE BOAT DRAINER - Fig. 213

Cast Bronze

Sponge rubber ball check valve closes automatically when boat is launched, opens for drainage when boat is hauled out.

Cover threaded 1-13/16 inches, No. 14.

Complete Each \$8.25	Caps Only With Chain Each \$2.15	Balls Only Per Dozen \$2.20	Diam. Opening Inches 1-1/4	Diam, Flange Inches 3-5/8	Diam. Ball Inches 1-1/2	

BRONZE NAVY PUMP STRAINERS -

Figs. 704, 705, 721 & 722

Each	Pipe Thread Inches	For Hose Inches	Length Inches	Width Inches	Weight Pounds
\$7.30		1-1/4	7	2-3/4	2
6.60		1-1/4	4-3/4	2-3/4	1-1/2
6.60	1-1/4		5	2-3/4	1-1/2
6.60	1-1/4		4-3/4	2-3/4	1-3/8
	\$7.30 6.60 6.60	Each Inches \$7.30 6.60 6.60 1-1/4	Thread Hose Each Inches Inches \$7.30 1-1/4 6.60 1-1/4 6.60 1-1/4	Thread Hose Length Each inches Inches Inches \$7.30 1-1/4 7 6.60 1-1/4 4-3/4 6.60 1-1/4 5 5 5 5	Thread Hose Length Width Each inches inches inches inches \$7.30 1-1/4 7 2-3/4 6.60 1-1/4 4-3/4 2-3/4 6.60 1-1/4 5 2-3/4

눞

Standard Package, 5 Pieces.

JUNIOR STRAINER - Fig. 709

Cast Bronze - For 5/8 Inch Rubber Hose

Excellent for use with bilge pumps having 5/8 inch hose for intake such as our Fig. 202, etc.

Each	Overall Inches	Width	Weight Ounces
\$2.95	4	1-3/4	6

Standard Package, 5 Pieces.

RUBBER HOSE AND STRAINER - Figs. 208 & 209

For Figs. 200 and 202 Brass Bilge Pumps

Heavy moulded rubber hose, durable and lasting. 1/2 inch inside diameter. Standard hose length is 5 feet. Other lengths of hose can be furnished. Price on application.

Fig. 208 - Standard 5 ft. length	\$1.55
Fig. 209 - Cast Bronze Strainer	\$1.20







Fig. 213





77









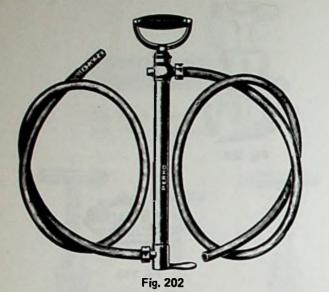
Fig. 709







erkons marone lamp & hardware corf



BRASS BILGE PUMPS – Fig. 202 Double Action

Cast bronze foot rest and two 5 foot lengths of hose tor suction and discharge.

Ē

No.	With Hose Each	Height Inches	Diameter Inches	Capacity Per Min. Gallons	Weight Pounds
5	\$26.00	18-5/8	1-1/8	5	3
6	30.00	21	1.1/2	10	4

Without hose, deduct \$1.00 for each hose

BRASS BILGE PUMPS – Fig. 200 Double Action

Heavy brass seamless tubing, cast bronze fittings, treated leather packing, hollow brass ball checks. "D" shaped handle. Moulded rubber hose 5 feet long furnished with each pump.

No.	With Hose Each	Height Inches	Diam. Inches	Capacity Per Min. Gallons	Weight Pounds
1	\$19.50	17-5/8	1-1/8	5	2-1/4
2	25.00	20	1-1/2	10	3-1/4

Without hose, deduct \$1.00 each

CRANK CASE PUMP – Fig. 146 Double Action – Brass

For draining the crank case through filler opening, with outlet spout for attaching rubber hose. Intake is bronze flexible metal hose.

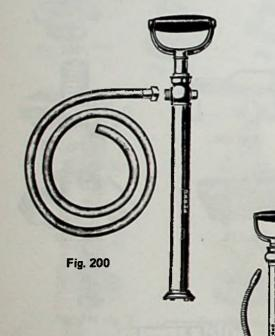
Capacity - 30 strokes per gallon.

Complete Each \$22.00	Spare Intake Hose Each \$4.60	Length Overall Inches 17-1/2	Length intake Hose inches 12-1/2	Diam. Pump Inches 1-1/8	Weight Pounds 2-1/2
-----------------------------	---	---------------------------------------	--	----------------------------------	---------------------------

Fig. 146

SPARE PARTS FOR ABOVE PUMPS

		Outside Diam. Inches	Each	1 Complete		Outside Diam, Inches	Each
Flange Washer	No. 1	1-1/16	\$.40	Split Washer	No. 1	13/16	\$.11
Fig. 203	No. 2	1-7/16	.45	Fig. 205	No. 2	1-13/16	.17
Cup Washer	No. 1	1-1/16	\$.40	Hollow Ball	No. 1	1/2	\$.35
Fig. 204	No. 2	1-3/8	.45	Fig. 206	No. 2	7/8	.40



ERKINS MARINE LAMP & HARDWARE CORP.

CHAMPION NAVY BILGE PUMP - Fig. 1016 Brass Cylinger - Cast Bronze Parts - For Pipe - With Weighted Leather Valve

CAPACITY - 16 STROKES - 5 GALLONS

Each \$50.0 0	Extreme Length Inches 24	Diameter Cylinder Inches 2-3/4	Inlet Pipe Thread Inches 1-1/4	Outlet Pipe Thread Inches 1-1/2	Diameter Plunger Rod Inches 1/2	
-------------------------	-----------------------------------	---	--	---	---	--

Fig. 147 — Weighted leather valve only, each\$1.80 Fig. 151 — Flax packed plunger only, each3.50

JUNIOR NAVY BILGE PUMP - Fig. 1018

Brass Cylinder - Cast Bronze Parts - For Pipe - With Weighted Leather Valve

CAPACITY - 16 STROKES - 3 GALLONS

This is the Fig. 1016 "Champion" Pump reduced in length for installation in limited space.

Each	Extreme Length Inches	Diameter Cylinder Inches	Inlet Pipe Thread Inches	Outlet Pipe Thread Inches	Weight Pounds
\$44.00	16-1/4	2-3/4	1-1/4	1-1/2	5-1/2

SUPER NAVY BILGE PUMP - Fig. 701 For Hose - With Weighted Leather Valve

Each	Extreme Length Inches	Inlet Hose Inches	Outlet Hose Inches	Weight Pounds
\$50.00	27	1-1/4	1-1/2	9-1/2

MIDGET NAVY BILGE PUMP – Fig. 702 For Hose – With Weighted Leather Valve

Our Fig. 701 pump reduced in length for boats requiring a large capacity pump to be installed where space is limited.

Each Inches Inches Inches Pour \$44.00 18-1/4 2-3/4 1-1/4 1-1/2 7-5.		Inches Po	Inches	gth hes	
---	--	-----------	--------	------------	--

COMPLETE PLUNGER ASSEMBLY ONLY - Fig. 108

No. 1 for Figs. 702 &	1018	\$10.00 E	Each
No. 2 for Figs. 701 &	1016	12.00 E	Each

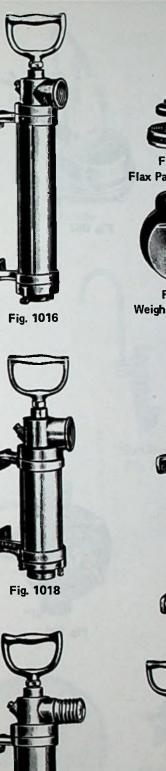


Fig. 702



Fig. 151 Flax Packed Plunger



Fig. 147 Weighted Leather Valve





KING MARINE LAMP & DARDWARE CORP

AUTOMATIC SWITCH FOR BILGE PUMPS – Fig. 662 Pressure Operated Diaphragm Type – For Non-Automatic Bilge Pumps – Cast Bronze – With Synthetic Rubber Diaphragm – Heavy Duty Mechanical Switch – For All Voltages From 6 to 110

This switch will start the pump operating when the water reaches the top of the switch or 2-1/4 inches. It will turn off again when the water reaches a depth of 1 inch but by connecting 1/4 inch tubing to the 1/8 inch pipe tapped end of switch and into the discharge line of the pump. The pressure in the pump discharge line will continue to operate the switch until the pump sucks air.

Complete Each	Spare Switch Each	Spare Diaphragm Each	Height Inches	Diam. Base Inches	Weight Pounds
\$21.00	\$3.75	\$1.00	2-1/4	4-1/4	2

PERKO WING PUMPS - Fig. 681

All Bronze – Double Action – Oscillating – Great Capacity – Lift and Head over 35 Ft. Effortless Operation – Hardwood Handle

Constructed entirely of cast bronze, principally for use as a marine bilge pump, but is used in large quantities in the industrial field for pumping oil and gasoline, hot liquids, juices, etc. The interior consists of a cast bronze wing which oscillates on a bronze shaft connected to handle. The wing has lubricated square flax packing set in grooves which runs on interior of drum and as no metal parts rub together this pump will last for years without noticeable wear. Packing is very easily replaced. Intake valves have been greatly improved and priming is unnecessary even after several weeks of disuse.


No.	Each	Size Pipe Connec- tion Inches	Overall Diam. of Body Inches	Capacity Per Minute Gallons	Weight Pounds
0	\$ 79.00 90.00	1/2 3/4	5-1/8 5-3/4	57	11-1/2
2	102.00	1	6-5/8	9-3/4	19-1/2

Spare handles complete \$8.25 each. Wood only \$2.20 each.

ALL BRONZE SPUR GEAR PUMPS-Figs. 682 & 684 Reversible – For Upper or Lower Shaft – Brass Grease Cups – 5/8 inch Drive Shaft – Body is drop forged bronze – non-porous

No.	Complete Each	Pipe Size Inches	Weight Pounds	Spare Gears Each	Spare Drive Shaft Each	Spare Idle Shaft Each
3	\$29.50	3/8	5-1/2	\$4.50	\$1.75	\$1.25
4	32.50	1/2	6	5,50	1.75	1.25
Blate	M/h				1	a diata

Note — When operating by belt and pulley, use intermediate bearing on shaft.






Fig. 681




Fig. 682 - Upper Shaft Fig. 684 - Lower Shaft EBKINS MABINE LAMP & DABDWABE COBP:

GALLEY AND LAVATORY PUMPS

Bronze - Chromium Plated

Both Feature Inlet Valve Designed to Hold Prime and Leakproof Neoprene U-Cup Seals

Fig.	Chromium Plated Each	Chromium Plated Handle Only Each	Diam. Barrel Inches	Length Neck Inches	Threaded For Pipe Inches	Weight Pounds
467	\$38.50	\$5.75	1-1/2	2-1/2	1/2	3-1/2
473	41.00	7.00	1-1/2	2-1/2	1/2	3-1/2

Repair Kit, each \$3.30

Fig. 467

Metal Handle

81

Fig. 473 Mahogany Handle

ELECTRIC WATER FAUCETS

All Cast Bronze — With Adjustable Spout — All Voltages 6 to 120 — Turn the Handle and the Water Starts to Flow — No Hand Pumping or Priming Necessary

HAND CLOSING TYPES - Figs. 727 & 728

Fig.	Chromium Plated Each	Height Above Drain Board Inches	Length Below Drain Board Inches	Weight Pounds
727	\$29.50	8·1/4	5-1/2	2-1/2
728	25.00	3-1/4	5-1/2	



High Spout Fig. 727

Low Spout Fig. 728

SPRING ACTI	ON - SELF CLC	SING TYPE - Fig	j. 740
Chromium Plated Each	Height Above Drain Board Inches	Spout Projection Inches	Weight Pounds
\$33.00	3-5/8	2-5/8	2-1/2

NEW FRESH WATER INLET FITTING - Fig. 499

Cast Bronze - Chromium Plated


For obtaining fresh water under pressure at dockside. For all types and sizes of vessels but particularly useful on houseboats.

External portion has a swivel hose connector, standard size, with watertight plug and stainless steel bead chain. Internal portion has 1/2 inch female N.P. thread and 3/4 inch male N.P. thread.



Each \$8.50 Diameter Flange Inches 2-3/4





Gerons marine lamp & hardware corp.

FIBRE GLASS LAVATORIES

Chip Proof - Heat Resistant - Resilient - Glazed White

These sturdy basins have all the appearance of fine vitreous china and will perform all the functions of same while providing light weight and lower cost. Will accommodate regular faucets or our various lavatory pumps.

Supplied complete with 1-1/4 inch tail piece for outlet.

CORNER TYPE - Fig. 823

Complete Each	Back Width Inches	Front To Back Inches	Size Basin Inches	Depth Basin Inches	Weight Pounds
\$27.00	13-1/2	15-3/4	11-3/4 x 8-1/2	5	2

Spare Tail piece and stopper - \$5.00 each.

FLAT BACK TYPE - Fig. 825

Complete Each	Back Width Inches	Front To Back Inches	Size Basin Inches	Depth Basin Inches	Weight Pounds
\$23,00	15-1/4	12-3/8	12 x 7-1/2	5	2-1/4

- + -

Spare Tail piece and stopper - \$5.00 each.

DRAIN FITTING - Fig. 357

Brass - Chromium Plated

For use with sinks Figs. 356, 382, 392.

Opening In Sink Inches	Diameter Tail Piece Inches	Weight Ounces
3-1/2	1-1/2	20
	In Sink Inches	In Sink Tail Piece Inches Inches

DRAIN FITTING - Fig. 586

Brass - Chromium Plated

For use with sinks Figs. 240 and 391

Each \$3.60	Opening In Sink Inches	Diameter Tail Piece Inches	Weigh
	2	1-1/2	10

SINK FRAMES - Fig. 347

For Flush Installation – Self Sealing – Stainless Steel Easily Installed – No Special Tools Required

Complete with mounting lugs, bolts and corner brackets.

10.	Each	For Sink Outside Dimension Inches		
1	\$7.50	12 x 16		
2	7.50	13-1/2 x 18-3/4		
3	7.50	13-5/8 x 21-5/8		



Fig. 586











EBKINS MARINE LAMP & DARDWARE CORP.

Weight Pounds 2-1/4

RECTANGULAR STAINLESS STEEL SINKS - Fig. 356

Deep Drawn, Seamless Construction – 19 Gauge 18-8 – Natural Finish

Corrosion resistant and immune to rust. No crevices for dirt or bacteria to collect.

No painted or coated surface to crack or wear off. Bottom is heavily undercoated for sound deadening. Packed in individual cartons.

No.	Each	Size Inside Inches	Size Outside Inches	Depth Inside Inches	Weight Pounds
1	\$30.00	10 x 14	12 x 16	7	6
2	42.00	11-1/2 x 16-3/4	13-1/2 x 18-3/4	6	6-1/2
3	55.00	11-5/8 x 19-5/8	13-5/8 x 21-5/8	7	7-1/2
_					

- * -

Finishing frame for above, see Fig. 347. Drain fittings not included, see Fig. 357.

ROUND STAINLESS STEEL SINKS - Fig. 391

Deep Drawn, Seamless Construction -20 Gauge 18-8 - Polished Finish - Self Rimming Bottom heavily undercoated for sound deadening. Packed in individual carton.

No.	Each	Diameter Inside Inches	Diameter Outside Inches	Depth Inside Inches	Weight Pounds
6	\$20.00	11-3/4	13-3/4	5	2

-*-

Finishing frame not required. Drain fitting not included, see Fig. 586.

STAINLESS STEEL SINKS - Fig. 392

Deep Drawn, Seamless Construction -20 Gauge 18-8 - Natural Finish - Self Rimming Bottom heavily undercoated for sound deadening. Packed in individual carton.

No.	Each	Size Inside Inches	Size Outside Inches	Depth Inside Inches	Weight Pounds
1	\$35.00	10 x 14	13 x 17	7-1/2	7
2	46.00	14 x 15	17 × 19	7	6-1/2

*

Finishing frames not required. Drain fitting not included, see Fig. 357.

FIBRE GLASS GALLEY SINK - Fig. 382 **Glazed White - Self Rimming**

Inside	Outside	Inside	
Dimensions	Dimensions	Depth	
Each Inches	Inches	Inches	
\$18.75 11-1/2x16-3/4	13-1/2x18-3/4	6	

Drain fitting not included, see Fig. 357. Finishing frame not required

ROUND FIBRE GLASS SINK - Fig. 240 Glazed White - Self Rimming

Each	Inside Diameter Inches	Outside Diameter Inches	Inside Depth Inches	Weight Ounces
\$12.50	10-3/4	13	5	14

Drain fitting not included, see Fig. 586. Finishing frame not required.





Fig. 391





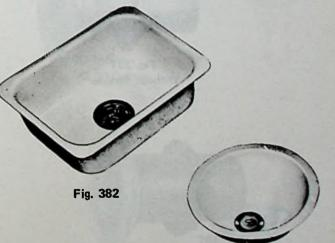


Fig. 240

EBKINS MARINE LAMP & DARDWARE CORP.



Fig. 834



Fig. 835

BRONZE ROUND WAY SEA COCKS - Figs. 834 & 835 With Drain Plugs and Removable Handle

No.	Size Inches	Fig. 834 Fig. 835 Each	With Fig. 86 Strainer Add Each	Size Strainer Inches	Without Hull Connection Deduct Each
1	3/4	\$22.00	\$1.55	3-1/2	\$ 2.80
2 3	1	33.00	1.55	3-1/2	4.05
3	1-1/4	42.00	2,20	4	5.90
4	1-1/2	49.00	3,75	5	7.30
5	2	88.00	3.95	6	10.70

ECONOMY ROUND WAY SEA COCKS-Fig. 821

Cast Bronze - Drain Plug

No.	Pipe Size Inches	Each	Without Hull Connection Deduct, Ea.	Without Hose Connection Deduct, Ea.	With Fig. 86 Strainer Add, Ea.	Complete Weight Pounds
0	1/2	\$11.75	\$2.60	\$1.45	\$1.25	7/8
1	3/4	14,25	3.60	1.75	1.55	1-1/2
2	1	20.00	5.20	2.30	1.55	2.1/2
3	1-1/4	29.00	7,90	2.85	2.20	4
4	1-1/2	38.50	9.70	4.00	3.75	5-1/4

NOTE: The 1/2" size has connection for 5/8" hose. Other sizes use same size hose as pipe size. For Diameter Strainer, See Figs. 834-835.

1/2 Inch Size requires a 2-1/2 inch Strainer.




Fig. 331 Without Strainer



FLUSH TYPE "NO BULGE" THRU HULL CONNECTIONS-Figs. 331 & 361 Cast Bronze

An improved thru hull fitting for all types of boats, but especially appreciated by builders and owners of fibre glass and planked sail boats. Nothing extending beyond hull to cause friction or slow boat down. The ends of these fittings have tapered threads for easy attachment of valves or other pipe fittings.

No.	Pipe Size Inches	Fig. 331 Each	Fig. 361 Each	Length Overall Inches	Inside Diameter Inches	Diameter Flange Inches	Weight Pounds
1	1/2	\$5.70	\$6.70	2-7/16	1/2	2-1/2	3/4
2	3/4	6,15	7.15	2-3/4	3/4	2-1/2	7/8
3	1	8.00	8,65	3	1	3	1-1/4
4	1-1/4	9.70	10.15	3-3/8	1-1/4	3	1-3/4

EBKING MABINE LAMP & DABDWARE CORP.

THRU-HULL CONNECTIONS-Fig. 322

Cast Bronze - Machined Flange - Threaded to 1/8 Inch From Flange

No.	Pipe Size Inches	Each	Length Neck Inches	Diameter Flange Inches	Weight Pounds
1	3/8	\$ 2.30	2-3/8	1-1/2	1/4
2	1/2	2.60	2-3/8	1-5/8	3/8
3	3/4	3.60	2-1/2	2	1/2
4	1	5.20	2-7/8	2-1/4	3/4
5	1-1/4	7.90	3-1/2	2-7/8	1-1/2
6	1-1/2	9.70	3-3/4	3	1-5/8
7	2	14.30	4	3-1/2	1-3/4
8	2-1/2	20.50	4	4-1/2	2-3/4

THRU-HULL CONNECTIONS FOR HOSE-Fig. 311 Cast Bronze

Plain Each	Polished Chromium Plated Each	For Size Hose Inches	Inside Diameter Inches	Length Overall Inches	Diam. Flange Inches	Weight Ounces
\$2.10	\$3.30	3/4 and 1	9/16	3-1/8	2-1/8	7

THRU-HULL CONNECTIONS FOR HOSE-Fig. 350 Cast Bronze – Machined Flange

No.	For Hose Inches	Plain Each	Polished Chromium Plated Each	Diam. Flange Inches	Maximum Wood Thickness Inches	Weight Pounds
1	5/8	\$3.20	\$ 4.30	1-5/8	1-1/4	3/8
2	3/4	3.70	4.85	2	1.5/8	1/2
3	1	5.50	6.75	2-3/8	1-7/8	7/8
4	1-1/4	8.60	10.00	3	2	1-3/8
5	1-1/2	9.25	11.00	3-1/8	2	1-1/2

BRONZE TAIL PIECES-Figs. 67 & 78

For lead pipe or hose connections, furnished complete with

rubber	wasner.	O.D.		
No.	Pipe Size Inches	Tail Piece Inches	Fig. 67 Each	Fig. 78 Each
1 2 3	1/4 3/8 1/2	3/8 1/2 5/8	\$1.50 1.55 1.65	
4 5	3/4 1	3/4 1	2.00 3.00	\$2.00 3.00
67	1-1/4 1-1/2	1-1/4 1-1/2	3.50 5.00 6.00	3.50 5.00 6.00
8	2	2	0.00	0.00

FLANGED NUTS-Fig. 75 Cast Bronze - For Hull Connections

No.	Pipe Size Inches	Each	Weight Ounces
1	3/8	\$.50	1
2	1/2	.55	1-1/4
3	3/4	.80	2
4	1	1.15	2-1/2
5	1-1/4	2.00	6
6	1-1/2	2.40	6
7	2	3,60	10
8	2-1/2	4.00	15





Fig. 322

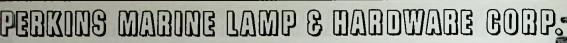




Fig. 67 Straight Fig. 78, 90 Degree











ast Bronze					
		Plain Bronze	Chron Plat		
1	10.	Each	Ead		
	1	\$6.85	\$ 9.	00	
2		8.70 10		.90	
No.	Pipe Size Inches	Diam. Flange Inches	Length of Neck Inches	Weight Ounces	
1	3/4	2-5/8	2-1/4	12	
2	1	2-7/8	3-1/4	16	

6

1

SPEEDBOAT STRAINERS-Fig. 65 Cast Bronze - Plain

DIVIEC				
Size Pipe Inches	Each	Length Neck Inches	Dimensions Strainer Inches	Weight Pounds
1/2 3/4	\$ 5.05 6.60	2-5/8 2-9/16	3 x 4 3 x 4	5/8 7/8
1	8.70	3	3 x 4	1-1/8
1-1/4	12.65	3-1/2	3-1/4 x 4-1/4	1-3/4
	Size Pipe Inches 1/2 3/4 1	Size Pipe Inches Each 1/2 \$ 5.05 3/4 6.60 1 8.70	Size Length Pipe Each Inches 1/2 \$ 5.05 2-5/8 3/4 6.60 2-9/16 1 8.70 3	Size Pipe Inches Length Each Dimensions Neck Inches 1/2 \$ 5.05 2-5/8 3 x 4 3/4 6.60 2-9/16 3 x 4 1 8.70 3 3 x 4

CAST BRONZE PIPE TO HOSE ADAPTER-Fig. 76

No.	Pipe Size Inches	Each	Hose Size Inches	Length Overall Inches	Weight Ounces
1	1/2	\$1.45	5/8	1-5/8	1.1/2
2	3/4	1.75	3/4	1-3/4	2-1/8
3	1	2.30	1	1-3/4	3-1/2
4	1-1/4	3.00	1-1/4	2	5-1/8
5	1-1/2	4.00	1-1/2	2.1/4	8-1/8
6	2	6.25	2	2-5/8	16

SCOOP STRAINERS-Fig. 66

Cast Bronze		Outside	For Thru-Hull Size	Weight
No.	Each	Dimension Inches	Inches	Pounds
1	\$1,40	3-1/2x2-1/2	1/2	1/4
2	3.60	5 x3-1/4	1	3/4
3	5.00	6-1/4x4-1/4	1-1/4	1
4	8.70	8 x5-1/8	2	2
Standa	rd Package.	5 Pieces		

ROUND STRAINERS-Fig. 86 Cast Bronze

No.	Outside Diam. Inches	Each	Inside Diam. Inches	Weight Pounds
1	2-1/2	\$1.05	1-5/8	1/5
2	3	1.25	2	1/4
3	3-1/2	1.55	2-3/8	1/3
4	4	2.20	3	1/3
5	5	3.75	3-3/4	3/4
6	6	3.95	4-1/2	1

PART

Fig. 66

Fig. 65



Fig. 76

Fig. 86

Standard Package, 5 Pieces

EBKINS MABINE LAMP & DABDWABE COBP:

"NEPTUNE" MARKED LEAD LINES-Fig. 190

With Vinylite Plastic Markers - 5/16 Inch Diameter - Italian Hemp Line

Instead of the old cryptic markings, this line makes use of colored plastic markers printed with numerals in contrasting colors. These markers are soft and resilient, unaffected by salt, grease, oil and sunlight. The Neptune Line was widely used during the war by the Navy, Army and U. S. Maritime Commission. It is also used by skin divers with a float to mark the depth of a dive.

Length Fathoms	Each	Length Fathoms	Each
7	\$ 9.80	20	\$18.75
10	11.75	25	22.75
15	15.50	30	26.75

NOTE: Markings up to 10 fathoms inclusive marked every fathom and half fathom, the latter indicated by a yellow strip. Longer lines marked according to Navy standard ... i.e. $2 \cdot 3 \cdot 5 \cdot 7 \cdot 10 \cdot 13 \cdot 15 \cdot 17 \cdot 20$ fathoms and every 5 fathoms thereafter.

-*-

SOUNDING LEADS-Fig. 940

All weights from 2 to 10 pounds inclusive carried in stock.

PER POUND - \$.88

SEAGOING ASH TRAY-Fig. 795 All Brass - Chromium Plated

This item features a tapered, slotted wall plate which enables the tray to be easily removed for emptying. Swing mount keeps tray steady as boat rolls. Notches in removable rim grip ciragettes.

Each	Dimensions Mounting Plate Inches	Overall Height Inches	Weight Ounces
\$7.00	1-3/4 x 1-1/4	3	5-3/4

CAN AND GLASS HOLDERS-Fig. 804

Swinging Type - All Brass - Chromium Plated

Holds 12 ounce beer cans or straight sided glasses.

Each	Size Mounting Plate Inches	Inside Diam. Ring Inches	Weight Ounces
\$7.00	1-3/4 × 1-1/4	2-3/4	5
Spare Mo	unting Plates, \$1.75 ea	ch.	

WIND PENNANTS-Fig. 435

Adjustable Counterbalance – Aluminum Pennant – Brass Standard – Red Anodized Finish

Pennant swings and has an adjustable counterbalance should the weight of the pennant change from the application of paint or attachments of any kind.

Perfect balance makes this pennant instantly responsive to the lightest of winds.

For Mast 1 Inch Diam. at Top, 5/16" Hole

Each	Size of Pennant Inches	Height Overall Inches	Weight Ounces
\$5.00	6-1/2 × 3	6-1/2	2-1/2

Standard Package, 10 Pieces,

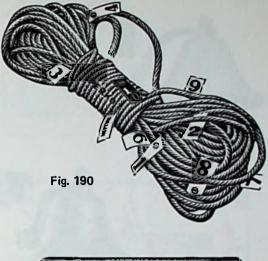




Fig. 940



Fig. 795





88



Fig. 159




Fig. 420



Fig. 150









BRASS FOG BELLS—Fig. 159 With Removable Arm and Wall Plate

Clapper has short arm for Lanyard.

Diameter Inches	Plain Brass Each	Polished Brass Each	Chromium Plated Each	Height Overall Inches	Weight Pounds
6 8 Wall Plate Only Arm Only Clapper Only Eye Bolt Only	\$ 9.25 15.50 1.30 2.00 1.80 1.80	\$11.00 18.25 1.50 2.65	\$12.75 19.50 1.90 3.15 2.55 2.20	4 5	1 2-1/4

-*-

62

CAST BRONZE FOG BELLS-Fig. 420

Medium Weight - With Removable Bracket

Diameter Inches	Polished Bronze Each	Chromium Plated Each	Height Overall Inches	Weight Pounds
6	\$26.50	\$30.00	5	3-1/4
8	49.00	53.00	6-1/8	6-1/2
Wall Plate	Only			
6	\$4.00	\$4.60	2-1/2	1/3
8	4.00	4.60	2-1/2	1/3

*

CAST BRONZE FOG BELLS-Fig. 150

Heavy Weight - With Removable Bracket

Diameter Inches	Polished Bronze Each	Chromium Plated Each	Height Overall Inches	Weight Pounds
8	\$ 54.00	\$ 58.00	8	9
10	99.00	105.00	10-1/2	16-1/2
12	160.00	167.00	12	31
Wall Plate	Only			
8	\$4.00	\$4.60	2-1/2	1/3
10	7.00	8.00	3-7/8	1
12	7.00	8.00	3-7/8	1

FOG HORNS-Fig. 162

Galvanized Steel or Brass - Nylon Mouthpiece

Length Overall Inches	Galvanized Steel Each	Polished Brass Each	Weight Per Dozen Pounds
12-1/2	\$3.30	\$5.50	5
tandard Package	e, 1 Dozen		

*

S

TRIPLEX MOTOR BOAT WHISTLE-Fig. 167

Plastic	Length	Width	Weight
Per	Overall	Overall	Per Dozen
Dozen	Inches	Inches	Pounds
\$5.76	6	1-3/4	1

*-

Standard Package, 1 Dozen

POLICE OR SIGNAL WHISTLE-Fig. 349 Brass - Nickel Plated

Per Dozen	Length Inches	Width	Weight Per Dozen Ounces
\$24.00	2	3/4	17

Standard Package, 1 Dozen

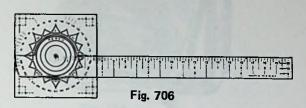
EBRING MABINE LAMP & DARDWARE CORP.

COURSE PROTRACTOR - Fig. 706

Indicates Course and Reverse Course - Transparent

Arm has various mileage scales used on all coastal and harbor charts. Arm extended on short end to show reverse course. A precision instrument, accurate in detail. Positions, depths, etc., are clearly visible through protractor.

Each	Extreme Length Inches	Diam. Compass Card Inches
\$4.00	21-1/2	6-3/8



LUCITE PARALLEL RULES-Fig. 630

Transparent – Aluminum Bars – Heavy Type

Chart data shows clearly through transparent lucite. Heavy type with finger grips, and corprene non-sliding discs.

Length Closed Inches	Each	Width Closed Inches	Thickness Inches	Weight Ounces
12	\$5.25	2-1/2	3/16	6-1/2
15	5.50	2-1/2	3/16	7-1/2
18	7.00	2-1/2	3/16	8-1/2

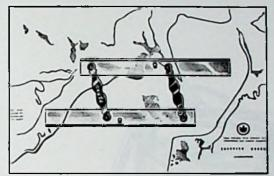


Fig. 630

PARALLEL RULES-Fig. 686

Ebony Finish – Aluminum Bars – Finger Grips and Corprene Non-Sliding Discs

Length Closed Inches	Each	Width Closed Inches	Weight Ounces
12	\$4.75	2-1/2	6
15	5.00	2-1/2	6-1/2
18	6.80	2-1/2	7



DIVIDERS-Fig. 693 Brass - Chromium Plated - Navy Type

No.	Each
1 Length, 5-1/2 inches	\$1.85
2 Length, 7 inches	
No. 2 size has straightening device and reversible point	s.
Standard Package, 10 pieces,	

YACHT LOG BOOK-Fig. 708 112 Pages – Water Resistant Binding

Binding is hard Pyroxlin coated linen vellum. Water resistant and washable. Navy blue with gold lettering. In addition to pages for log data, these books contain useful information such as extracts from Bowditch Practical Navigator on symbols for weather, state of sea, cloud formations, force of wind, guest log and marine telephone log.

Weight, 20 Ounces

Each \$5.00






Fig. 693



90

Bring Mabine LAMP & HAbdwabe Cobp







Finishing Frame

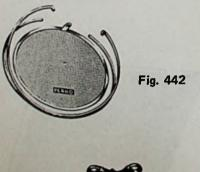


Fig. 441

MARINE WINDOWS-Fig. 796

With Spigot - Plain Bronze or Aluminum - Watertight **Two Fastenings**

Clear Glass

FURNISHED COMPLETE WITH REMOVABLE SCREEN AND OUTSIDE FINISHING FRAME.

Designed to supply the maximum amount of air and light possible while keeping bulk and weight to a minimum. Length spigot is 2 inches. Glass thickness is 1/4 inch.

No. 1 2	Size of Opening Inches 5x12 7x16	Plain Bronze Each \$53.00 72.50	Plain Aluminum Each \$38.50 47.50	
	Dimensions Outside of Frame Inches	Dimensions Outside of Spigot Inches	Bronze Weight Pounds	Aluminum Weight Pounds
1 2	7-7/8×14-7/8 10×19-1/8	5-3/8x12-7/16 7-3/8x16-1/2	15 22	6-1/2 8-3/4

MARINE WINDOWS-Fig. 803

Without Spigot - Plain Bronze or Aluminum - Watertight -**Two Fastenings Clear Glass**

Furnished complete with removable screen. Without finishing frame.

No.	Size of Opening Inches	Plain Bronze Each	Plain Aluminum Each	Bronze Weight Pounds	Alum- inum Weight Pounds
3	5x12	\$42.00	\$31.00	11-1/2	5
4	7x16	56.00	38.50	16	7

No.	SPECIAL	FINISHING	FRAMES	FOR FIG. 803	
3	5x12	\$ 7.25	\$5.50	2-1/2	1
4	7×16	11.80	6.60	3-1/2	1-1/2

NOTE - These special Finishing Frames have mounting holes drilled to line up with those in window frame. For other dimensions, see Fig. 796 above.

NOTE - Spare Screens for Figs. 796 and 803, size 5x12 inches - \$6.50 each. Size 7x16 inches - \$7.60 each.

ROUND PORTLIGHT SCREENS-Fig. 442 Bronze - Spring Type For Figs. 157 & 317 Portlights

For Size Opening Inches	Each	For Size Opening Inches	Each
4	\$3.55	6	\$4.50
5	4.00	8	6.00

PORTLIGHT CHAINS-Fig. 441

\$2.65

Chromium Plated Each \$3.70

Length Inches Inches 1-1/4x1

8

Weight Ounces 3

M

A	Bronze
	Polished Each

eekins madine lamp & Daddwade Codf

ROUND PORTLIGHTS-Fig. 317

Cast Bronze - Glass Area Is Same Diameter As Opening

Diam. Opening Inches	Plain Bronze Each	Diam. Clear Glass Inches	Outside Diam. Frame Inches	Thickness Glass Inches	Weight Pounds
4	\$17.00	4	7	1/4	3-3/4
5	20.00	5	8	1/4	5
6	23.00	6	9	1/4	6-1/2
*8	34.00	8	11-5/8	1/4	10-1/4

*8" size has two dog bolts.

MORE-AIR PORTLIGHTS-Fig. 157

Inside Pattern - For Wood Hulls - Cast Bronze - Plain Complete With Outside Finishing Ring - Glass Area Is Same Diameter As Opening - All Sizes Are Grooved for Screens

╈

		For Thickness of	F Wood	
	Opening Inches	1-1/2 Inch Plain Bronze Each	3 Inch Plain Bronze Each	
	4 5 6 8	\$21.00 26.00 33.00 46.00	\$27.00 33.00 40.50 55.00	
Opening Inches	Outside Diameter Frame Inches	Thickness Glass Inches		Weight 1-1/2 Inch Spigot In Pounds
4 5 6 *8	7 8 9 11-5/8	1/4 1/4 1/4 1/4		4-3/4 7-1/4 8-1/2 12-3/4

For 1 inch wood, use 1.1/2 inch price. For 2 or 2.1/2 inch wood use 3 inch price, etc. *8 inch size has two Dog Bolts.

WITHOUT OUTSIDE FINISHING RING, DEDUCT FROM ABOVE PRICES THE FOLLOWING:

	4 Inch		5 Inc	h	6 Inch		8 Inch
Plain	\$1.75		\$2.00)	\$2.50		\$5.00
NOTE -	SCREENS FIG. 442.	FOR	ALL	PORTLI	GHTS	ABOVE	SEE

DECK LIGHTS-Fig. 838

Cast Bronz	e – For Woo	od Decks		
Diameter Clear Glass Inches	Plain Bronze Each	Thickness Glass Inches	Outside Diam, Frame Inches	Weight Pounds
4	\$10.55	1/4	6	1-3/4
5	12.30	1/4	7-1/2	2
6	13.80	1/4	8-1/4	2-3/4
*8	27.00	1/4	11	5-1/4
*8 inch siz	e has Safety	Glass.		

RUBBER FOR PORTLIGHTS AND WINDOWS-Fig. 461 Size Per Length\$2.35 1/4 inch







Fig. 157







ECKING MADING LAMP & DACOWARE GOOP

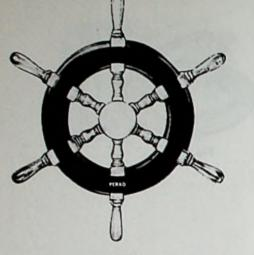


Fig. 657







Fig. 914



MAHOGANY STEERING WHEELS-Fig. 657

With Bronze or Zamak Hub -- Chromium Plated

These new 6 spoke wheels are beautifully finished with four coats of marine spar varnish, hand rubbed. The mounting nut is hidden behind a chromium plated cap.

_

A

These wheels are very strong and well engineered. The spokes are held firmly within the hub by integral spacers and partitions. Packed in individual cartons.


Nominal Size Inches	Actual Diameter Overall Inches	With Zamak Hub Each	With Bronze Hub Each	For Shaft Inches	Weight Pounds
18	17-1/4	\$44.00	\$50.00	3/4 or 1	2.3/4
20	19-1/4	46.00	52.00	3/4 or 1	3-1/4
22	22-1/4		58.00	1	5
24	24-3/8		71.00	1	7
28	28		88.50	1	10
30	30		99.00	1	12

3/4 inch bore on 18 and 20 inch wheels is tapered. 1 inch bore is straight.

Length bore, 18", 20", 22" sizes, is 1-1/4" Length bore, 24", 28", 30" sizes, is 1-5/8"

- ★ -

PLEASE SPECIFY TYPE AND BORE OF HUB.



Cast Bronze - Wood Grips - 1/4 Inch Keyway

	Each	Inches	Inches	Pounds
\$44.00	\$46.50	1	2.1/8	4-1/4
60,00	62.50	1	2-1/8	7-3/4
81.00	85.00	1	2-1/8	11
	60,00	60.00 62.50	60.00 62.50 1	60.00 62.50 1 2-1/8

STEERING WHEELS-Fig. 914

Brass - Wood Grips - Round Spokes - 1/4 Inch Keyway

No.	Diam. Overall Inches	Polished Brass Each	Chromium Plated Each	For Shaft Inches	Length Hub Inches	Weight Pounds
4	16	\$35.75	\$39.00	3/4 or 1	2-1/8	4-3/4
5	20	44.50	48.50	3/4 or 1	2-1/8	6-1/4
6	24	53.50	57.75	1	2-1/8	7

DRUM STEERERS-Fig. 661

Cast Aluminum - For Tiller Rope - With Die Cast Zamak Drum

- 🚖 -

Diameter Overall Inches 12 16	Each \$13.25 17.25	Size Base Inches 4 x 4 4 x 4	Diameter Drum Inches 2-3/8 2-3/8	Length Drum Inches 2-1/4 2-1/4	Weight Pounds 3-1/4 4-1/2
	17.20	4 X 4	2-3/8	2-1/4	4-1/2

PERKINS MARINE LAMP & DARDWARE CORP.

HYSPEED RUDDERS- Fig. 818

Cast Manganese Bronze

Constructed in perfectly balanced proportion. Designed for express cruisers, runabouts, speedboats and all boats not carrying a skag

		n Inches		Weight
A	B	C	D	Pounds
9	12	1	16	13
10-1/2	14	1-1/8	18	17
12	16	1-1/4	18	23
	9 10-1/2	9 12 10-1/2 14	9 12 1 10-1/2 14 1-1/8	9 12 1 16 10-1/2 14 1-1/8 18

RUDDER STUFFING BOXES-Fig. 1088

Cast Bronze - Plain - With Square Flange - Four Bolt Holes

No.	For Diam. Post Inches	Each	Size Flange Inches	Length Bearing Inches	Drilled For Fastening Inches	Weight Pounds
1	1	\$18.50	3-3/4x3-3/4	5-1/4	3/8	3
2	1-1/8	21.75	3-3/4x3-3/4	5-5/8	3/8	3-1/2
3	1-1/4	25.75	3-3/4x3-3/4	6-1/4	3/8	4

RUDDER STUFFING BOXES-Fig. 1089

Cast Bronze - Plain - With Oval Flange - Two Bolt Holes

No.	Size	Each	Size Flange Inches	Length Bearing Inches	Drilled for Fastening Inches	Weight Pounds
1	3/4	\$15.00	4 x2	5-1/8	5/16	3
2	7/8	15.85	4-1/4x2-1/4	5-3/8	3/8	3-1/4
3	1	16,00	4-1/4x2-1/4	5-3/8	3/8	3-1/4
4	1-1/8	18.00	5 x2-5/8	5-1/4	1/2	3-3/4
5	1-1/4	24.00	5-3/4x3	6-3/8	1/2	5-1/2
6	1-3/8	28.50	6-1/4x3-1/4	6-3/4	1/2	6-1/2
7	1-1/2	31.50	6-1/2x3-1/2	6-3/4	1/2	6-3/4

BRONZE COLLARS-Fig. 815

No.	For Diam. Stock Inches	Each	Outside Diameter Inches	Thickness Inches	Weight Ounces
1	3/4	\$3.25	1-1/8	13/16	2-1/4
2	7/8	3.60	1-1/4	7/8	4
3	1	3.95	1-3/4	15/16	7
4	1-1/8	4.30	1-3/4	15/16	6-1/2
5	1-1/4	6.25	2-1/8	15/16	11
6	1-3/8	6.60	2-1/2	1-1/8	19
7	1-1/2	7.50	2-1/2	1-1/8	19

BRONZE UNIVERSAL JOINTS-Fig. 93 Cast Bronze

No.	Bored Each	Tapped Each	Bored for Rod Inches	Tapped for Pipe Inches	Extreme Length Inches	Weight Pounds
1	\$11.80	\$11.20	3/4	1/2	4-1/2	1
2	15.75	15.50	1	3/4	6	2-1/4

Specify if for rod or pipe.

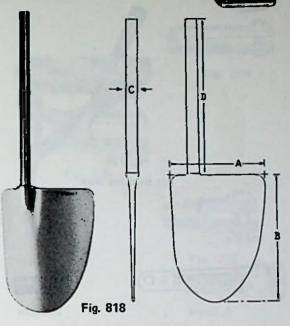








Fig. 815



94

Exing marine lamp & hardware corp.




THROTTLE CONTROL-Fig. 730

Key feature of this control is ultra smooth operation. This is the result of balanced design and precision manufacture of all working parts. The attractive face plate and throttle handle is made of lustrous chromium plated brass. Throttle grip is polished black Bakelite. The unexposed parts are heavy bronze castings for lasting, dependable service. Tension is easily adjusted with a tightening nut. Control may be mounted either vertically or horizontally.

Each \$16.00	Length Face Plate Inches	Width Face Plate Inches	Length Throw Inches	Weight Pounds
	5-3/4	1-1/2	2-1/8	1-3/8

STEERER AND CONTROL PARTS-Fig. 865 Cast Bronze - Plain

No.	Item	Each	Length Overall Inches	Length C to C Inches	Weight Pounds
1	Lever	\$11.80	8	6	1-3/4
1-A	Lever	14.00	10	6-7-8*	2-1/8
1-B	Lever	14.00	10	6-7-8*	2-1/4
1-C	Lever	14.00	10	6-7-8*	2-1/4
2	Clevis	4.30	2-1/2		1/2
2-A	Clevis	4.30	2-1/2		1/2
2-B	Clevis	6.25	4-1/16		3/4
2-C	Clevis	6.25	4-1/16		3/4
3	Lever	9.25	4-1/2	2.3/4	1
3 5	Clevis	5.90	3		3/4
5-A	Clevis	5.90	3		3/4
8	Bearing	5.00			3/4
11	Bearing	5.75			1
15	Lever	13.00	9	5-6-7	1-1/2



1. Lever







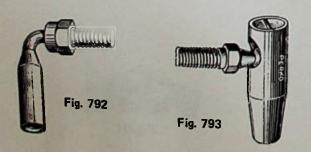
5. Angle Clevis





11. Lower Bearing





For Diam. Pin Inches For Diam, Shaft Inches Diam. Flange Inches Diam, Bolt Inches Tapped For Rod Inches Tapped For Pipe Inches Inside Jaw Inches No. 1 1/2 1-A 1/2 1/2 1/2 1-B 1-C 2-A 2-B 2-C 3 5-A 8 1-1/8 1-1/4 1/2 1/2 3/4 1/2 1/2 3/4 1/2 9/16 9/16 1/2 1/2 1 1 1/2 3/8 1/2 1/2 1/2 1/2 3/4 1 3-1/2 3-3/4 11 15 1 1/2 3/8

Depth of Bearing – No. 8, 5/8 Inches – No. 11, 1-3/4 Inches. *Nos. 1-A, 1-B, 1-C Are Of Heavy Construction Like No. 1, And With Three Pin Holes Like No. 15.

BRASS BALL JOINTS-Figs. 792 & 793

Fig. 793 is adjustable for wear. Spring tension around ball with screw for adjusting.

- * -

No. 1 2 3	Fig. 792 Each \$.90 .86	Fig. 793 Each \$1.00 1.30 1.00	Thread Inches 1/4 -20 5/16-18 1/4 -28	Length Thread Inches 1/2 1/2 1/2	0.D. Female End Inches 5/16 7/16 5/16	Weight Ounces 1/2 1 1/2
--------------------	--	---	---	---	---	-------------------------------------

1/2

Ģ

EBKING MABINE LAMP & HABDWABE COBP

CONTROL ROD SOCKETS—Figs. 328, 295 & 298 Plain Brass

	St	andard Fi	ig. 328				
Each	Tapped For Rod Inches	Outside Diam, Inches	Length Overall Inches	Between Jaws Inches	Length Jaws Inches		
\$84 .96 1.15	1/4 -20 5/16-18 3/8 -16	3/8 7/16 1/2	1-5/8 1-5/8 1-5/8	3/16 3/16 1/4	5/8 9/16 3/4		
	Hea	vy Duty	Fig. 295				
\$1.30 1.30 1.35 1.35 1.35	1/4 -20 1/4 -28 5/16-18 3/8 -16 10-32	1/2 1/2 1/2 1/2 1/2 1/2	1-5/8 1-3/4 1-3/4 1-7/8 1-3/4	1/4 1/4 1/4 1/4 1/4	3/4 3/4 3/4 1-1/16 3/4		
Heavy Duty Fig. 298							
\$1.15 1.20 1.15	1/4 -20 5/16-18 1/4 -28	7/16 7/16 7/16	1-3/8 1-7/16 1-3/8	1/4 1/4 1/4	7/16 7/16 7/16		
	\$ 84 .96 1.15 \$1.30 1.30 1.35 1.35 \$1.15 1.20 1.15	Tapped For Rod Inches Each For Rod Inches \$ 84 1/4 -20 .96 5/16-18 1.15 3/8 -16 Hea \$1.30 1/4 -20 1.30 1/4 -28 1.35 3/8 -16 1.35 10-32 Hea \$1.15 1.4 -20 1.30 5/16-18 1.35 10-32 Hea \$1.15 1/4 -20 \$5/16-18 1.15 1/4 -28	Tapped For Rod Inches Outside Diam. Inches 84 1/4 -20 3/8 .96 5/16-18 7/16 1.15 3/8 -16 1/2 Heavy Duty \$1.30 1/4 -20 1/2 1.30 1/4 -20 1/2 1.30 1/4 -28 1/2 1.35 3/8 -16 1/2 1.35 3/8 -16 1/2 1.35 10-32 1/2 Heavy Duty \$1.15 1/4 -20 7/16 1.20 5/16-18 7/16 1.20 5/16-18 7/16 1.15 1/4 -28 7/16	For Rod Diam. Overall Each Inches Inches Inches \$84 1/4 -20 3/8 1-5/8 .96 5/16-18 7/16 1-5/8 1.15 3/8 -16 1/2 1-5/8 Heavy Duty Fig. 295 \$1.30 1/4 -20 1/2 1-5/8 1.30 1/4 -28 1/2 1-3/4 1.30 5/16-18 1/2 1-3/4 1.35 3/8 -16 1/2 1-7/8 1.35 16 1/2 1-3/4 1.35 10-32 1/2 1-3/4 Heavy Duty Fig. 298 \$1.15 1/4 -20 7/16 1-3/8 1.20 5/16-18 7/16 1-3/8 1-7/16	$\begin{tabular}{ c c c c c c c c c c c c c c c c c c c$		

Length jaws measured to center of pin. Standard Package, 10 Pieces per size.

CONTROL WIRE SOCKETS-Fig. 679

Plain Brass

		Comple	te with bra	iss set screv	vs.	
No.	Each	Length Inches	Diameter Inches	Between Jaws Inches	Length Jaws Inches	Weight Ounces
1	\$.92	1	3/8	1/8	1/2	1/2
2	1.25	1-7/8	1/2 to center d	1/4	1-1/16	3/4
			Pieces ner			

Standard Package, 10 Pieces per size

CONTROL WIRE HANDLES-Fig. 692

For Casing With Left Hand Lay – All Brass – Chromium Plated – With Phosphor Bronze Spring

Control wire and casing can be easily attached. No soldering necessary, wire held by set screw in knob. Casing threaded into tube. For use on a dash or bulkhead up to 2 inches thick.

Each	Length Overali Closed Inches	Outside Diam. Stem Inches	Weight Ounces
\$5.00	4-7/8	3/8	2
Standard Package,	10 Pieces.		

BOWDEN WIRE AND CASING-Fig. 353

Brass – 1/4 Inch O.D. Casing – Left Hand Lay – Wire Diameter .072 Inches

50 FO	OT LENGTHS ONLY	
No. 1	Casing only per length	\$31.00
No. 2	Wire only, per length	3.60

BOWDEN CASING CLAMP-Fig. 352

Brass - Swivel Type - Plain

Will hold control casing firmly while swivel feature allows smooth sliding of control wire in casing at any angle.

Each \$1.45 Size Base Inches 2-1/4x1

Ounces	
3	



Fig. 328













Fig. 692

Fig. 353



96











STUFFING BOXES-Fig. 320

Cast Bronze - Regular

				For		
	Shaft		Size	Diam.	Length	
	Size	F	Flange	Bolt	Bearing	Weight
No.	Inches	Each	Inches	Inches	Inches	Pounds
1	5/8	\$ 8.25	3-7/8x1-3/4	5/16	2-1/8	1-1/8
2	3/4	8.60	4 x1-3/4	3/8	2-1/8	1-1/8
2 3	7/8	9.60	4-1/8x1-7/8	7/16	2-5/8	1-1/2
4	1	10.90	4-1/4x2-1/8	7/16	2-5/8	1-3/4
5	1-1/8	13.85	4-7/8x2-1/8	1/2	2-7/8	2-1/4
6	1-1/4	16.85	5-3/4x2-3/8	1/2	2-7/8	3
7	1-3/8	21.50	6-1/4x3	1/2	3	3-1/4
8	1-1/2	24.75	6-1/2x3	1/2	3	3-1/2
9	1-3/4	39.00	7 x3-3/4	5/8	4	5-3/4
			+			
			A			

6

EXTRA HEAVY STUFFING BOXES-Fig. 819

Rectangular Flange - Cast Bronze

No.	Shaft Size Inches	Each	Size Flange Inches	For Diam. Bolt Inches	Length Bearing Inches	Weight Pounds
1	1	\$25.50	5 x3	3/8	4	5-1/2
2	1-1/8	27.50	5-1/2x3-3/8	1/2	4-1/4	6-1/2
3	1-1/4	30.80	5-5/8x3-5/8	1/2	4-1/4	6-1/2
4	1-3/8	41.80	6 x4	1/2	5	9
5	1-1/2	48.50	6 x4-3/8	1/2	5-1/2	10
6	1-3/4	61.50	6-1/2x4-1/2	5/8	7	13-1/2
7	2	65.50	7-3/4x5	5/8	7-3/8	15-1/2
			* -			

SELF-ALIGNING STUFFING BOXES-Fig. 734 Cast Bronze - Rectangular Flange

No.	For Shaft Inches	Each	Size Flange Inches	Length from Flange to End of Box Inches	Weight Pounds
1	3/4	\$18,50	5x3-1/4	6-1/2	5
2	7/8	20.00	5x3-1/4	6-1/2	5
3	1	21.00	5x3-1/4	6-3/4	5
4	1-1/8	25.50	6x4-1/4	7-3/4	9
5	1-1/4	27.50	6x4-1/4	7-3/4	9-1/2
6	1-3/8	41.00	7x4-1/2	8	12-1/2
7	1-1/2	41.00	7x4-1/2	8-1/4	13

Note: Length Bearing does not include packing nut or space for packing.

PACKING NUT AND LOCK NUTS-Figs. 73 & 79 For Stuffing Boxes - Cast Bronze

No.	Shaft Size Inches	Fig. 73 Each	Fig. 79 Each	For Use With Figures
1	5/8	\$ 2.00	\$1.05	320 - 672 No. O-L
2	3/4	2.00	1.05	320 & 672 No. 1-L
3	3/4	2.60	1.05	672 No. 1-H & 1089
4	7/8	2.60	1.05	320 & 1089
5	7/8	2.60	1.05	672 No. 2-H
67	1	2.75	1.25	320,672 No. 3-H, 819, 1088, 1089
7	1-1/8	3.85	1.60	320, 672 No. 4, 819, 1088, 1089
8	1-1/4	3.85	1.70	672 No. 5
9	1-1/4	5.00	2.10	320, 819, 1088, 1089
10	1-3/8	5.30	2,20	320, 672, No. 6, 819, 1089
11	1-1/2	5.30	2.20	672 No. 7
12	1-1/2	6.25	2.55	320, 819, 1089
13	1-3/4	11.25	4.40	320, 819
14	2	12.00	5.25	819

BRASS GREASE CUPS-Fig. 961

No. 1 2 3	Each \$.85 1.10 1.95	Height Closed Inches 1-7/16 1-3/4 2	Outside Diam. Inches 7/8 1-3/16 1-7/16	Pipe Thread Inches 1/8 1/8 1/8	Capacity Ounces 1/4 1/2 2/3
--------------------	--------------------------------	--	---	---	---

Standard Package, 10 Pieces.







PEBKINS MABINE LAMP & DABDWARE CORP.

SELF ALIGNING SHAFT LOGS-Fig. 671 Cast Bronze

		LIG	HTWEIGHT	TYPE		
No.	Each	Size Shaft Inches	Size Base Inches	Length Overall Inches	Degrees of Angle	Wt. Lbs.
0-L 1-L 3-L	\$15.60 15.60 18.20	5/8 3/4 1	8-5/8×2-1/2 9-3/8×2-3/4 9-3/8×2-3/4	15 15 15	12 12 12	3-1/2 3-1/2 3-3/4
		HEA	VYWEIGHT	TYPE		
No.	Each	Size Shaft Inches	Size Base Inches	Length Overall Inches	Degrees of Angle	Weight Pounds
1-H 2-H 3-H	\$22.40 22.40 22.40	3/4 7/8	11-3/8x3-1/2 11-3/8x3-1/2 11-3/8x3-1/2	18 18 18	12 12 12	5-1/4 5-1/4 5-1/4
4 5	45.00 45.00	1-1/8 1-1/4	16-1/2x4-1/4 16-1/2x4-1/4	23-1/2 23-1/2	10 10	10-1/4 10-1/4
6 7	58.00 58.00	1-3/8 1-1/2	19x5 19x5	28 28	10 10	17-3/4 17-3/4

NOTE — Sizes Nos. 0-1-2-3 in both the lightweight and heavyweight types are drilled for screws. Balance of sizes are spotted but not drilled.

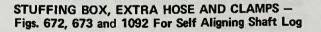
SELF ALIGNING SHAFT LOGS-Fig. 589 Cast Bronze - Allows Installation of Engine Well Aft

Base is drilled for bolts or screws.

No.	Each	For Size Shaft Inches	Size Base Inches	Length Overall Inches	Degrees of Angle	Wt. Lbs.
3	\$22.00	1	11x5	12-1/4	13	6
4	36.00	1-1/8	13x5-1/2	14-1/2	14	10
5	37.00	1-1/4	13x5-1/2	14-1/2	14	10

Stuffing Box only for above, see Fig. 672 heavy pattern such as No. 1-H, 2-H, etc.

+



For Log No.	Size Shaft Inches	Stuffing Box Each	Hose Each	Hose Clamps Per Pair	I.D. Hose Inches	Length Hose inches
0-L	5/8	\$ 6.60	\$1.00	\$1.05	1-1/4	3-1/4
1-L	3/4	6.60	1.00	1.05	1-1/4	3-1/4
3-L	1	7.70	1.15	1.10	1-1/2	3-1/2
1-H	3/4	9.00	1.30	1.10	1-3/4	4
2-H	7/8	9.00	1.30	1.10	1-3/4	4
3-H	1	9.00	1,30	1.10	1-3/4	4 5
4	1-1/8	13.25	3,30	1.20	2-3/8	
5	1-1/4	13.25	3,30	1.20	2-3/8	5
6	1-3/8	21.00	3,30	1.25	2-5/8	5
7	1-1/2	21.00	3,30	1.25	2-5/8	5



Fig. 671



Fig. 589



Fig. 672



Fig. 673



Fig. 1092





98

BRING MARINE LAMP & DARDWARE CORP.



Fig. 1019

Cut Off Here

Fig. 1055





Fig. 504

ADJUSTABLE STRUTS-Fig. 1019

For Rubber Bearing - Cast Bronze

Size Shaft Inches	Width Flange Inches	Length Flange Inches	Length Bearing Inches	Weight Pounds
1	3	5-1/2	4	6-3/4
1-1/8	3	5-1/2	4-1/2	6-3/4
1-1/4	3-1/2	6-1/2	5	12
1-3/8	3-1/2	6-1/2	5-1/2	12

PRICES BELOW DO NOT INCLUDE RUBBER BEARING

Use bearings having the smallest outside diameter listed, except 1 inch size which is bored for 1-1/2 inch O.D. bearing.

Lgth. Drop.		Size Shaf	t Inches	
In.	1	1-1/8	1-1/4	1-3/8
5	\$28.50			
6	29.75	\$29.75	\$41.00	\$42.00
7	32.00	32.00	43.00	44.00
8	33.00	33.00	46.00	48.00
9		36.00	48.00	52.00
10		37.50	49.50	53.00

Specify size of shaft and length of drop, when ordering.

- * -

UNIVERSAL STRUTS-Fig. 1055

Cast Manganese Bronze - For Cutless Rubber Bearings

These struts can be made any length shorter than standard by sliding the shank up through the base to the required length. The necessary angle for the shaft is also obtained in the same way.

Two Everdur Hex Head Bolts are furnished. Extreme drop to center of shaft is 7 inches. Base drilled for 5/16 inch bolts. Dimensions of base 5-3/8 x 3-1/8 inches.

No.	Without Bearing Each	For Diam, Shaft Inches	For Cutless Bearing Code	Length Bearing Inches	Weight Pounds
1 2	\$33.00 33.00	3/4 7/8	Kale Katy	3 3-1/2	6 6 6
3 4	33.00 38.00	1 1-1/8	Kava Kersey	4 4-1/2	7-1/2
5	38.00	1-1/4	Kibble	5	7-1/2

NEW WATER STRAINER-Fig. 504

Cast Bronze Body

Monel Center Post - Stainless Steel Basket

Transparent Lexan Cover

A new shallow design for installation where vertical space is limited or top transparency is preferred. Especially desirable for marine air conditioning installations. Has side mounting bracket and lower side drain plug. This new strainer is easily and quickly serviced.

Each \$45.00	Pipe Size Inches 3/4	Dlameter Body Inches 7-1/2	* Height Inches 3-1/2	Weight Pounds 7-3/4
-----------------	-------------------------------	-------------------------------------	-----------------------------	---------------------------

*Does not include nut or bracket.



erkons marone lamp & Dardware Corp

IMPROVED FUEL FILTER AND SEPARATOR-Fig. 299

Tested and accepted for labeling and listing by the Yacht Safety Bureau, Inc.

Cast Bronze Housing – With "Kwick Klean" Filter – Elements And Corprene Gaskets – For Gasoline – Dieseł Fuel – Lubricating Oil – Air – Water

The filter elements are guaranteed to strain water from gasoline. They have a high flow rate. They can also be replaced in a few minutes by the removal of one nut. This special highly engineered filter element is not ordinary wire mesh but a wound microcarbon ribbon, phenolic resin impregnated. Easily cleaned by reverse flow or back flushing of compressed air.

Size No.	Complete Each	*Spare Elements Each	Length Overali Inches	Diam. Inches	For Pipe Inches	Weight Pounds
1-A	\$23.50	\$1.00	5-1/2	2-3/8	1/4	3-3/4
1-B	23.50	1.00	5-1/2	2-3/8	3/8	3-3/4
1-1/2-A	34.00	1.10	6-1/4	3-1/8	3/8	5-1/2
1-1/2-B	34.00	1.10	6-1/4	3-1/8	1/2	5-1/2

*No. 1 Element is 1-3/4" O.D. x 1-3/4" long. No. 2 Element is 2-1/4" O.D. x 2" long.

FUEL FILTER-Fig. 303 Cast Bronze with Mounting Bracket - Brass Bowl - "Kwick Klean" Filter Element

Klean Filter	Tapped	Length	Width	
Complete Each	For Pipe Inches	Overall	Overall Inches	Weight Pounds
\$15.50	3/8	4	3-1/4	1-1/2

INTAKE WATER STRAINER-Fig. 493-A

Cast Bronze – Stainless Steel Strainer – Transparent Lucite Cylinder

No. 0 00	Pipe Size Inches 3/8 1/2	Complete Each \$22.50 22.50	Size Cylinder Inches 2-1/2x2-3/4 2-1/2x2-3/4	Height Inches 4-1/4 4-1/4	Width Overall Inches 3-1/4 3-1/4	Weight Pounds 1-5/8 1-5/8
-	_					

INTAKE WATER STRAINERS-Fig. 493


Cast Bronze – Stainless Steel Strainer – Transparent Lucite Cylinders – Brass Or Monel Inside Tie Rod

Two Bronze Outside Tie Rods

For installation between hull connection and water pump to the engine. Gaskets are corprene, (neoprene and cork) waterproof and resilient.

		Spare	Spare Cylinder	Spare	With Monel
No.	Complete Each	Cylinders Each	Gaskets Each	Strainers Each	Tie Rod Add Each
1	\$ 33.50	\$ 5.50	\$.35	\$3.00	\$ 2.00
2	42.00	6.85	.45	4.50	4.00
3	44.00	7.15	.45	5.00	4.40
4	47.00	8.25	.45	5.75	4.50
5	72.00	12.00	.75	6.60	8.00
6	88.00	18.00	.75	9.75	11.00
7	118.00	18,00	.75	9.75	11.00

No.	Pipe Size Inches	Size Cylinder Inches	Height Inches	Width Overall Inches	Weight Pounds
1 2 3 4	1/2 3/4 1 1-1/4	3-1/2x4 4-1/2x5 4-1/2x5-1/2 4-1/2x6	5-3/4 7-3/8 8-1/8 8-3/4	4-1/2 5-1/4 5-1/2 5-1/2	3-3/4 5 5-1/2 5-3/4
5 6 7	1-1/2 2 2-1/2	6 x8 6 x12 6 x12	11-1/2 16 16	7-1/4 7-1/2	10-1/2 12-3/4 17




Improvements—Threaded here instead of at top flange. This prevents escape of foreign matter into filtering chamber. A universal mounting bracket is supplied.



Fig. 303



Fig. 493-A



PERKING MARINE LAMP & HARDWARE CORP.



1-1/4 and 1-1/2 Inch Sizes Are Slotted

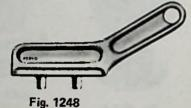


Other Sizes are Not Slotted



Fig. 528





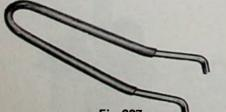
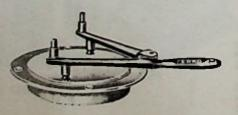


Fig. 827



PIPE DECK PLATES-Fig. 528

Cast Bronze - With Key - I.P.S. Thread

Flange crowned with bevelled edge, no cutout necessary.

Unmarked or marked "GAS", "FUEL", "WATER" or WASTE in flange, all sizes except 3/4 inch.

Marking must be specified otherwise unmarked will be shipped.

Pipe Size Inches	Machine Finish Complete Each	Polished Chromium Plated Complete Each	Keys Only Each	Outside Diam. Plate Inches	Standard Package	Weight Pounds
* 3/4	\$ 4.25	\$ 6.35	\$.28	2-5/8	5	1/2
*1	5.00	7.00	.28	2-7/8	5	5/8
*1-1/4	6.25	8.50	.28	3-5/16	5	7/8
*1-1/2	7.35	9.50	.28	3-5/8	5	1
*2	11.50	14.25	.40	4-1/4	5	1-1/2
2-1/2	15.50	18.00	.60	4-5/8	1	2
3	21.00	23.65	.70	5-3/8	1	2-1/2
~						

-*

Caps only, price is 50% of complete plate. *Supplied with key Fig. 1248.

REGULAR DECK PLATES-Fig. 526 Cast Bronze – With Key

Diam. Opening Inches	Machine Finish Complete Each	Polished Chromium Plated Complete Each	Keys Only Each	Outside Diam. Plate Inches	Standard Package	Weight Pounds
•1-1/2	\$ 5.45	\$ 7.60	\$.28	3-3/16	5	3/4
*2	6.35	8.80	.40	3-5/8	5	3/4
*2-1/2	8.25	11.00	.40	4-1/2	1	1
3	9.45	14.00	.85	4-7/8	1	1.1/2
4	14.60	18.15	.95	5-3/4	1	2
5	21.00	24,75	1.10	7-1/16	1	2-3/4
6	29.00	37.40	2.05	8-1/4	1	5
8	47.30	52.25	2.95	10-1/4	1	7

Caps only, price is 50% of complete plate. *Supplied with key Fig. 1248.

DECK PLATE KEYS-Fig. 1248

Zamak Die Casting - Natural Finish

These more efficient keys are supplied with certain sizes of deck plates as indicated above. They are very strong and provide much greater leverage.

- + -

See Figs. 526 and 528 for Size and Price.

DECK PLATE KEY-Fig. 827

Stainless Steel

Will fit various sizes of deck plates up to 3 inches.

Each	Length Overall Inches	Diameter Metal Inches	Weight Ounces
\$1.20	5-3/4	3/16	1-3/4
tandard Package,	10 Pieces.		

DECK PLATE KEY-Fig. 826

Cast Bronze – Adjustable to all sizes of Deck Plates – Improved Unbreakable Pins – Heavy Duty

Will fit all sizes of deck plates up to 8 inch diameter, making it unnecessary to have separate keys for each plate.

Each	Length Overall Inches	Weight Pounds
\$4.00	8-1/2	1

Standard Package, 5 Pieces.

BEKONS MARINE LAMP & DARDWARE CORP.

GAS TANK CAP-Fig. 1245

With Deck Flange And 15 Inches Of Bead Chain – Zamak Die Castings – Chromium Plated

Each	Threaded for Pipe Inches	Height Overall Inches	Diam. Deck Flange Inches	For Screw No.	Weight Ounces
\$3.00	1-1/2	1-1/8	3-1/8	7	9-1/2

Spare caps only with chain, \$2.20 each.

Standard Package, 5 Pieces.

GAS TANK CAP – Fig. 520 Cast Bronze – Chromium Plated

No.	Each	Threaded for Pipe Inches	Height Overall Inches	Diam. Deck Flange Inches	Screw No.	Weight Ounces
1	\$ 9.25	1-1/2	13/16	3-1/4	8	9-1/2
2	11.75	2	13/16	3-7/8	8	15

Standard Package, 5 Pieces.

GAS TANK FILLER WITH THREADED CAP-Fig. 1251 Zamak Die Casting – Chromium Plated

No.	Each	Inside Diameter Neck Inches	For Hose Inches	Length Neck Inches	Height Overall Inches	Weight Pounds
1	\$5.00	1-3/8	1-1/2	2-7/8	4-1/4	1-1/8
2	5.00	1-5/8	1-7/8	3-1/8	4-1/4	1-1/4

Chain is attached to inside tube.

FUEL TANK FILLER WITH SPLASH GUARD-Fig. 1276 Zamak Die Casting - Chromium Plated

Splash guard directs spilled fuel over the side. Cap is fitted with 15 inches of bead chain which runs through filler pipe.

No.	Each	Inside Diam, Neck Inches	For Hose Inches	Length Neck Inches	Flange Dimensions Inches	Weight Pounds
1	\$6.00	1-3/8	1-1/2	2-7/8	4x4	1-1/4
2	6.00	1-11/16	1-7/8	3-1/8	4x4	1-5/8

Chain is attached to inside tube.

FUEL TANK FILLER-Fig. 1210


Flush Deck Plate Type — With Key — Zamak Die Casting — Chromium Plated

Cap with holes and slot for key, screw driver or large coin. Cap has beaded safety chain.

Each \$4.60	Inside Diameter Neck Inches 1-5/8	For Hose Inches 1-7/8	Length Neck Inches 3-1/8	Diameter Flange Inches 3-1/8	Weight Ounces 15
----------------	---	--------------------------------	-----------------------------------	---------------------------------------	------------------------



Fig. 1245



101

Fig. 520



Fig. 1251





Fig. 1210

BRING MARING LAMP & DARDWARE GOR

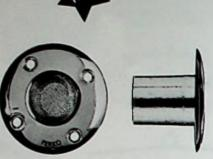


Fig. 505



Fig. 506 Zamak Die Casting Fig. 509 **Cast Bronze**



Fig. 503





Fig. 515



Fig. 1275

NEW GAS TANK VENT-Fig. 505

Cast Bronze

With Brass Wire Mesh Flame Arrester.

Made to meet the requirements of the National Protection Assn. Booklet No. Fire 302 Section No. 323 on vent pipe outlets.

()

The Flame Arrester is 30 x 30 mesh. The 1/2" I.P.T. is off center to create a water baffle.

Plain Each \$3.65	Chromium Plated Each \$4.60	Diameter Flange Inches 2-1/2	O.D. Neck Inches 1-3/16	Length Neck Inches 1-1/2	Weight Ounces 6-1/2
-------------------------	--------------------------------------	---------------------------------------	----------------------------------	-----------------------------------	---------------------------

Standard Package, 5 Pieces.

GAS TANK VENTS-Figs. 506 & 509

Natural or Chromium Plated Finish - With Copper Wire 30 Mesh Screening

+

Natural finish is desirable when fitting is to be painted to match color of hull or transom.

Fig.	Size No.	Natural Finish Each	Chromium Plated Each	Pipe Size Inches	Hose Size Inches	Max. Wood Thickness Inches	Weight Ounces
506		\$1.65	\$1.90	3/8	9/16	1	2
509	1	3.00	3.95	3/8	9/16	1	4
509	2	3.55	4.95	1/2	5/8	7/8	6

*

Standard Package, 10 Pieces.

GAS TANK VENTS-Fig. 503

Cast Bronze - With Flanged Elbow - With Copper Wire 30 Mesh Screening

No.	Plain Each	Chromium Plated Each	Neck Pipe Size Inches	Elbow Pipe Size Inches	Max. Wood Thickness Inches	Weight Ounces
1	\$3.60	\$4.50	3/8	3/8x3/8	1	5-1/2
2	3.60	4.50	3/8	3/8x1/2	1	5-1/2
3	4.30	5.75	1/2	1/2x1/2	7/8	6
C	dand D.					

+

Standard Package, 5 Pieces.

GAS TANK VENTS-Fig. 515

Cast Bronze - With Copper 30 Mesh Screening

No.	Natural Finish Each	Chromium Plated Each	Pipe Size Inches	Max, Wood Thickness Inches	Weight Ounces
1	\$3.00	\$4.10	3/8	7/8	3-3/4
2	3.55	4.95	1/2	7/8	5-1/4
Stand	dard Packad	e. 10 Pieces.			

*

OUTBOARD GAS TANK CLAMPS-Fig. 1275

Zamak Die Casting

Made to fit most gas tanks now in use, by turning the top portion 180 degrees it will fit tanks with the seam folded either vertically or horizontally.

Each	Length	Width	Weight Ounces
\$.80	1-1/2	1	2

Standard Package, 10 Pieces

PERKINS MARINE LAMP & DARDWARE CORP.

EXHAUST FLANGES-Figs. 214 & 738 Cast Bronze

rig. 214 for Pip	8
------------------	---

Size	Plain	Chromium Plated	Inside Diameter	Outside Diameter	Weight
Inches	Each	Each	Inches	Inches	Pounds
1-1/2	\$2.40	\$3.30	1-7/8	3-1/4	1/8
2	2.90	4.05	2-13/32	4	1/3
2-1/2	3,60	4.95	2.29/32	4-1/2	1/2
3	4.55	5.70	3-17/32	5-1/2	3/4
3-1/2	4.75	5.95	4-1/32	6	1
Fig. 73	38 for Tub	bing			
2	\$ 2.90	\$ 4.00	2-1/16	4	1/3
2-1/2	3.60	4.95	2-9/16	4-1/2	1/2
3	4.55	5.70	3-1/16	5	5/8
3-1/2	4.70	5.90	3-9/16	5-1/2	3/4
4	4.70	5.90	4-1/16	6	3/4
5	6.60	7.90	5-1/16	7-1/16	1
6	9.50	11.20	6-1/16	8-1/16	1-3/8
8	10.75	15.50	8-1/16	10-1/16	1-7/8



Fig. 214 for Pipe Fig. 738 for Tubing

EXHAUST FITTING-Fig. 755

With "No Stain" Collar - Cast Bronze - For Hose

A desirable exhaust fitting for small engines. The outside diameter of the neck is for 1-7/8 inch hose which fits over 1-1/2 inch pipe. The collar extends 7/8 inches beyond the transom. This helps to prevent stain from exhaust drip.

Plain Each	Chrome Plated Each	Length Overall Inches	Inside Diameter Inches	Diameter Flange Inches	Weight Pounds
\$5.30	\$7.70	3-1/4	1-9/16	3-1/2	1-1/8
			*		

STAINLESS STEEL "SURE-TITE" MARINE HOSE CLAMPS-Fig. 6400

No Rivets - Welded

HIGH SPEED — Goes on with hose in position . . . safety collar on screw keeps screw driver from slipping. HIGH POWER — Gear-drive principle assure positive, leak-proof seal under all conditions.

Part Number	Each	Size Inc From		Clamp D Inct Min.		Box Quantity	Weight Per 100 in Pounds
4	\$.48	1/4	5/8	3/8	11/16	10	2
10	.58	3/8	5/8	5/8	1-1/16	10	6
12	.58	5/8	3/4	11/16	1-1/4	10	6
16	.58	3/4	1	13/16	1-1/2	10	7
*20	.60	1	1-1/4	13/16	1-3/4	10	7
*28	.60	1-1/4	1-3/4	1-5/16	2-1/4	10	8
*36	.63	1-3/4	2-1/4	1-13/16	2-3/4	10	9
44	.65	2-1/4	2.3/4	2-5/16	3-1/4	10	9
52	.68	3	3-1/4	2-13/16	3-3/4	10	11
56	.68	3-1/4	3-1/2	3-1/16	4	10	11
64	.70	3-1/2	4	3-9/16	4-1/2	10	12

*The most popular stock sizes.

COCKPIT SCUPPER-Fig. 142 Cast Bronze - With Rubber Ball Back Water Check

Expecially needed in sailboats when outlet is below the waterline. With key for removing cap.


Angle of outlet is 45 degrees.

No.	Plain Each	Chromium Plated Each	Diameter Flange Inches	Diameter Grate Inches	For Diam. Hose Inches	Weight Pounds
1	\$ 9.35	\$11.75	3-1/4	1-13/16	1	1-1/4
2	13.50	16.25	3-3/4	2-1/4	1-1/2	2





Fig. 6400 100% ALL 18-8 STAINLESS STEEL BAND. HOUSING AND SCREW.



BERKING MARINE LAMP & DARDWARE GORP.





Fig. 252



Fig. 253





Fig. 244



Fig. 247

ELECTROLYSIS COLLARS-Fig. 252

Streamlined Zinc Die Casting – Precision Made And Balanced – For Shaft – Silicon Bronze Bolts And Nuts

The electrolysis collar is the least expensive way of protecting the most expensive parts of any boat against electrolytic action. It is a precision made collar of pure zinc designed to fit properly on any propeller shaft regardless of the shaft R.P.M. These collars can be easily and almost instantly installed by anyone. They are doweled, so the two halves will always locate themselves. These collars not only protect vital underwater fittings such as propellers, struts, shafts, strut bolts, but stop pitting of all underwater fastenings.

Sizes No. 1 thru 5 have 2 bolts, larger sizes 4 bolts.

No.	Each	Shaft Size Inches	Length Overali Inches	Diam. Overall Inches	Standard Package	Weight Pounds
1	\$1,75	3/4	2	2	10	3/4
2	1.75	7/8	2	2	10	3/4
3	1.85	1	2.1/4	2-1/4	10	1.1/8
4	1.85	1-1/8	2-1/4	2-1/4	10	1-1/8
5	1.85	1-1/4	2-1/4	2-1/4	10	1-1/8
6	2,50	1-3/8	2-3/4	2-1/2	10	1-3/8
7	2,50	1-1/2	2-3/4	2-1/2	10	1-3/8
8	3.30	1-3/4	2.7/8	3-1/4	5	2-1/2
9	3.30	2	2-7/8	3-1/4	5	2-1/2

ELECTROLYSIS COLLARS-Fig. 253

Shaft		Shaft Size	Length Overall	Diam. Overall	Weight
No.	Each	Inches	Inches	Inches	Pounds
9-A	\$6.35	2-1/4	1-3/4	5	4-3/4
10	6.00	2-1/2	1-3/4	5	4
11	5.75	3	1-3/4	5	- 4

ELECTROLYSIS ELIMINATORS-Fig. 407

For Rudders

Smooth Zinc Die Castings - Silicon Bronze Flush Bolts And Nuts

No.	Per Set as Illustrated	Diameter Inches	Thickness Each Half Inches	Length Bolt Inches	Standard Package	Weight Complete Pounds
2 	\$1.90 3.00	2-7/8 3-3/4	5/8 9/16	1-1/2 2	10 5	1 1-3/4
3	4.50	5	5/8	2	5	3
			<u>*</u> -			

ELECTROLYSIS ELIMINATORS-Fig. 244 For Hull

Zinc Die Castings

No. Each Length Inches Width Inches Depth Inches Standard Package Weigh 1 \$.75 3-1/2 1-3/4 5/8 10 6-1/2 2 1.45 5-1/4 2-1/8 1 10 1-1/4	oz.
--	-----

ELECTROLYSIS ELIMINATORS-Fig. 247

For Hull

Zinc Die Castings

Each Length Width Thickness St Inches Inches P \$1.20 4-3/4 2 3/4

Standard Package 10 Weight Ounces 12 PERKINS MARINE LAMP & DARDWARE CORP.

		r Hull		-		10/-1-1-1	
Each	Length Inches	Wid		Thickne		Weight Pounds	17
\$2.65	6-1/4	2-3/	/4	5/8		2-1/4	
Standard	Package, 5	5 Pieces.					
		1.00	*				
ELECTR	OLYSIS E	LIMINAT	ORS-Fi	ig. 254			
For Marin	ne Engines	- Pure Z	inc With	Forged	Bronze	Plug	
		Spare	Plug I.P.S.		nc	Weight	
No.	omplete Each	Zincs Each	Inches		nsions hes	Ounces	
	\$1.85	\$.70	3/8		1-3/4	2	
23	2.10 2.75	.90 1.10	1/2 3/4	5/8x 3/4x		4-1/2 7	E
4	2.90	1.30	3/4		3-1/4	8-1/2	
Standard	Package, S	5 Pieces pe	or size.				
			*	_			
BOAT HO	DOKS-Fig	g. 224					
Ball Point	ts – Galva	nized Mall		on			
Size		For Di Pole		Extre Lengt	th	Weight	
No.	Each	Inch	es	Inch	BS	Ounces	(
4	\$2.65 3.65	1-1/-		8-1/4 9-3/1		12 18	
-		is measu					
flush with	1 surface o	of pole.					
			*				
BOAT HO	DOK HOL	DERS-Fi	g. 492				
18-8 Stain	niess Steel	- Polishe	d				
Will acco	mmodate	poles up	to 1-1/	2 inch i	n diame	ter, and	
hold then	n firmly ir	n place.					
	Length	Width	For	w	acked Per	Weight	0
Per Pair	Inches	Inches					
£1 0C	2 1/2		No		Box	Ounces	\(
\$1.25	3-1/2	1	6		Box Opr.		6
			*	1	_	Ounces	6
HOLDA	LL" SPRI	1 NG CLAM	6 ★ — IPS—Fig	1	_	Ounces	6
"HOLDA 18-8 Stair	LL" SPRI	- Polishe	6 ★ IPS-Fig d	1 . 502	0 pr.	Ounces 1-1/2	S
"HOLDA 18-8 Stair Excellent	LL" SPRI nless Steel for stow	- Polishe	6 ★	1 . 502 boat ho	0 pr.	Ounces 1-1/2	8
"HOLDA 18-8 Stair Excellent	LL" SPRI nless Steel for stow	- Polishe	6 ★ — IPS-Fig d J rods, I ump, etc	1 . 502 boat ho	0 pr.	S, swab,	2
"HOLDA 18-8 Stair Excellent	LL" SPRI nless Steel for stow ashlight, f	– Polishe ing fishing lagstaff, pu djust-	6 ★	1 . 502 boat hou	0 pr.	Ounces 1-1/2 5, Swab, Weight Per	
"HOLDA 18-8 Stain Excellent broom, fl	LL" SPRI nless Steel for stowi ashlight, fi	– Polishe ing fishing lagstaff, pu	6 ★ IPS-Fig d µrods, l µmp, etc Length	1 502 boat ho Width	0 pr. oks, oars	Ounces 1-1/2 5, swab, Weight	
"HOLDA 18-8 Stain Excellent broom, fl No. Per 1 \$1.	LL" SPRI nless Steel for stowi ashlight, fi Pair	– Polishe ing fishing lagstaff, pu djust- bility	6 ★ — IPS-Fig d J rods, I J rods, I J rods, I Length From Wall	1 . 502 boat hous width of Metal Inches 1/2	0 pr. oks, oars For Screw No. 6	S, Swab, Weight Per Pair Ounces 2	
"HOLDA 18-8 Stain Excellent broom, fl No. Per 1 \$1.	LL" SPRI nless Steel for stowi ashlight, fi Pair 1 00 5/8	– Polishe ing fishing lagstaff, pu ajust- bility inches	6 ★ IPS-Fig d I rods, I ump, etc Length From Wall Inches	502 boat house width of Metai Inches	0 pr. oks, oars For Screw No.	S, Swab, Weight Per Pair Ounces	
"HOLDA 18-8 Stain Excellent broom, fl No. Per 1 \$1, 2 1.	LL" SPRI hless Steel for stowi ashlight, fl Pair li 00 5/8 15 1	- Polished ing fishing lagstaff, pu djust- bility hitty hitty to 1-1/4	6 ★	1 . 502 boat hous width of Metal Inches 1/2	0 pr. oks, oars For Screw No. 6	S, Swab, Weight Per Pair Ounces 2	
"HOLDA 18-8 Stain Excellent broom, fl No. Per 1 \$1, 2 1.	LL" SPRI hless Steel for stowi ashlight, fl Pair li 00 5/8 15 1	- Polisher ing fishing lagstaff, pu djust- bility nches to 1-1/4 to 1-3/4	6 ★	1 . 502 boat hous width of Metal Inches 1/2	0 pr. oks, oars For Screw No. 6	S, Swab, Weight Per Pair Ounces 2	
"HOLDA 18-8 Stain Excellent broom, fl 1 \$1,1 2 1. Standard	LL" SPRI nless Steel for stowi ashlight, fi Pair 100 5/8 15 1 Package, 1	- Polisher ing fishing lagstaff, pu djust- bility nches to 1-1/4 to 1-3/4 10 Pair Per	6 ★	1 502 boat hous Wigth of Metai Inches 1/2 5/8	0 pr. oks, oars For Screw No. 6	S, Swab, Weight Per Pair Ounces 2	
"HOLDA 18-8 Stain Excellent broom, fl 1 \$1. 2 1. Standard	LL" SPRI hless Steel for stowi ashlight, fi Pair 10 00 5/8 15 1 Package, 1 LL" SPRI	- Polisher ing fishing lagstaff, pu djust- bility nches to 1-1/4 to 1-3/4 10 Pair Per	6 ★	1 502 boat hous Width Metai Inches 1/2 5/8 ig. 525	0 pr. oks, oars For Screw No. 6 6	Ounces 1-1/2 s, swab, Weight Per Pair Ounces 2 2-1/2	
"HOLDA 18-8 Stain Excellent broom, fl 1 \$1, 2 1. Standard "HOLDA No. 316	LL" SPRI nless Steel for stowi ashlight, fi Pair li 00 5/8 15 1 Package, 1 LL" SPRI Stainless	- Polisher ing fishing lagstaff, pu djust- bility to 1-1/4 to 1-3/4 10 Pair Per NG HOLD Steel -	6 ★	1 502 boat hous Width Metai Inches 1/2 5/8 ig. 525	0 pr. oks, oars For Screw No. 6 6	Ounces 1-1/2 s, swab, Weight Per Pair Ounces 2 2-1/2	
"HOLDA 18-8 Stain Excellent broom, fl 1 \$1, 2 1. Standard "HOLDA No. 316 Spring –	LL" SPRI hless Steel for stowi ashlight, fi Pair 15 15 1 Package, 1 LL" SPRI Stainless Stainless	- Polisher ing fishing lagstaff, pu ajust- bility nches to 1-1/4 to 1-3/4 10 Pair Per NG HOLD Steel - Steel Rivet	6 HPS-Fig d I rods, I ump, etc Length From Wall Inches 1-1/2 2-1/4 Size. ★ ERS-F Non-Ce	1 502 Width Offices 1/2 5/8 ig. 525 orrosive	0 pr. oks, oars Screw No. 6 6 5 Stainles	ounces 1-1/2 5, swab, Weight Per Pair Ounces 2 2-1/2 s Steel	
"HOLDA 18-8 Stain Excellent proom, fl 1 \$1, 2 1. Standard "HOLDA No. 316 Spring — These ar	LL" SPRI hless Steel for stowi ashlight, fi Pair II 00 5/8 15 1 Package, 1 LL" SPRI Stainless Stainless e especia	- Polisher ing fishing lagstaff, pu djust- bility to 1-1/4 to 1-3/4 10 Pair Per NG HOLD Steel - Steel Rivet Ily made	6 HPS-Fig d I rods, I ump, etc Length From Wall Inches 1-1/2 2-1/4 Size. ★ ERS-F Non-Co for magentic states of the states of t	1 502 Width Metal Inches 1/2 5/8 ig. 525 orrosive	0 pr. oks, oars Screw No. 6 6 5 Stainles	ounces 1-1/2 5, swab, Weight Per Pair Ounces 2 2-1/2 s Steel	
"HOLDA 18-8 Stain Excellent proom, fl 1 \$1, 2 1. Standard "HOLDA No. 316 Spring — These ar	LL" SPRI hless Steel for stowi ashlight, fi Pair II 00 5/8 15 1 Package, 1 LL" SPRI Stainless Stainless e especia	- Polisher ing fishing lagstaff, pu ajust- bility nches to 1-1/4 to 1-3/4 10 Pair Per NG HOLD Steel - Steel Rivet	6 HPS-Fig d I rods, I ump, etc Length From Wall Inches 1-1/2 2-1/4 Size. ★ ERS-F Non-Co for magentic states of the states of t	1 502 Width Metal Inches 1/2 5/8 ig. 525 orrosive	0 pr. oks, oars Screw No. 6 6 5 Stainles	ounces 1-1/2 5, swab, Weight Per Pair Ounces 2 2-1/2 s Steel	
"HOLDA 18-8 Stain Excellent proom, fl 1 \$1, 2 1. Standard "HOLDA No. 316 Spring — These ar	LL" SPRI hless Steel for stowi ashlight, fi Pair II 00 5/8 15 1 Package, 1 LL" SPRI Stainless Stainless e especia	- Polisher ing fishing lagstaff, pu djust- bility to 1-1/4 to 1-3/4 10 Pair Per NG HOLD Steel - Steel Rivet Ily made	6 HPS-Fig d I rods, I ump, etc Length From Wall Inches 1-1/2 2-1/4 Size. ★ ERS-F Non-Co for ma ardware Length	1 502 Width Office 1/2 5/8 ig. 525 orrosive arine us store val	0 pr. oks, oars Screw No. 6 6 5 Stainles	ounces 1-1/2 5, swab, Weight Per Pair Ounces 2 2-1/2 s Steel	
"HOLDA 18-8 Stain Excellent Droom, fl 1 \$1, 2 1. Standard "HOLDA No. 316 Spring — These ar confused	LL" SPRI hless Steel for stowi ashlight, fi Pair li 00 5/8 15 1 Package, 1 LL" SPRI Stainless Stainless Stainless e especia with the c	- Polisher ing fishing lagstaff, pu ajust- bility to 1-1/4 to 1-3/4 10 Pair Per NG HOLD Steel - Steel Rivet Ily made ordinary ha	6 HPS-Fig d I rods, I ump, etc Length From Wall Inches 1-1/2 2-1/4 Size. ★ ERS-F Non-Co for ma ardware Err From	1 502 Width Metal Inches 1/2 5/8 ig. 525 orrosive arine us store val	0 pr. oks, oars For Screw No. 6 6 5 Stainles se. Not riety. Weight	ounces 1-1/2 5, swab, Weight Per Pair Ounces 2 2-1/2 s Steel to be	
"HOLDA 18-8 Stain Excellent proom, fl 1 \$1, 2 1. Standard "HOLDA No. 316 Spring — These ar confused	LL" SPRI hless Steel for stowi ashlight, fi Pair II 00 5/8 15 1 Package, 1 LL" SPRI Stainless Stainless Stainless e especia with the construction	- Polisher ing fishing lagstaff, pu djust- bility to 1-1/4 to 1-3/4 10 Pair Per NG HOLD Steel - Steel Rivet lly made prdinary ha	6 ★ IPS_Fig d I rods, I ump, etc Length From Wall Inches 1-1/2 2-1/4 Size. ★ ERS_F Non-Co for ma ardware Length From Wall Inches Length From Wall Inches Length From Wall Inches Length From Wall Inches Length From Wall Inches Length From Wall Inches Length From Wall Inches Length From Wall Inches Length From Wall Inches Length From Wall Inches Length From Wall Inches Length From Wall Inches Length From Wall Inches Length From Mall Inches Length From Mall Inches Length From Mall Inches Length From Mall Inches Inches From Mall Inches Inches From Mall Inches In	1 . 502 Width of Metal Inches 1/2 5/8 ig. 525 orrosive arine us store val noth om all ches	0 pr. oks, oars For Screw No. 6 6 6 Stainles se. Not riety.	ounces 1-1/2 5, swab, Weight Per Pair Ounces 2 2-1/2 s Steel to be	
"HOLDA 18-8 Stain Excellent broom, fl 1 \$1, 2 1. Standard "HOLDA No. 316 Spring – These ar confused Eav \$1.	LL" SPRI hless Steel for stowi ashlight, fi Pair 11 00 5/8 15 1 Package, 1 LL" SPRI Stainless Stainless Stainless stainless ch the o	- Polisher ing fishing lagstaff, pu ajust- bility to 1-1/4 to 1-3/4 10 Pair Per NG HOLD Steel - Steel Rivet Ily made ordinary ha Spread Inches p to 1-1/4	6 ★ IPS_Fig d I rods, I ump, etc Length From Wall Inches 1-1/2 2-1/4 Size. ★ ERS_F Non-Co for ma ardware Length From Wall Inches Length From Wall Inches Length From Wall Inches Length From Wall Inches Length From Wall Inches Length From Wall Inches Length From Wall Inches Length From Wall Inches Length From Wall Inches Length From Wall Inches Length From Wall Inches Length From Wall Inches Length From Wall Inches Length From Mall Inches Length From Mall Inches Length From Mall Inches Length From Mall Inches Inches From Mall Inches Inches From Mall Inches In	1 502 Width Metal Inches 1/2 5/8 ig. 525 orrosive arine us store val	0 pr. oks, oars Screw No. 6 6 5 Stainles se. Not riety. Weight Ounces	ounces 1-1/2 5, swab, Weight Per Pair Ounces 2 2-1/2 s Steel to be	
"HOLDA 18-8 Stain Excellent broom, fl 1 \$1, 2 1. Standard "HOLDA No. 316 Spring — These ar confused Eav \$1.	LL" SPRI hless Steel for stowi ashlight, fi Pair II 00 5/8 15 1 Package, 1 LL" SPRI Stainless Stainless Stainless e especia with the construction	- Polisher ing fishing lagstaff, pu ajust- bility to 1-1/4 to 1-3/4 10 Pair Per NG HOLD Steel - Steel Rivet Ily made ordinary ha Spread Inches p to 1-1/4	6 ★ IPS_Fig d I rods, I ump, etc Length From Wall Inches 1-1/2 2-1/4 Size. ★ ERS_F Non-Co for ma ardware Length From Wall Inches Length From Wall Inches Length From Wall Inches Length From Wall Inches Length From Wall Inches Length From Wall Inches Length From Wall Inches Length From Wall Inches Length From Wall Inches Length From Wall Inches Length From Wall Inches Length From Wall Inches Length From Wall Inches Length From Mall Inches Length From Mall Inches Length From Mall Inches Length From Mall Inches Inches From Mall Inches Inches From Mall Inches In	1 . 502 Width of Metal Inches 1/2 5/8 ig. 525 orrosive arine us store val noth om all ches	0 pr. oks, oars Screw No. 6 6 5 Stainles se. Not riety. Weight Ounces	ounces 1-1/2 5, swab, Weight Per Pair Ounces 2 2-1/2 s Steel to be	
"HOLDA 18-8 Stain Excellent broom, fl 1 \$1, 2 1. Standard "HOLDA No. 316 Spring – These ar confused Eau \$1. Standard	LL" SPRI hless Steel for stowi ashlight, fi Pair 11 00 5/8 15 1 Package, 1 LL" SPRI Stainless Stainless Stainless Stainless ch 15 u Package, 1	- Polisher ing fishing lagstaff, pu djust- bility inches to 1-1/4 to 1-3/4 10 Pair Per NG HOLD Steel - Steel Rivet Ily made prdinary ha Spread inches pp to 1-1/4 10 Pieces.	6 ★ IPS-Fig d Irods, I ump, etc Length From Wall Inches 1-1/2 2-1/4 Size. ★ ERS-F Non-Co for ma ardware Length From Non-Co to ma to ma t	1 . 502 Width of Metal Inches 1/2 5/8 ig. 525 orrosive arine us store val noth om all ches	0 pr. oks, oars Screw No. 6 6 5 Stainles se. Not riety. Weight Ounces	ounces 1-1/2 5, swab, Weight Per Pair Ounces 2 2-1/2 s Steel to be	
"HOLDA 18-8 Stain Excellent broom, fl 1 \$1, 2 1. Standard "HOLDA No. 316 Spring – These ar confused \$1. Standard RING BU	LL" SPRI hless Steel for stow ashlight, fi Pair II 00 5/8 15 1 Package, 1 LL" SPRI Stainless Stainless Stainless ch 15 U Package, 1 Package, 1 Package, 1 Package, 1	- Polisher ing fishing lagstaff, pu ajust- bility to 1-1/4 to 1-3/4 10 Pair Per NG HOLD Steel - Steel Rivet Ily made ordinary ha Spread Inches p to 1-1/4	6 ★ IPS-Fig d Irods, I ump, etc Length From Wall Inches 1-1/2 2-1/4 Size. ★ ERS-F Non-Co for ma ardware Length From Non-Co to ma to ma t	1 . 502 Width of Metal Inches 1/2 5/8 ig. 525 orrosive arine us store val noth om all ches	0 pr. oks, oars Screw No. 6 6 5 Stainles se. Not riety. Weight Ounces	ounces 1-1/2 5, swab, Weight Per Pair Ounces 2 2-1/2 s Steel to be	
"HOLDA 18-8 Stain Excellent broom, fl 1 \$1, 2 1. Standard "HOLDA No. 316 Spring – These ar confused Eau \$1. Standard RING BU Cast Bron	LL" SPRI hless Steel for stow ashlight, fi Pair II 00 5/8 15 1 Package, 1 LL" SPRI Stainless Stainless Stainless ch 15 U Package, 1 Package, 1 Package, 1 Package, 1	- Polisher ing fishing lagstaff, pu djust- bility inches to 1-1/4 to 1-3/4 10 Pair Per NG HOLD Steel - Steel Rivet Ily made prdinary ha Spread Inches up to 1-1/4 10 Pieces.	6 ★ IPS_Fig d I rods, I ump, etc Length From Wall Inches 1-1/2 2-1/4 Size. ★ ERS_F Non-Co for ma ardware Length From Non-Co for ma ardware Length From Non-Co Ardware Length From Non-Co Ardware Length From Non-Co Ardware Length From Non-Co Ardware Length From Non-Co Ardware Length From Non-Co Ardware Ardware Non-Co Ardware Non-Co Ardware Non-Co Ardware Non-Co Ardware Non-Co Ardware Non-Co Ardware Non-Co Ardware Non-Co Ardware Non-Co Ardware Non-Co Ardware Non-Co Ardware Non-Co Ardware Non-Co Ardware Non-Co Ardware Ardware Non-Co Ardware Ardware Non-Co Ardware	1 502 Width Metal Inches 1/2 5/8 ig. 525 orrosive arine us store val noth om arine us store val noth om arine us	0 pr. oks, oars Screw No. 6 6 8 Stainles se. Not riety. Weight Ounces 1	ounces 1-1/2 5, swab, Weight Per Pair Ounces 2 2-1/2 s Steel to be	
"HOLDA 18-8 Stain Excellent broom, fl 1 \$1,1 2 1. Standard "HOLDA No. 316 Spring – These ar confused Eau \$1. Standard RING BU Cast Bron Plain	LL" SPRI hless Steel for stow ashlight, fi Pair II 00 5/8 15 1 Package, 1 LL" SPRI Stainless Stainless Stainless Stainless ch 15 U Package, 1 DY HOLI IZE Chromium	- Polisher ing fishing lagstaff, pu ajust- bility to 1-1/4 to 1-3/4 10 Pair Per NG HOLD Steel - Steel Rivet Ily made prdinary ha Spread inches up to 1-1/4 to Pieces. DERS-Fig	6 ★ IPS_Fig d Irods, I ump, etc Length From Wall Inches 1-1/2 2-1/4 Size. ★ ERS_F Non-Cd for ma ardware Length From Non-Cd Tor Non-Cd Tor Non-Cd Tor Tor Non-Cd Tor Non-Cd Tor Tor Tor Tor Tor Tor Tor Tor	1 . 502 Width of Metal Inches 1/2 5/8 ig. 525 orrosive arine us store val noth om all ches	0 pr. oks, oars For Screw No. 6 6 Stainles se. Not riety. Weight Ounces 1	ounices 1-1/2 5, swab, Weight Per Pair Ounces 2 2-1/2 s Steel to be	
"HOLDA 18-8 Stain Excellent broom, fl 1 \$1, 2 1. Standard "HOLDA No. 316 Spring — These ar confused Eau \$1. Standard RING BU Cast Bron	LL" SPRI hless Steel for stowi ashlight, fi Pair 1 100 5/8 15 1 Package, 1 LL" SPRI Stainless Stainless Stainless Stainless e especia with the of the of Package, 1 Package, 1 Packa	- Polisher ing fishing lagstaff, pu ajust- bility to 1-1/4 to 1-3/4 10 Pair Per NG HOLD Steel - Steel Rivet Ily made prdinary ha spread Inches up to 1-1/4 10 Pieces. DERS-Fig Widt	6 ★ IPS_Fig d Irods, I ump, etc Length From Wall Inches 1-1/2 2-1/4 Size. ★ ERS_F Non-Cd for ma ardware Lei for ma ardware Lei ting es	1 . 502 boat hou Width Metal Inches 1/2 5/8 ig. 525 orrosive arine us store van ngth org 3/8 	0 pr. oks, oars Screw No. 6 6 8 Stainles se. Not riety. Weight Ounces 1	ounces 1-1/2 5, swab, Weight Per Pair Ounces 2 2-1/2 s Steel to be	G G G G G G G G G G G G G G G G G G G

2 0 Fig. 345

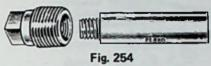




Fig. 224



Fig. 502












Fig. 850 - Bronze Fig. 566 - Zamak



Fig. 851 — Bronze Fig. 1250 — Zamak



Fig. 765 — Bronze Fig. 1200 — Zamak



Fig. 1204 - Zamak

STREAMLINE CLEATS

Cast Bronze - Chromium Plated - Fig. 850

Length Inches	Each	Size Base Inches	For Diam. Rope Inches	For Screw No.	Packed Per Box	Weight Ounces
3	\$3.30	2-5/8x1-5/16	3/8	8	10	3-1/2
4-1/2	4.30	4-1/4×1-3/4	5/8	10	10	9
Zamak	Die Cas	tinas – Chrom	ium Pla	ted - F	ig. 566	

Length Inches	Each	Size Base Inches	For Diam. Rope Inches	For Screw No.	Packed Per Box	Weight Ounces
2	\$.70	2-3/16x1-1/8	5/16	6	10	1-1/2
3	.95	3-1/8 x1-1/2	3/8	8	10	4-1/2
4-1/2	1.50	4-7/16x1-7/8	1/2	10	10	8-1/2
6	2,30	5-1/2 x2	3/4	12	5	13-1/2
7-1/2	5.50	4-3/8 x2-3/4	1	12	5	26

MODERN DESIGN CLEATS

Cast Bronze - Chromium Plated - Fig. 851

Length Inches	Each	Size Base Inches	For Diam. Rope Inches	For Screw No.	Packed Per Box	Weight Ounces
3	\$3.30	1-7/16x1-3/16	3/8	8	10	2
4-1/2	4.30	1-3/4 x1-1/2	5/8	8	10	5

Zamak Die Castings - Chromium Plated - Fig. 1250

Length Inches	Each	Size Base Inches	For Diam. Rope Inches	For Screw No.	Packed Per Box	Weight Ounces
3	\$1.05	1-1/2x1-1/4	3/8	8	10	2
4-1/2	1.55	1-7/8x1-1/2	1/2	8	10	5.1/2
6	2.50	2-1/4x2-1/8	3/4	10	5	10-1/2

STURDY CLEATS

Cast Bronze - Chromium Plated - Fig. 765

No.	Length Inches	Each	Size Base Inches	For Rope Inches	For Screw No.	Weight Ounces
3	5	\$4.75	1-7/16x1	5/8	10	5
	_					
4	6-1/2	5.75	1-3/4 x1-3/16	3/4	10	13-1/4
Zam	nak Die	Casting	s — Chromium	Plated -	Fig. 1200	
Zam		Casting			-	Weight
	Length		Size Base	For Rope	For	Weight
Zam		Casting Each			-	Weight Ounces
	Length		Size Base	For Rope	For	

- * -

2	3-1/2	1.10	1-3/16x11/16	1/2	8
3	5	1.65	1-7/16x1	5/8	10
4	6-1/2	2.40	1-3/4 x1-3/16	3/4	10

Standard Package, 10 Pieces.

STURDY CLEATS WITH STUDS

With Nuts and Washers

Cast	Bronze -	Chromiu	m Plated - Fig.	766	
No.	Length Inches	Each	Size Base Inches	For Rope	Weight Ounces
3	5	\$5.50	1-7/16x1	5/8	6-1/2
4	6-1/2	6.50	1-3/4 •x1-3/16	3/4	9-3/4

 3
 5
 \$5.50
 1-7/16x1
 5/8

 4
 6-1/2
 6.50
 1-3/4 + x1-3/16
 3/4

 Standard Package, 5
 Pieces Per Size.
 5
 1
 1

otandard Fackage, o Fleces Per Size.

Zam	ak Die Cas	tings —	Chromium Plated	1 - Fig. 12	04
No.	Length Inches	Each	Size Base Inches	For Rope Inches	Weight Ounces
2	3-1/2	\$1.60	1-3/16x11/16	1/2	3-1/4
3	5	2.00	1-7/16x1	5/8	7-1/2
4	6-1/2	2.90	1-3/4 x1-3/16	3/4	11-1/2
			eces Per Size. 2/24 x 1-1/4.		

Nos. 3 and 4 are 1/4-20 x 1-1/4.



4-3/4

6

PERKINS MARINE LAMP & DARDWARE CORP.

SOLID BASE BOAT CLEATS-Fig. 544-A Cast Bronze

Length Inches	Polished Bronze Each	Chromium Plated Each	For Screw No.	Standard Package	Weight Ounces
3	\$2.30	\$2.45	8	10	2-1/2
4	2.75	3.00	10	10	4
5	3.95	4.35	1/4"	10	5-1/2
6	4.75	5.00	1/4"	10	8

 \star

OPEN BASE BOAT CLEATS-Fig. 544 Galvanized Iron Or Cast Bronze

Length Inches	Cast fron Each	Polished Bronze Each	Chromium Plated Each	Galv. Weight Pounds
3-1/2	\$.46			3/16
4	.53	See	Figure	1/4
5	.72	54	14 A	3/8
6	1.00			1/2
8	1.80	\$ 7.25	\$ 7.60	1-1/4
10	3.00	12.00	11.50	2-1/4
12	4.50	18.00	19.00	3-3/4
14	6.60			6-1/4

- ★

CAST ALUMINUM CLEATS-Fig. 545 Plain Finish

Length Inches	Each	Size Base Inches	For Screw No.	Weight Ounces
3	\$.54	1-1/2x5/8	8	1-1/2
4	.63	1-5/8x3/4	10	2
5	.75	2 x7/8	1/4"	3
6	1.05	2-1/4x7/8	1/4"	4
*8	1.35	2-5/8x1-1/8	1/4"	5
•10	2.40	3-5/8x1-1/4	5/16"	9
*12	3,00	4 x1-1/2	5/16"	14

+

*These sizes are open base type. Balance of sizes are solid base type.

YACHT CLEATS

Cast Bronze - Fig. 572

Length	Polished Bronze Each	Chromium Plated Each	For Screw No.	Standard Package	Weight Pounds
4-1/2	\$ 4.75	\$ 5.25	10	10	1/2
5-1/2	5.15	5.75	10	5	5/8
6-1/2	6.50	7.00	12	5	3/4
*8	7.50	8.50	1/4"	5	1-1/4
*10	12.50	13.80	5/16"	_	2
•12	18.50	20.00	5/16"		3
Zamak	Die Casting	s — Chromiu	um Plated	- Fig. 1188	B
Length	Each	Width Base Inches	For Screw No.	Standard Package	Weight Ounces
4	\$2.15	1-5/8	10	10	3-1/2
6	2.60	1-3/4	10	10	7-1/2

*These Sizes Are Hollow, Balance Of Sizes Are Solid.

CAST ALUMINUM SHIP'S CLEATS-Fig. 530 Plain Finish

Length Inches	Each	Size of Base Inches	Holes for Diam. Bolts Inches	Weight Each Pounds
8	\$ 3.85	4 x2-1/4	1/2	1-1/8
10	5.15	4-1/2x3	1/2	1-3/4
12	7.85	6-1/2x2-7/8	5/8	3-1/2
15	11.75	7 x3-1/4	3/4	4-7/8

-*-





Fig. 544







EBKINS MABINE LAMP & HABDWABE COBF





Fig. 1257



Fig. 852 Bronze Fig. 1253 Zamak



Fig. 1223



Fig. 767 Bronze Fig. 1292 Zamak



Fig. 546



Fia. 119



MODERN DESIGN BOW CHOCKS WITH STUDS-Fig. 1257

Zamak Die Castings - Chromium Plated

NEW

Studs are	12/24 x	1-5/8"	long –	with	nuts and	washers
-----------	---------	--------	--------	------	----------	---------

Per Pair \$2.50	Length Overall Inches 4	Width Inches 15/16	For Diam. Rope Inches 1/2	For Screw No. 8	Weight Per Pair Ounces 9
Standar	d Packane	10 Pairs			

ckage, io

MODERN DESIGN BOW CHOCKS Chromium Plated

For 1/2 inch diameter rope.

Fig.	Per Pair	Length Overall Inches	Width Inches	For Screw No.	Weight Per Pair Ounces
852	\$8.75	4	15/16	8	10
1253	2.00	4	15/16	10	7

- 🛨

Standard Package, 10 Pairs.

SKENE BOW CHOCKS-Fig. 1223

Zamak Die Casting - Chromium Plated

Per Pair	Length Overali Inches	Width Inches	For Diam. Rope Inches	For Screw No,	Weight Per Pair Ounces
\$1.50 Standard	3-1/2 Package,	7/8	1/2	8	4

"STURDY" CHOCKS

Chromium Plated

For 1/2 inch diameter rope.

Fig.	Per Pair	Length Overall Inches	Width	For Screw No.	Weight Per Pair Ounces
767	\$9.00	4-1/2	1	10	11
1292	2.40	4-1/2		10	8

Standard Package, 10 Pairs.

BOW C Cast Bi	onze				
Lgth.	Polished Bronze Per Pair	Chrome Plated Per Pair	Width	For Diam. Rope Inches	For Screw No.
3	\$ 3.85	\$ 4.35	5/8	1/2	8
4	4.95	5.40	3/4	5/8	10
5	9.35	10.00	7/8	7/8	10
6	13.00	13.70	1	1	14
8	17.00	18.00	1-1/4	1-1/8	14

Wt. Per Pair Lbs. 1/4 1/2

1-1/2

з

Standard Package, 5 Pairs.

* STRAIGHT STERN CHOCKS-Fig. 119 **Cast Bronze**

Length Inches	Polished Bronze Each	Chrome Plated Each	Width Inches	For Diam. Rope Inches	For Screw No.	Wt. Each Lbs.
4	\$ 4.20	\$ 4.50	7/8	3/4	8	1/4
5	5.60	5.90	1	7/8	10	1/2
6	6.40	6.70	1-1/8	1	12	3/4
8	10.60	11.50	1-5/8	1-1/8	14	1-1/2

Standard Package, 4, 5 & 6 inches. 5 Pieces.

Corns marine lamp & Dardware Corp

STREAMLINE CHOCKS-Fig. 1240

For Bow Or Stern - Zamak Die Castings - Chromium Plated

The bow line can pass through these chocks at the usual angle without wear as the vertical part of each jaw is rounded for that purpose.

Per Pair \$2.20	Length Inches 4	Extreme Width Inches 1	For Diameter Rope Inches 1/2	For Screw No. 10	Weight Per Pair Ounces 3-1/2
Standa	d Package	10 Pairs.			

Standard Package, 10 Pairs.

SKENE BOW CHOCKS-Fig. 160 Cast Bronze - Chromium Plated

Size No.	Per Pair	Length Inches	Width Inches	For Diam. Rope Inches	Weight Per Pair Pounds
1	\$10.00	4-1/2	3/4	5/8	3/4
2	14,75	5-1/8	1-1/8	3/4	1-1/2
3	27.50	7-1/4	1-3/8	7/8	4

×

SKENE STERN CHOCKS-Fig. 161 Cast Bronze - Chromium Plated

Each	Length Inches	Width	For Diam. Rope Inches	Weight Each Pounds
\$ 5.25	4	7/8	5/8	1/2
9.75	5-3/4	1-1/4	3/4	1
13.75	7	1-5/8	7/8	2
	\$ 5.25 9.75	Each Inches \$ 5.25 4 9.75 5-3/4	Each Inches Inches \$ 5,25 4 7/8 9,75 5-3/4 1-1/4	Length Width Rope Each Inches Inches Inches \$ 5.25 4 7/8 5/8 9.75 5-3/4 1-1/4 3/4

HAWSE HOLE PLATE—Fig. 752 Cast Bronze

Generally used in the covering board or gunwale deck for passing a dock line to a cleat under the deck.

Plain Bronze Each \$7.00	Chromium Plated Each \$10.00	Dimensions Overall Inches 4-1/4x6-1/4	Dimensions Inside Inches 2-1/16x4	Length Spigot Inches 1-1/16	Weight Pounds 1-1/4

- * -

COMBINATION BITT AND ROPE DECK PIPES-Fig. 431 Cast Bronze - With Stainless Steel Cross Pin

No.	Chromium Plated Each	Size Base Inches	Height Inches	For Diam. Rope Inches	Weight Pounds
2	\$17.00	4-1/4×4-1/4	3-1/2	3/4	1-3/4
2-1/2	26.25	5 x5	4-3/4	1	3-1/4
3	31.00	6 x6	5	1	4
4	66.00	7 x7	6-1/2	1-1/4	12

. 🗶

No. 2 Drilled for 1/4 inch bolt. No. 2-1/2 Drilled for 3/8 inch bolt.

No. 3 Drilled for 5/16 inch bolt.

No. 4 Drilled for 1/2 inch bolt.

MOORING BITTS-Fig. 608 Cast Bronze - With Stainless Steel Cross Pin

	No.	Chromium Plated Each	Size Base Inches	Height Inches	For Screw No.	Weight Pounds
NEW	1	\$ 9.35	3 x3	2-1/2	10	7/8
	2	15.85	4-1/4x4-1/4	3-1/2	1/4"	1-7/8
	→ 2-1/2	25.00	5 x5	4-3/4	3/8	3-1/2
	3	29.70	6 x6	5	5/16"	4-1/2
	4	64.00	7 x7	6-1/2	1/2"	12

Fig. 1240



Fig. 160





Fig. 752



Fig. 431





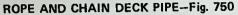
Fig. 750



Fig. 742 - Bronze Fig. 757 - Zamak



Fig. 741



For Lightweight Anchors Using Chain - Cast Bronze -**Chromium Plated**

When lightweight anchors are used a short length of chain is generally shackled to the rope line.

This deck pipe will accommodate 3/4 inch line on a thimble, the shackle and 1/4 inch chain. It has a hook for hanging the chain, the weight of which holds the cover down.

Each	Dimensions of Flange Inches	Dimensions Inside Inches	Height Inches	Weight Pounds
\$16.75	5-1/4x4	3-3/4×2-1/2	1-3/8	2
Spare Cove	er With Hook	and Chain, \$9.75.		

ROPE DECK PIPE-Figs. 742 and 757

With Hinged Cover - Chromium Plated - Zamak Die Casting or Cast Bronze

÷

Fig. 742	Fig. 757	For Diam.	Inside	Diameter	Bronze	Zamak
Bronze	Zamak	Rope	Diameter	Flange	Weight	Weight
Each	Each	Inches	Inches	Inches	Pounds	Pounds
\$8.25	\$3.40	1	1-3/4	3-3/8	3/4	1/2

ROPE	DECK	PIPES-	-Fia. 74	41

Cast	Bronze	-	Chromium	Plated
			Ear Diam	Incide

No.	Each	For Diam. Rope Inches	Inside Diam. Inches	Diam. Flange Inches	For Screw No.	Weight Pounds
0	\$ 8.50	5/8	1-1/4	3	8	3/4
1	13.75	3/4 & 1	1-5/8	4-1/4	8	1-5/8
Spare	caps with	Chain, half	of above	prices.		

FENDER HOOKS-Fig. 1246	
------------------------	--

Zamak Die	: Casting - Chr	omium Plated		
Each	For Rope Diameter Inches	Size Plate Inches	For Screw No.	Weight Ounces
\$.60	3/8	1-3/4×1-1/4	6	1-1/4
Standard F	ackage, 20 Pie	CBS		

FENDER LOCK-Fig. 1299

Zamak Die Casting - Chromium Plated

Attach and detach fenders instantly, eye is permanently fastened to fender line, it quickly engages the deck flange and stays there until its job is done.

Each	Diameter Flange Inches	I.D. Eye Inches	Weight Ounces
\$1.05	1-1/2	3/8	1
Standard Package,	10 Pieces.		

TABLE BRACKETS-Fig. 148

18-8 Stainless Steel - Satin Finish

For removable tables in cabin or cockpit.

A pair of angle brackets attached to table and several pairs of wall plates mounted in cabin and cockpit allows placing of table as desired.

Angle bracket cannot jump out of wall plate when table leg is firmly placed on deck.

Per Set \$5.50	Angle Brackets Only Per Pair \$2.75	Wall Plates Only Per Pair \$2.75	Dimensions Angle Bracket Inches 2-3/4x1-11/16	Dimensions Wall Plate Inches 3-3/8x2	Weight Bracket Ounces 3	Weight Wall Plate Ounces 3
Standa	rd Backs	E Cat	-			

A set consists of 2 brackets and 2 plates.



Fig. 1246





Fig. 148

eekins marine lamp & hardware corp

LADDER HOOKS-Fig. 717 For Folding Boarding Ladders - Cast Bronze

A Inches 6-1/8	B Inches 4	C Inches 2-1/2	D Inches 7/8	Length Curved Arm Inches 7	Size Plate Inches 2-1/2x3-1/4	Weight Per Set Pounds 2-1/2		
	Comple	te		Plates Only				
Polished Bronze Per Set		Chromit Plated Per Se	1	Polish Bron Per P	ze	hromium Plated Per Pair		
\$23.00		\$26.0	0	\$7.2	:5	\$8.50		

LADDER LOCKS-Fig. 669

For Companionway or Upper Berth – Pressure Cast Silicon Bronze

Height Inches	Length Socket Inches	Length Bracket Inches	Weight Per Set Ounces
1-1/4	1	1-3/4	12
Cor	nplete	Spare So	ckets Only
Plain Bronze Per Set	Chromium Plated Per Set	Plain Bronze Per Pair	Chromium Plated Per Pair
\$3.85	\$7.70	\$2.20	\$3.50

A set consists of four pieces illustrated. Standard Package, 5 Sets.

FOLDING STEP-Fig. 344 Cast Bronze - Stainless Steel Spring

For mounting on hull or transom, folds up out of way when not in use. Spring holds step in position.

Plain Bronze Each \$5.50	Chromium Plated Each \$11.50	Size Step Inches 4x2	Size Base Inches 4-1/4x1-3/4	Extends Folded Inches 7/8	Weight Pounds 1-1/8			
Standard Backage & Bisses								

Standard Package, 5 Pieces.

BOARDING STEP-Fig. 351

Cast Bronze

Designed for mounting on transom, permitting easy access to or from the water or for mounting on bulkhead for climbing to the flying bridge.

All high spots are polished.

Plain Bronze Each \$6.90	Chromium Plated Each \$9,25	Dimensions Of Step Inches 6x4-1/4	Dimensions Mounting Bracket Inches 6x2	Weight Pounds 1-5/8
00.00	49.20	0.4-114	UNZ	1-5/0

BOARDING STEP-Fig. 501

Cast Bronze

Designed for mounting on transom, permitting easy access to or from the water or for mounting on bulkhead for climbing to the flying bridge.


All high spots are polished.

Plain Bronze Each \$11.30	Chromium Plated Each \$14.80	Dimensions Of Step Inches 11x4-1/2	Dimensions Mounting Bracket Inches 11x2	Weight Pounds 2-7/8
------------------------------------	--	---	---	---------------------------





Fig. 669




FOLDED OPEN

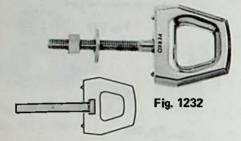



Fig. 351



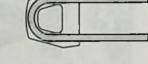
erkons marone lamp & Dardware Corf

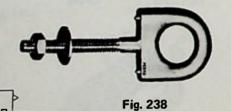


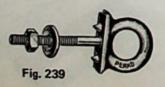












BOW EYES—Fig. 237 18-8 Stainless Steel — Polished

No.	Each	Length Shank inches	Diameter Metal Inches	Length Thread Inches	Inside Eye Inches	Weight Ounces
1	\$2.75	3	5/16	2-1/16	1	4
2	3.50	6	5/16	3-5/8	1	5-1/2
3	3.85	3	3/8	2-1/8	1-1/8	5
4	7.25	3	1/2	2.1/2	1-1/2	12
Stan	dard Pac	kage, Nos.	1. 2. 3.	10 Pieces.	No. 4.	5 Pieces.

1

BOW EYES-Fig. 1232

Die Cast Zamak Eye - Chromium Plated - Forged Steel Shank, Nut and Washer

Eye is die cast around the square head of shank as illustrated. Cannot pull out. Very strong.

No.	Each	Length Shank Inches	Length Thread Inches	Diameter Shank Inches	Eye Inside Inches	Weight Ounces
1	\$1.90	3	2-1/2	3/8	1	10
3	2.00	3	2-1/2	1/2		10-1/2

Standard Package, 10 Pieces Per Size.

BOW EYES-Fig. 1235

Die Cast Zamak Eye – Chromium Plated – Forged Steel Shanks, Nut and Washer – Shanks Are One Continuous "U" Bolt Cast Inside Eye

-*-

No 1	Each \$2.10	Length Shank Inches 3	Length Thread Inches 2-3/4	Diameter Shank Inches 5/16	Inside Eye Inches 1	Weight Ounces 11
No stra	te illustra ength.	ation of	"U" b	olt which	provides	greater

Standard Package, 10 Pieces.

BOW EYES-Fig. 238

Cast Bronze - Steel Shank

Bronze eye is cast around the square head of shank as illustrated. Strength has been greatly improved.

Nickel Plated Bronze Each \$3.25	Chromium Plated Each \$4.65	I.D. Eye Inches 1-1/4	Length Shank Inches 3	Diameter Shank Inches 3/8	Length Thread Inches 2-1/2	Weight Ounces 11
Standar	d Package,	10 Piece	s.			

*

BOW EYES-Fig. 239

Drop Forged Bronze - Extra Strong Shank

No.	Dull Bronze Each	Chromium Plated Each	I.D. Eye Inches	Lgth. Shank Inches	Diam. Shank Inches	Weight Ounces
1 2	1 \$3.10 \$3.80		1 1	3-1/8 6	3/8 3/8	5-1/2 7

Standard Package, 10 Pieces.

EEKING MARINE LAMP & DARDWARE CORP.

TRANSOM EYES-Fig. 236

18-8 Stainless Steel - Polished

For use as towing or lashing eye, has heavy gauge stainless steel finishing plate, stainless steel nuts and washers.

No.	Each	Diameter Metal Inches	Length Shank Inches	Inside Eye Inches	Dimensions Plate Inches	Weight Ounces
1	\$3.00	5/16	3	1	3x1-3/4	6
3	3.85	3/8	3	1-1/8	3x1-3/4	10
4	7.70	1/2	3-1/2	1-1/2	4x1-3/4	14-1/2
Stan	dard Pa	ckage, No	. 1 –	10 Pieces,	Balance 5	Pieces.

PAD OR LASHING EYES-Fig. 423 CAST MANGANESE BRONZE

No.	Burnished Each	Polished Chrome Each	Size Plate Inches	Size Eye Inches	Size Bolt Inches	Weight Ounces	
1	\$2,50	\$4.65	4x2-1/2	1	1/4	8	
2	4.00	6.50	5x3-1/8	1-1/2x1	5/16	14-1/2	
Stan	dard Packag	e, 5 Piece	s.				

NEW

HEAVY DUTY LIFTING EYES-Figs. 429 & 430

Cast Manganese Bronze - Chromium Plated

A good strong eye made to do the job and designed to conform in styling with other fittings on the modern boat. Production samples were laboratory tensile tested and broken at over 8500 lbs.

Fig.	Each	For Rod Inches	I.D. Eye Inches	O.D. Eye Inches	Weight Ounces
429	\$ 9.75	5/8	1-1/2	2-1/4	19
430	11.00	5/8	1-1/2	2-1/4	17

IMPROVED HEAVY DUTY ANGULAR KEEL PLATES-Fig. 447

Cast Manganese Bronze - Plain - For 5/8 Inch Rod

Each \$4.50	Dimensions Base Inches 3-7/8x1-1/2	For Diam. Bolt Inches 1/4	Weight Ounces 15	
Standard Pack	age, 5 Pieces.			

RING ON PLATE-Fig. 607

Galvanized Drop Forged Steel

No.	Each	Size Ring Inches	Size Plate Inches	For Screw No.	Weight Per 100 Pounds
1	\$1.85	5/16x1-1/2	2-1/8x2-1/8x1/4	12	33
2	2.30	3/8 x2	2-1/8×2-1/8×1/4	12	50

*

RINGS WITH STRAPS-Fig. 1020

Cast Bronze

Plain	Chromium	Size
Bronze	Plated	Strap
Each	Each	Inches
\$1.65	\$3.50	4-1/8x3/4

For Screw No,
8

Weight Ounces

4-1/2










Fig. 429 INTEGRAL FLANGE

Fig. 430 LOOSE FLANGE





Fig. 447





Fig. 1020

113

xing marine lamp & Dardware Corp




Fig. 1225




Fig. 1043



Fig. 1044





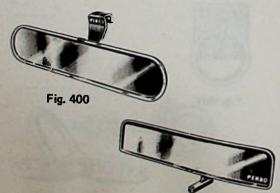


Fig. 406

STEP PLATES-Fig. 1225

Zamak Die Casting - Chromium Plated - With White **Moulded Step Pads**

No.	Complete Each	Overall Dimensions Inches	For Screw No.	Weight Ounces
0	\$1.65	8-3/8x2-1/4	6	5
ĩ	2.00	8-3/4x3-1/4	6	8
2	4.15	11-1/2×5-3/4	8	12

Standard Package, Nos. 0 & 1, 10 Pieces. No. 2, 5 Pieces. *-

STEP PLATES-Fig. 1043

Cast Bronze Frame - Chromium Plated - With White Moulded Step Pads

No.	Complete Each	Overall Dimensions Inches	For Screw No.	Weight Pounds
0	\$ 3.90	8 x2-1/4	4	1/2
1	7.50	8-3/4x3-1/4	6	3/4
2	11.70	11-1/2×5-3/4	8	1-3/4

Standard Package Nos. 0 and 1, 10 Pieces. No. 2, 5 Pieces. - * -

STEP PADS ONLY-Fig. 1050 Without Frame - For Figs. 1225 & 1043

No. 0 12

Each
\$.85
1.10
2.00
 *

UTILITY RUBBER STEP PLATES-Fig. 1044

Heavy Corrugated - White With Brass, Chromium Plated Frame

Each	Overall Dimensions Inches	Weight Pounds	
\$ 13.00	18 x 7	2	

TRANSOM PLATES-Fig. 1224

Zamak Die Castings - Chromium Plated

For outboard motor brackets, saves wear and tear on transom and helps to prevent loss of motor.

No.	Per Pair	Length Overall Inches	Inside Diameter Inches	Weight Per Pair Ounces	Standard Package
1	\$1.50	3-1/2	1-7/8	2-3/4	20
2	2.20	3-1/2	2-1/16	3	20

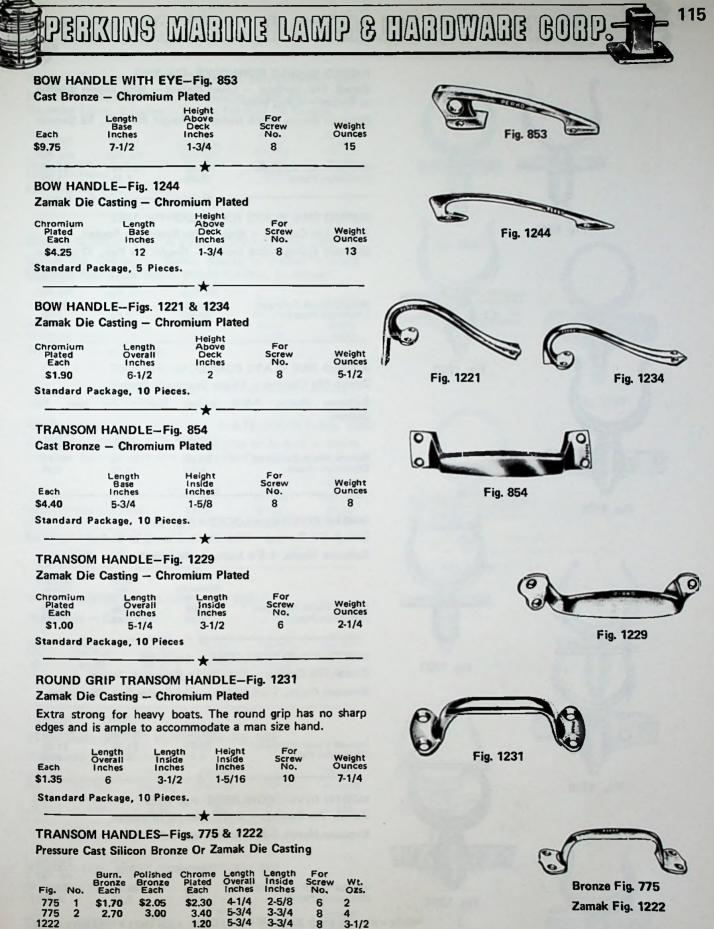
CURVED REAR VIEW MIRRORS

Wide Vision - Non-Glare - Lead Backed Glass

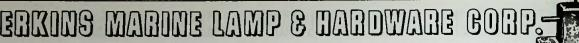
WINDSHIELD MOUNTING - ADJUSTABLE - Fig. 400 DECK MOUNTING - CHROMIUM PLATED BASE-Fig. 406

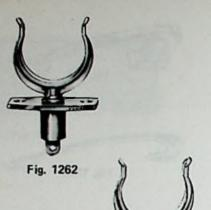
Fig.	Each	Width Mirror Inches	Height Mirror Inches	Size Base Inches	Height Overall Inches	Weight Ounces
400	\$7.50	11-3/8	2-1/2			1/2
406	9.75	12	2-3/4	3-3/4x3/4	4-1/2	3/4





Standard Package, 10 Pieces Each Size.





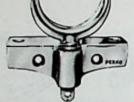


Fig. 1263

RIBBED SOCKET ROWLOCKS-FIg. 1262

Zamak Die Castings – Quiet Action – With Delrin Bearing in Socket – Long Wear

Between Horns, 1-3/4 Inches - Weight Per Pair, 12 Ounces

	Complete Per Pair	Horns Only Per Pair	Sockets Only Per Pair
Natural Finish Burnished Chromium Plated	\$2.40 4.00	\$1.10 2.15	\$1.30 1.85
	*		

RIBBED SIDE PLATE ROWLOCKS-Fig. 1263 Zamak Die Castings – With Delrin Bearing in Socket

Between Horns, 1-3/4 Inches - Weight Per Pair, 17 Ounces

	Complete Per Pair	Horns Only Per Pair	Sockets Only Per Pair
Natural Finish Burnished	\$2.75	\$1.10	\$1.65
Chromium Plated	4.95	2.15	2.80

RIBBED SIDE PLATE ROWLOCKS-FIg. 1285 Zamak Die Castings – Delrin Bearing In Socket

Between Horns, 1-3/4 Inches. Weight Per pair, 15 Ounces

	Complete Per Pair	Horns Only Per Pair	Sockets Only Per Pair
Natural Finish Burnished	\$2.50	\$1.10	\$1.40
Chromium Plated	4.50	2.15	2,35

NORTH RIVER ROWLOCKS -- Fig. 1227

Zamak Die Casting - With Delrin Bearing in Socket

Between Horns, 1-3/4 Inches - Weight Per Pair, 15 Ounces

	Complete Per Pair	Horns Only Per Pair	Sockets Only Per Pair
Natural Finish Burnished	\$2.65	\$1.35	\$1.30
Chromium Plated	4.25	2.40	1.85

-*-

NORTH RIVER ROWLOCKS - Fig. 1228

Zamak Die Casting – With Delrin Bearing in Socket

Between Horns, 1-3/4 Inches - Weight Per Pair, 18 Ounces

Complete Per Pair	Horns Only Per Pair	Sockets Only Per Pair
\$3.00	\$1.35	\$1.65
5.20	2.40	2.80
	Per Pair \$3.00	Complete Only Per Pair Per Pair \$3.00 \$1.35

NORTH RIVER ROWLOCKS-Fig. 1286

Zamak Die Castings - Delrin Bearing In Socket

Between Horns, 1-3/4 Inches. Weight Per Pair, 15 Ounces

Natural Finish Burnished Chromium Plated	Complete Per Pair \$2.75 4.75	Horns Only Per Pair \$1.35 2.40	Sockets Only Per Pair \$1.40 2.35
---	--	---	---

NOTE-ALL PERKO ZAMAK ROWLOCKS ARE INTERCHANGEABLE. SHANK IS 1/2 INCH DIAMETER, 1-3/4 INCHES LONG.

STANDARD PACKAGE ALL ABOVE STYLES 10 PAIRS, COMPLETE OR IN PARTS.

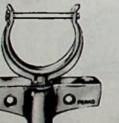


Fig. 1228

Fig. 1285



EBKINS MABINE LAMP & DABDWARE GOOP:

ROUND ROWLOCK WITH REGULAR SOCKET-Fig. 1267

Zamak Die Castings – Delrin Bearing in Socket – Inside Diameter Horns, 2 Inches – Weight Per Pair, 14 Ounces

	Complete Per Pair	Horns Only Per Pair	Sockets Only Per Pair
Natural Finish Burnished Chromium Plated	\$2.50 4.10	\$1.20 2.25	\$1.30 1.85
Standard Baskans 10 Ba			

Standard Package, 10 Pairs.

ROUND ROWLOCK WITH FANCY SOCKET-Fig. 1268

Zamak Die Castings – Delrin Bearing in Socket – Inside Diameter Horns, 2 Inches – Weight Per Pair, 18 Ounces

Natural Finish Burnished Chromium Plated	Complete Per Pair \$2.85 4.05	Horns Only Per Pair \$1.20 2.25	Sockets Only Per Pair \$1.65 2.80
Standard Package, 10 Pai	rs.		

ROUND ROWLOCK WITH SIDE PLATE SOCKET-Fig. 1269

Zamak Die Castings – Delrin Bearing in Socket – Inside Diameter Horns, 2 Inches – Weight Per Pair, 16 Ounces

	Complete Per Pair	Horns Only Per Pair	Sockets Only Per Pair
Natural Finish Burnished	\$2.60	\$1.20	\$1.40
Chromium Plated	4.60	2.25	2.35
Standard Backage 10 Pa			

 \star

Standard Package, 10 Pairs.

RIBBED SOCKET ROWLOCKS-Fig. 638

Galvanized - Cast Iron

Size No.	Complete Per Pair	Horns Only Per Pair	Sockets Only Per Pair	Opening Inches	Weight Per Pair Pounds
0	\$1.85	\$1.15	\$.70	1-3/4	1-1/8
1	2.00	1.30	.70	2	1-1/4

*

STANDARD SOCKET ROWLOCKS-Fig. 639

Galvani	zed Malleal	ole Iron			
Size No.	Complete Per Pair	Horns Only Per Pair	Sockets Only Per Pair	Opening Inches	Weight Per Pair Pounds
0	\$2.55	\$1.75	\$.80	1-3/4	1-1/8
1	3.25	2.45	.80	2	1-1/4

BOSTON SIDE PLATE ROWLOCKS—Fig. 646 Galvanized Malleable Iron

Size No. 0 1	Complete Per Pair \$3.90 4.10	Horns Only Per Pair \$1.90 2.10	Sockets Only Per Pair \$2.00 2.00	Opening Inches 1-3/4 2	Weight Per Pair Pounds 1-1/4 1-1/2
-----------------------	--	---	---	---------------------------------	--



Fig. 1267



Fig. 1268



Fig. 1269



Fig. 638





ERKINS MARINE LAMP & DARDWARE CORP.

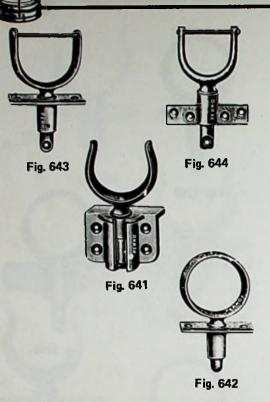
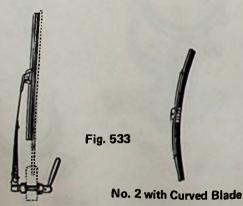




Fig. 233



Fig. 648



No. 1 with Straight Blade

NORTH RIVER ROWLOCKS-Figs. 643 & 644

Galvanized Malleable Iron

Fig.	Complete Per Pair	Horns Only Per Pair	Sockets Only Per Pair	Opening Inches	Weight Per Pair Pounds
643	\$3.00	\$2.25	\$.75	2-1/8	1-1/2
644	4.00	2.25	1.75	2-1/8	1-1/2

×

DAVIS PATTERN ROWLOCKS-Fig. 641

Galvanized Malleable Iron

Size No.	Per Pair	Opening Inches	Weight Per Pair Pounds
0	\$5.25	1-3/4	2
1	5.50	2	2

ROUND SOCKET ROWLOCKS-Fig. 642

Galvanized Malleable Iron

Size No.	Complete Per Pair	Horns Only Per Pair	Sockets Only Per Pair	Inside Diam. Inches	Weight Per Pair Pounds
0	\$2.75	\$2.00	\$.75	2	1-1/8
1	3.25	2,50	.75	2.1/4	1-1/4
	12.5				

OAR LEATHERS AND BUTTONS-Fig. 233

Russet Leather

No.		Per Pair
1	Complete, Leathers and Buttons	. \$2.10
2	Leathers Only-7x6-1/2 inches	1.80
	Buttons Only-1/2x13 inches	

Standard Package, 10 Pairs.

"SAV-OR" COMBINATION OAR SLEEVE AND STOP-Fig. 648

Black Moulded Natural Rubber

An excellent item for adding years of life to a pair of oars plus noiseless operation when fishing. Also serves as a sleeve for outrigger or fishing pole socket.

Each \$3.85	Length Inches 9	Outside Diameter Inches 1-3/4 to 2	Inside Diameter Inches 1-1/2 to 1-3/4	Weight Ounces 6-1/2
-	Inches	Inches	Inches	Ounce

HAND WINDSHIELD WIPERS-Fig. 533

For Straight or Curved Windshields – Stainless Steel Extensible Arm and Blade Holder – Other Parts Chromium Plated – Rustproof – Leakproof – With 12 Inch Blade

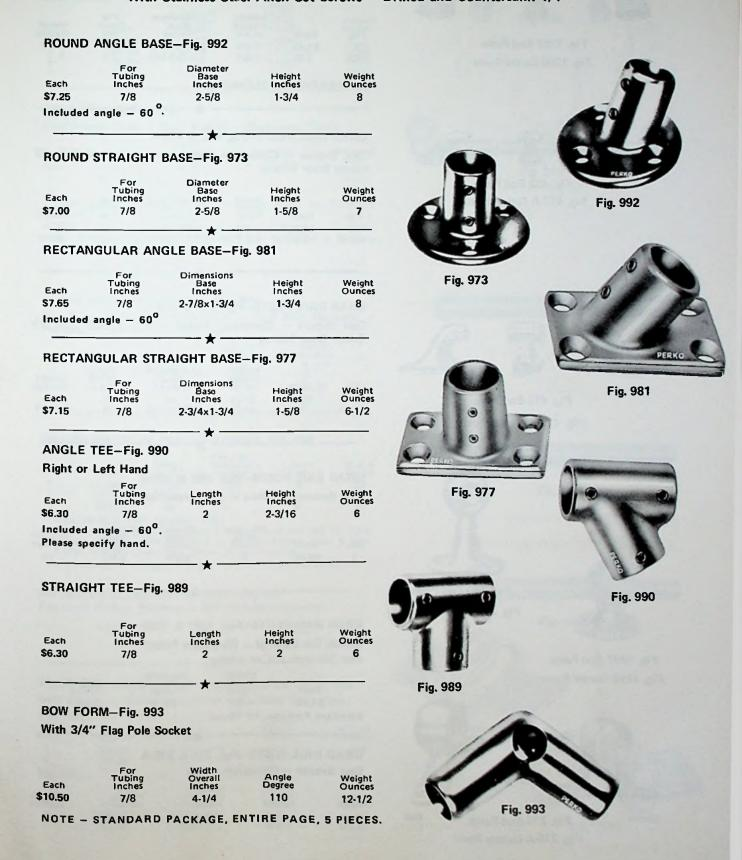
The arm is extensible from 9 to 12 inches, spring tension is adjustable for best wiping pressure.

No. 1 Each \$7.50	No. 2 Each \$8.25	Length Overall Inches 15 to 18	Diam. Shaft Inches 3/8	Length Handle Inches 2-3/8	Weight Ounces 8
For thick	kness of wat	od up to 1-1/8	inches.		
Spare A	rm				2,40 each
Spare S	traight Bla	de			1.05 each



EBKINS MABINE LAMP & DABDWARE CORP.

"PERKO" RAIL FITTINGS Cast Bronze — Polished Chromium Plated With Stainless Steel Allen Set Screws — Drilled and Countersunk 1/4"



ECCONS MACONE LAMP & DACOWAGE COCP.





Fig. 1207 End Posts Fig. 1208 Center Posts





Fig. 432 End Posts Fig. 432-A Center Posts



Fig. 413 End Posts Fig. 413-A Center Posts



Fig. 380 End Posts Fig. 380-A Center Posts

Fig. 1297 End Posts Fig. 1298 Center Posts



Center



Fig. 215 End Posts Fig. 215-A Center Posts

STREAMLINE GRAB RAIL POSTS-Figs. 1207 & 1208

Zamak Die Castings - Chromium Plated - For 3/4 Inch O.D. 20 Gauge Brass Tubing

Fig.	Each	Height Overall Inches	Dimensions Base Inches	For Screw No.	Weight Ounces
1207	\$1.45	1-3/4	1-7/8x1-5/8	10	6-1/2
1208	1.35	1-3/4	1-1/2x1-1/8	10	5

Standard Package, 10 Pieces.

GRAB RAIL POSTS-Fig. 432 & 432-A

Cast Bronze - Chromium Plated - For 5/8 Inch O.D. 22 Gauge Brass Tubing

-*-

Fig.	Each	Height Overall Inches	Dimensions Base Inches	For Screw No.	Weight Ounces
432	\$4.60	1-5/8	2-1/16x1-9/16	6	5
432-A	3.95	1-5/8	1-5/8 x1-1/4	6	2-3/4

GRAB RAIL POSTS-Figs. 413 & 413-A

Cast Bronze - Chromium Plated - For 1 Inch O.D. 20 Gauge Brass Tubing

Fig.	Each	Height Overall Inches	Dimensions Base Inches	For Screw No.	Weight Ounces
413	\$6.60	2-1/4	3 x2	8	10
413-A	5.50	2-1/4	2-3/4×1-1/2	8	7-1/4

GRAB RAIL POSTS-Figs. 380 & 380-A Cast Bronze - Hollow - Chromium Plated

No. 1	Each \$6 .60	Diameter Hole Inches 1	Height Overall Inches 3-3/8	Diameter Base Inches 2-1/2	Weight Ounces 10

GRAB RAIL POSTS-Figs. 1297 & 1298

Zamak Die Castings - Chromium Plated

	Height Overall Inches	Diameter Base Inches	Weight Ounces
\$1.20	1-3/4	1-5/8	2-3/4
Standard Package, 1	O Pieces.		

- * -

GRAB RAIL POSTS-Figs. 215 & 215-A

Cast Bron	ze - Chrom	ium Plated		
Each \$5.30	For Diam. Rail Inches 1	Height Overall Inches 1-3/4	Size of Base Inches 3-1/2x5/8	Weight Ounces 5

o.	Each	Diameter Hole Inches	Height Overall Inches	Diameter Base Inches	We Ou
I	\$6.60	1	3-3/8	2-1/2	

For 3/4 inch rod or tubing

Erking marine lamp & hardware cor

GRAB RAILS-Fig. 936

18-8 Stainless Steel 7/8" Tubing - Chromium Plated Brass Ends - Chromium Plated Cast Bronze Bases - Stainless **Steel Screws.**

No.	Each	Length Overall Inches	Height Under Tubing Inches	Weight Pounds
1	\$14.00	12	1-1/4	1
2	15.50	18	1-1/4	1-3/8
3	16.85	24	1-1/4	1-3/4
4	19.50	36	1-1/4	2-1/2

GRAB RAILS-Fig. 379

Cast Bronze Posts - Brass Tubing - Chromium Plated

No.	Each		Length Between Posts Inches		Tu	meter bing thes		Diameter Base Inches
1	\$17.00		12			1		2-1/2
2	18.50		18			1		2-1/2
Longer	Lengths,	Add	\$3.30	for	Each	Foot	or	Fraction

Thereof.

NOTE - Lengths longer than these listed above are made to order only and are not returnable. Not supplied in lengths longer than 6 feet.

*

STAINLESS STEEL TUBING-Fig. 916

For Bow, Hand and Grab Rails - 18-8 Non Magnetic -Polished - 7/8" O.D. - .049 Wall

No.	Each	Length Feet	Weight Pounds
1	\$10.60	4	1-1/2
2	21.00	8	3
3	31.00	12	4-1/2

BRASS-CHROMIUM PLATED TUBING-Fig. 498

No.	*Each	* *Per Inch	Outside Diameter Inches	Length Feet	B & S Gauge
1	\$11.50	\$.18	5/8	6	22
2	13.75	.20	3/4	6	20
3	16.50	.24	1	6	20
*Ap	plies to 6 fo	ot lengths	only.		

**Applies to lengths less than 6 feet. These are cut to order before plating. Not supplied in lengths longer than 6 feet. Large O.E.M. quantities, price on application.


- ★

ANODIZED ALUMINUM TUBING-Fig. 497 For Grab Rails - Polished - 3/4" Outside Diameter

Length Feet 6	Each \$5.00	Weight Ounces 10	
a hard of the second	-		_
	_		

WOOD RAIL HINGES AND LATCHES-Figs. 180 & 185 Cast Bronze - Chromium Plated - Stainless Steel Pins Fig. 180

		Size Rail	Length Overall	Weight
No.	Each	Inches	Inches	Pounds
1	\$12.90	2-3/8x1-3/8	5	3/4
2	13.75	2-7/8×1-1/4	5-1/2	1
Fig. 18	5			
No.	Each	Size Rail Inches	Length Overall Inches	Weight Pounds
1	\$12.00	2-3/8x1-3/8	5	1-1/16
2	13.20	2-7/8x1-1/4	5-1/2	1-1/4




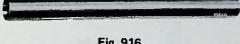




Fig. 916









ECKING MARINE LAMP & DARDWARE CORP.

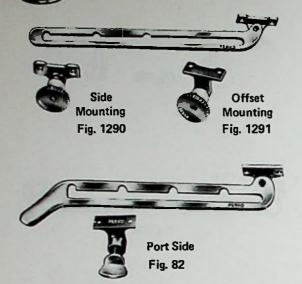
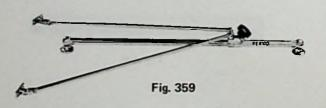




Fig. 360





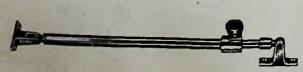


Fig. 1180

WINDSHIELD ADJUSTERS—Figs. 1290 & 1291 Zamak Die Castings – Chromium Plated

Per Pair	Spare Knobs Each	Length Överall Inches	Length Adjustment Inches	Diam. Knob Inches	Weight Per Pair Pounds
\$9.35	\$.95	12	9-1/2	1-3/4	1-1/2

9

NOTE - When ordering 1/2 pair, specify whether for port or starboard side. Illustration is port side.

WINDSHIELD ADJUSTERS-Fig. 82

Cast Bronze

No.	Polished	Chromium	Length	Length	Weight
	Bronze	Plated	Overall	Adjustment	Per Pair
	Per Pair	Per Pair	Inches	Inches	Pounds
2	\$19.50	\$21.50	9	7	1-3/4
3	25.85	28.15	12	9-1/2	2-3/8

NOTE - When ordering 1/2 pair, specify whether for port or starboard side.

"SKIPPER" WINDSHIELD ADJUSTER-Fig. 360 Chromium Plated - For Heavy Cruiser Windshields

Enables the skipper to adjust the windshield with one hand without leaving the wheel. The large bakelite knob is used for pushing, pulling, tightening or loosening in one operation.

Each	Length Base Overall Inches	Length Windshield Arm Inches	Length of Adjustment Inches	Weight Pounds
\$19.25	27-1/2	23	22-1/2	3-3/4
Secolal				the only

Special sizes to order, in manufacturing quantities only. Minimum 100 pieces.

DOUBLE ARM WINDSHIELD ADJUSTER-Fig. 359 Brass – Chromium Plated – For Heavy Windshields

The arms are double jointed at both ends for attachment and smooth operation of windshield at any practical angle. The large knob is used for pushing, pulling or tightening with one hand.

Each \$35.25	Length Base Overall Inches 28	Length Windshield Arm Inches 24-1/2	Length of Adjustment Inches 24	For Screw No. 8	Weight Pounds 3-3/4
\$35.25	28	-	-		3-3/4

WINDSHIELD ADJUSTERS-Fig. 1179

Heavy Pattern - Chromium Plated

Illustration shows swivel base on left side and swinging base on right.

No.	Each	Length Closed Inches	Length Open Inches	Diam. Outside Tube Inches	Weight Ounces
1	\$9.10	10	18	1/2	9
2	9.65	12	20	1/2	11

WINDSHIELD ADJUSTERS—Fig. 1180 Chromium Plated

E \$

A powerful non-slip grip keeps this adjuster in desired position.

Length Closed Inches	Length Open Inches	Outside Tube Inches	Weight Ounces
12	21	1/2	10
	Closed Inches	Closed Open Inches Inches	Length Length Outside Closed Open Tube Inches Inches Inches

edking madine lamp & Daudware Cot



WINDSHIELD ADJUSTERS-Fig. 1116 Chromium Plated

No.	Each	Length Inches	Diam. Rod Inches	Weight Ounces
1	\$6,60	8	3/8	11
2	6.85	10	3/8	12
3	7.10	12	3/8	13

WINDSHIELD KEEPER OR HATCH FASTENER-Fig. 967 Cast Bronze – Chromium Plated

Per Set	Base Of Keeper Inches	Base of Plate Inches	Length Bolt Inches	Standard Package	Weight Ounces
\$6.85	1-9/1 6x 1	1-7/8x7/8	1-1/4	10	6

WINDSHIELD KEEPER OR HATCH FASTENER-Fig. 697 Chromium Plated

Per Set	Base of Keeper Inches	Base of Plate Inches	Standard Package	Weight Ounces	
\$3.70	1-1/2x5/8	1-1/2x3/4	10	3	

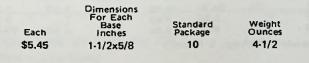
A set consists of parts illustrated.

HATCH FASTENERS OR WINDSHIELD KEEPER-Fig. 155 Brass - Chromium Plated - With Phosphor Bronze Internal Spring

This fastener has strong spring action providing quick grip or release and more than adequate holding power.

Each	Length Overall Inches	Size of Mounting Inches	Standard Package	Weight Ounces
\$7.50	3-7/8	1-1/2x9/16	10	3-1/4

HATCH FASTENER OR WINDSHIELD KEEPER—Fig. 769 Chromium Plated



WINDSHIELD MOUNTING BRACKETS-Fig. 1247 Zamak Die Casting – Chromium Plated

These are used to fasten the bottom of plexiglass windshields to the deck.

Each	Length Overall Inches	Size Thread No.	Depth Thread Inches	Standard Package	Weight Ounces
\$.60	2-5/8	10-32	3/8	10	1



Fig. 1116



Fig. 967





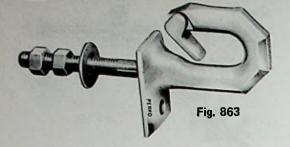
Fig. 769

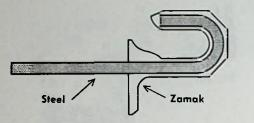


Fig. 155



BERING MARINE LAMP & DARDWARE CORP.







WATER SKI TOWING HOOK-Fig. 863

For Mounting Through Transom - Zamak Hook - Steel **Bolt – All Chromium Plated**

3

Designed for both strength and looks. Zamak is die cast around the steel core as illustrated. Polished chromium plated hook provides a good looking fitting and the steel core provides the necessary strength for enjoyable skiing.

Each	Length Overall Inches	Diameter Bolt Inches	Length Bolt Inches	Length Thread Inches	Weight Ounces
\$3.15	6	5/16	3-1/4	2-1/2	10

Standard Package, 5 Pieces.

WATER SKI TOWING HOOK-Fig. 861

Cast Bronze - Chromium Plated

Link prevents tow line from jumping out. This unit also serves as a chock or hook for dock line.

- 🝁 🗕

Each	Length Overall Inches	Width Inches	For Screw No.	Weight Pounds
\$6.55	3-1/4	1-3/4	12	1/2

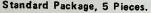
- + -

Standard Package, 5 Pieces.

FLUSH TYPE FLAG POLE SOCKETS-Figs. 218 & 219 Cast Bronze - Chromium Plated

		onnonnua	in i fatea			
No.	Inside Diam. Inches	Fig. 218 Each	Fig. 219 Each	Diam. Flange Inches	Depth Socket Inches	Weight Ounces
1	3/4	\$2.85	\$3.20	2	1-1/2	4-1/2
2	1	3.75	4.35	2-3/8	1-3/4	5
3	1-1/4	4,40	4.85	2-5/8	2	9
4	1-1/2		6.70	3-1/8	2-3/8	15

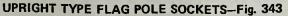
*-----





No.	Diam. Inches	Fig. 220 Each	Fig. 221 Each	Diam. Base Inches	Height Inches	Weight Ounces
1	3/4	\$4.35	\$4.50	2-1/8	1-3/4	5-1/4
2	1	5.50	5.60	2-1/2	2	6-3/4
3	1-1/4	6.40	6.55	2-3/4	2-1/8	10-3/4
Stand	ard Packs	ne 5 Pie	C.0.5			

ackage, 5 Pieces.



Zamak Die Castings - Chromium Plated - Drilled For No. 6 Screw

Each \$1.55	Inside Diam, Inches 3/4	Size Base Inches 3x2-1/8	Height Overall Inches 2	Weight Ounces 4-1/2
----------------	----------------------------------	-----------------------------------	----------------------------------	---------------------------

Standard Package, 5 Pieces.



Bow

Fig. 218

Bow Fig. 220



Fig. 343 Stern







Stern

EBKINS MABINE LAMP & DABDWABE COBP.

For

1

125

		DES-Fig. 12				
Zamak Di	e Casting –	Chromium	Plated			
Each	Size Hole Inches	Size Base Inches	For Screw No.	Weight Ounces	Standard Package	
\$.35	5/16	1-1/4x3/4	6	1/2	25	
162.4		*		-		
TILLER I	ROPE GUI	DES-Fig. 1	261			
Zamak Di	e Casting -	- Chromium	Plated			
Each	Size Hole Inches	Size Base Inches	For Screw No.	Weight Ounces	Standard Package	
\$.35	5/16	1-1/4x3/4	6	1/2	25	
TILLER F	ROPE GUID	DES-Fig. 12	243			
Zamak D Sheave	ie Casting	– Chrom	ium Plat	ed – Wi	th Nylon	
Each	For Diam. Rope Inches	Size Base Inche	v	Veight	Standard Package	
\$1.20	1/4	2 x 3/	4	1-3/4	10	•
Drilled for	No. 8 screw					
16621		×				
RINGS-F	ig. 417					



No.	Inside Diam. Inches	Thick- ness Inches	Per Dozen	No.	Inside Diam. Inches	Thick- ness Inches	Per Dozen
1 2 3	1/2 3/4 1	1/8 1/8 3/16	\$1.56 2.16 3.60	4 5 6 7	1-1/4 1-1/2 1-3/4 2	3/16 7/32 1/4 1/4	\$4.20 5.04 6.00 8.28

SHEAVES-Fig. 154 White Nylon - Common Bushed

No.	Each	inches	Inches	Inches	Inches
20	\$.17	7/8	3/8	1/4	3/16
27	.28	1-3/4	3/8	1/4	1/4
28	.33	2-5/16	3/8	1/4	1/4

DOCK LINE SPRINGS-Fig. 759 Steel - Zinc Plated

A very strong compression spring for dock and mooring lines. It cushions the strain and contributes greatly to the life of the line. Size No. 1 will accommodate 1/2 inch diameter rope, No. 2 for 3/4 inch rope.

No.	Each	Length Overall Inches	Diameter Spring Inches	Diameter Metal Inches	Compression Inches	Weight Pounds
1	\$1.85	10	1-1/2	3/16	4-1/2	7/8
2	5,25	18	2	1/4	8	2-3/4









Fig. 1243





Fig. 759



EBKING MARINE LAMP & DARDWARE GORP.



Fig. 857



Fig. 1226





Fig. 358



Fig. 732-SS





Fig. 732-C



VINYL COVERED TILLER ROPE--Fig. 857

7x8 Aircraft Cable - Very Flexible

The vinyl coating cushions the wires against abrasion and protects them against oils, detergents, alkalies and oxidizing acids.

Outside Diameter Inches	Per 100 Feet	Core Diameter Inches	Breaking Strength Pounds	Weight Per 100 ft. Pounds
3/16	\$14.00	3/32	1000	3

Supplied in 250 foot reels.

TILLER ROPE CLAMPS-Fig. 1226

Zamak Die Castings - Brass, Chromium Plated Phillips **Head Screws**

For Rope Diam. Inches	Natural Finish Each	Chromium Plated Each	Length Inches	Width Inches	Weight Ounces
1/8 & 3/16	\$.31	\$.44	1.1/4	11/16	1

+

Standard Package, 50 Pieces.

IMPROVED

TILLER ROPE CLAMPS-Fig. 358

Pressure Cast Silicon Bronze With Brass, Chromium Plated Phillips Head Screws. Smaller and Stronger. For Bope Natural Chromium

Diameter	Finish Each	Plated Each	Length Inches	Width	Weight Ounces
1/8 & 3/16	\$.60	\$.72	1-1/4	11/16	1

· • •

Standard Package, 20 Pieces.

STAINLESS STEEL

TILLER ROPE TIGHTENERS-Fig. 732-SS

18-8 S.S. - Max. Pull 100 Pounds

Each	Normai Length Inches	Length Compressed Inches	Outside Diameter Inches	Weight Ounces
\$1.00	4	5	1	2-1/4

Standard Package, 10 Pieces.

STEEL TILLER ROPE TIGHTENERS

Cadmium Plated - Maximum Pull, 100 Pounds

Fig.	Each	Normal Length Inches	Length Compressed Inches	Outside Diameter Inches	Weight Ounces
732-C	\$.42	4	5	1	3-1/2
754	.35	4-3/4	6-1/2	7/8	3

Standard Package, 25 Pieces.

Perkons marine lamp & Dardware Corp.

EYE STRAPS-Fig. 562

18-8	Stainless	Steel
------	-----------	-------

Each	Length	Sia Ey Incl	e S	For crew No.	Weight Ounces	Standard Package
\$.11	1-5/8	1/	4	8	1/8	50
	STRAPS-			Plated		
Each	Length Inches	Size Eye Inches	Stock in Eye Inches	For Screw No.	Weight Ounces	Standard Package
\$.20	1-7/8	5/16	1/4	8	1/4	50

EYE STRAPS-Fig. 881

For	ged Bron	ze – Very	Strong				
No.	Natural Bronze Each	Chromium Plated Each	Length Inches	Size Eye Inches	Stock in Eye Inches	For Screw No.	Wt. Ozs.
0	\$.60	\$1.15	1-7/8	1/4	1/4	8	1/2
1	.90	1.65	2.1/4	5/16	9/32	10	3/4
2	1.00	1.90	2-3/4	1/2	5/16	10	1-1/2
Star	ndard Pa	ckage, Nos.	0 and	1, 50 pcs	. No.	2, 25	pcs.

- *

DECK STRAPS-Fig. 882

Cast Bronze

No.	Plain Bronze Each	Chromium Plated Each	Length Inches	Size Eye Inches	Stock in Eye Inches	Wt. Ozs.
1	\$1.20	\$2.75	3-1/2	1/2	5/16	2-1/2
2	1.20	2.75	4-1/4	9/16	3/8	2-1/2
Stan	dard Pack	age No. 1.	25 pcs.	No. 2. 10	pcs.	

FLANGE EYES-Fig. 877

Cast Bronze

No.	Plain Bronze Each	Polished Chromium Plated Each	Size Opening Inches	Size Base Inches	Weight Ounces
1	\$.55	\$2.20	5/8	2-1/8x 15/16	1
2	1.10	2.80	3/4	2-1/4x1-3/16	2

DECK BLOCKS-Fig. 87

Open Pattern - Galvanized Cast Iron - Single

No.	Each	For Diam. Rope Inches	Size of Sheave Inches	Weight Pounds
0	\$.77	5/16	1-3/8x7/16	3/16
1	.81	3/8	1-1/2x1/2	3/8
3	1.40	1/2	2 ×5/8	13/16

DECK BLOCKS-Fig. 88

Open Pattern - Galvanized Cast Iron - Double

No.	Each	For Diam. Rope Inches	Size Sheave Inches	Weight Pounds
2	\$1.44	3/8	1-1/2x1/2	1
4	3.00	1/2	2 x5/8	1-1/2





Fig. 1242



Fig. 881



Fig. 882







Fig. 87



TILLER ROPE PULLEYS

SWIVEL TYPE WITH WHITE NYLON SHEAVE – FOR TILLER ROPE UP TO 1/4 INCH DIAMETER

STAINLESS STEEL USED IN THESE PULLEYS IS TYPE NO. 304 NON-MAGNETIC 18-8.

IMPROVED SWIVEL EYE PULLEYS - Figs. 564 & 565 All 18-8 Stainless Steel except the sheave which is white nylon.

The Eye, Rivet and Pin have been greatly strengthened.

Fig.	Complete Each	Length Overall Inches	Diam. Sheave Overall Inches	Length Strap Inches	Standard Package	Weight Ounces
564	\$1.20	3	1-3/4	1-5/8	25	1-1/2
565	1.30	3-3/4	2-5/16	1-5/8	25	2

- * -

Without strap, deduct \$.10 each.

SWIVEL EYE PULLEY-Figs. 1241 & 1277

Zamak Body, Eye and Strap - Chromium Plated

Fig.	Complete Each	Length Overall Inches	Diam. Sheave Overall Inches	Length Strap Inches	Standard Package	Weight Ounces
1241	\$1.20	3-1/4	1-3/4	1-7/8	25	3
1277	1.50	4	2-5/16	1-7/8	25	3-1/2

Without strap, deduct \$.17 each.

IMPROVED SNAP HOOK PULLEYS-Figs. 611 & 634

All 18-8 Stainless Steel except the sheave which is white nylon.

The Hook, Spring, Rivet and Pin are much stronger. The Hook is 1/4" Diameter Stainless Steel.

Fig. 611	Complete Each \$1.75	Length Overall Inches 3-7/8	Snap Throat Opening Inches	Diam. Sheave Overall Inches 1-3/4	Standard Package	Wt. Ozs. 2-1/4
634	1.85	4-5/8	1/2 1/2	2-5/16	25 25	2-1/2

SNAP HOOK PULLEYS-Figs. 1288 & 1296

Zamak Body and Improved Snap - Chromium Plated

The improvement in the snap is an interlocking tongue and body when closed, less chance of hook opening or spreading under strain.

Fig. Complete Each Overall Opening Inches Inches 1288 \$1.90 4-1/8 1/2 1296 2.15 5 1/2	Diam. Sheave Overall Inches 1-3/4 2-5/16	Standard Package 25 25	Wt. Ozs. 3-1/2 4	
--	---	---------------------------------	---------------------------	--

COAMING PULLEYS-Fig. 1255

Zamak Die Casting – Chromium Plated – White Nylon Sheave

Dimensions of Plate Standard Weight Inches Package Ounces 3-1/2x1-5/16 25 2 4-7/8x1-1/4 10 2-1/2

CHEEK BLOCKS-Fig. 95

Galvanized Cast Iron - Singl

Size No.	Each	For Diam. Rope Inches	Size Sheave Inches	Standard	Weight
0 1 2 3	\$1.15 1.20 1.35 1.95	1/4 5/16 3/8 1/2	1-1/8x3/8 1-3/8x7/16 1-1/2x1/2 2 x5/8	Package 10 10	Pounds 3/16 1/4 3/8 3/4



Figs. 1241 & 1277



Figs. 1288 & 1296



HIN:

Figs. 611 & 634

2

Figs. 564 & 565

Fig. 1255



Fig. 95

Perkins marine lamp & Dardware Corp.

FAST EYE BLOCKS-Fig. 43 Galvanized Malleable Iron Or Bronze - Single

Size No.	Galv. Each	Plain Bronze Each	For Diam, Rope Inches	Size Sheaves Inches	Standard Package	Weight Pounds Each
1	\$.47	\$.91	3/16	3/4x5/16	10	3/32
3	.76	1.15	1/4	1 x3/8	10	3/16
5	.85	2.10	5/16	1-3/8x7/16	10	1/4
7	1.03	2.40	3/8	1-1/2×1/2	10	3/8
9	1.38		7/16	1-3/4x9/16		1/2
11	1.95		1/2	2 ×5/8		5/8
13	3.30		5/8	2-1/2x3/4		1-7/16
15	4.85		3/4	3 x7/8		1-5/8

FAST EYE BLOCKS-Fig. 51

Galvanized Malleable Iron - Double

Size No.	Each	For Diam. Rope Inches	Size Sheaves Inches	Standard Package	Weight Pounds Each
2	\$.90	3/16	3/4x5/16	10	3/16
4	1.05	1/4	1 x3/8	10	1/4
6	1.50	5/16	1-3/8x7/16	10	3/8
8	1.80	3/8	1-1/2x1/2	10	5/8

SWIVEL EYE BLOCKS-Fig. 100

Galvanized Malleable Iron Or Bronze - Single

Size No.	Galvanized Iron Each	Plain Bronze Each	For Diam. Rope Inches	Diameter Sheave Inches	Standard Package	Weight Per Doz. in Lbs.
0	\$.54	\$2,25	3/16	1/2	10	1/2
1	.62	2.33	3/16	3/4	10	1-1/4
3	.79	3.00	1/4	1	10	2
5	1.09	3.70	5/16	1-3/8	10	2-7/8
7	1.35	4.25	3/8	1-1/2	10	4-7/8

SWIVEL EYE BLOCKS-Fig. 101

		For	Diameter		Weight
Size No.	Each	Diam. Rope Inches	Sheave Inches	Standard Package	Per Doz. in Lbs.
00	\$.91	3/16	1/2	10	1-1/16
2	1,08	3/16	3/4	10	2-1/4
4	1.32	1/4	1	10	3-3/8
6	1.92	5/16	1-3/8	10	4-1/2
8	2.65	3/8	1-1/2	10	7

WIRE ROPE PULLEYS-Figs. 194 AND 279 Galvanized Malleable Iron

Fig. 194 Single

Size No.	Each	For Diam. Rope Inches	Size Sheave Inches	Weight Pounds
1	\$3.60	3/16	2-1/2x3/8	1/2
2	4.25	1/4	3-1/4x1/2	1-1/4
3	6.40	5/16-3/8	4-1/2x5/8	2-1/2

Fig. 279 Single

Size No.	Each	For Diam. Rope Inches	Size Sheave Inches	Weight Pounds
10	\$3.60	3/16	2-1/2x3/8	5/8
20	4.25	1/4	3-1/4x1/2	1-1/2
30	6.40	5/16-3/8	4-1/2×9/16	2-1/2

Fig. 280 Double - Upright Pattern Only					
110	\$5.10	3/16	2-1/2x3/8		
120	5.80	1/4	3-1/4x1/2		
130	9.50	5/16-3/8	4-1/2x5/8		





Fig. 51



Fig. 100



Fig. 101




Fig. 194 Side Pattern Single

1-1/8

2 4-3/4



Fig. 279 Upright Pattern Single

PERKINS MARINE LAMP & DARDWARE CORP.



Fig. 1249



velet

Fig. 996

Washer

Fig. 997

LASHING HOOK-Fig. 1249

For Boat Covers - Zamak Die Casting - Chromium Plated

Chromium Plated Each \$.24	Length Overall Inches 15/16	Width Overall Inches 1/2	Inside Hook Inches 1/4	For Screw No. 6	Standard Package 50	Weight Ounces 1/2	

BOAT COVER SOCKETS-Fig. 578 Zamak Die Casting – Chromium Plated

Sockets will accommodate a piece of wood lattice 3/8 inches thick and up to 1-3/4 inches wide.

Per Pair \$.93	Length Overall Inches 3-1/4	Size Opening Inches 1-7/8x7/16	Width Overall Inches 5/8	For Screw No. 8	Weight Per Pair Ounces 2
------------------------------	--------------------------------------	---	-----------------------------------	--------------------------	-----------------------------------

Standard Package, 10 Pairs.

No.

123456

78

IMPROVED CONVERTIBLE TOP FITTINGS—Fig. 395 Zamak Die Castings – Chromium Plated

Improvements include more modern design, heavier sections and much better finish.

Each	
\$1.10	Dec
1.00	Soc
1.00	Soc
.80	Eye
1.45	Slic
1.45	Slic
.85	Dec
.85	Sid

Item Deck Hinge or Bracket Socket for 3/8 inch pipe Socket for 3/4 inch tubing Eye End for 3/4 inch tubing Slide for 3/8 inch pipe Slide for 3/4 inch tubing Deck Socket for Brace Side Mounting Plate

Standard Package 10 pieces.

Average Weight - 2 ounces each.

No. 8 tapped for 1/4/20 screw.

NOTE - We have retooled for these fittings. Interesting prices on application to large quantity users or buyers. State quantity per order and delivery requirements.

ALL BRASS CURTAIN FASTENERS Nickel Plated

Stud Fig. 991, has brass 3/8" No. 7 wood screw.

Single Studs used with one Fig. 996 and one Fig. 997. Double Studs used with two Fig. 996 and two Fig. 997.

	Per 100
	\$39.50
	29.50
	32.50 6.50
	3.25

Standard Package 100 Pieces.



verkons marine lamp & Dardware Corp.

ALL BRASS "DURABLE TYPE" FASTENERS Nickel Plated

Stud Fig. 900 has brass 3/8" No. 7 wood screw.
Stud Fig. 906 has steel 3/8" No. 7 self-tapping screw.
Stud Fig. 917 has brass 8-32 machine screw 3/8" long.
For canvas to wood, use Figs. 896, 898 and 900.
For canvas to canvas, use Figs. 896, 898, 901 and 907.

Fig.	Per 100
896	\$ 3.85
898	3.25
900	10.50
901	2.00
906	7.25
907	2.00
917	8.50

Standard Package, 100 Pieces.

"LIFT TYPE" ALL BRASS FASTENERS Nickel Plated

Stud Figs. 114 & 115 have brass 3/8 inch No. 8 wood screw. Stud Fig. 156 is tapped for No. 6-32 screw.

Stud Fig. 90 has steel 3/8 inch No. 8 self tapping screw. Single Studs are used with one Fig. 116 and one Fig. 118. Double Studs are used with two Fig. 117 and two Fig. 118.

Fig.	Per 100
60	\$ 8.25
61	25.50
62	2.50
90	9.00
114	12.00
115	13.00
116	12.00
117	13.00
118	3.00
156	15.00

Note — Price of Fig. 156 does not include machine screw, just the tapped stud only. Standard Package, 100 Pieces.

HAND SCREW DRIVER-Fig. 290 For "Lift Type" Studs - Steel With Wood Handle

Each \$7.25

-*-



EBKINS MADINE LAMP & HADDWADE CODF

FAST EYE BOAT SNAPS-Fig. 612







Fig. 613



Fig. 1289



Fig. 659

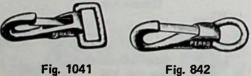


Fig. 1041






Fig. 1042



Galvanized Malleable Iron Or Bronze Inside Diam Otale Extreme

Size No.	Galv. Each	Plain Bronze Each	Diam. Eye Inches	Extreme Length Inches	Standard Package	Weight Per 100 Pounds
0	\$.72	\$.94	3/8	2-1/16	24	6-1/4
1	.88	1.15	5/8	2.7/8	24	12
2	1.05	1.38	3/4	3	24	13-1/2
3	1.20	1.98	3/4	3-7/8	12	24
4	1.60		7/8	4-1/2	12	40
5	2.05		1-1/8	5	12	50
6	2.48		1-1/8	5-1/4	12	68-3/4

đ

SWIVEL EYE BOAT SNAPS-Fig. 613 Galvanized Malleable Iron Or Bronze

Size No.	Galv. Each	Plain Bronze Each	Inside Diam, Eye Inches	Extreme Length Inches	Standard Package	Weight Per 100 Pounds
1 2	\$1.22 1.43	\$1.87 2.32	9/16 11/16	3-1/4 3-5/8	24 24	12-1/2 16
3	1.87	3.20	3/4	4-5/8	12	30
4	2.25		13/16	4-7/8	12	42
5	2.82		1-1/16	5-3/4	12	61

SWIVEL EYE SNAP-Fig. 1289

Zamak Die Castings - Chromium Plated - Stainless Steel Spring

Has an interlocking device on tongue and hook, adding considerable strength.

Each	Inside Diam. Eye Inches	Extreme Length Inches	Standard Package	Weight Per 100 Pounds
\$1.10	5/8	3	25	12-1/2

SWIVEL EYE SNAP-Fig. 659

Cast B	ronze				
Each \$.65	Extreme Length Inches 3-1/2	Inside Eye Inches 3/4	Inside Hook Inches 7/16	Standard Package 25	Weight Ounces 2-1/2

*

FAST EYE BABY SNAPS-Figs. 842 & 1041

Cast E	Brass				
Fig.	Each	Size of Eye Inches	Length	Standard Package	Weight Ounces
842	\$.38	3/8	1-7/8	50	1/2
1041	.37	5/8x3/16	1-5/8	50	1/2

SWIVEL EYE BABY SNAPS-Fig. 1042 **Cast Brass**

Each \$.47	Length Inches 2-5/8	Diam. of Eye Inches 3/8	Standard Package 50	Weight Ounces 1/2

SAFETY MOORING HOOKS-Fig. 606

Galvanized Drop Forged Steel - Stainless Steel Spring

These hooks, although light in design, have exceptional strength.

No.	Each	I.D. of Eye Inches	Length Overall Inches	Throat Opening Inches	Standard Package	Weight Per 100 in Lbs.
1-1/2	\$1.05	3/4	4	3/4	10	25
2	1.45	1-1/8	4-3/4	3/4	10	32
2	4.10	1	5-3/8	13/16	5	100

CERCINS MARINE LAMP & DARDWARE CORF

WIRE ROPE CLIPS-Fig. 333 Malleable Iron Saddle - Steel U-Bolt And Nuts

No.	Size Wire Rope Inches	Cadmium Plated Per 100	Est. Wt. Per 100 in Lbs.	No.	Size Wire Rope Inches	Cadmlum Plated Per 100	Est. Wt. Per 100 in Lbs.
1	1/8	\$19.50	4-1/4	5	3/8	\$34.00	24
2	3/16	19.50	7	6	1/2	45.00	37
3	1/4	23.50	14-1/2	7	5/8	60.00	59
4	5/16	24.50	16	I			

AXE BRACKETS-Fig. 325

18-8 Stainless Steel - Polished

A set consists of one blade socket and one handle bracket as illustrated.

Complete Per Set	Blade Sockets Only Each	Handle Brackets Only Each	For Blade Width Inches	Weight Per Set Ounces
\$2,20	\$1.65	\$.65	6	4-1/2
Standard Pa	ickage, 10 Set	ts.		

GASOLINE FUNNELS-Fig. 81

Galvanized Sheet Metal - With No. 100 Mesh Bronze **Removable Strainer**

- ★

Diam. Top Each Inches		Height Inches	Capacity Pints	Weight Ounces
\$3.75	8	8-1/2	2	8

*

BRASS ACORN NUTS-Fig. 465 Milled Finish

1441110	or contant					
No.	Size Thread	Plain Each	Polished Brass Each	Chromium Plated Each	Size Hexagon Inches	Weight Ounces
1 2	8 -32 1/4 -20	\$.11 .13	\$.17	\$.32	5/16 7/16	1/8 1/4
3	5/16-18 3/8 -16	.45 .60	.58	.75	5/8 5/8	5/8 1
7 8	1/2 -13 1/2 -13	1.00 1.20	1.50	1.70	3/4 1	2 2-1/2
9	5/8 -11	1.90	2.40	2.60	1-1/4	5

BRASS WING NUTS-Fig. 453 U. S. S. Thread

No.	For Diam. Bolt Inches	Threads Per Inch	Plain Brass Each	No.	For Diam, Bolt Inches	Threads Per Inch	Plain Brass Each	
1	3/16	24	\$.16	4	3/8	16	\$.33	
23	1/4	20	.16	5	1/2	13	1.10	
3	5/16	18	.22					

ASSORTED BRASS PINS - Fig. 1176

No.	Each	Diam. Pin Inches	Length Under Head Inches	Diam. Head Inches	Type Head
1	\$.40	3/16	5/8	1/4	Flat
2	.40	3/16	3/4	1/4	Flat
4	.48	3/16	1	1/4	Flat
5	.48	1/4	5/8	5/16	Round
5 6 7 8	.50	1/4	3/4	5/16	Flat
7	.53	1/4	7/8	5/16	Flat
8	.58	1/4	1-1/16	5/16	Flat
10	.58	1/4	1-1/4	5/16	Flat
11	.58	5/16	7/8	3/8	Flat
15	.60	5/16	1-1/4	3/8	Flat
16	.60	5/16	1-1/2	3/8	Flat
18	.79	3/8	15/16	7/16	Flat
27	1.20	1/2	1-1/4	5/8	Flat



Fig. 333



Fig. 325

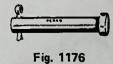


Fig. 81



Fig. 465





133

BKONS MADINE LAMP & DADDWARE CODP,



134

Fig. 314



Fig. 466



Fig. 319

Fig. 933



Fig. 45

ANCHOR SHACKLES – Fig. 314 Galvanized Drop Forged Steel Or Bronze – Screw Pin Type

Size	Galvanized Each	Bronze Each	Weight Per 100 in Pounds
3/16	S .70	\$1.65	7
1/4			11
5/16			20
3/8	1.03		31
7/16	1.28		47
1/2	1.55		68
5/8	2.50		137
	3.45		220
7/8	4.85		320
1	7.00		500
	Inches 3/16 1/4 5/16 3/8 7/16 1/2	Inches Each 3/16 S.70 1/4 .83 5/16 .90 3/8 1.03 7/16 1.28 1/2 1.55 5/8 2.50 3/4 3.45 7/8 4.85	Inches Each Each 3/16 S .70 \$1.65 1/4 .83 2.30 5/16 .90 2.90 3/8 1.03 3.65 7/16 1.28 1/2 1/2 1.55 5/8 3/4 3.45 7/8 4.85

WIRE ROPE THIMBLES—Fig. 466 Galvanized Steel, Brass Or Stainless Steel

No.	For Size Rope Inches	Galv. Each	Brass Each	Stainless Steel Each	Galv. Wt. Per 100 in Lbs.
1 2 3 4 5 6 7 8 9 10	1/8 3/16 1/4 5/16 3/8 1/2 5/8 3/4 7/8 1	\$.13 .13 .13 .15 .15 .22 .56 .74 1.08 1.20	\$.27 .27 .33 .46 .77 1.10	\$.27 .27 .33 .46 .77 1.10	2-5/8 2-5/8 4-3/8 5-1/2 10-5/8 15-1/2 27-1/2 40 55 79

CONNECTING OR MISSING LINKS-Fig. 319 Drop Forged Steel – With Interlocking Lugs

No.	Size	Galv. Each	Overall Dimensions Inches	Weight Per 100 Pounds
1 2	3/16	\$.52	1-3/16x 3/4	3-3/4
	1/4	.54	1-1/2 x1	7-1/2
3	5/16	.59	1-3/4 x1-3/16	10-3/4
4	3/8	.66	2-1/8 x1-3/8	18-3/4

NAVY TYPE ANCHORS—Fig. 45 Drop Forged Shank — Galvanized

Each
18.75 25.50
29.25

ANCHOR CHOCKS-Fig. 933

For "Danforth" Type Anchors - Cast Bronze

Consists of four parts illustrated. Head of shank is held fast by slotted casting and thumb screw.

	No. 1 Plain		No. 2 Plain	
	Plain	Chromium	Plain	Chromium
	Bronze	Plated	Bronze	Plated
Complete, per set	\$8.60	\$9.50	\$10.00	\$10.75
Shank support only, ea.	3,55	3.95	4.30	4.65
Fluke supports only, pair	2.65	3.00	3.00	3.40
Crown support only, ea.	2.65	3.00	3.00	3.40

Standard Package, 5 Sets. Weight per set, 2 pounds.

No. 2 size for anchors 30 lbs. and larger.

PERKINS MARINE LAMP & HARDWARE CORP

OPEN TURNBUCKLES--- Figs. 390 & 394 Drop Forged Steel --- Hot Galvanized

All turnbuckles have right and left hand threads.

No. 1 2 3	Diameter and Take-Up Inches 1/4 x4 5/16x4-1/2 3/8 x6	Fig. 390 Each \$1,95 2,25 2,80	Fig. 394 Each \$2.65 2.80	Overall Length Closed Inches 7-1/2 8-1/2	Approx. Weight Pounds 3/8 1/2
4			3.60	11	1
4	1/2 ×6	3.60	4.35	12	1-3/4

PETITE TURNBUCKLES-Fig. 396

Bronz	e - 5.A.E.	i nreads -	- Eye and Eye		
No.	Each	Diam. Thread Inches	Length Extended Inches	Takeup Inches	Weight Per 100 in Lbs.
1	\$1.10	1/8	3	3/4	3
2	1.15	5/32	4	1-1/8	6-1/4
3	1.40	3/16	5	1-1/2	11-1/2
4	1.90	1/4	5-3/4	1-7/8	15
5	2.20	5/16	6-7/8	2-1/4	24-1/2
Standa	rd Package 1	0 Pieces.			

Standard Package TO Pieces.

PETITE TURNBUCKLES-Fig. 398

Bronze - S.A.E. Threads - Jaw and Jaw

No.	Each	Diameter Thread Inches	Length Extended Inches	Takeup Inches	Width Jaws Inches	Weight Per 100 in Lbs.
4	\$3.75	1/4	5-3/4	1-7/8	1/4	19
5	4.25	5/16	6-7/8	2-1/4	1/4	28

- ★·

- +

Standard Package, 10 Pieces.

BRONZE RIGGING TURNBUCKLES-Fig. 459 S.A.E. Threads

No.	Size Inches	Each	Jaw Opening Inches	Diam. Pin Inches	Weight Each Pounds
1	1/4	\$ 5.95	1/4	1/4	3/8
2	5/16	7.20	5/16	5/16	1/2
3	3/8	8.80	3/8	3/8	3/4
4	1/2	18.00	1/2	1/2	1-1/2

Check nuts are not included or available.

LAP LINKS—Fig. 785 Galvanized Wrought Steel

No.	Size Inches	Each	Inside Dimensions of Link Inches	No.	Size Inches	Each	Inside Dimensions of Link Inches
1 2 3	3/16 1/4 5/16	\$.16 .18 .30	1 x1/2 1-1/2x1/2 1-1/2x7/8	5 6	3/8 1/2	\$.45 .75	1-9/16x13/16 2 x1

"S" HOOKS-Fig. 680 Galvanized Wrought Steel

No.	Nominal Size Inches	Per 100	Length Overall Inches	Weight Per 100 Pounds
1 2	3/16 1/4	\$ 9.35 12.65	1-1/2 2	2-3/4
3 4	5/16 3/8	19.80 33.00	2-1/2 3	14-1/2 18-3/4




Fig. 390 HOOK AND EYE



Fig. 394 JAW AND JAW




Fig. 396






Fig. 459



Fig. 785





EBKING MARINE LAMP & DARDWARE GORP.



SCREW EYE BOLTS-Fig. 500

Without Shoulder - Galv. Drop Forged Steel - Large Eye

No.	Size Inches	Each	Inside Diam. Eye Inches	Galv. Weight Per 100 in Lbs.
1	1/4x2	\$.60	1/2	6
2	5/16x2-1/4	.75	5/8	9
3	3/8×2-1/2	.80	3/4	16
4	1/2x3-1/4	1.15	1	35

NUT EYE BOLTS-Fig. 523

Galv. Drop Forged Steel Or Bronze - Large Eye Sizes are diameter and length of shank.



With Shoulder - Fig. 523



Fig. 622



Fig. 623



Fig. 624

No.	Size Inches	Galv. Each	Plain Bronze Each	Inside Diam. Eye Inches	Galv. Weight Per 100 in Lbs.
1	1/4 x2	\$.64	\$1.60	1/2	7
2	1/4 x4	.75	1.80	1/2	10
3	5/16x2-1/4	.80	2.15	5/8	13
4	5/16x4-1/4	.93	2.40	5/8	17
5	3/8 x2-1/2	.88	2.70	3/4	21
6	3/8 x4-1/2	1.05	3.10	3/4	27
7	1/2 x3-1/4	1.25		1	45
8	1/2 x6	1.70		1	65

SWIVELS-Fig. 622 **Drop Forged Steel**

No.	Size Inches	Galv. Each	Length Inches	Width Inside Inches	Weight Each in Lbs.
1	1/4	\$1.98	3-3/8	3/4	1/4
2	5/16	2.10	4-1/8	15/16	3/8
3	3/8	2.70	5-1/4	1-3/8	3/4
4	1/2	3.40	6-3/16	1-1/2	1-1/4

SWIVEL WITH JAW END-Fig. 623 **Drop Forged Steel**

No.	Size Inches	Galv. Each	Length Inches	Width Between Jaws Inches	Inside of Bail Inches	Weight Each in Lbs.
1	1/4	\$2.70	4	9/16	1-1/8 x 15/16	3/8
2	5/16	2,70	4-1/8	9/16	1-1/4 x1	1/2
3	3/8	3.45	5	5/8	1-5/16x1-1/16	3/4
4	1/2	4.30	6	13/16	1-9/16x1-1/16	1-3/8

SWIVELS-Fig. 624 Galvanized Malleable Iron Or Bronze

No.	Galv. Each	Plain Bronze Each	Size Inches	I.D. Eye Inches	Inside Width Swivel Inches	Overall Length Inches	Weight Per 100 in Lbs.
0	\$.37	\$.95	3/16	1/4	1/4	1-5/8	2-3/4
1	.40	.95	3/16	5/16	3/8	1-3/4	4
2	.53		1/4	3/8	7/16	2-1/8	7-1/2
3	.74		1/4	7/16	1/2	2-1/2	10
4	1.05		5/16	1/2	9/16	3-1/4	19-1/2
5	1.38		3/8	5/8	3/4	3-1/2	24-1/2

PERKINS MARINE LAMP & DARDWARE GORP.

PAINT SCRAPER SET-Fig. 1015

Set consists of handle with 3 blades illustrated, and nut to change and attach blades.

Packed, 1 set to a box.

No. 1 Blade, Triangular-2-3/8x2-3/8 inches. No. 2 Blade, Triangular-3x3 inches No. 3 Blade, Oval-2-1/2x1-1/4 inches.

Length Handle-8-1/2 inches. Weight Per Set, 9 Ounces

Per Set - \$6.00

DOUBLE END SCRAPERS-Fig. 1175 Fine Grade Tool Steel - Heat Treated

Each	Length Inches	Width Inches	Thick- ness Inches	Width Blade Inches	Weight Pounds
\$2.00	15	1	1/4	1-3/4	1

CAULKING IRONS-Fig. 307 Malleable Iron

Size No.	Per Dozen	Thickness Inches	Length Inches	Width Blade Inches	Weight Per Dozen in Lbs.
00	\$37.20	1/32	5	2	7-1/2
0	37.20	1/16	5-5/8	2-1/2	7-1/2
1	37.20	1/8	5-7/8	2-1/4	7-1/2
0					

Weight Per Dozen in Pounds 2

> Weight Pounds 1/2 5/8

1 2-1/4 2-1/4

Standard Package, 1 Dozen.

SAIL MAKERS PALMS-Fig. 411 Hide Mounted - Right Hand Only

Per Dozen	
\$31.80	

Standard Package, 1 Dozen.

MARLINE SPIKES—Fig. 921 Polished Steel — For Wire Rope

Polished	Steel -	- For	Wire	Rope

Length		
Length Inches	Each	
10	\$ 6.35	
12	6.60	
14	8.25	
16	9.65	
18	11.25	

+

MAPLE HAND FIDS-Fig. 923

For use in splicing ropes and light flexible cables, has a rounded end for hand use; varnished finish.

No.	Each	Size Inches	Weight Per Dozen Pounds
0	\$2.00	12x1-3/4	5-1/4
1	2.20	14x1-3/4	5-1/4
2	2.50	16x2	6-3/4
3	2,95	18x2	6-3/4
4	4.35	20x2-1/4	12




Fig. 1175



Fig. 411



Fig. 921



Fig. 307

Fig. 923

MABUNE LAMP & DABDWABE GOB R





Fig. 928



RIM LATCH SETS-Figs. 928 & 930

Zamak Die Casting - Chromium Plated

With round knob and lever handle, no keys. Locked by thumb bolt inside. For doors 3/4 to 1-1/2 inches.

Fig. 928-Regular Bevel With Box Strike.

Fig. 930-Reverse Bevel With Flush Strike.

Per Set \$10.50	Size Case Inches 2-1/8x1-3/4	Size Escutcheon Inches 4-3/8x1-1/4	Diameter Knob Inches 1-3/4	Backset Inches 1-3/8	Weight Pounds 3/4
--------------------	---------------------------------------	---	-------------------------------------	----------------------------	-------------------------

- ¥ ---

NEW RIM LOCK SETS-Figs. 918 & 919

Zamak Die Casting - Chromium Plated

Five disc tumbler type with dead bolt for inside. With round knob and lever handle, two keys. For doors 3/4 to 1-1/2 inches.

Fig. 918-Regular Bevel With Box Strike.

Fig. 919-Reverse Bevel With Flush Strike.

Per Set \$16.50	Size Case Inches 3-7/8x2	Size Escutcheon Inches 4-3/8x1-1/4	Diameter Knob Inches 1-3/4	Backset Inches 1-3/8	Weight Pounds 1-1/4
--------------------	-----------------------------------	---	-------------------------------------	----------------------------	---------------------------

+

"PICK PROOF" MORTISE LOCK SET-Fig. 920 Cylinder Type - Pin Tumbler - All Cast Brass - Chromium

Plated - Reversible - Two Kevs

A good sturdy lock design and built for marine use and the better class craft. For doors 3/4 to 1-3/8 inches thick. Backset 1-5/8 inches.

Size Size Si Case Facing Escut Per Set Inches Inches Inches Inches 1 \$36.25 3x2-1/8 4-1/2x11/16 4x1-	es Inches Pounds
--	------------------



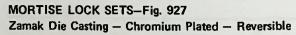


Fig. 927





Five disc tumbler type with dead bolt for inside. With round knob and lever handle, two keys. For door 1 to 1-1/2 inches thick. Backset 1-3/8 inches.

Per Set \$14,50	Size Case Inches 2-3/4x2	Size Facing Inches 4x13/16	Size Escutcheon Inches 4-3/8x1-1/4	Diameter Knob Inches 1-3/4	Weight Pounds 1-1/4
--------------------	-----------------------------------	-------------------------------------	---	-------------------------------------	---------------------------

MORTISE LATCH SETS-Fig. 960

Zamak Die Castings - Chromium Plated - Reversible

Locked by dead bolt inside, no keys, with round knob and lever handle. For door 1 to 1-1/2 inches thick. Backset 1.3/8 inches.

Per Set Inches Inches Inches \$10,25 2-1/4x1-13/16 3-1/2x13/16 4-3/8x1-1/4	Knob Inches 4 1-3/4	Weight Pounds 1	
--	---------------------------	-----------------------	--

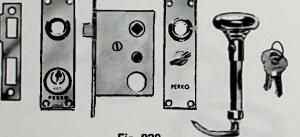


Fig. 920



PERKINS MARINE LAMP & HARDWARE GORP. 139

an a					
3	11- 1- 1- 17 TO- 1		NT-SAL		
TUBULAR LATCH	SETS-Fig. 567				D Dec 9
Brass - For Small	Cabin Doors – W	ith Screws -	Polished		CT C
Or Chromium Plate	d				
Polished Chromium	For Thickness S	ize Size	Back-		
Brass Plated Each Each	Doors Escui	tcheon Knob ches Inches	set Inches		
\$8.50 \$12.75		1-1/2 2-1/16			
					الشريب الم
ONE-WAY NIGHT	OR SAFETY LATO	CH-Fig. 948			
Zamak Die Cast	ing — Chromium	Plated - Wit	h Sliding	0	Fig. 567
Safety Catch	Dimensions				
	Without Strike	Weight			
Each \$4,25	Inches 2-1/8x1-3/4	Ounces 5		PERKO	
Standard Package,		5		0 0	01
Standard Fackage,					
CUPBOARD TURN	S-Eig 1105			Fig. 948	
Wrought Brass	10 - 1 ig. 1100				
Furnished complete	with scrown				
	Dim	ensions			
Brass P	lated S	ithout trike	Weight		
		nches 6x1-1/2	Ounces 4		A A A A A A A A A A A A A A A A A A A
Standard Package, 1					
	4			0 0 0	
0110000000	*				Fig. 1105
CUPBOARD TURI	NS-Fig. 949				
Cast Brass		Dimensions			
Polished Brass	Chromium Plated	Without Strike	Weight		
No. Each 1 \$5.25	Each \$6.30 1	Inches -3/4x1-1/16	Ounces 4	0 0 0	
2 6.60		-1/4×1-9/16	ż	Fig. 949	
Standard Package,	10 Pieces.				
	*				0 0 0
	PBOARD TURNS-	_			
	- Chromium Plated				
High Quality in De	sign and Smooth Op	eration			PERKO
	Dimensions Without				0 0 0
Each	Strike	Weight Ounces			
\$4.25	2-1/8×1-3/4	5			Fig. 978
Standard Package, 1	0 Pieces.				
	*				
CUPBOARD CAT	CHES-Fig. 1102				
Die Cast Zamak -					
was Earlier				0 0 0	
	Dimensions Without Strike	Weight			
Each	Inches	Ounces			
\$4.00	1-1/2x1-3/8	3		0 0 0	
Standard Package, 1 Supplied complete v	0 Pieces. vith flush and 3/8 inc	h offset strike.		Fig. 1102	
	*				
CUPBOARD BOLT	-Fig. 1101				
Die Cast Zamak -	Dimensions				
	Without Strike	Weight			
Each	Inches	Ounces			0_0
\$2.50	1-1/2×1-1/2	2			F' 4404
Standard Package,	10 Pieces.				Fig. 1101

erking marine lamp & hardware corp






Fig. 1053













IMPROVED BARREL BOLTS-Fig. 947 Pressure Cast Silicon Bronze

No.	Polished Each	Chromium Plated Each	Length Rod Inches		ize Base Nithout Strike Inches	Weight Ounces
1	\$3.30	\$3.50	2.1/2	2-1	/2×1-3/16	3-3/4
2	3.55	3.75	3	3	x1-1/4	4
3	3.90	4.20	4	4	x1-3/8	5
Star	ndard Packa	ge, 5 Pieces.				

SHIP BOLTS-Fig. 1053 Pressure Cast Silicon Bronze

Burnished Each	Polished Each	Chromium Plated Each	Size Without Strike Inches	Weight Ounces
\$3.15	\$3.60	\$4.15	2-3/8×1-1/4	1.3/4
Standard P	ackage, 5 Pi	eces.		

CABIN DOOR HOOKS-Fig. 956

Pressure Cast Silicon Bronze

- Hi	th. bok n.	Polished Bronze Each	Chromium Plated Each	Wt. Ozs.	Lgth. Hook In.	Polished Bronze Each	Chromium Plated Each	Wt. Ozs.
1-	1/2	\$1.95	\$2.10	1	3-1/2	\$2.15	\$2.40	2-1/2
2		1.95	2.10	1-1/2	4	3.00	3.20	3
2-	1/2	2.00	2.15	1-3/4	5	3.20	3.70	3-1/2
3		2.10	2.25	2	6	3.40	4.00	5

Standard Package, 10 Pieces.

CABIN DOOR HOOKS-Fig. 957

Double Jointed - Cast Brass

No.	Length Overall Inches	Polished Brass Each	Chromium Plated Each	Weight Ounces
1	2-1/2	\$4.75	\$5.80	2-1/2
2	3-1/2	5.60	6.80	3

- * -

Standard Package, 5 Pieces.

CABIN DOOR HOOKS-Fig. 1199

Zamak Die Castings - Chromium Plated

No.	Length Hook Inches	Each	Weight Ounces
1	1-3/4	\$1.15	1-1/4
2	2-1/4	1.20	1-3/8
3	3	1.25	1-1/2
4	4	1.30	1-3/4

Standard Package, 20 Pieces.

MODERN DESIGN CABIN DOOR HOOKS-Fig. 1287 Patent Applied for #75,268

Zamak Die Castings - Chromium Plated

No.	Length Hook Inches	Each	Dimensions Eye Plate Inches	Weight Ounces
1	2	\$1.15	1-1/4x11/16	1-1/4
2	2-1/2	1.20	1-1/4x11/16	1-1/2
3	3	1.25	1-1/4x11/16	1-3/4

*-

Standard Package, 20 Pieces.

DOOR STOP AND HOLDER-Fig. 574

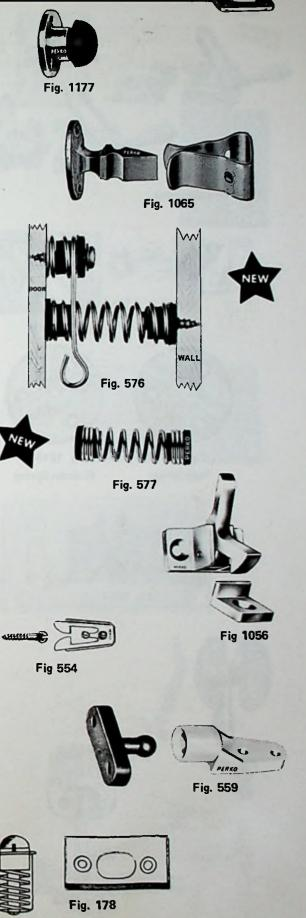
Pressure Cast Silicon Bronze

No.	Polished Each	Chromium Plated Each	Length Inches	Diameter Base Inches	Weight Ounces
1	\$7.50	\$8.00	2-3/8	1-3/4	4-1/2
2	7.70	8.25	3-1/4	1-3/4	5-1/2

Standard Package, 5 Pieces.

Perkins marine lamp & hardware corp.

Rubber Bur	mper with	Zamak Die Ca	st Holder -	Chromium
Plated	-		Standard	
Each	Diameter Inches	Length Inches	Package	Weight Ounces
\$1.15	1-1/4	1	10	1
		*		
DOOR HOL	DERS-Fig			
Stainless Ste	el Clip — C	hromium Plate		
	Base of Arrow	Base of Clip	Projec- tion	Weight
	Inches	Inches	Inches	Ounces
2.75 1-	5/8×3/4	1-3/8x7/16	1-3/4	2
Standard Pac	kage, 10 Se	ets.		
		*		
NEW DOOR	STOP AN	D HOLDER-F	ıg. 576	
Stainless Ste	el No. 316	18-12 - Chron	nium Plated.	
Designed for	marina	a _ holds dee	r firmly in n	
oose parts	to rattle	e – holds doo or mar finish	of door or	hulkhead
		Steel Mountin		Duikiledu.
			•	
Each Complete	Projection Inches	Weight Ounces	Standard Package	
\$3.00	2-1/2	1-3/4	5	
IEW DOOD	STOR E			
NEW DOOR	STOP-Fig	. 5//		
Stainless Stee	el No. 316	18-12 - Chron	nium Plated	
	Projection	Weight	Standard	
Each	Inches	Ounces	Package	
	Liches 2-1/2			
		Ounces 3/4	Package	
51.60	2-1/2	Ounces 3/4	Package	
51.60	2-1/2	Ounces 3/4	Package	
ELBOW CAT	2-1/2 TCHES—Fig	Ounces 3/4	Package 5	
ELBOW CAT	2-1/2 TCHES—Fig Casting — Cl Size	ounčes 3/4 ★ . 1056 hromium Plated	Package 5	
ELBOW CAT	2-1/2 TCHES—Fig Casting — Cl	ounčes 3/4 . 1056 hromium Platec e Stand	Package 5 d Jard Weig	ght
ELBOW CAT	2-1/2 FCHES—Fig Casting — Cl Size Bas	ounčes 3/4 ★ 1056 hromium Plated e e stand Packi	Package 5 d lard Weig age Oun	unt ces
ELBOW CAT Zamak Die C Each	2-1/2 TCHES—Fig Casting — Cl Sizz Bas Inch	ounčes 3/4 ★ 1056 hromium Plated e e stand Packi	Package 5 d lard Weig age Oun	pht ces
ELBOW CAT Camak Die C Each \$1.75	2-1/2 TCHES—Fig Casting — Cl Size Bas Inch 1-1/8x	ounces 3/4 ★ 1056 hromium Plated e Stand es Stand 9/16 25 ★	Package 5 dard Weig age Oun 5 3/4	unt ces
ELBOW CAT Camak Die C Each \$1.75	2-1/2 TCHES—Fig Casting — Cl Size Bas Inch 1-1/8x	ounčes 3/4 ★ 1056 hromium Plated e e stand Packi	Package 5 dard Weig age Oun 5 3/4	unt ces
ELBOW CAT Zamak Die C Each \$1.75	2-1/2 TCHES-Fig Casting - Cl Size Bas Inch 1-1/8x OOR CATE	ounces 3/4 ★ . 1056 hromium Plated e Stand Packs 9/16 25 CHES—Fig. 554	Package 5 d lard Weig age Oun 5 3/4	pht ces 4
ELBOW CAT Zamak Die C Each \$1.75 'FLEXA'' D White Nylon	2-1/2 TCHES-Fig Casting - Cl Size Bass Inch 1-1/8xt DOOR CATE Catch -	ounces 3/4 ★ 1056 hromium Plated e Stand es Stand 9/16 25 ★	Package 5 d lard Weig age Oun 5 3/4 Spring - W	ont ces 4 ith Brass,
ELBOW CAT Zamak Die C Each \$1.75 'FLEXA'' D White Nylon	2-1/2 TCHES-Fig Casting - Cl Size Bass Inch 1-1/8xt DOOR CATE Catch -	ounces 3/4 . 1056 hromium Plated e Stand e Stand e Stand Packa 9/16 25 CHES-Fig. 554 Stainless Steel /s - Positive Gr	Package 5 d lard Weig age Oun 5 3/4 Spring - W	ont ces 4 ith Brass,
ELBOW CAT ELBOW CAT Camak Die C Each \$1.75 'FLEXA" D White Nylon Chromium P	2-1/2 TCHES-Fig Casting - Cl Siz Bas Inch 1-1/8x OOR CAT(Catch - lated Screw Length	ounces 3/4 . 1056 hromium Plated e Stand e Stand e Stand g/16 25 CHES—Fig. 554 Stainless Steel /s — Positive Gr Length Ball Head	Package 5 d lard Weig age Oun is 3/4 i s 3/4 i Spring — W rip — 18 Pour	ith Brass, and Pull
ELBOW CAT Camak Die C Each \$1.75 'FLEXA" D White Nylon Chromium P Each	2-1/2 TCHES-Fig Casting - Cl Siz Bas Inch 1-1/8xt OOR CATC Catch - lated Screw	Ounces 3/4 ★ 1056 hromium Plated e Stand es Packs 9/16 25 CHES—Fig. 554 Stainless Steel /s - Positive Gi Length	Package 5 d lard Weig age Oun 5 3/4 Spring - W	ont ces 4 ith Brass,
ELBOW CAT Zamak Die C Each \$1.75 'FLEXA'' D White Nylon Chromium P Each	2-1/2 TCHES-Fig Casting - Cl Size Bass Inch 1-1/8x 000R CATO Catch - lated Screw Length Catch -	Ounces 3/4 ★ a. 1056 hromium Plated e Standes 9/16 25 CHES—Fig. 554 Stainless Steel Js — Positive Gi Length Ball Head Screw	Package 5 d lard Weig age Oun 5 3/4 Spring — W rip — 18 Pour Standard	ith Brass, d Pull Weight
ELBOW CAT Lamak Die C Each \$1.75 'FLEXA'' D White Nylon Chromium P	2-1/2 TCHES-Fig Casting - Cl Siz Bas Inch 1-1/8x OOR CATO Catch - lated Screw Length Catch - Inches	Ounces 3/4 ★ 1056 hromium Plated e Stand e Stand e Stand Packa 9/16 25 CHES-Fig. 554 Stainless Steel /s - Positive Gr Ball Head Screw Inches 3/4	Package 5 d lard Weig oun 5 3/4 Spring — W rip — 18 Pour Standard Package	ith Brass, defined Pull Weight Ounces
ELBOW CAT Lamak Die C Each \$1.75 'FLEXA'' D White Nylon Chromium P	2-1/2 TCHES-Fig Casting - Cl Siz Bas Inch 1-1/8x OOR CATO Catch - lated Screw Length Catch - Inches	Ounces 3/4 ★ a. 1056 hromium Plated e Standes Packs 9/16 25 CHES—Fig. 554 Stainless Steel /s - Positive Gr Length Ball Head Screw Inches	Package 5 d lard Weig oun 5 3/4 Spring — W rip — 18 Pour Standard Package	ith Brass, defined Pull Weight Ounces
ELBOW CAT Zamak Die C Each \$1.75 'FLEXA'' D White Nylon Chromium P Each complete \$.60	2-1/2 TCHES-Fig Casting - Cl Siz Bas Inch 1-1/8xt OOOR CATO O Catch - lated Screw Length Catch * Inches 1-3/16	ounces 3/4 . 1056 hromium Plated e Stand e Stand e Stand y16 25 CHES-Fig. 554 Stainless Steel /s - Positive Gr Length Ball Head Screw Inches 3/4	Package 5 d lard Weig oun is 3/4 Spring – W rip – 18 Pour Standard Package 25	ith Brass, defined Pull Weight Ounces
ELBOW CAT ELBOW CAT Zamak Die C Each \$1.75 'FLEXA'' D White Nylon Chromium P Each Complete \$.60 'POLYDEL''	2-1/2 TCHES-Fig Casting - Cl Siz Bas Inch 1-1/8x1 OOOR CATO Catch - lated Screw Length Catch - Inches 1-3/16	Ounces 3/4 ★ 1056 hromium Plated e Stand es Stand Packs 9/16 25 CHES—Fig. 554 Stainless Steel /s - Positive Gr Ball Head Screw Inches 3/4 ★ ATCHES—Fig. 5	Package 5 d d d age Oun 5 3/4 Spring — W rip — 18 Pour Standard Package 25	ith Brass, ad Pull Weight Ounces 1/4
ELBOW CAT ELBOW CAT Zamak Die C Each \$1.75 'FLEXA'' D White Nylon Chromium P Each Complete \$.60 'POLYDEL'' Grey Delrin	2-1/2 TCHES-Fig Casting - Cl Siz Bas Inch 1-1/8x1 OOOR CATO Catch - lated Screw Length Catch - Inches 1-3/16 TOOOR CA Ball Stud	ounces 3/4 . 1056 hromium Plated e Stand e	Package 5 d d age Oun 3/4 Spring — W rip — 18 Pour Standard Package 25 559 e Catch — Ho	ith Brass, ad Pull Weight Ounces 1/4
ELBOW CAT Zamak Die C Each \$1.75 'FLEXA'' D White Nylon Chromium P Each Complete \$.60 'POLYDEL'' Grey Delrin Firmly in Pla	2-1/2 TCHES-Fig Casting - Cl Siz Bas Inch 1-1/8xt OOOR CATO Catch - lated Screw Length Catch - Inches 1-3/16 TOOOR CA Ball Stud ace Against Stud	ounces 3/4 3/4 a. 1056 hromium Plated e Stand e Stand e Stand e Stand stainless Steel /s – Positive Gr Length Ball Head Screw Inches 3/4 ATCHES-Fig. 554 CHES-Fig. 554 Stainless Steel Ball Head Screw Inches 3/4	Package 5 d lard Weig oun is 3/4 Spring — W rip — 18 Pour Standard Package 25 559 e Catch — Ho Motion	ith Brass, ad Pull Weight Ounces 1/4
ELBOW CAT Lamak Die C Each \$1.75 FLEXA" D White Nylon Chromium P Each Somplete \$.60 POLYDEL" Grey Delrin Firmly in Pla	2-1/2 TCHES-Fig Casting - Cl Size Bass Inch 1-1/8xt 00OR CATO 1 Catch - lated Screw Length Catch * Inches 1-3/16 TOOR CA Ball Stud ace Against Size	Ounces 3/4 ★ 1056 hromium Plated e Stand e Stander 9/16 25 CHES—Fig. 554 Stainless Steel /s — Positive Gi Ball Head Screw Inches 3/4 ★ ATCHES—Fig. 5 – Polyethylene Vibration and Size	Package 5 d lard Weig age Oun 5 3/4 Spring — W rip — 18 Pour Standard Package 25 559 e Catch — Ho Motion Standard	ith Brass, ad Pull Weight Ounces 1/4
Each \$1.75 "FLEXA" D White Nylon Chromium P Each Complete \$.60 "POLYDEL" Grey Delrin Firmly in Pla	2-1/2 TCHES-Fig Casting - Cl Size Bass Inch 1-1/8x 00OR CATO 0 Catch - lated Screw Length Catch - lated Screw Length Catch - 1-3/16 TOOOR CA Ball Stud ace Against Size Inches	Ounces 3/4 ★ 1056 hromium Plated e s Stand s Packa 9/16 25 CHES—Fig. 554 Stainless Steel vs — Positive Gu Ball Head Screw Inches 3/4 ★ ATCHES—Fig. 5 — Polyethylene Vibration and Catch Size Inches	Package 5 d lard Weig age Oun 5 3/4 Spring — W rip — 18 Pour Standard Package 25 559 e Catch — Ho Motion Standard Package	ith Brass, ad Pull Weight Unces 1/4 Uds Door Weight Per 100 Pounds
ELBOW CAT Lamak Die C Each \$1.75 FLEXA" D White Nylon Chromium P Each Complete \$.60 POLYDEL" Grey Delrin Firmly in Pla	2-1/2 TCHES-Fig Casting - Cl Size Bass Inch 1-1/8xt 00OR CATO 1 Catch - lated Screw Length Catch * Inches 1-3/16 TOOR CA Ball Stud ace Against Size	Ounces 3/4 A. 1056 hromium Plated e e Stand s Packa 9/16 25 CHES—Fig. 554 Stainless Steel /s — Positive Gr Ball Head Screw Inches 3/4 ATCHES—Fig. 5 – Polyethylene Vibration and Catch Size Inches 1-3/8x7/8	Package 5 d lard Weig age Oun 5 3/4 Spring — W rip — 18 Pour Standard Package 25 559 e Catch — Ho Motion Standard	ith Brass, ad Pull Weight Ounces 1/4
ELBOW CAT Zamak Die C Each \$1.75 'FLEXA'' D White Nylon Chromium P Each Complete \$.60 'POLYDEL' Grey Delrin Firmly in Pla	2-1/2 TCHES-Fig Casting - Cl Siz Bas Inch 1-1/8x1 POOR CATO Catch - Iated Screw Length Catch * Inches 1-3/16 TOOOR CA Ball Stud ace Against Size Size Size Stud Size	Ounces 3/4 . 1056 hromium Plated e Stand e Stand e Stand e Stand e Stand e Stand e Stand Stainless Steel /s - Positive Gi Ball Head Screw Inches 3/4 	Package 5 d lard Weig age Oun 5 3/4 Spring — W rip — 18 Pour Standard Package 25 559 e Catch — Ho Motion Standard Package	ith Brass, ad Pull Weight Uds Door Weight Per 100 Pounds
ELBOW CAT Lamak Die C Each \$1.75 FLEXA" D White Nylon Chromium P Each Complete \$.60 POLYDEL" Grey Delrin Firmly in Pla	2-1/2 TCHES-Fig Casting - Cl Siz Bas Inch 1-1/8x1 POOR CATO Catch - Iated Screw Length Catch * Inches 1-3/16 TOOOR CA Ball Stud ace Against Size Size Size Stud Size	Ounces 3/4 . 1056 hromium Plated e Stand e Stand e Stand e Stand e Stand e Stand e Stand Stainless Steel /s - Positive Gi Ball Head Screw Inches 3/4 	Package 5 d lard Weig age Oun 5 3/4 Spring — W rip — 18 Pour Standard Package 25 559 e Catch — Ho Motion Standard Package	ith Brass, ad Pull Weight Unces 1/4 Uds Door Weight Per 100 Pounds
ELBOW CAT Zamak Die C Each \$1.75 'FLEXA'' D White Nylon Chromium P Each Complete \$.60 'POLYDEL' Grey Delrin Firmly in Pla	2-1/2 TCHES-Fig Casting - Cl Siz Bas Inch 1-1/8x1 OOOR CATO Catch - lated Screw Length Catch - lated Screw Length Catch - Inches 1-3/16 TOOOR CA Ball Stud ace Against Size Inches All Stud Size Stud Size Stud Size CATCHES-	Ounces 3/4 3/4 a. 1056 hromium Plated e Stand e Stand e Stand stanless Steel /s – Positive Gr Length Ball Head Screw Inches 3/4 ATCHES-Fig. 554 CHES-Fig. 554 Stainless Steel Screw Inches 3/4 - Polyethylene Vibration and Catch Size Inches 1-3/8x7/8 - Fig. 178	Package 5 d lard Weig age Oun 5 3/4 Spring — W rip — 18 Pour Standard Package 25 559 e Catch — Ho Motion Standard Package	ith Brass, ad Pull Weight Unces 1/4 Uds Door Weight Per 100 Pounds




141

Per Set - \$.35

Standard Package, 25 Sets.

EBKING MABINE LAMP & DABDWABE GOBP



Angle Mounting

142







Fig. 1216 With Spring

Fig. 1216-B Without Spring



Fig. 1051



Fig. 1064



HATCH HOLD-DOWN CLAMPS-Figs. 1112 & 1113

Pressure Cast Silicon Bronze - Polished Chromium Plated

An excellent item with many uses, on hatch covers, windshields, windows, bait and fish boxes, etc.

Fig.	Each	Length Inches	Width	Standard Package	Weight Ounces
1112	\$7.15	3	1-1/2	5	5-1/2
1113	7.15	2-1/2	1-1/2	5	5-1/2

ANTI-RATTLE DOOR OR HATCH FASTENER-Fig. 1108 Pressure Cast Silicon Bronze

÷

Burnished Each	Polished Each	Chromium Plated Each	Size Base Inches	Standard Package	Weight Ounces
\$5.75	\$6.60	\$7.50	2-3/4×1-3/4	5	4
Has 1/4 in	ch hole in l	ever for padl	ock.		

*-----

SPRING TYPE DOOR BUTTON-Fig. 1216

Zamak Die Casting - Chromium Plated

Eliminates rattling doors. Phosphor bronze coil spring under knob holds button snugly against the plate. Nylon tips under button prevent marring of chrome surface. Drilled and countersunk for #6 screw.

Fig. 1216 Fig. 1216-B	Each \$1.55 1.50	Plate Diameter Inches 1-11/16 1-11/16	Width Less Keeper Inches 1-3/16 1-3/16	Standard Package 10 10	Weight Ounces 1-1/2 1-1/2
--------------------------	------------------------	---	--	---------------------------------	------------------------------------

FLUSH RING CATCHES-Fig. 1051

Die Cast Zamak – Chromium Plated – Phosphor Bronze Spring

Each \$3.00	Size Inches 1-3/4x1-3/8	Standard Package 10	Weight Ounces 1-1/2
----------------	-------------------------------	---------------------------	---------------------------

CABINET LATCHES-Fig. 1064

Cast Brass – Chromium Plated

With flush striking plate and brass pin, spring closing. Made either right or left hand.

Each \$3.80	Length Overall Inches 2-3/8	Length Lever Inches 1-3/4	Standard Package 5	Weight Ounces 1-3/4

Specify right or left hand.

REFRIGERATOR FASTENERS-Fig. 1063

Cast Brass - Chromium Plated

Made either right or left hand with flush striking plate. Holds door without strain on the rivet. Has brass pin. Illustration shows right hand.

Length Overall Each Inches \$7.00 4-11/16	Size Lever Inches 3-9/16	Standard Package 5	Weight Ounces 6-1/2
--	-----------------------------------	--------------------------	---------------------------

Specify right or left hand.

Fig 1063

erking marine lamp & Dardware Corp.

10

12

14



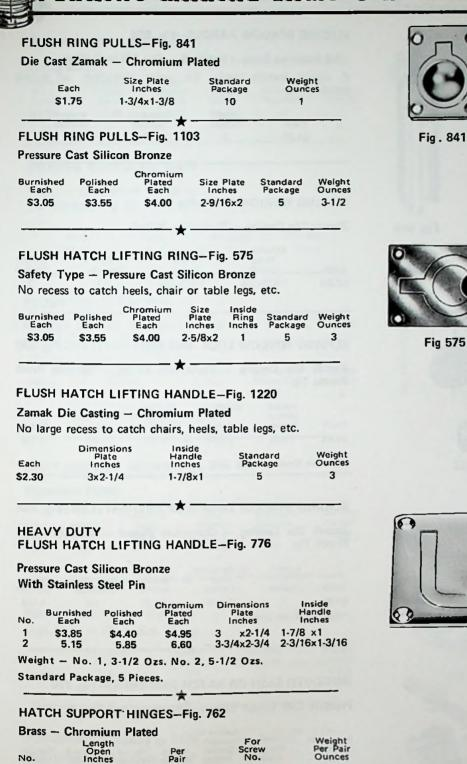




Fig. 1103



Fig 575





Fig. 1220






Fig. 797

- * HATCH ADJUSTERS-Fig. 797

10

12

14

1

2

3

Chromium Plated - Improved With Stop Teeth in Back of Slide.

\$10.45

10.75

11.00

Chromium Plated Each \$9.00	Length Arm Inches 10	Length Adjust- ment Inches 9-1/2	Length Slide Inches 10-3/4	Weight Ounces 13
---	-------------------------------	--	-------------------------------------	------------------------





KINS MADING LAMP & DADDWADE GODP




Fig. 954

SLIDING WINDOW HANDLE-Fig. 954

18-8 Stainless Steel - Polished - For 1/4 Inch Glass

A useful handle made for easier operation of sliding windows.

Each	Length Inches	Standard Package	Weight Ounces
\$1.20	3	10	1

SLIDING WINDOW STOP-Fig. 935

Zamak Die Casting - Chromium Plated

Each	Mounting Plate Inches	Stopping Plate Inches	Standard Package	Weight Ounces
\$2.00	1-7/8x3/4	1-1/2x3/4	10	2

SLIDING WINDOW LOCK AND ANTI RATTLER-Fig. 937

Zamak Die Casting - Chromium Plated - Bakelite Knob **Plastic Tip**

Each	Height Overall Inches	Mounting Plate Inches	*Length Screw Inches	Standard Package	Weight Ounces
\$1.95	1-5/8	1×5/8	1-1/8	10	1-1/4

*Between Knob and Tip

SLIDING WINDOW LOCK AND ANTI-RATTLER-Fig. 934

Zamak Die Casting - Chromium Plated - Bakelite Knob **Plastic Tip**

Each	Height Overall Inches	Dimensions Base Inches	*Length Screw Inches	Standard Package	Weight Ounces
\$1.65	1	2x5/8	1-1/8	10	1-1/4

IMPROVED SASH OR HATCH FASTENERS-Fig. 770

Pressure Cast Silicon Bronze - Stainless Steel Pin

	Width Inches 1-5/8	Length Thread Inches 2-1/4	Standard Package 10	Weight Ounces 6
--	--------------------------	-------------------------------------	---------------------------	-----------------------

TABLE LEG FASTENERS-Fig. 719

Brass - For Fastening Table Leg To Deck

Burnished Each \$2.75	Chromium Plated Each \$4.15	Length Angle Inches 1-3/8	Width Angle Inches	Standard Package 10	Weight Ounces 3
------------------------------------	--------------------------------------	------------------------------------	--------------------------	---------------------------	-----------------------



Fig. 935











Fig. 719

verking marine lamp & Dardware Corp.

145



Pressed Brass

Polished Brass Each	Chromium Plated Each	Width Overall Inches	Width Inside Inches	Standard Package	Weight Ounces
\$1.35	\$1.75	3-7/16	2-5/16	10	1

DRAWER KNOBS-Fig. 925

Brass - Chromium Plated -For Drawers Up To 1-1/8" Thick

Each	Diameter	Standard	Weight
	Inches	Package	Ounces
\$1.15	1	10	1-1/2

÷

FLUSH PULLS-Fig. 1110

Die Cast Zamak - Chromium Plated - For Drawers, Sash Or **Sliding Doors**

Each	Dimensions Overall Inches	Depth Inches	Standard Package	Weight Ounces
\$2.25	3-11/16x1-11/16	7/16	10	3

Inside recessed for finger grip as illustrated.

COAT AND HAT HOOKS-Figs. 959 & 975

Chromium Plated

Fig.	Each	Projection Inches	Width Base Inches	Standard Package	Weight Ounces
959	\$1.00	2.1/4	1-3/16	10	1-3/4
975	.55	2	1-3/16	10	1

÷

WARDROBE	HOOK-Fig. 635
Cast Brass -	Chromium Plated

Each	Projection	Width	Standard	Weight
	Inches	Inches	Package	Ounces
\$1.00	1-3/4	1-1/4	10	1-1/2

WARDROBE HOOK-Fig. 1106	
Cast Brass - Chromium Plated	

Each	Projection	Width Base	Standard	Weight
	Inches	Inches	Package	Ounces
\$1.00	1	1-3/16	10	1-1/2

UTILITY HOOK-Fig. 610

Cast Brass - Chromium Plated

Each	Projection	Width Base	Standard	Weight
	Inches	Inches	Package	Ounces
\$.80	1-1/8	1-3/16	20	1







Fig. 925



Fig. 1110



Fig. 635

Fig. 959 Bronze Fig. 975 Zamak




Fig. 610



Fig. 1106

EBKINS MABINE LAMP & DABDWABE GOBF





BUTT HINGES-Fig. 1293

Zamak Die Castings - Chromium Plated Stainless Steel Removable Pin and Nylon Spacers -Smooth Operation Ear

No.	Per Pair	Size Open Inches	Screw No.	Per Pair Ounces
1	\$2,20	1-1/2x1-1/2	8	2
2	2,30	2 x1-1/2	8	2-1/2
3	2,45	2 x2	8	3
4	2,55	2-1/2x2	8	4-1/2
5	3,10	2-1/2x2-1/2	8	5
6	3,45	3 x3	10	7-1/2

Weight

Standard Package, 5 Pairs.

BRONZE BUTT HINGES-Fig. 952

Pressure Cast Silicon Bronze - Very Strong Stainless Steel Removable Pin

Finish Plated Size Open Screw Pe No. Per Pair Per Pair Inches No. O	unces
1 \$3.15 \$4,15 1-1/2x1-1/4 8	2
2 3.25 4.25 1-1/2×1-1/2 8	2-1/2
3 3.65 4.95 2 x1-1/2 8	2-3/4
4 4.20 5.60 2 x2 8	ŧ
5 4.70 6.05 2-1/2x2 8	5
6 5.40 6.90 2-1/2×2-1/2 8	5-3/4
7 6.90 8.55 3 x3 10	9-1/2

Standard Package, 5 Pairs.

STRAP HINGES-Fig. 120

Pressure Cast Silicon Bronze - Stainless Steel Pin

No.	Burnished Per Pair	Chromium Plated Per Pair	Length Open Inches	Width At Pin Inches	Weight Per Pair Ounces
1	\$4.50	\$ 6.60	4	1-1/16	4
2	5.25	7.45	6	1-1/8	6
3	7.50	10.80	8	1-3/16	14

· ★ ·

Standard Package, 5 Pairs.

SHORTSIDE STRAP HINGES-Fig. 122

Pressure Cast Silicon Bronze - Stainless Steel Pin

Length Open Inches 4-7/8	Burnished Per Pair \$4.80	Polished Bronze Per Pair \$7.15	Chromium Plated Per Pair \$8.00	Width Inches 1-1/8	Weight Per Pair Ounces 5
Dimension	"A" to Cen	ter of Pin 2'			

Screw Size No. 10 - Standard Package, 5 Pairs.

"T" HINGES-Fig. 197

Cast Bronze - Stainless Steel Pin

No.	Burnished Per Pair	Chromium Plated Per Pair	Length Open Inches	Width Overall Inches	Weight Per Pair Pounds
1	\$ 5.20	\$10.75	4	2-1/8	1/2
2	6.35	12.00	6	3	7/8
3	10.45	17.45	8	3-7/8	1-1/2

Standard Package, 5 Pairs.




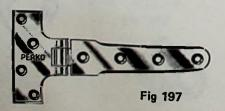


Fig. 952









EBKINS MARINE LAMP & DARDWARE CORP.

CUDDY DOOR HINGES-Fig. 808

Zamak Die	Castings	-	Chromium	Plated	 With	Stainless
Steel Pins						

Per Pair	Length	Extreme	For	Weight
	Open	Width	Screw	Per Pair
	Inches	Inches	No.	Ounces
\$3.20	3	1-1/2	8	3-1/2

Standard Package, 5 Pairs.

HEAVY DUTY CUDDY DOOR HINGES-Fig. 951-PC

Pressure Cast Silicon Bronze – 18-8 Stainless Steel Pin Great Strength – Fine Finish

No.	Length Open Inches	Burnished Per Pair	Chromium Plated Per Pair	Width Inches	For Screw No.	Weight Per Pair Ounces
1	3	\$4.20	\$5.85	1-1/2	8	3-1/2
2	4	4.50	6.60	1-1/2	8	5-1/2

Standard Package, 5 Pairs.

For 5 Inch Size See Fig. 951-SC.

HEAVY DUTY CABINET HINGES-Fig. 987

Surface Type – Pressure Cast Silicon Bronze 18-8 Stainless Steel Pin

No.	Length Open Inches	Burnished Per Pair	Chromium Plated Per Pair	Width Inches	For Screw No.	Weight Per Pair Ounces
1	2-1/4	\$4.15	\$5.75	1-1/2	8	3-1/2
2	2.3/4	4.25	6.00	1-1/2	8	4

÷

Dimension "A" - 9/16" Standard Package, 5 Pairs.

HEAVY DUTY CABINET HINGES-Fig. 988

3/8" Offset Type – Pressure Cast Silicon Bronze 18-8 Stainless Steel Pin

	Length		Chromium		For	Weight
	Open	Burnished	Plated	Width	Screw	Per Pair
No.	Inches	Per Pair	Per Pair	Inches	No.	Ounces
1	2-1/4	\$4 20	\$5.85	1.1/2	8	4
2	2-3/4	4.40	6.15	1-1/2	8	5
1	2-1/4	\$4.20	\$5.85	1-1/2	8	4

Dimension "A" - 11/16" Standard Package, 5 Pairs.

HEAVY DUTY SHORTSIDE HINGES-Fig. 999

Pressure Cast Silicon Bronze - 18-8 Stainless Steel Pin

Length Open Inches 3-1/2	Burnished Per Pair \$4.25	Chromium Plated Per Pair \$6.25	Width Inches 1-1/2	For Screw No. 8	Weight Per Pair Ounces 5
-----------------------------------	--	---	--------------------------	--------------------------	-----------------------------------


Dimension "A" - 1-5/16" Standard Package, 5 Pairs.

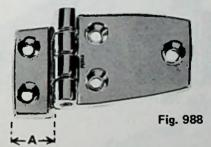



Fig. 808



Fig. 951-PC







EBKING MADINE LAMP & HADDWARE COBP.



Fig. 950 Stainless Steel Fig. 924 Brass



Fig. 951 SC



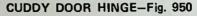
Fig. 1058



Fig. 768



Fig. 772



18-8	Stainless	Steel	-	Polished	-	Stainless	Steel	Pin
Thick	ness .075	Inches						

A good sturdy hinge strong enough for all doors but lightweight for cupboard and closet doors.

Per Pair \$2.90	Length Open Inches 3	Width Inches 1-1/2	Diam. Pin Inches 3/16	Standard Package 5 Pairs	Weight Per Pair Ounces 3

- 🛨 -

CUDDY DOOR HINGES-Fig. 924

Wrought Brass – Thickness .051 Inches – Stainless Steel Pin Polished Chromium

Brass Per Pair	Plated Per Pair	Length Open Inches	Extreme Width Inches	Standard Package	Weight Per Pair Ounces
\$2.10	\$2.40	3	1-1/2	10 Pairs	2-1/2

CAST BRONZE CUDDY DOOR HINGE-Fig. 951-SC

Traditional Style - Stainless Steel Pin

Burnished Per Pair	Chromium Plated Per Pair	Length Open Inches	Width Inches	For Screw No.	Weight Per Pair Ounces
\$3.30	\$6.95	5	1-1/2	8	7
Standard Pag	kage, 5 Pairs.				
Other Sizes	an Ein 951.PC				

*

Other Sizes see Fig. 951-PC

BUTTERFLY HINGES-Fig. 1058

Wrought Brass

	No.	Piain Brass Per Pair		Polished Brass Per Pair	Chromiur Plated Per Pair	
	1	\$.70		\$.90	\$1.50	
	2	1.00		1.20	2.40	
No.		Length Open Inches	Width at Pin Inches		Thickness Inches	Weight Per Pair Ounces
1		2-1/4	3/4		.040	1/2
2		3	1-1/16		.045	1-1/2
Standa	ard Pa	ckage, 20 Pairs.				

*

CABINET HINGES-Fig. 768

Brass - Chromium Plated - Offset Is 3/8 Inches

No.		Chromium Plated Per Pair	Size Open Inches	Gauge	Weight Per Pair Ounces
1	Flush	\$1.95	2-1/16x1-1/2	16	2
2	Offset	1.95	2-1/16x1-1/2	16	2
Stand	ard Packag	e, 10 Pairs.			

CABINET HINGES-Fig. 772

Brass – Chromium Plated – Flush Or Offset Complete with screws. Offset is 3/8 inch.

No.		Chromium Plated Per Pair	Size Open Inches	Gauge	Weight Per Pair Ounces
1	Flush	\$3.80	2x1-1/2	14	2-1/2
2	Offset	3.80	2x1-1/2	14	2-1/2
Stand	ard Package,	10 Pairs.			

*

FLAP HINGES-Fig. 929

Stainless !	Steel – Polisi	hed — Thickne	ss .050 Inches	
Per Pair \$1.60	Length Open Inches 2-1/16	Extreme Width Inches 3/4	Standard Package 20 Pairs	Weight Per Pair Ounces 1



.

ebking marine lamp & hardware corp.

"PULL-OUT" HINGE-Fig. 149

Cast Bronze

A useful and functional piece of hardware for use on motor box covers.

Plain Bronze Chromium Plated Width Length Inches Width at Pin Inches Standard Package Weight Ounces \$4,60 \$7.15 3-3/4 2 5 6-1/2

HATCH HINGES-Fig. 773

Cast Bronze

For use with flush hatch cover.

Burnished Per Pair \$11.50	Chromium Plated Per Pair \$21.75	Length Inches 3-1/8	Width Overall Inches 2-5/8	Weight Per Pair Pounds 1-5/8
Illustration sh	ows one half pair			

"SEMI-CONCEALED" HINGE-Fig. 271

Wrought Brass - Chromium Plated

For use on door	s with 3/8" inse	et.	
Per Pair	Dimensions Overall Inches	Standard Package	Weight Per Pair Ounces
\$2.05	2-3/4x2-1/8	10 Pairs	2-1/2

LADDER HINGES-Fig. 556

Cast Manganese Bronze - Chromium Plated

Per Pair	Length Open Inches	Width	Standard Package	Weight Per Pair Ounces
\$9.65	5-3/4	3/4	5 Pairs	8

NEW SECURITY HINGED HASPS-Fig. 998

Pressure Cast Silicon Bronze 18-8 Stainless Steel Pin

No.	Plain Bronze Each	Polished Bronze Each	Chromium Plated Each	Length Closed Inches	Width Inches	Weight Ounces
1	\$2.00	\$3.00	\$3.30	2	1	2
2	2.30	3,30	3.75	3	1	3

Standard Package, 10.

SECURITY HINGED HASPS-Fig. 979

Wrought Brass - 14 B. & S. Gauge

A lightweight but strong hasp. Ideal for lockers, cupboards, chests, etc.

Polished Brass Each	Chromium Plated Each	Length Closed Inches	Width Inches	Standard Package	Weight Ounces
\$1.50	\$1.95	2-7/8	1	10	1-1/4

SECURITY HINGED HASPS-Fig. 1198 Zamak Die Casting - Chromium Plated

No.	Each \$2,15	Length Closed Inches 2	Width Inches 1	Standard Package 10	Weight Ounces 1-1/2
2	2.20	3	1	10	2-1/4
3	2,25	3-3/4	1	10	2-1/2






Fig. 773





Fig 979







EBKING MABINE LAMP & HABDWABE GOBP



Brass, Chromium Plated – Fig. 211 Stainless Steel, Polished – Fig. 212



Brass, Chromium Plated – Fig. 243 Stainless Steel, Polished – Fig. 258



Fig. 158



Fig. 192

CONTINUOUS OR PIANO HINGE-Figs. 211 & 212

For use on Hatch Covers, Locker Doors, Windshields, etc. Countersunk holes are two inches apart, center to center.

		BRA	ASS - FIG	G. 211		
No.	Chromium Plated Each	Width Open Inches	Length	Thickness Inches	For Screw No.	Weight Pounds
2	\$10.00	1-1/4	72	.040	5	1-1/2
4	11.00	1-1/2	72	.040	5	2
6	13.75	2	72	.045	6	2-1/2

Standard Package, 10 Pieces.

STAINLESS STEEL - FIG. 212 Type No. 304, 18-8, Polished

No.	Each	Width Open Inches	Length Inches	Thickness Inches	For Screw No.	Weight Pounds
2	\$ 9.75	1-1/4	72	,040	6	1-1/3
4	11.50	1-1/2	72	.040	6	2

Standard Package, 10 Pieces.

FLAT HATCH TRIM-Figs. 243 & 258

For finishing around edges of hatch. Drilled and countersunk off center for No. 6 flat head screws.

	Chromium	BR	ASS – F	IG. 243		
No.	Plated Each	Width Inches	Length Inches	Thickness Inches	Standard Package	Weight Pounds
2	\$7.50	1-1/4	72	.040	10	1
4	8.50	1-1/2	72	.040	10	1-1/2

STAINLESS STEEL - FIG. 258 Type 304-18-8 - Polished

No.	Each	Width Inches	Length Inches	Thickness inches	Standard Package	Weight Pounds
2 4	2 \$6.00 1-1/4 72 4 6.50 1-1/2 72			10 10	1 1-1/2	

RUBBER FENDER MOULDING-Fig. 158

Half Round - White

Per Foot	Width Inches
\$.50	1

Weight Per 100 Ft. Pounds 30

Weight Ir Length Pounds 2

Supplied only in 50 foot lengths.

RUBBER DRIP MOULDING-Fig. 192 White Synthetic Rubber - Not Effected By Sun Or Weather

Thickness Inches

1/2

Per Foot	Height Inches	Extension
\$.45	7/8	5/8

Supplied only in standard lengths of 10 feet.

EBKINS MABINE LAMP & DABDWARE CORF

CLOUD FORMATIONS AND SYMBOLS

1. Cirrus, (Ci.)-Detached clouds, delicate and fibrous looking, taking the form of feathers, generally of a white color, sometimes arranged in belts which cross a portion of the sky in great circles, and, by an effect of perspective, converging toward one or two opposite points of the horizon.

2. Cirro-Stratus, (Ci-S.)—A thin, whitish sheet, sometimes completely covering the sky and only giving it a whitish appearance, or at others presenting, more or less distinctly, a formation like a tangled web. This sheet often produces halos around the sun and moon.

3. Cirro-Cumulus, (Ci-Cu.)-Small globular masses or white flakes, having no shadows, or only very slight shadows, arranged in groups and often in lines.

4. Alto-Cumulus, (A-Cu.)—Rather large globular masses, white or grayish, partially shaded, arranged in groups or lines, and often so closely packed that their edges appear confused. The detached masses are generally larger and more compact at the center of the group; at the margin they form into finer flakes. They often spread themselves out in lines in one or two directions.

5. Alto-Stratus, (A-S.)—A thick sheet of gray or bluish color, showing a brilliant patch in the neighborhood of the sun or moon, and which, without causing halos, may give rise to coronae. This form goes through all the changes like the Cirro-Stratus, but its altitude is only half as great.

6. Strato-Cumulus, (S-Cu.)—Large globular masses or rolls of dark cloud, frequently covering the whole sky, especially in winter, and occasionally giving it a wavy appearance. The layer of Strato-Cumulus is not, as a rule, very thick, and patches of blue sky are often visible through the intervening spaces. All sorts of transitions between this form and the Alto-Cumulus are noticeable. It may be distinguished from Nimbus by its globular or rolled appearance and also because it does not bring rain.

7. Nimbus, (N.)-Rain clouds; a thick layer of dark clouds, without shape and with ragged edges, from which continued rain or snow generally falls. Through the openings of these clouds an upper layer of Cirro-Stratus or Alto-Stratus may almost invariably be seen. If the layer of Nimbus separates into shreds or if small loose clouds are visible floating at a low level underneath a large Nimbus, they may be described as Fracto-Nimbus (Fr.-N.), the "scud" of sailors.

8. Cumulus, (Cu.)—Woolpack clouds; thick clouds of which the upper surface is domeshaped and exhibits protuberances, while the base is horizontal. When these clouds are opposite the sun the surfaces usually presented to the observer have a greater brilliance than the margins of the protuberances. When the light falls aslant, they give deep shadows; when, on the contrary, the clouds are on the same side as the sun, they appear dark with bright edges. The true Cumulus has clear superior and inferior limits. It is often broken up by strong winds, and the detached portions undergo continual changes. These may be distinguished by the name of Fracto-Cumulus (Fr.-Cu.).

9. Cumule-Nimbus, (Cu.-N.)—The thunder-cloud or shower-cloud; heavy masses of clouds rising in the form of mountains, turrets, or anvils, generally having a sheet or screen of fibrous appearance above, and a mass of clouds similar to Nimbus underneath. From the base there usually fall local showers of rain or of snow (occasionally hail or soft hail).

10. Stratus, (S.)-A horizontal sheet of lifted fog; when this sheet is broken up into irregular shreds by the wind or by the summits of mountains, it may be distinguished by the name of Fracto-Stratus (Fr.-S.).

11. Fracto-Stratus, (Fr.-S.)-A horizontal sheet of lifted fog broken into irregular shreds by wind or the summits of mountains.

12. Fracto-Cumulus, (Fr.-Cu.)-Cumulus, when broken up by strong winds, undergo continued changes. These are distinguished by the name of Fracto-Cumulus (Fr.-Cu.).

RULES OF THE ROAD

- A power boat gives way to a sail boat except when being overtaken.
- Power boats meeting head on pass portside to portside, unless signaled otherwise.
- Any vessel being overtaken by another has the right of way.
- Any vessel having right of way shall hold her course and speed, unless such action would cause a collision.
- The danger zone is from dead ahead to two points abaft the starboard beam.
- Any power boat having another in its danger zone shall give way to the other and shall, if necessary, alter course, slacken speed, stop or reverse.
- A vessel (under 65 ft.) using both sail and power, acts as a power boat by day, but as a sail boat by night.
- A sail boat running free gives way to the one close hauled.
- A sail boat running free with the wind on the port, gives way to one running free with the wind on the starboard.
- A sail boat close hauled with wind on the port, gives way to one close hauled with wind on the starboard.
- When two sail boats are running alike, the one to the windward gives way.

WHISTLE SIGNALS FOR POWER BOATS

- A vessel's rights cannot be altered by whistle signals, the one which whistles first gains no rights over another, cross signals are unlawful.
- If the signal is correct for the circumstances. answer it, if it is not give the danger signal, stop, and come to an understanding.
- 1-Short blast-1 wish to leave you on my port.
- 2-Short blasts-1 wish to leave you on my starboard.
- 3-Short blasts-My engines are going astern. I am doing my best to stop.
- 4—Short blasts—Danger, stop, your signals are not clear or are not satisfactory to me.

4-Long blasts-Raise the bridge.

Whistle signals are never given to or by a sail boat.


FOG SIGNALS FOR POWER BOATS

1-Long blast—I am under way. 1—Long and 2 Short blasts—I am towing something.

FOR HORN SIGNALS FOR SAIL BOATS


1-Short blast-I am on the starboard tack.

- 2-Short blasts-I am on the port tack.
- 3-Short blasts-I am running free.
- 1—Long and 2 Short blasts—I am being towed (any vessel). Rapid bell—I am at anchor (any vessel).





FISHING EQUIPMENT





FOR SPORT FISHING BOATS

MANUFACTURED BY PERKINS MARINE LAMP & HARDWARE CORP., 16490 N.W. 13TH AVE., P.O. BOX D, MIAMI, FLORIDA 33164 COPYRIGHT 1969 IN U.S. AND CANADA BY PERKINS MARINE LAMP AND HARDWARE CORP.

TELESCOPIC FIBERGLASS OUTRIGGERS-Fig. 460

Hollow - Tapered - With Reinforced Joints

This sturdy model is impervious to heat, cold, moisture and sun. Each section is fully tapered. Joints are reinforced to prevent splitting. They bind together tightly yet are easily disengaged. Base and tip are equipped with plugs.

No.	Per Pair	Diameter Base Inches	Overall Length Open Feet	Overall Length Closed Inches	Number of Sections	Weight Pounds
3	\$38.00	1-1/8	15	66	3	2-1/2
4	80.00	1-7/8	20	99	4	6-1/2

RECOMMENDED FOR SIZE BOAT No. 3 - 16 to 25 feet No. 4 - 26 to 39 feet

*

NEW FIBERGLASS OUTRIGGER KIT - Fig. 476

Fig. 460 No. 3 Now Available in Vinyl See-Thru Package For Easy Display. Kit consists of 1 pr. Fig. 460 Poles -2 Fig. 469 Clips -1 Set Fig. 468A Guides.

\$47.00 Per Kit

NOTE-Due to design of shipping carton Fig. 476 is sold only in lots of 3 kits.

OUTRIGGER TROLLING PIN OR CLIP-Fig. 469

High Impact Plastic - Orange Color - Stainless Steel Eyes and Spring - All Salt Water Resistant - High Visibility

Each \$1.40	Dimensions Inches 3-1/2x1-1/2	Standard Package 10	Weight Ounces 2-1/4
\$1.40	3-1/2x1-1/2	10	2-1/4

ADJUSTABLE TENSION TROLLING PIN-Fig. 454

High Impact Plastic – Orange Color – Stainless Steel Bolt, Washer and Spring – Chrome Plated – Brass Wing Nut

To meet the need for a pin which can be adjusted in accordance with the type of fishing planned.

Each \$2.75	Length Inches 3-1/2	Width Inches 1-1/2	Standard Package 6	Weight Ounces 2-1/2
		-		

OUTRIGGER POLE LINE GUIDES-Fig. 468

White Nylon - Stainless Steel Headless Set Screw

For us	e with our Fig.	460 Outriggers	5	
Set A	- For No. 3 0	utriggers, per s	et	\$6.35
		ts of 2 each No		
Set B -		utriggers, per se		\$7.25
	Consis	ts of 2 each No	os. 2-3-5-6	
		LD. Ring	1.D. Guide	Weight
No.	Each	Inches	Inches	Ounces
1	\$.70	9/16	1/2	1/4
2 3 4	.70	3/4	1/2	1/4
3	.95	1	1/2	1/4
	.95	1-1/8	1/2	1/4
5	1.05	1-1/4	1/2	5/16
6	1.05	1-5/8	1/2	5/16

Standard Package, 6 Pieces.






Fig. 468

Fig. 469

Fig. 460

PCNKO

Fig. 476

PERKINS MARINE LAMP & DARDWARE BORP.

OUTRIGGER POLE HOLDERS

BRONZE CHROMIUM PLATED

An Easy to Use Yet Effective Outrigger Pole Holder. Use by Lifting Holder and Turning For 3 Different Positions – Vertical, Fishing, and Lowered for Bridges.

SIDE MOUNT-Fig. 444

Fits Fig. 460 No. 3

Complete Per Pair \$53.50	Spare Plates Each \$16.00	Spare Holders Each \$11.00	Inside Diameter Tube Inches 1-1/8	Dimensions Plate Inches 5x2-1/2	Weight Per Pair Pounds 5-3/4	

DECK MOUNT-Fig. 451

No. 1 Fits Fig. 460 No. 3 No. 2 Fits Fig. 460 No. 4

No. 1 2	Complete Per Pair \$ 48.50 132.50	Spare Plates Each \$13.25 33.50	Spare Hoiders Each \$11.00 32.75	Inside Diameter Tube Inches 1-1/8 1-7/8	Dimensions Plate Inches 5x2-1/2 8x4-1/2	Weight Per Pair Pounds 5-1/2 20	
---------------	--	---	--	--	---	---	--

A pair consists of 2 plates and 2 holders. Spare "Holders Only" Specify Port or Starboard.

HEAVY DUTY OUTRIGGER POLE HOLDERS-Fig. 445

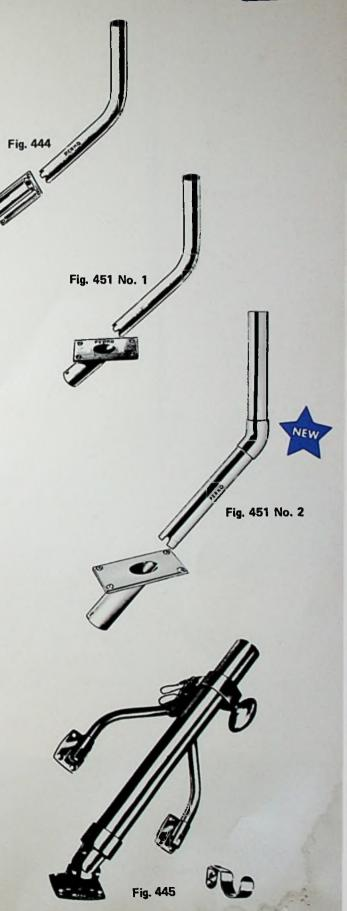
Heavy Brass Tubing – Cast Bronze Fittings – All Chromium Plated


×

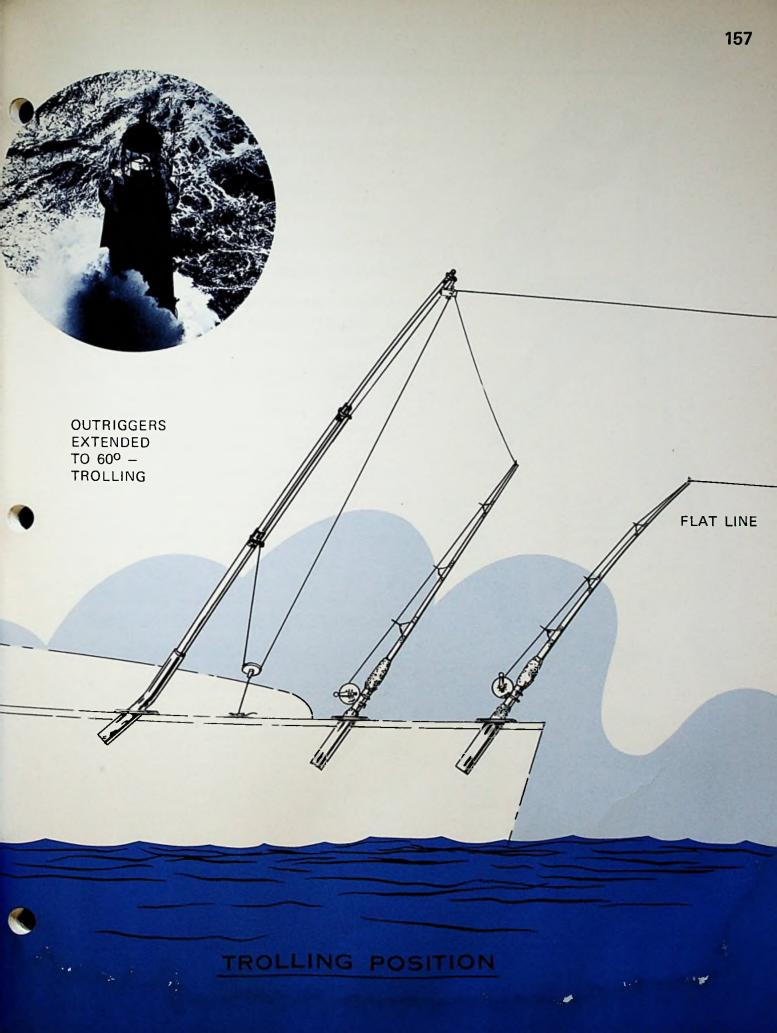
The sliding clamp and large strong knob provide quick adjustment of angle for fishing, cruising or passing under bridges, a folding hook is supplied for supporting the holder when in down position.

No.	Per Pair	Inside Diameter Outrigger Tube Inches	Length Outrigger Tube Inches	Weight Per Pair Pounds
1	\$205.00	1-7/8	18-1/2	18-1/2
2	220.00	1-7/8	33-1/2	22

No. 1 will support poles about 20 feet long, i.e. Fig. 460 No. 4 No. 2 for poles about 25 or more feet long.







EBKINS MABINE LAMP & DABDWABE COBP



158

STAINLESS STEEL FISHING ROD HOLDERS-Fig. 452

18-8 SS - Polished

Complete with Vinyl Liner and Cross Bar for butt of pole. Also a heavy under-flange gasket.

No. 1	Each \$9,35	Inside Diameter Inches 1-5/8	Length Overall Inches 9	Flange Dimensions Inches 4-1/8x3-3/8	Weight Pounds 1

FISHING ROD HOLDERS-Fig. 448

FISHING ROD HOLDERS-Fig. 449

Spare

Mounting

Brackets

Each

\$4.65

Complete

Each

\$21.00

White Vinyl Lip.

Chromium Plated - With White Vinyl Lip

Heavy Brass Tubing - Manganese Bronze Castings

Cast Bronze - Chromium Plated

For mounting in covering board or catwalk. Has white polyvinyl liner.

No.	Chromium Plated Each	Inside Diameter Inches	Length Overail Inches	Flange Dimensions Inches	Weight Pounds
1	\$13.75	1-5/8	9	4 x3-1/8	1-1/2
3	17.75	1-3/4	11	5-1/8x4	2-1/4

Adaptable to any desired part of the boat, this holder is easily

removed when not in use, leaving no projecting hardware.

Inside

Diameter

Holder

Inches

1-3/4

*

Heavy Brass Tubing - Manganese Bronze Castings - With

May be adjusted quickly to any desired angle or position vertically and horizontally. Locked by large thumb bolt

ADJUSTABLE FISHING ROD HOLDERS-Fig. 475

CAN BE MOUNTED ON **GUNWALE OR** CATWALK

Fig. 449



illustrated. Inside Diam. Plain Chromium Length Socket Dimensions Finish Plated Socket Base Weight Each Each Inches Inches Inches Pounds \$22.00 \$37.00 1-3/4 3-3/4 9-1/2 3-5/8x2-1/4

BASE GUIDES FOR OUTRIGGER LINES

*

Brass Rings Fig. 417

Stainless Steel Pulley With White Nylon Sheave Fig. 564-F

Dimensions

Mounting

Bracket

Inches

4x3-3/4

Weight

Complete Pounds

2

Inside Diameter 1-1/4







Fig. 564-F

Fig. 417

34

No

Each \$.30 35

EBKINS MADINE LAMP & DADDWADE BODF

FISHING ROD HOLDERS-Fig. 1100 Brass - Chromium Plated - With White Vinyl Lip

Complete Each \$6.90	Brackets Only Per Pair \$2.45	Inside Diam. Inches 1-3/4	Length Overall Inches 9	Width Bracket Inches 3	Weight Oz. 16
40.50	52.45	1-0/4	3		10

VINYL FISHING ROD HOLDERS-Fig. 1104

With Chromium Plated Brass Brackets

Each	Length Overall Inches	Inside Diameter Inches	Outside Diameter Inches	Width Bracket Inches	Weight Ounces
\$4.15	9	1-3/4	2	3-1/4	12

Spare Brackets, \$2.45 Per Pair

HEAVY DUTY FISHING ROD HOLDERS-Fig. 1107

Brass Tube - Cast Bronze Brackets - Chromium Plated

Complete Each \$17.35	Length Overall Inches 10-1/2	Inside Diameter Inches 1-7/8	Width Mounting Bracket 4-5/16	Weight Pounds 2-1/2
-----------------------------	---------------------------------------	---------------------------------------	--	---------------------------

- ★ -

Supplied complete with gray polyvinyl liner, full length.

FISHING ROD RACKS-Figs. 591 and 592

18-8 Stainless Steel - Rods Protected by Rubber Inserts in Clamp

Made to hold 4 rods. Fig. 592 is flexible to fit curve of bulkhead. Space behind is useful to store charts, rules, protractors, etc.

Fig.	Per Pair	Length Overall Inches	Weight Per Pair Ounces
591	\$ 9.20	12	5
592	10.35	15	6

× RUBBER LINERS FOR FISHING ROD HOLDERS-Fig. 648

Each \$3.85	Length Inches 9	Outside Diameter Inches 1-3/4 to 2	Inside Diameter Inches 1-1/2 to 1-3/4	Weight Ounces 6-1/2
----------------	-----------------------	---	--	---------------------------

POLYVINYL LIPS AND LINERS FOR FISHING ROD HOLDERS

Fig.	Size No.	Each	Inside Diameter Inches	Outside Diameter Inches	Length Inches	Weight Ounces
483 484 487 487 487	0 1 3	\$.85 1.95 1.40 1.40 1.95	1-3/4 1-7/8 1-5/8 1-5/8 1-3/4	2-1/4 2-1/8 1-7/8 1-7/8 2-3/32	1 11-1/2 8-1/4 8-1/8 10-1/2	1/2 10 4-1/2 5-1/2 8
Fig. 4 Fig. 4 Fig. 4 Fig. 4	483 fits 484 fits 487 No 487 No	Figs. 449 Fig. 110 . 0 fits Fi . 1 fits Fi	9, 475 and 1 7	1		

SOLID BASE CLEATS-Fig. 544-A

Cast Bro	onze – For (Dutrigger Line			
Length Inches	Polished Bronze Each	Chromium Plated Each	For Screw No.	Packed Per Box	Weight Ounces
* 3 4	\$2.30 2.75	\$2.45 3.00	8 10	10 10	2-1/2 4



Fig. 1104



Fig. 1100



Fig. 592





Fig. 648

Fig. 591

Fig. 484 Gray

Fig. 483 Fig. 487 White



White









THE USAGE OF OUTRIGGERS

by "Hank" Gartner

Outriggers for sport fishing boats were devised some time ago when it was observed that many members of the billfish family would strike sharply at a trolled bait, literally destroying it, then proceed on their way without getting hooked. With the use of outriggers, the fishing line after leaving the rod tip leads to the "trolling pin" in its raised position.

The line after leaving the pin proceeds aft to the proper position in the wake of the boat that the captain deems best to give the proper trolling action to the bait being trolled whether it be mullet, balao, squid, line bait, etc.

Using outriggers, the fish after striking vigorously at the trolled bait releases the line from the pin permitting a slack loop of line, which in turn lets the struck bait lie motionless in the water.

In theory, the fish believing his prey stunned, grabs the bait and attempts to make off with it. When the fish runs out of the slack loop of line and is brought up by that taut line, theoretically he should be hooked.

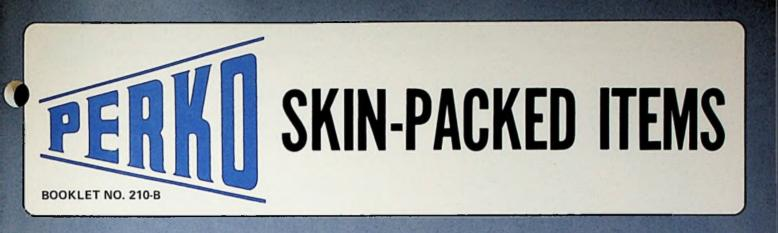
Outriggers with their "trolling pin," lead lines and guides should be installed on the boat as indicated in the accompanying diagrams (See center spread). Modifications may be necessary to accommodate each individual owner's boat. It is recommended to have the top guide (Perko Fig. #468) a few inches down from the extreme tip of the pole, this precludes the possibility of the pin wrapping around and tangling on the pole.

Should the owner wish to install dual pins they should be approximately 3' apart on the same lead line.

Outrigger poles (Perko Fig. #460, #3 & #4) should be parallel when in their vertical position. To accomplish this, it may be necessary to build up the deck under the bases of the outrigger pole holders with small teak wedges or fiberglass putty.

The small cleats (Perko Fig. #544-A-3") should be secured aft of the outrigger base, thus keeping the "trolling pin" line clear of the outrigger pole and the return line.

PERKINS MARINE LAMP & HARDWARE CORP. 16490 NORTHWEST 13TH AVENUE • P.O. BOX D • MIAMI, FLORIDA 33164





PERKINS MARINE LAMP & HARDWARE CORPORATION 16490 NORTHWEST 13th AVENUE P.O. BOX D, MIAMI, FLORIDA 33164

COPYRIGHT 1969 IN U.S. AND CANADA BY PERKINS MARINE LAMP AND HARDWARE CORP.

ECCINS MADINE LAMP & DADDWADE GODF

\$7.40





Fig. 1218 SP

Fresne	Lenses -	g – Chromi - Rebulbing With 12 Vol	Feature -	- Double	
Each	Height Inches	Size Base Inches	Height Lens Inches	Staff Socket Inches	Weight Per Packag Pounds

"RANGER" COMBINATION BOW LIGHT-Fig. 1218 SP

6-1/4x3-7/8		2-1/2	
Dealer	Package	3	nieces.

3/4

4



162

Fig. 1146 SP



Fig. 1230 SP





Fig. 217 SP



Fig. 33 SP



Fig. 34 SP

FERK

Fig. 36 SP

"LITTLE JOE" COMBINATION BOW LIGHT-Fig. 1146 SP Zamak Die Casting - Chromium Plated - With 12 Volt, 2 C.P. Bulb

Each \$5.80	Height Inches 2-1/4	Base Inches 4-1/2x2-3/8	Height Lens Inches 1-7/8	Staff Socket Inches 1/2	Weight Per Package Pounds 1-3/4
		Dealer Packag	e 3 pieces.		

FLAG STAFF-Fig. 1230 SP

3-1/2

Ultra Modern Dynaform Taper Design - Zamak Die Cast -**Chromium Plated**

Neoprene Rubber "O" Ring in base for holding in Flag Pole socket.

Each \$3.60	Length Overall Inches 14	Diameter Base Inches 3/4	Weight Per Package Pounds 3-3/4
	Dealer Pac	kane 6 nieces	

age o pieces.

*

ELECTRIC CABIN FIXTURE-Fig. 217 SP MEDIUM SCREW SOCKET

Zamak Die Casting - Chromium Plated

Each	Size Base Inches	Projection Less Lamp Inches	Weight Per Package Pounds
\$3.15	2-1/2x2-1/4	2-1/2	3-1/2
	Dealer Pack	age 6 pieces.	

+

MARINE SHIELDS FOR FIXTURES-

Figs. 33 SP, 34 SP, 36 SP

The latest nautical designs - Suitable for hanging and upright bulb

Painted	Width	Height
Each	Inches	Inches
\$3.10	4-1/2	4-5/8

Weight r Package ounds 2

Dealer Package 6 pieces.



ERKINS MARINE LAMP & DARDWARE COR

IMPROVED SAFETY MAIN SWITCH-Fig. 85-A SP

Red Lexan Plastic Housing – Vapor Tight – Bakelite Control Knob – Copper Contacts – Brass Terminals – Stainless Steel Spring.

For Use With Alternators or Generators.

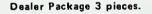
Rated at 210 amperes continuous, 315 amperes intermittent. (6, 12, and 32 volts)

Supplied for flush mounting with battery cable through bulkhead.

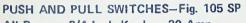
Tested and accepted for labeling and listing by the Yacht Safety Bureau, Inc.

For 2 or more batteries.

Each	Diameter Inches	Depth Inches	Weight Per Package Pounds
\$15.75	5	1-3/4	4



+



All Brass - 3/4 Inch Knob - 20 Amp.

No.	Chromium	Diam.	For Wood	Length	Diam.	Weight
	Plated	Neck	Thickness	Overall	Knob	Per Package
	Each	Inches	Inches	Inches	Inches	Pounds
1	\$2.25	3/8	1	3	3/4	3

Dealer Package 12 pieces.



MOMENTARY STARTER SWITCH OR DASHBOARD HORN BUTTON-Fig. 255 SP All Brass - Push Button Type - 2 Point, 2 Terminal Spring Action - Chromium Plated Button - 20 Amp.




Dealer Package 6 pieces.

IGNITION LOCK SWITCH-Fig. 316 SP Brass - Face Plate Chromium Plated - 2 Terminal - 2 Keys - 30 Amp.

No.	Each	Diameter Neck Inches	Length Neck Inches	Weight Per Package Pounds
1	\$3.45	3/4	3/4	2

Dealer Package 6 pieces.









EBRING MARINE LAMP & DARDWARE GORP


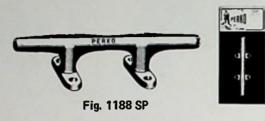


Fig. 1250 SP



STREAMLINE CLEATS-Fig. 566 SP Zamak Die Castings - Chromium Plated

Per Pair	Size Base Inches	For Diam. Rope Inches	Weight Per Package Pounds	Dealer Package
\$1.75	2-3/16x1-1/8	5/16	3-1/2	12 Prs.
2.30	3-1/8 x1-1/2	3/8	5-1/2	12 Prs.
Each				
\$1.80	4-7/16x1-7/8	1/2	8-1/2	12 Pcs.
2.70	5-1/2 x2	3/4	13	12 Pcs.
	Pair \$1.75 2.30 Each \$1.80	Per Base Pair Inches \$1.75 2-3/16x1-1/8 2.30 3-1/8 x1-1/2 Each \$1.80 4-7/16x1-7/8	Size Diam. Per Base Rope Pair Inches Inches \$1.75 2-3/16x1-1/8 5/16 2.30 3-1/8 x1-1/2 3/8 Each \$1.80 4-7/16x1-7/8 1/2	Size Diam. Weight Per Base Rope Per Package Pair Inches Inches Pounds \$1.75 2-3/16x1-1/8 5/16 3-1/2 2.30 3-1/8 x1-1/2 3/8 5-1/2 Each 51.80 4-7/16x1-7/8 1/2 8-1/2

YACHT CLEATS-Fig. 1188 SP

Zamak Die Castings - Chromium Plated

Length Inches	Each	Width Base Inches	Weight Per Package Pounds	Dealer Package
4	\$2.50	1-5/8	2-1/2	6 Pcs.
6	2.90	1-3/4	4	6 Pcs.

MODERN DESIGN CLEATS-Fig. 1250 SP

Zamak Die Castings - Chromium Plated For Diam. Rope Inches Size Base Inches Weight Per Package Pounds Length Dealer Package Per Pair 3 \$2.50 1-1/2×1-1/4 3/8 2.1/2 6 Prs. Each 1-7/8x1-1/2 6 Pcs. 4-1/2 \$1.95 1/2 3 5 6 Pcs. 2.85 2-1/4x2-1/8 3/4 6

C ICH Fig. 544A SP



SOLID BASE CLEAT-Fig. 544A SP Cast Bronze - Chromium Plated

Length Inches	Each	For Screw No.	Weight Per Package Pounds
4	\$3.40	10	2-1/2
	Dealer Pack	age 6 pieces.	







Fig. 1253 SP

SKENE BOW CHOCKS-Fig. 1223 SP

Zamak Die Casting - Chromium Plated

Per Pair \$1.80	Length Overall Inches 3-1/2

For Diam, Rope Inches Weight Per Package Pounds 1/2

Dealer Package 12 Prs.

4-1/2

MODERN DESIGN BOW CHOCKS-Fig. 1253 SP Zamak Die Castings - Chromium Plated

Width Base Inches

7/8

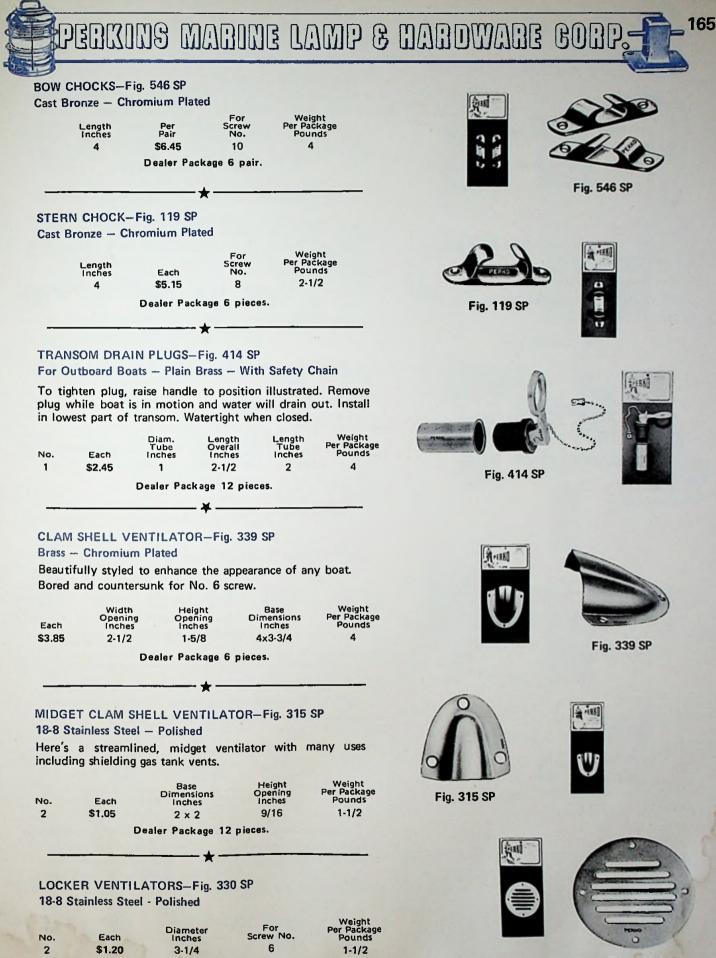
Per Pair \$2.40	Length Overall Inches 4	Width Base Inches 13/16	For Diam. Rope Inches 1/2	Weight Per Package Pounds 3-1/2	Dealer Package 6 Prs.
-----------------------	----------------------------------	----------------------------------	---------------------------------------	--	-----------------------------

÷





清明



Dealer Package 12 pieces.

Fig. 330 SP

66 PERKINS MARINE LAI	NP & DADDWADE BODP.
Fig. 1232 SP	BOW EYES-Fig. 1232 SP Die Cast Zamak Eye - Chromium Plated - Forged Steel Shank, Nut and Washer No. Each Inches Inches Inches Inches Inches Inches Pounds 1 \$2.20 3 2-1/2 3/8 1 4 Dealer Package 6 pieces.
Image: Window Stress	BOW EYES-Fig. 1235 SP Die Cast Zamak Eye - Chromium Plated - Forged Steel Shanks, Nut and Washer - Shanks Are One Continuous "U" Bolt Cast Inside Eye No. Each Inches 23/4 5/16 1 4-1/4 Deeler Package 6 pieces.
Fig. 237 SP	BOW EYES-Fig. 237 SP 18-8 Stainless Steel Polished No. Each Inches
Fig. 1231 SP	ROUND GRIP TRANSOM HANDLE-Fig. 1231 SP Zamak Die Casting - Chromium Plated Length Length Length Height For Weight Per Pair Overall Inside Inside Inches No. \$3.15 6 3.1/2 1-5/16 10 6-3/4 Dealer Package 6 pairs.
	TRANSOM HANDLES-Fig. 775 SP Silicon Bronze – Chromium Plated
Fig. 775-SP	No.Per PairLength OverallLength InsideWeight Per Package Pounds2\$7.255-3/43-3/44Dealer Package 6 pairs.
	STEP PLATES—Fig. 1225 SP Zamak Die Casting — Chromium Plated — With White Moulded Rubber Step Pads
Fig. 1225 SP	No.Complete Per PairOverall DimensionsFor Screw InchesWeight Per Package Pounds0\$3.958-3/8x2-1/46314.758-3/4x3-1/464-3/4
and and and a start of the star	Dealer Package 3 pairs.

ERKINS MARINE LAMP & HARDWARE CORP

IMPROVED SWIVEL EYE PULLEYS-Fig. 565 SP AFERKI All 18-8 Stainless Steel except the sheave which is white nylon. Length Strap Inches Weight Per Package Length Overall Inches Diam. Sheave Complete Per Pair Overall Inches Pounds \$3.00 3-3/4 2-3/8 1-5/8 4-1/2 0 Dealer Package 12 pairs. -* IMPROVED SNAP HOOK PULLEYS-Fig. 634 SP All 18-8 Stainless Steel except the sheave which is white FERKO Fig. 565 SP nylon. Length Overall Inches Snap Throat Diam, Sheave Weight Per Package Pounds 0 Complete Per Pair Opening Inches Overall Inches \$3.75 4-5/8 5-1/4 1/2 2-3/8 Dealer Package 12 pairs. Fig. 634 SP -*-TILLER ROPE TIGHTENERS-Fig. 732 SP Cadmium Plated Steel Per Pair Length Weight Per Package Pounds Com-pressed Inches Outside Diameter Inches Stainless Normal Steel Per Pair Length Inches \$2,30 4 5 1-1/16 5-1/2 \$1.20 Dealer Package 12 pairs. Fig. 732 SP + TILLER ROPE CLAMPS-Fig. 1226 SP Zamak Die Castings - Chromium Plated 台相間 Weight Per Package Pounds For Rope Diam. Per Pair Width _ength Inches Inches Inches 11/16 2-1/2 \$1.10 1/8 & 3/16 1-1/4 GAR Dealer Package 12 pairs. Fig. 1226 SP 011 TRANSOM PLATES-Fig. 1224 SP Zamak Die Castings - Chromium Plated Weight Per Package Length Inside FERKI Diameter Inches Per Pair Overall Inches Pounds No. 1-7/8 3-1/4 1 \$1.75 3-1/2 Dealer Package 12 pairs. -* Fig. 1224 SP FENDER HOOKS-Fig. 1246 SP Zamak Die Casting – Chromium Plated Weight Per Package Pounds For Rope Diameter Inches For Size Plate 1 188 Per Pair Screw Inches No. 2-3/4 \$1.50 6 1-3/4x1-1/4 3/8 Dealer Package 12 pairs. -1.4 FENDER LOCK-Fig. 1299 SP Zamak Die Casting - Chromium Plated Fig. 1246 SP Attach and detach fenders instantly, eye is permanently fastened to fender line, it quickly engages the deck flange 1111

and stays there until its job is done.

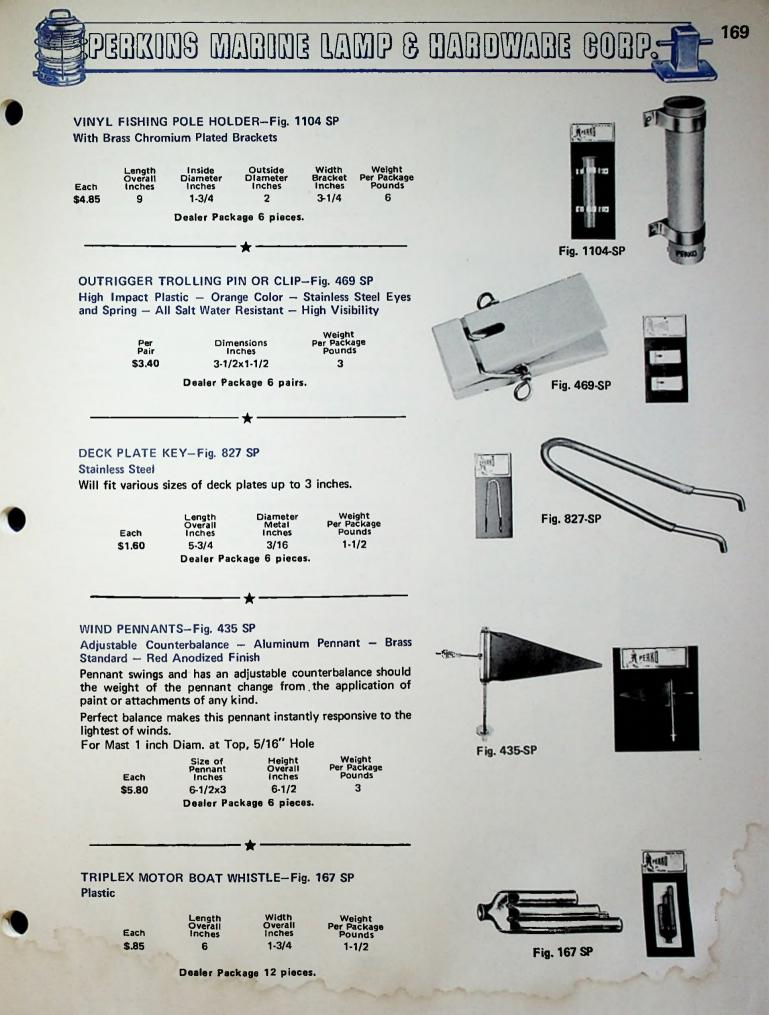
Per Pair	Diameter Flange Inches	I.D. Eye Inches	Weight Per Package Pounds
\$2.35	1-1/2	3/8	2-1/4

Dealer Package 12 pairs.

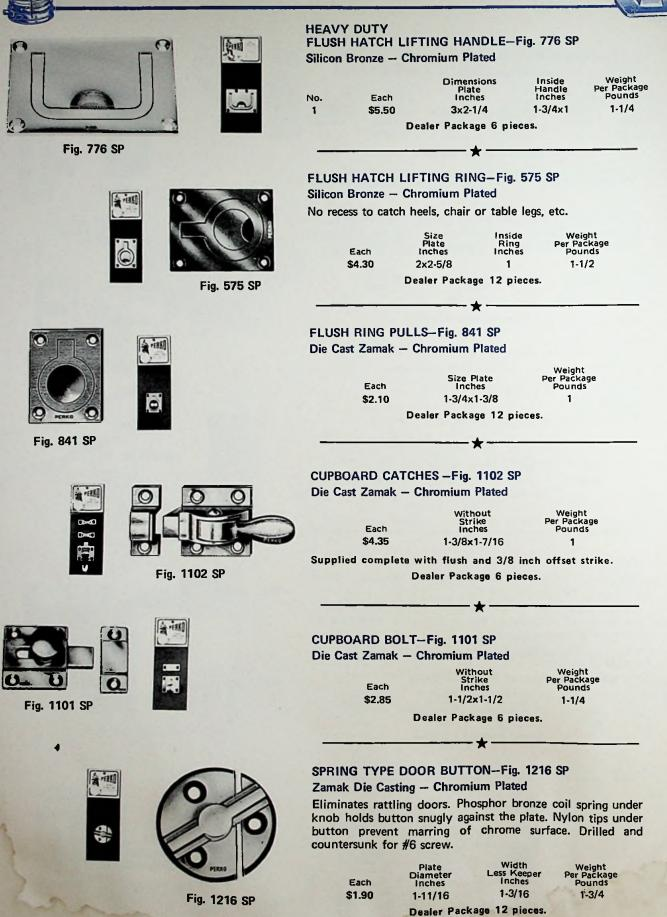


60

168 PERKINS MARINE LAD	MP & DADDWARE GORP
Fig. 578 SP	BOAT COVER SOCKETS-Fig. 578 SP Zamak Die Casting – Chromium Plated Per Length Size Width Opening Opening Inches Inches Per Package Dealer Pair Inches 1-7/8x7/16 5/8 3 12 Prs.
Fig. 863 SP	WATER SKI TOWING HOOK-Fig. 863 SP For Mounting Through Transom - Zamak Hook - Steel Bolt - All Chromium Plated Length Diameter Length Length Weight Noverall Bolt Bolt Bolt Thread Per Package Sa40 6 5/16 3-1/4 2-1/2 3-3/4 Dealer Package 6 pieces
Fig. 1228 SP	NORTH RIVER ROWLOCKS-Fig. 1228 SP Zamak Die Casting – With Delrin Bearing in Socket Between Horns, 1-3/4 Inches Complete Dealer Per Pair Dealer Package Chromium Plated \$5.70 6 Prs. 8-1/2
Fig. 1263 SP	RIBBED SIDE PLATE ROWLOCKS-Fig. 1263 SP Zamak Die Castings – With Delrin Bearing in Socket Between Horns, 1-3/4 Inches Complete Per Pair Per Pair Package Complete Per Pair S5.50 Dealer Per Package Pounds Chromium Plated \$5.50
Fig. 1268 SP	ROUND ROWLOCKS WITH FANCY SOCKET-Fig. 1268 SP Zamak Die Castings – Delrin Bearing in Socket – Inside Diameter Horns, 2 Inches Complete Per Pair Complete Per Pair Package Pounds S5.60 6 Prs. 8-3/4

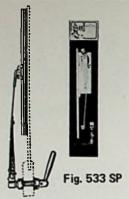


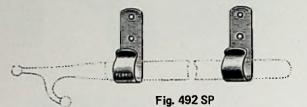
EBKINS MADINE LAMP & DABDWARE COBP.





verking marine lamp & Dardware Corp.=





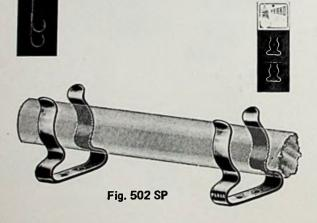


Fig. 1289 SP

Fig. 606-SP

HAND WINDSHIELD WIPERS-Fig. 533 SP

The arm is extensible from 9 to 12 inches, spring tension is adjustable for best wiping pressure.

No. 1 Each \$8.25	Length Overall Inches 15 to 18	Diam. Shaft Inches 3/8	Length Handle Inches 2-3/8	Weight Per Package Pounds 2
	For thickness	of wood up t	o 1-1/8 inches.	
	Deale	r Package 3 p	lieces.	

BOAT HOOK HOLDERS-Fig. 492 SP 18-8 Stainless Steel – Polished

Will accommodate poles up to 1-1/2 inch in diameter, and hold them firmly in place.

Per Pair	Length Inches	Width Inches	For Screw No.	Weight Per Package Pounds
\$1.65	3-1/2	1	6	3
	Deale	r Package 12	pairs.	

+

"HOLDALL" SPRING CLAMPS-Fig. 502 SP

18-8 Stainless Steel - Polished

Excellent for stowing fishing rods, boat hooks, oars, swab, broom, flashlight, flagstaff, pump, etc.

No.	Per Pair	Adjust- ability Inches	Length From Wall Inches	Width of Metal Inches	For Screw No.	Weight Per Package Pounds
1	\$1.25	5/8 to 1-1/4	1-1/2	1/2	6	3
		Dealer Pa	ckage 12	pairs.		

· 🛨

SWIVEL EYE SNAP-Fig. 1289 SP

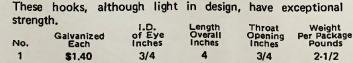
Zamak Die Castings - Chromium Plated

Has an interlocking device on tongue and hook, adding considerable strength.

Each \$1.40	Inside Diam. Eye Inches 5/8	Extreme Length Inches 3	Weight Per Package Pounds 2-1/2	Dealer Package 12 Pcs.
	Eye Inches	Length	Per Pačkage Pounds	Packag

		~		
SAFETY	MOORING	HOOKS-Fig.	606 SP	

Drop Forged Steel - Stainless Steel Spring



Dealer Package 12 pieces.



PERKINS MARINE LAMP & DARDWARE CORP.



INDEX OF FIGURE NUMBERS

Figure Number Page	Figure Number Page	Figure Number	Page
0-1 23 0-2 25 0-2-A 25 0-4 23 0-5 23	61 131 62 131 65 86 66 86 67 85	122 124 125 126 127	76 35 34
0-6 25 0-6-A 25 0-6-B 25 0-8 23 0-9 23	68	128	29 43 43
0-40 23 0-50 23 0-80 23 0-90 23 1 24	74-P 43 75 85 76 86 77 43 78 85	135 136 137 138 139	55 55 41
4 24 5 24 17 24 18 24 19 24	79 96 80 36 81 133 82 122 84 28	140	60 103 14
20 24 21 29 22 37 23 29 24 46	85-A 51 86 86 87 127 88 127 89 21	147	110 149 88
27 57 28 57 29 34 30 28 31 34	90 131 91 21 93 93 94 40 95 128	154 155 156 157 158	123 131 91
32 28 33 57 34 57 35 36 36 57	96 51 97 24 98 21 99 21 100 129	159 160 161 162 163	109 109 88
39	101	164 165 167 168 173	47 88 60
46	108	178 180 184 185 186-P	121 55 121
52	117	190 191 192 193 194	52 150 68

"SEE PAGE 179 FOR LIST OF FIGURE NUMBERS OF SKIN PACKED ITEMS AVAILABLE." "SEE PAGES VI THROUGH IX FOR INDEX OF STANDARD PACKAGES."

PERKINS MARINE LAMP & HARDWARE CORP.

INDEX OF FIGURE NUMBERS

Figure Number Page	Figure Number	Page	Figure Number	Page
196 47	259	42	318	
197		42		134
200				
202 78		40		
203			000	
200	200		022	
204 78	264	40	323	
205			0.04	
206	000			133
208	0.00	40	000	
209 77			000	
			010	
211 150	269	42	329	
212 150		46	000	
213 77		149		
214 103	070	40	000	
215 120		41		133
215-A 120	275	54	334	
217 56		46		
218 124		22		
219 124	279	129		
220 124		129	000	
221 124	282	41	339	
222 45	285	131		
224 105	286	41	0.44	
228 60	287	41	342	
230 40	288	41	343	
231 40		131	344	
233 118	291	41	345	105
234 9		41	346	
235 9		41	347	82
236 113	294	58	349	
	000			
237 112				
238 112				
239 112			000	
240 83	000		0	
242 40	300	58	354	
243 150	302	40	356	00
244 104			055	83
245 40				82
246 40	005			126
247 104	007	137	000	
			300	
248-P 43	308		361	84
249 43			000	
250 43				····· 13 ····· 76
252 104			004	
253 104			005	
254 105	313	63	366	
255 51		134		
256 42				67
257 43		51		57
258 150				13

Erking Marine LAMP & DArdware Corp

INDEX OF FIGURE NUMBERS

Figure Number	Page	Figure Number	Page	Figure Number
372		448	158	511
	14	449	4 = 0	512
379		450	56	513
380	120	451		515
380-A		452	158	517
	50	453	47.4	519
	83	454	40	520
	58	455		521 523
		459 460	154	
390	135	400		525
391	83	461		526
		465	404	528
	135	466	04	529
	130	467	454	530
396	135	468		531
398	135	469		532
400	114	470		533
403	31	472		534
	12	473		535
405	45	474	33	536
406		475		538
	104	476		539
411	137	483		540
412				541
413		485	33	542
413-A	120	487		544
		488	13	544-A .
		489	13	545
417		490	49	546
420	88	491	13	550
421	12	492	105	554
100	12	493	99	555
423				556
	54			559
428	13	495	5	562
429	113	496	5	564
	113		121	564-F .
	109	498		565
432		499	81	566
432-A	120	500	136	567
433	61	501		571
		502	105	572
	12	503	102	574
440	61			575
441	90	505	102	576
442	90	506	102	577
	33	507	11	578
	155		11	580
	155		102	586
447	113	510		589

..... 48 47 101 14 136 105 100 100 65 107 49 44 118 62 62 63 61 61 31 31 31 107 107 107 108 141 58 127 128 158 128 106 107 141 130 5

..... 97

175

Page

..... 49

EBKING MARINE LAMP & DARDWARE GORP.

INDEX OF FIGURE NUMBERS

Eloure

Figu	ire ber Page
591	159
592	159
596 596-/	25 A 25
604	43
605	8
606	
607 608	
609	
610	145
611 612	
613	132
622	
623	
624 626	
627	48
629	
630	
634 635	128
638	
639	117
	118
641 642	
643	
644	118
645	8
646	117
647	48
648	118, 159
654	
657	92
658	11
659	
661	
662	
669	111
671	
672	
673	
679 680	
000	135
681	80
682	80
684	
686 687	

Figu Numb	er Page	
688	50	
692		
693	89	
694	48	
697	123	
701		
702		
704		
705	77	
706	89	
707		
708		
709		
714		
717	111	
719		
721		
722		
727 728		
120		
729		
730		٣
732	126	
733	41	
734		
737		
738		
739		
740		
741	110	
-		
742	110	
744		
745 747		
748		
740		
749	45	
750	110	
751	45	
752	109	
753	59	
754	126	
755		
757	110	
759		
761	59	
762		
763		
765 766		
766		
101		

Figu Numb	re er	Page
768		. 148
769		123
770		144
771		75
772		. 148
770		140
773 775		. 149 . 115
776		142
778		. 68
782		. 75
702	••••••	
783		. 72
784		. 69
785		. 135
786		. 54
787	•••••	. 69
789		. 70
790		00
791		C0
792		94
793		94
795		. 87
796		. 90
797		. 143
800	•••••	66
801	•••••	. 66
802		66
803		00
804		87
805		66
806		66
807		66
808		. 147
809		. 66
810	•••••	. 66
811	•••••	. 66
916		00
815 816	••••••	. 93 66
817	••••••	66
818		93
819		. 96
0.0		
820		. 66
821		. 84
823		82
825		82
826		100
827		
827		100
835	**************	84 84
838		91
841		143
		140

PERKINS MARINE LAMP & DARDWARE CORP.

177

INDEX OF FIGURE NUMBERS

Figure Number	Page	Figure Number	Page	Figure Number	Page
850 851 852		928 929 930		981 982 983 984 985	28 73
854 857 861	115 126 124 124	934 935 936		986	147
866 867 868 869 870		939 940 943	19 15 87 16 17	994	
871 872 873 877 881		947 948 949	16 140 139 139 148	996	130
882 883 884 885 896	64 64 64	951-SC 952 954	147 148 146 144 15	1002 1003 1005 1006 1008	32
901	131 131 16	957 958 959		1010 1011 1012 1013 1014	37 37 32
906	131 131 131	962	96 17 17 17 17 17	1018	79
		967 968 969	12 123 52 52 52	1024	39 39 39
916 917 918	16 121 131 138 138	972 973 974		1042 1043	132 132 114 114 38
921 923 924	138 137 137 148 145	977 978 979	92 	1051 1053 1055	144 142 140 98 141







INDEX OF FIGURE NUMBERS

Figur		Page	Figure Number		Page	Figure Numbe	e Ir	Page
1058		148	1158		27	1220		143
1062		72	1159		27	1221		115
1063			1160		4	1222		115
1064			1164		30	1223		
1065			1165		30	1224		
1000								
1069		72	1166		30	1225		114
1082		41	1167		30	1226		
1087		59	1168		30	1227		
1088		93	1169		30	1228		
1089		93	1170		30	1229		
1000								
1090		59	1172		30	1230		5
1092		97	1173		30	1231		115
1100			1174		30	1232		
1101			1175		137	1233		8
1102		139	1176			1234		115
1102								
1103		143	1177		141	1235		112
1104			1179			1236		4
1105			1180			1237		56
1106			1181		7	1238		72
1107			1182		7	1239		5
1107		100						•
1108		142	1183		7	1240		109
1110			1184			1241		
1112			1188			1242		
1113			1189			1243		
1116			1190			1244		-
		120						
1122		53	1191		54	1245		101
1123		53	1192			1246		
1124		53	1193		-	1247		
1125		53	1194		-	1248		
1126		53	1195		6	1249		
1127		53	1196		6	1250		106
1131		54	1197		7	1251		
1132		54	1198			1252		52
1134		10	1199		140	1253		108
1135		10	1200		106	1254		56
1137		10	1201		. 18	1255		128
1138		20	1202		. 3	1256		125
1139		20	1203		. 3	1257		108
1144		4	1204		. 106	1258		10
1146		4	1206		. 9	1259		10
101								
1147		9	1207		. 120	1260		2
1148		9	1208		. 120	1261		125
1150	**********	26	1209			1262		
1151	*********	26	1210			1263	• • • • • • • • • • • • • • • • • • • •	116
1152	•••••	26	1215	•••••	. 2	1264	•••••	20
1152						4000		
1153	•••••	26	1216			1265	••••••	20
1154 1155	*********	26	1216-B	•••••	-	1266	•••••	59
1156	••••••	27	1217			1267		
1157	*************	27	1218			1268	••••••	
		27	1219	••••••	. 56	1269	•••••	117





Perkins marine lamp & Dardware Corp.

INDEX OF FIGURE NUMBERS

179

Figure Number	r P	age	Figure Number	1	Page	Figure Number	Pa	ge
1271 1275								
1276	1	101	1286		116	1296		28
	1						12 12	
1279		18	1289		132	1299	1'	10
1280 1281		18 18				6400	10	03
1282		18	1292		108			
1283	•••••	18	1293		146			

INDEX OF FIGURE NUMBERS OF SKIN PACK ITEMS AVAILABLE

- * -

Figure Number	Page	Figure Number	Page	Figure Number	Page
33 SP	162	544-A SP	164	1104 SP	169
34 SP	162	546 SP	165	1146 SP	162
36 SP	162	559 SP		1188 SP	164
85-A SP	163	565 SP		1198 SP	171
105 SP	163	566 SP	164	1199 SP	171
119 SP	165	575 SP	170		170
167 SP	169	578 SP			162
217 SP	162	606 SP	172	1223 SP	164
237 SP	166	634 SP			
255 SP	163	732 SP	167	1225 SP	166
315 SP	165		166		167
316 SP	163		170		
330 SP			169		162
339 SP	165		170		166
414 SP	165	863 SP	168	1232 SP	166
435 SP	169		171		166
469 SP	169	_	171		
492 SP	172		171		164
502 SP	172		170		164
533 SP	172	1102 SP	170	1263 SP	
				4000	172
				1299 SP	167

"SEE PAGES VI THROUGH IX FOR INDEX OF STANDARD PACKAGES."

EBKING MARINE LAMP & DARDWARE CORP.

ALPHABETICAL INDEX

В

Α

Page

180

Acorn Nuts 133
Adapters -
Electric 41, 45, 46
For Exhaust Duct 69
Adjusters –
Hatch 143
Windshield 122, 123
Alcohol -
Stove Parts 67
Stove 67
Anchor & Bow Lights,
Combination 6,7
Anchor Chocks 134
Anchor Lights . 6, 7, 12, 14,
18, 19, 25 to 29
Anchor Shackles 134
Anchors 134
Anti-Rattler 144
Axe Brackets 133

В

Bailers, Boat	"
Ball Joints	94
Barge Lights	32
Basin Pumps	81
Basins	82
Patton/	
Lights 19, 32,	33
Switches	52
Bells -	
Fog Smoke	88
Smoke	60
Berth Lights	57
Bilge Pump -	
Bilge Pump – Parts	79
Switches	80
Bilge Pumps 78 to	
Bitts 1	ña
Blinker Signal Light	31
Blocks 127, 128, 1	20
Blower & Ignition	23
	68
	68
Boarding Steps 1 Boat -	11
-	
Bailers	77
	07
Drainorn	30
Health 11 11	77
Hooks	05
Canadana	05
Spans	37
Snaps 1	32
Top Fittings 1 Bolts –	30
Barrei 1	40

1 980
Cupboard 139
Eye 136
Ship 140
Books, Log 89
Bow
& Anchor Lights,
Combination 6,7 Chocks 108, 109
Ever 112
Eyes 112 Lifting Handles 115
Lights 2 to 7, 15 to 24
Bowden – Wire and Casing 95
tille and satisfy the set
Wire Clamps 95
Boxes -
Stuffing 93, 96, 97
Watertight Connection 52
Brackets -
Axe 133
Table 110
Windshield Mounting 123
Breakdown Lights . 26 to 29
Bridge Lights 34 to 37
Bulbs, Electric 44, 66
Bulkhead Lantern 38
Buoy Holders, Ring 105
Burners -
For Alcohol Stoves 67
Hinge 40
Oil 40
Butt Hinges 146
Buttons —
Door

С

Horn Push 54

Cabin -	
Door Hooks	140
Fixtures	56, 57
Lamps, Oil	60
Window	90
Cabinet Hinges	
Cabinet Latches	
Cable -	
Outlets	54
Straps	
Can Holder	
Cans, Oil	
Caps, Gas Tank	101
Casing -	
Bowden	95
Clamps	95
Catches, Door	
Caulking Irons	
Chain -	
Deck Pipe	110
Portlight	90
Cheek Blocks	
the second s	

Page
Chimneys 40
Anchor
Anchor 134 Bow 108, 109
Stern 108, 109
Choke Controls
Clam Shell Ventilators 70, 71
Clamps -
Bowden Casing 95
Gas Tank
Hatch Hold-Down 142
Hose 97, 103
Spring 105
Tiller Rope 126
Cleaners, Windshield 118
Cleats 106, 107
Clips
Flag Pole 9
Line Support 47
Trolling 154
Wire Rope 133
Coaming Pulleys 128
Coat & Hat Hooks 145
Cockpit Scupper 103
Cocks, Sea 84
Collars -
Electrolysis 104, 105
Rudder 93
Combination
Bow & Anchor Lights 6,7
Bow & Anchor Lights 6,7 Bow Lights 2 to 7, 16,
Bow Lights 2 to 7, 16, 17, 21, 23, 24
Bow Lights 2 to 7, 16, 17, 21, 23, 24 Bitt & Rope Deck
Bow Lights 2 to 7, 16, 17, 21, 23, 24 Bitt & Rope Deck Pipes 109
Bow Lights 2 to 7, 16, 17, 21, 23, 24 Bitt & Rope Deck Pipes 109 Flag Pole & Light 8, 9
Bow Lights 2 to 7, 16, 17, 21, 23, 24 Bitt & Rope Deck Pipes 109 Flag Pole & Light 8, 9 Oar Sleeve & Stop 118
Bow Lights 2 to 7, 16, 17, 21, 23, 24 Bitt & Rope Deck Pipes 109 Flag Pole & Light 8, 9 Oar Sleeve & Stop 118 Transom Vent &
Bow Lights 2 to 7, 16, 17, 21, 23, 24 Bitt & Rope Deck Pipes 109 Flag Pole & Light 8, 9 Oar Sleeve & Stop 118 Transom Vent & Stern Light 73
Bow Lights 2 to 7, 16, 17, 21, 23, 24 Bitt & Rope Deck Pipes 109 Flag Pole & Light 8, 9 Oar Sleeve & Stop 118 Transom Vent & Stern Light 73 Companionway Step 111
Bow Lights 2 to 7, 16, 17, 21, 23, 24 Bitt & Rope Deck Pipes 109 Flag Pole & Light 8, 9 Oar Sleeve & Stop 118 Transom Vent & Stern Light 73 Companionway Step 111 Compass Light 22
Bow Lights 2 to 7, 16, 17, 21, 23, 24 Bitt & Rope Deck Pipes 109 Flag Pole & Light 8, 9 Oar Sleeve & Stop 118 Transom Vent & Stern Light 73 Companionway Step 111 Compass Light 22 Connecting Links 134
Bow Lights 2 to 7, 16, 17, 21, 23, 24 Bitt & Rope Deck Pipes 109 Flag Pole & Light 8, 9 Oar Sleeve & Stop 118 Transom Vent & Stern Light 73 Companionway Step 111 Compass Light 22 Connecting Links 134 Connection Box 52
Bow Lights 2 to 7, 16, 17, 21, 23, 24 Bitt & Rope Deck Pipes 109 Flag Pole & Light 8, 9 Oar Sleeve & Stop 118 Transom Vent & Stern Light 73 Companionway Step 111 Compass Light 22 Connecting Links 134 Connection Box 52 Connections -
Bow Lights 2 to 7, 16, 17, 21, 23, 24 Bitt & Rope Deck Pipes 109 Flag Pole & Light 8, 9 Oar Sleeve & Stop 118 Transom Vent & Stern Light 73 Companionway Step 111 Compass Light 22 Connecting Links 134 Connection Box 52 Connections - Electric 45, 46
Bow Lights 2 to 7, 16, 17, 21, 23, 24 Bitt & Rope Deck Pipes 109 Flag Pole & Light 8, 9 Oar Sleeve & Stop 118 Transom Vent & Stern Light 73 Companionway Step 111 Compass Light 22 Connecting Links 134 Connection Box 52 Connections - Electric 45, 46
Bow Lights 2 to 7, 16, 17, 21, 23, 24 Bitt & Rope Deck Pipes 109 Flag Pole & Light 8, 9 Oar Sleeve & Stop 118 Transom Vent & Stern Light 73 Companionway Step 111 Compass Light 22 Connecting Links 134 Connection Box 52 Connections - Electric 45, 46 Ship-to-shore 53 Thru-Hull 84, 85
Bow Lights 2 to 7, 16, 17, 21, 23, 24 Bitt & Rope Deck Pipes 109 Flag Pole & Light 8, 9 Oar Sleeve & Stop 118 Transom Vent & Stern Light 73 Companionway Step 111 Compass Light 22 Connecting Links 134 Connection Box 52 Connections - Electric 45, 46 Ship-to-shore 53 Thru-Hull 84, 85 Watertight 52, 53
Bow Lights 2 to 7, 16, 17, 21, 23, 24 Bitt & Rope Deck Pipes
Bow Lights 2 to 7, 16, 17, 21, 23, 24 Bitt & Rope Deck Pipes
Bow Lights 2 to 7, 16, 17, 21, 23, 24 Bitt & Rope Deck Pipes
Bow Lights 2 to 7, 16, 17, 21, 23, 24 Bitt & Rope Deck Pipes
Bow Lights 2 to 7, 16, 17, 21, 23, 24 Bitt & Rope Deck Pipes
Bow Lights 2 to 7, 16, 17, 21, 23, 24 Bitt & Rope Deck Pipes
Bow Lights 2 to 7, 16, 17, 21, 23, 24 Bitt & Rope Deck Pipes
Bow Lights 2 to 7, 16, 17, 21, 23, 24 Bitt & Rope Deck Pipes 109 Flag Pole & Light 8, 9 Oar Sleeve & Stop 118 Transom Vent & Stern Light 73 Companionway Step 111 Compass Light 22 Connecting Links 134 Connection Box 52 Connections – Electric 45, 46 Ship-to-shore 53 Thru-Hull 84, 85 Watertight 52, 53 Connectors, Electric 45 to 55 Continuous Hinge 150 Control – Parts 94 Rod Sockets 95 Wire Handles 95 Wire Sockets 95 Controls, Throttle 94
Bow Lights 2 to 7, 16, 17, 21, 23, 24 Bitt & Rope Deck Pipes
Bow Lights 2 to 7, 16, 17, 21, 23, 24 Bitt & Rope Deck Pipes
Bow Lights 2 to 7, 16, 17, 21, 23, 24 Bitt & Rope Deck Pipes

С



CORRECTIONS MADING LAMP & DADDWADE CODP.

ALPHABETICAL INDEX

Ε

С

Page

Cuddy Door Hinges 147, Cupboard –	148
Bolts	139
Catches	
Turns	139
Cups, Grease	
Curtain-Fasteners . 130,	131

D

Deck –
Blocks 127
Lights 91
Pipes, Rope & Chain . 110
Plate Keys 100
Plates 100
Straps 127
Dividers 89
Dock Line Springs 125
Dome –
Glasses 43
Lights 58, 59
Door -
Buttons 142
Catches 141
Fasteners 141, 142
Hinges 147, 148
Holders 141
Hooks 140
Stops 140, 141
Drain Fittings for Sink . 82
Drain Plugs 76
Drainers, Automatic Boat 77
Drawer -
Knobs
Pulls 145
Drip Moulding 150
Drop Handles 143
Duct, Adapters 69
Duct, Exhaust 70

Ε

Elbow Catches	141
Electric -	
Adapters 41,	45,46
Bulbs	
Cabin Fixtures	50, 5/
Connections	45.46
Connectors 45,	53, 54
Plugs	45, 52
Sockets 44,	40,40
Switches 5) to 52
Water Faucets	. 81
Electrolysis Eliminator	5
	4, 105
10	4, 100
Exhaust	
Blowers	68
D10wers	

	Page
Duct	70
Fittings	103
Pipe Flanges	103
Tube Flanges	
Eye -	
Bolts	136
Straps	127
Eyes -	
Bow	112
Flange	127
Halyard	
Lashing	

Lifting 113

Transom 113

F

Fans, Exhaust 68
Fasteners —
Curtain 130, 131
Door
Door
Hatch 123
"Lift Type" 131
Hatch
Sash 144
Table Leg 144
Faucets 81
Fender –
Hooks 110
Locks 110
Moulding 150
Fids, Hand 137 Filter, Fuel 99
Filter, Fuel 99
Filters, Water 99
Fishing —
Pole Holders 155, 158, 159
Pole Liners 159
Rod Racks 159
Rod Sockets 155, 158, 159
Fittings —
For Boat Tops 130
For Bow and Stern
Rails 119
For Sinks 82
Electric Cabin 56, 57 House 38, 39 Vapor-Proof 59
House 38, 39
Vapor-Proof 59
Clips 9
Lights 8 to 11
Sockets 124
Clips 9 Lights 8 to 11 Sockets 124 Flag Poles 5 to 11 Flag Staffs 5
Flag Staffs 5
Eyes
Nuts 85

Flanges -Exhaust Pipe 103 Exhaust Tube 103 Flap Hinges 148 Floodlights 22, 60 Flush -Drop Handles 143 Hatch Lifting Handles 143 Hatch Lifting Rings . 143 Pulls 143, 145 Ring Catch 142 Fog Bells 88 Fog Horns 88 Founts, Oil 41 Frames for Sink 82 Frames for Windows ... 90 Fresnel -Globes 43 Lenses 42 Friction Catches 141 Fuel

F

Page

99
99
99
101
133
48
48

G

Galley –	
Pumps	81
Sinks	83
Gas –	
Strainers	99
Tank Caps	101
Tank Clamps	102
Tank Vents	102
Gasoline	
Funnel	133
Strainers	99
Gear Pumps	80
Glass Holders	87
Glasses, Dome Light	43
Globes 4	0.43
Grab Rail Posts	120
Grab Rails	121
Grease Cups	96
Guides, Tiller Rope	125
Guides, Pole Line	154

Η

Halyard Eyes	9
Fids	137
Punches	131

ERKINS MARINE LAMP & HARDWARE CORP.

ALPHABETICAL INDEX

н

Н

Page

Rail Sockets	120
Rail Sockets Screw Drivers	131
OCIEW DITIVEIS	
Searchlight	61
Tool	131
Windshield Cleaners .	123
	123
Handles -	
Row	115
Bow Drop	
Drop	143
For Control Wire	95
	143
Hatch Lifting	
Sliding Window	144
Transom	115
Hasps Hatch —	149
Hatch -	
Adiantem	143
Hatch – Adjusters 123, Fasteners 123,	143
Fasteners 123,	142
Hinges	149
1111ges	
Hold-Down Clamps .	142
Lifting Handles	143
	143
Lifting Rings	
Moulding	150
Support Hinges	143
Support miges	
Trim Hawse Hole Plate	150
Hawse Hole Plate	109
Hinges – Butt	
Butt	146
Butterfly	148
Cablant 147	148
Cabinet 147,	148
Continuous	150
Cuddy Door 147	148
	140
Flap	148
Butterfly 147, Cabinet 147, Continuous Cuddy Door 147, Flap Hatch	148 149
Flap Hatch	149
Hatch Support	149
Hatch Support	149
Hatch Hatch Support Ladder	149 143 149
Hatch Hatch Support Ladder Piano	149 143 149 150
Hatch Support Ladder Piano Pull-Out	149 143 149 150 149
Hatch Support Ladder Piano Pull-Out	149 143 149 150 149
Hatch Support Ladder Piano Pull-Out	149 143 149 150 149 121
Hatch Support Ladder Piano Pull-Out Rail Semi-Concealed	149 143 149 150 149 121 149
Hatch Support Ladder Piano Pull-Out Rail Semi-Concealed	149 143 149 150 149 121
Hatch Support Hatch Support Ladder Piano Pull-Out Rail Semi-Concealed Shortside 146,	149 143 149 150 149 121 149 147
Hatch Support Ladder Piano Pull-Out Rail Semi-Concealed Shortside 146, Strap	149 143 149 150 149 121 149 147 146
Hatch Support Hatch Support Piano Pull-Out Rail Semi-Concealed Shortside 146, Strap "T"	149 143 149 150 149 121 149 147 146 146
Hatch Support Hatch Support Piano Pull-Out Rail Semi-Concealed Shortside 146, Strap "T"	149 143 149 150 149 121 149 147 146 146
Hatch Support Hatch Support Piano Pull-Out Rail Semi-Concealed Shortside 146, Strap "T"	149 143 149 150 149 121 149 147 146 146
Hatch Hatch Support Ladder Piano Pull-Out Rail Semi-Concealed Shortside 146, Strap "T" Holders – Boat Hook	149 143 149 150 149 121 149 147 146 146
Hatch Hatch Support Ladder Piano Pull-Out Rail Semi-Concealed Shortside 146, Strap "T" Holders – Boat Hook	149 143 149 150 149 121 149 147 146 146
Hatch Hatch Support Ladder Piano Pull-Out Rail Semi-Concealed Shortside 146, Strap "T" Holders – Boat Hook	149 143 149 150 149 121 149 147 146 146
Hatch Hatch Support Ladder Piano Pull-Out Rail Semi-Concealed Shortside 146, Strap "T" Holders – Boat Hook	149 143 149 150 149 121 149 147 146 146
Hatch Hatch Support Ladder Piano Pull-Out Rail Semi-Concealed Shortside 146, Strap T'' Holders – Boat Hook Can Door 140, Fishing Pole 155, 158,	149 143 149 150 149 121 149 147 146 146
Hatch Hatch Support Ladder Piano Pull-Out Rail Semi-Concealed Shortside 146, Strap T'' Holders – Boat Hook Can Door 140, Fishing Pole 155, 158,	149 143 149 150 149 121 149 147 146 146 146 105 87 141 159
Hatch Hatch Support Ladder Piano Pull-Out Rail Semi-Concealed Shortside 146, Strap "T" Holders – Boat Hook Can Door 140, Fishing Pole 155, 158, For Ring Buoy	149 143 149 150 149 121 149 147 146 146 146 105 87 141 159 105
Hatch Hatch Support Ladder Piano Pull-Out Rail Semi-Concealed Shortside 146, Strap "T" Holders – Boat Hook Can Door 140, Fishing Pole 155, 158, For Ring Buoy Fuse	149 143 149 150 149 121 149 147 146 146 146 146 146 146 146 146 146 146
Hatch Hatch Support Ladder Piano Pull-Out Rail Semi-Concealed Shortside 146, Strap "T" Holders – Boat Hook Can Door 140, Fishing Pole 155, 158, For Ring Buoy Fuse Glass	149 143 149 150 149 121 149 147 146 146 146 105 87 141 159 105
Hatch Hatch Support Ladder Piano Pull-Out Rail Semi-Concealed Shortside 146, Strap "T" Holders – Boat Hook Can Door 140, Fishing Pole 155, 158, For Ring Buoy Fuse Glass	149 143 149 150 149 121 149 147 146 105 87 141 159 105 48 87
Hatch Hatch Support Ladder Piano Pull-Out Rail Semi-Concealed Shortside 146, Strap "T" Holders - Boat Hook Can Door 140, Fishing Pole 155, 158, For Ring Buoy Fuse Glass Outrigger Pole	149 143 149 150 149 121 149 121 149 147 146 146 146 105 87 141 159 105 48 87 155
Hatch Hatch Support Ladder Piano Pull-Out Rail Semi-Concealed Shortside 146, Strap "T" Holders - Boat Hook Can Door 140, Fishing Pole 155, 158, For Ring Buoy Fuse Glass Outrigger Pole	149 143 149 150 149 121 149 121 149 147 146 146 105 87 141 159 105 48 87 155 67
Hatch Hatch Support Ladder Piano Pull-Out Rail Semi-Concealed Shortside 146, Strap "T" Holders - Boat Hook Can Door 140, Fishing Pole 155, 158, For Ring Buoy Fuse Glass Outrigger Pole	149 143 149 150 149 121 149 121 149 147 146 146 146 105 87 141 159 105 48 87 155
Hatch Hatch Support Ladder Piano Pull-Out Rail Semi-Concealed Shortside 146, Strap "T" Holders - Boat Hook Can Door 140, Fishing Pole 155, 158, For Ring Buoy Fuse Glass Outrigger Pole Pot Spring	149 143 149 150 149 121 149 121 149 147 146 146 105 87 141 159 105 48 87 155 67
Hatch Hatch Support Ladder Piano Pull-Out Rail Semi-Concealed Shortside 146, Strap "T" Holders Boat Hook Can Door 140, Fishing Pole 155, 158, For Ring Buoy Fuse Glass Outrigger Pole Pot Spring Hooks -	149 143 149 150 149 121 149 121 149 147 146 105 87 141 159 105 48 87 155 67 105
Hatch Support Hatch Support Ladder Piano Pull-Out Rail Semi-Concealed Shortside Strap Holders - Boat Hook Can Door Poor Boat Hook Can Door Hook Glass Outrigger Pole Pot Spring Boat	149 143 149 150 149 121 149 121 149 147 146 146 105 87 141 159 105 48 87 155 67
Hatch Support Hatch Support Ladder Piano Pull-Out Rail Semi-Concealed Shortside Strap Holders - Boat Hook Can Door Poor Boat Hook Can Door Hook Glass Outrigger Pole Pot Spring Boat	149 143 149 150 149 121 149 121 149 147 146 105 87 141 159 105 48 87 155 67 105
Hatch Support Hatch Support Ladder Piano Pull-Out Rail Semi-Concealed Shortside Strap Holders - Boat Hook Can Door Hook Can Door Hook Glass Outrigger Pole Pot Spring Hooks - Boat Cabin Door	149 143 149 150 149 121 149 121 149 121 149 147 146 105 87 141 159 105 48 87 155 67 105
Hatch Hatch Support Ladder Piano Pull-Out Rail Semi-Concealed Shortside 146, Strap "T" Holders Boat Hook Can Door Boat Hook Can Door Poor Fishing Pole 155, 158, For Ring Buoy Fuse Glass Outrigger Pole Pot Spring Hooks Boat Cabin Door Curtain 130	149 143 149 150 149 121 149 121 149 147 146 105 87 141 159 105 48 87 155 67 105
Hatch Hatch Support Ladder Piano Pull-Out Rail Semi-Concealed Shortside 146, Strap "T" Holders Boat Hook Can Door Boat Hook Can Door Poor Fishing Pole 155, 158, For Ring Buoy Fuse Glass Outrigger Pole Pot Spring Hooks Boat Cabin Door Curtain 130, Coat & Hat	149 143 149 150 149 121 149 121 149 121 149 121 149 121 149 121 149 121 149 121 149 121 149 121 149 120 149 121 149 150 149 121 149 120 149 120 149 121 149 120 149 121 149 124 149 124 149 124 149 124 149 124 149 124 149 124 149 124 149 124 149 124 149 124 149 147 149 147 149 147 149 147 149 147 149 147 149 147 149 147 149 147 149 147 149 147 149 147 149 147 149 147 149 147 149 147 149 147 146 149 147 146 149 147 146 149 147 146 145 145 145 145 145 145 145 145 145 145
Hatch Hatch Support Ladder Piano Pull-Out Rail Semi-Concealed Shortside 146, Strap "T" Holders - Boat Hook Can Door 140, Fishing Pole 155, 158, For Ring Buoy Fuse Glass Outrigger Pole Pot Spring Hooks - Boat Cabin Door Curtain	149 143 149 150 149 121 149 121 149 121 149 121 149 121 149 121 149 121 149 121 149 121 149 121 149 121 149 120 149 121 149 120 149 121 149 120 149 121 149 121 149 121 149 121 149 121 149 121 149 121 149 121 149 121 149 121 149 121 149 121 149 121 149 121 149 121 149 121 149 121 146 146 146 146 146 146 146 146 146 14
Hatch Hatch Support Ladder Piano Pull-Out Rail Semi-Concealed Shortside 146, Strap Holders – Boat Hook Can Door Boat Hook Can Door Pishing Pole 155, 158, For Ring Buoy Fuse Glass Outrigger Pole Pot Spring Hooks – Boat Cabin Door Curtain Coat & Hat Fender	149 143 149 150 149 121 149 121 146 146 105 87 141 155 67 105 105 105 105 1140 131 145
Hatch Hatch Support Ladder Piano Pull-Out Rail Semi-Concealed Shortside Shortside Holders - Boat Hook Can Door Boat Hook Can Door Poor Fishing Pole 155, 158, For Ring Buoy Fuse Glass Outrigger Pole Pot Spring Hooks - Boat Cabin Door Curtain Coat & Hat Fender Ladder	149 143 149 150 149 121 149 121 149 121 149 121 149 121 149 121 149 121 149 121 149 121 149 121 149 121 149 120 149 121 149 120 149 121 149 120 149 121 149 121 149 121 149 121 149 121 149 121 149 121 149 121 149 121 149 121 149 121 149 121 149 121 149 121 149 121 149 121 149 121 146 146 146 146 146 146 146 146 146 14
Hatch Hatch Support Ladder Piano Pull-Out Rail Semi-Concealed Shortside 146, Strap Holders – Boat Hook Can Door Boat Hook Can Door Pishing Pole 155, 158, For Ring Buoy Fuse Glass Outrigger Pole Pot Spring Hooks – Boat Cabin Door Curtain Coat & Hat Fender	149 143 149 150 149 121 149 121 146 146 105 87 141 155 67 105 105 105 105 1140 131 145

	Page
"S"	135
Safety Mooring	132
Ski Towing 112,	124
Snap	132
Utility	145
Wardrobe	
Horn Push Button	54
Horns, Fog	
Hose Clamps 97,	
Hose, Rubber	77
House Fixtures 38	
Hull Connections84	

1

Ignition Switches Ignition & Blower	51
Switches	68
Indicator Lights	55
Inlet -	
Connections 84 to	86
Fittings for Fresh	
Water	81
Strainers	86
Instrument Panel Light .	55
Intake Water Strainer	99
International Lights 16 to	19
Irons, Caulking	137

J

Joints -					
Ball					94
Universal					93

К

Keel Plates	113
Keys, Deck Plate	100
Knobs, Drawer	145

L

Ladder -	
Hinges	149
Hooks	111
Locks	111
Lamps —	
Cabin	60
Dashboard	55
Wall	39,60
Lanterns -	
Bulkhead	38
Navy or Lifeboat .	25
Ships	
Lap Links	
Lashing Eyes	

_	
	Page
Lashing Hooks	130
1 atobas -	
Cabinet	142
Deer 120	139
Cabinet 138,	
	121
Refrigerator	142
Lavatory Pumps	81
Lavatories	82
Lead Lines	87
Leads, Sounding	87
Leathers, Oar	118
Lenses, Fresnel	42
Lifting Eves	
Lifting Eyes Lighting Switches . 50 to	. 52
	5.52
Lights —	
Anchor 6, 7, 12, 14	1, 18
19, 25 t	
Barge	32
Barge	2 22
Berth	57
Dertit	01
Blinker	31
Bow 2 to 7, 15 t	0 24
Breakdown 26 t Bridge 34 t	o 29
Bridge 34 t	o 37
Combination 2	to 7
Combination 2 21, 23	3, 24
Compass	22
Compass Deck	91
Distrocs or Globo	20
Dome	59
Double Long	20
Elea Polo	- 11
	0 11
	33
F1000 22	2, 6U
I OF WINDSHIELD MOUNT	ing
6 t	
Indicator	55
International . 16 t	o 19
Mast 13 Masthead 17 to	1. 14
Masthead 17 to	19.
26 t	0.32
Meal & Absent	22
Mid-Channel 36	i, 37
Not-Under-Command	
	o 29
Obstruction 34	
	o 29
Pier 34 to	
Pole	- 12
Pole 6 to Range 18, 19, 26 to Sail Post	0 13
nange 18, 19, 20 t	0 32
Jan DUal 4	, 25
Searchlights 61 t	o 65
Side 15 to Signal 30, 31, 38	o 32
Signal 30, 31, 38	3, 39
Span 34 t	o 37
Spreader	22
Stern . 8 to 21, 26 to	o 32
Ten-Day Anchor	25
Thirty-Day Anchor	33
	00

L



EBRING MABINE LAMP & DABDWABE COBP.

ALPHABETICAL INDEX

0

Page

L

Page

Towing 26 1	to 29
Utility 5	
Whistle Signal	31
Yardarm	13
Line Support Clips	47
Liners, Plastic	159
	159
Liners, Rubber	
Lines, Lead	87
Links 134,	
Locker Ventilators	72
Locknuts	96
Locks –	
Door 138,	139
Fender	
Ladder	
Oar 116 to	
Window	144
Log Books	89
Logs, Shaft	97
Louver Ventilators	73

Μ

Marline Spikes	137
Mast Lights	
Masthead Lights	
	26 to 32
Meal & Absent Light	22
Mid-Channel Lights	36 & 37
Mirrors, Rear View .	
Mooring -	
Bitts	109
Hook, Safety	132
Mouldings	150
Mounting Brackets .	

N

7
4
9
5
9
6
3
5
6
6
3

0

Oar -

Leathers & Buttons . 118

Locks 116 to 118 Sleeves, "Sav-Or" ... 118 Obstruction Light ... 34, 35 Oil -Burners 40 Founts 41 Lamps 60 Pumps 80 Oilers, Zinc 74 Outboard Motor Transom Plates 114 **Outlet Connections 84 to 86** Outlets -Cable 54 Water 86 Outrigger -Holders 155 Kit 154 Pole Line Guides ... 154 Poles 154 Trolling Pin 154 Overtaken Lights .. 26 to 29

Ρ

Packing Nuts	96
Pads, Step	114
Paint Scraper	137
Palms, Sewing	137
Panels -	
Fuse	48
Modular Switch	49
Switch	48
Parallel Rules	89
Parts —	
Bilge Pump 77 to	80
Control	94
Gear Pump	80
Steerer	94
Stove	71
Pennants, Wind	87
	150
Pier Lights 34 to	37
Pins —	
	133
	154
	154
	103
ipos, nope been i neet	110
Plastic Whistles	88
Plates —	
	100
Hawse Hole	109
Keel	113
Ring on	113
Step	114
Switch Name	47
Transom	114

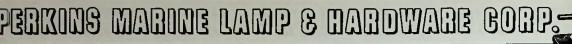
. ugu
Plugs
Drain 76
Electric 45, 52
Watertight 52
Pole Holders, Boat Hook 105
Pole Holders, Outrigger 155
Pole Lights 6 to 13
Pole Sockets 124
Poles -
Flag 5 to 11
Outrigger 154
Portlights 90, 91
Ports, Rudder 93
Posts –
Grab Rail 120
Stanchion 120
Pot Holders 67
Protractors, Course 89
Pulleys 128, 129
Pulis -
Drawer 145
Flush 143, 145
Pump -
Parts 77 to 80
Strainers 77
Switches 80
Pumps –
Basin
Bilge 78 to 80
Crankcase 78
Galley 81
Gear 80
Lavatory 81
Wing 80
Contraction of the second second

Ρ

Page

R

Rail -Fittings 119 to 121 Hinges and Locks ... 121 Rails, Grab 121 Range Lights 18, 19, 26 to 32 Receptacles, Wall 54 Receptacles, Watertight . 52 Refrigerator -Fasteners 142 Latches 142 Regulations for Motor Boats IV, V Rigging Turnbuckles ... 135 Rim Locks 138 Ring -And Deck Straps ... 113 Buoy Holders 105 Catches, Flush 142 On Plate 113 Pulls 143 Rings -Brass 125, 158



ALPHABETICAL INDEX

S

Page

R

Page

Hatch Lifting	143
Rope -	
Clamps	126
Clips	
Deck Pipe 109,	
Guides	125
Pulleys 127 to	129
Thimbles	
Tighteners	
Tiller	120
Rowlocks 116 to	110
	110
Rubber	1
For Portlights	91
Hose	77
Liners for Outriggers	159
Moulding	150
Step Pads	114
Rudder -	
Collars	93
Ports	93
	93
Stuffing Boxes	
Rudders	93
Rules, Parallel	89

S

"S" Hooks	135
Safety Main Switches	51
Sailboat Lights 4	, 25
Sash -	
Anti-Rattler	144
Fasteners	144
"Sav-Or" Oar Sleeves	118
Scrapers	137
Screens, Portlight	90
Screw -	
Drivers	131
Eye Bolts	136
Scupper, Cockpit	103
Sea Cocks	84
Sea Cocks Sealed Beam Unit Searchlight Bulbs 44	61
Searchlight Bulbs 44	, 66
Searchlights 61 to	65
Separator, Fuel	99
Shackles	
Shades for Cabin Fixtures	
Shaft Logs	97
Sheaves, Rope	125
Shields –	
For Combination Bow	
and Anchor Light	7
For Fixtures	57
For Int'l. Lights	11
Glare	7
Ship to Shore Connectors	53
Side Lights 15 to Signal Lights 30	32
Signal Lights 30,	, 31
Sink Frames	82
Sinks, Galley	83

Ski Towing Hooks . 112, 124 Skin Pack Section 161 to 172 Sleeve, Oar	
Sleeve, Oar 118 Smoke Bell & Arm 60 Snap Hooks 132 Sockets - Boat Cover 130 Control Rod 95 Control Rod 95 Control Wire 95 Electric 41, 45, 46 Fishing Rod 155, 158, 159 Flag Pole Flag Pole 124 Hand Rail 120 Outrigger Pole 155 Watertight 54 Sounding Leads 87 Span Lights 34 to 37 Spikes, Marline 137 Spotlight Unit 61 Spotlight Unit 61 Spotlights 60 to 65 Spreader Lights 22 Spring Clamps 105 Springs for Dockline 125 Spring, Tiller Rope 126 Staffs, Flag 5 Standard Pkgs. Index. VI to IX Starter Switches 50, 51 Steerers 92 Steerers 92 Steerers 92 Step - Boarding 11	Ski Towing Hooks . 112, 124
Sleeve, Oar 118 Smoke Bell & Arm 60 Snap Hooks 132 Sockets - Boat Cover 130 Control Rod 95 Control Rod 95 Control Wire 95 Electric 41, 45, 46 Fishing Rod 155, 158, 159 Flag Pole Flag Pole 124 Hand Rail 120 Outrigger Pole 155 Watertight 54 Sounding Leads 87 Span Lights 34 to 37 Spikes, Marline 137 Spotlight Unit 61 Spotlight Unit 61 Spotlights 60 to 65 Spreader Lights 22 Spring Clamps 105 Springs for Dockline 125 Spring, Tiller Rope 126 Staffs, Flag 5 Standard Pkgs. Index. VI to IX Starter Switches 50, 51 Steerers 92 Steerers 92 Steerers 92 Step - Boarding 11	Skin Pack Section 161 to 172
Smoke Bell & Arm 60 Snap Hooks 132 Sockets - Boat Cover 130 Control Rod 95 Control Rod 95 Control Wire 95 Electric 41, 45, 46 Fishing Rod 155, 158, 159 Flag Pole Hand Rail 120 Outrigger Pole 155 Watertight 54 Sounding Leads 87 Span Lights 34 to 37 Spikes, Martine 137 Spotlight Unit 61 Spotlight Unit 61 Spotlight S 60 to 65 Spreader Lights 22 Spring Clamps 105 Springs for Dockline 125 Spring, Tiller Rope 126 Staffs, Flag 5 Standard Pkgs. Index. VI to IX Starter Switches 50, 51 Steerers 92 Steerers 92 <	Sleeve Oar 118
Snap Hooks 132 Sockets - Boat Cover 130 Control Rod 95 Control Wire 95 Electric 41,45,46 Fishing Rod 155,158,159 Flag Pole 124 Hand Rail 120 Outrigger Pole 155 Watertight 54 Sounding Leads 87 Span Lights 34 to 37 Spikes, Marline 137 Spotlight Unit 61 Spotlight Unit 61 Spotlight S 60 to 65 Spreader Lights 22 Spring Clamps 105 Springs for Dockline 125 Spring, Tiller Rope 126 Staffs, Flag 5 Standard Pkgs. Index. VI to IX Starter Switches 50,51 Steerers 92 Steerers 92 Steerers 92 Steerers 92 Steerers 111 Step - Boarding 111 Boarding 111	Concise Ball & Arm 60
Sockets - Boat Cover 130 Control Rod 95 Control Wire 95 Electric 41,45,46 Fishing Rod 155,158,159 Flag Pole 124 Hand Rail 120 Outrigger Pole 155 Watertight 54 Sounding Leads 87 Span Lights 34 to 37 Spikes, Marline 137 Spotlight Unit 61 Spotlights 60 to 65 Spraeder Lights 22 Spring Clamps 105 Springs for Dockline 125 Spring, Tiller Rope 126 Staffs, Flag 5 Standard Pkgs. Index. VI to IX Starter Switches 50, 51 Steerers 92 Steerers 92 Steerers 92 Steerers 92 Steerers 111 Step Plates 114 Step Plates 114 Stop - 100 cr Door 140, 141	
Boat Cover 130 Control Rod 95 Control Wire 95 Electric 41,45,46 Fishing Rod 155,158,159 Flag Pole 124 Hand Rail 120 Outrigger Pole 155 Watertight 54 Sounding Leads 87 Span Lights 34 to 37 Spikes, Marline 137 Spotlight Unit 61 Spotlights 60 to 65 Spreader Lights 22 Spring Clamps 105 Springs for Dockline 125 Spring, Tiller Rope 126 Staffs, Flag 5 Stanchions 120 Standard Pkgs. Index. VI to IX Starter Switches Sterers 92 Steerers 92 Steerers 92 Steps - Boarding Boarding 111 Folding 111 Step Plates 114 Stern 6 to 11 Stop 6 to 11 Stop - Door <td>Snap Hooks 132</td>	Snap Hooks 132
Boat Cover 130 Control Rod 95 Control Wire 95 Electric 41,45,46 Fishing Rod 155,158,159 Flag Pole 124 Hand Rail 120 Outrigger Pole 155 Watertight 54 Sounding Leads 87 Span Lights 34 to 37 Spikes, Marline 137 Spotlight Unit 61 Spotlights 60 to 65 Spreader Lights 22 Spring Clamps 105 Springs for Dockline 125 Spring, Tiller Rope 126 Staffs, Flag 5 Stanchions 120 Standard Pkgs. Index. VI to IX Starter Switches Sterers 92 Steerers 92 Steerers 92 Steps - Boarding Boarding 111 Folding 111 Step Plates 114 Stern 6 to 11 Stop 6 to 11 Stop - Door <td>Sockets -</td>	Sockets -
Control Rod 95 Control Wire 95 Electric 41, 45, 46 Fishing Rod 155, 158, 159 Flag Pole 124 Hand Rail 120 Outrigger Pole 155 Watertight 54 Sounding Leads 87 Span Lights 34 to 37 Spikes, Martine 137 Spotlight Unit 61 Spotlights 60 to 65 Spreader Lights 22 Spring Clamps 105 Sporings for Dockline 125 Spring, Tiller Rope 126 Staffs, Flag 5 Stanchions 120 Standard Pkgs. Index. VI to IX Starter Switches Starter Switches 50, 51 Steerers 92 Steerers 92 Steps - Boarding Boarding 111 Folding 111 Step Plates 114 Stern 6 to 11 Stop 6 to 11 Stop 67 Part	
Control Wire 95 Electric 41, 45, 46 Fishing Rod 155, 158, 159 Flag Pole 124 Hand Rail 120 Outrigger Pole 155 Watertight 54 Sounding Leads 87 Span Lights 34 to 37 Spikes, Martine 137 Spotlight Unit 61 Spotlights 60 to 65 Spreader Lights 22 Spring Clamps 105 Springs for Dockline 125 Spring, Tiller Rope 126 Staffs, Flag 5 Stanchions 120 Standard Pkgs. Index. VI to IX Starter Switches Starter Switches 50, 51 Steerers 92 Steerers 92 Steps - Boarding Boarding 111 Folding 111 Stop Plates 114 Stern 6 to 11 Stop - Door 108, 109 Lights 8 to 21, 26 to 32 Pole Lights 6 to 11	
Flag Pole 124 Hand Rail 120 Outrigger Pole 155 Watertight 54 Sounding Leads 87 Span Lights 34 to 37 Spikes, Martine 137 Spotlight Unit 61 Spotlights 60 to 65 Spreader Lights 22 Spring Clamps 105 Springs for Dockline 125 Spring, Tiller Rope 126 Staffs, Flag 5 Standard Pkgs. Index. VI to IX Starter Switches 50, 51 Steerer Parts 94 Steerers 92 Steerer Parts 94 Steerers 92 Steerers 92 Steerers 92 Steps - Boarding Boarding 111 Folding 111 Step Plates 114 Stern 6 to 11 Stop 0 Lights 8 to 21, 26 to 32 Pole Lights 6 to 11 Stop 67	Control Hod 95
Flag Pole 124 Hand Rail 120 Outrigger Pole 155 Watertight 54 Sounding Leads 87 Span Lights 34 to 37 Spikes, Martine 137 Spotlight Unit 61 Spotlights 60 to 65 Spreader Lights 22 Spring Clamps 105 Springs for Dockline 125 Spring, Tiller Rope 126 Staffs, Flag 5 Standard Pkgs. Index. VI to IX Starter Switches 50, 51 Steerer Parts 94 Steerers 92 Steerer Parts 94 Steerers 92 Steerers 92 Steerers 92 Steps - Boarding Boarding 111 Folding 111 Step Plates 114 Stern 6 to 11 Stop 0 Lights 8 to 21, 26 to 32 Pole Lights 6 to 11 Stop 67	Control Wire 95
Flag Pole 124 Hand Rail 120 Outrigger Pole 155 Watertight 54 Sounding Leads 87 Span Lights 34 to 37 Spikes, Martine 137 Spotlight Unit 61 Spotlights 60 to 65 Spreader Lights 22 Spring Clamps 105 Springs for Dockline 125 Spring, Tiller Rope 126 Staffs, Flag 5 Standard Pkgs. Index. VI to IX Starter Switches 50, 51 Steerer Parts 94 Steerers 92 Steerer Parts 94 Steerers 92 Steerers 92 Steerers 92 Steps - Boarding Boarding 111 Folding 111 Step Plates 114 Stern 6 to 11 Stop 0 Lights 8 to 21, 26 to 32 Pole Lights 6 to 11 Stop 67	Electric 41, 45, 46
Flag Pole 124 Hand Rail 120 Outrigger Pole 155 Watertight 54 Sounding Leads 87 Span Lights 34 to 37 Spikes, Martine 137 Spotlight Unit 61 Spotlights 60 to 65 Spreader Lights 22 Spring Clamps 105 Springs for Dockline 125 Spring, Tiller Rope 126 Staffs, Flag 5 Standard Pkgs. Index. VI to IX Starter Switches 50, 51 Steerer Parts 94 Steerers 92 Steerer Parts 94 Steerers 92 Steerers 92 Steerers 92 Steps - Boarding Boarding 111 Folding 111 Step Plates 114 Stern 6 to 11 Stop 0 Lights 8 to 21, 26 to 32 Pole Lights 6 to 11 Stop 67	Eiching Rod 155 158 159
Hand Rail 120 Outrigger Pole 155 Watertight 54 Sounding Leads 87 Span Lights 34 to 37 Spikes, Marline 137 Spotlight Unit 61 Spotlight Unit 61 Spotlight Unit 61 Spotlights 60 to 65 Spreader Lights 22 Spring Clamps 105 Springs for Dockline 125 Spring, Tiller Rope 126 Staffs, Flag 5 Stanchions 120 Standard Pkgs. Index. VI to IX Starter Switches Starter Switches 50, 51 Steerers 92 Steerers 92 Steerers 92 Steps - Boarding Boarding 111 Folding 111 Step Plates 114 Stern 6 to 11 Stop 00 Lights 8 to 21, 26 to 32 Pole Lights 6 to 11 Stop 67 Parts <td>Fishing Noa 155, 156, 155</td>	Fishing Noa 155, 156, 155
Outrigger Pole 155 Watertight 54 Sounding Leads 87 Span Lights 34 to 37 Spikes, Marline 137 Spotlight Unit 61 Spotlight Unit 61 Spotlight S 60 to 65 Spreader Lights 22 Spring Clamps 105 Springs for Dockline 125 Spring, Tiller Rope 126 Staffs, Flag 5 Stanchions 120 Standard Pkgs. Index. VI to IX Starter Switches 50, 51 Steerer Parts 94 Steerers 92 Steerer Parts 94 Steerers 92 Steer Parts 94 Steerers 92 Steps - Boarding Boarding 111 Folding 111 Step Plates 114 Stern - Chocks 108, 109 Lights 8 to 21, 26 to 32 Pole Lights 6 to 11 Stop - Door 140, 141 </td <td>Flag Pole 124</td>	Flag Pole 124
Outrigger Pole 155 Watertight 54 Sounding Leads 87 Span Lights 34 to 37 Spikes, Marline 137 Spotlight Unit 61 Spotlight Unit 61 Spotlight S 60 to 65 Spreader Lights 22 Spring Clamps 105 Springs for Dockline 125 Spring, Tiller Rope 126 Staffs, Flag 5 Stanchions 120 Standard Pkgs. Index. VI to IX Starter Switches 50, 51 Steerer Parts 94 Steerers 92 Steerer Parts 94 Steerers 92 Steer Parts 94 Steerers 92 Steps - Boarding Boarding 111 Folding 111 Step Plates 114 Stern - Chocks 108, 109 Lights 8 to 21, 26 to 32 Pole Lights 6 to 11 Stop - Door 140, 141 </td <td>Hand Rail 120</td>	Hand Rail 120
Watertight 54 Sounding Leads 87 Span Lights 34 to 37 Spikes, Marline 137 Spotlight Unit 61 Spotlight Unit 61 Spotlight Unit 61 Spotlights 60 to 65 Spreader Lights 22 Spring Clamps 105 Springs for Dockline 125 Spring, Tiller Rope 126 Staffs, Flag 5 Stanchions 120 Standard Pkgs. Index. VI to IX Starter Switches 50, 51 Steerer Parts 94 Steerers 92 Steps - 80 Boarding 111 Folding 111 Step Plates 114 Stern - 108, 109 Lights 8 to 21, 26 to 32 Pole Lights 6 to 11 Stop - Door Door 140, 141 Window 144 Stoves - Alcohol Alcohol 67 Parts 67 <	Outrigger Pole 155
Span Lights 34 to 37 Spikes, Martine 137 Spotlight Unit 61 Spotlight S 60 to 65 Spreader Lights 22 Spring Clamps 105 Springs for Dockline 125 Spring, Tiller Rope 126 Staffs, Flag 5 Stanchions 120 Standard Pkgs. Index. VI to IX Starter Switches Starter Switches 90 Steerers 92 Steps - 80 Boarding 111 Folding 111 Step Plates 114 Stern - 108, 109 Lights 8 to 21, 26 to 32 Pole Lights 6 to 11 Stop - Door 140, 141 Window 144 Stoves - Alcohol 67 Parts	Waterticht 54
Span Lights 34 to 37 Spikes, Martine 137 Spotlight Unit 61 Spotlight S 60 to 65 Spreader Lights 22 Spring Clamps 105 Springs for Dockline 125 Spring, Tiller Rope 126 Staffs, Flag 5 Stanchions 120 Standard Pkgs. Index. VI to IX Starter Switches Starter Switches 90 Steerers 92 Steps - 80 Boarding 111 Folding 111 Step Plates 114 Stern - 108, 109 Lights 8 to 21, 26 to 32 Pole Lights 6 to 11 Stop - Door 140, 141 Window 144 Stoves - Alcohol 67 Parts	
Spotlight Unit 61 Spotlights 60 to 65 Spreader Lights 22 Spring Clamps 105 Springs for Dockline 125 Spring, Tiller Rope 126 Staffs, Flag 5 Stanchions 120 Standard Pkgs. Index. VI to IX Starter Switches 50, 51 Steerer Parts 94 Steerers 92 Steering Wheels 92 Steer Parts 94 Steer Parts 92 Steer Parts 92 Steer Parts 92 Steps - Boarding Boarding 111 Folding 111 Stop Plates 108, 109 Lights 8 to 21, 26 to 32 Pole Lights 6 to 11 Stop - Door 140, 141 Window 144 Stoves - Alcohol 67 Parts 67 Strainers - Fuel 99 Gasoline 99 Gasoline 99 Gasoline <td< td=""><td>Sounding Leads 87</td></td<>	Sounding Leads 87
Spotlight Unit 61 Spotlights 60 to 65 Spreader Lights 22 Spring Clamps 105 Springs for Dockline 125 Spring, Tiller Rope 126 Staffs, Flag 5 Stanchions 120 Standard Pkgs. Index. VI to IX Starter Switches 50, 51 Steerer Parts 94 Steerers 92 Steering Wheels 92 Steer Parts 94 Steer Parts 92 Steer Parts 92 Steer Parts 92 Steps - Boarding Boarding 111 Folding 111 Stop Plates 108, 109 Lights 8 to 21, 26 to 32 Pole Lights 6 to 11 Stop - Door 140, 141 Window 144 Stoves - Alcohol 67 Parts 67 Strainers - Fuel 99 Gasoline 99 Gasoline 99 Gasoline <td< td=""><td>Span Lights 34 to 37</td></td<>	Span Lights 34 to 37
Spotlight Unit 61 Spotlights 60 to 65 Spreader Lights 22 Spring Clamps 105 Springs for Dockline 125 Spring, Tiller Rope 126 Staffs, Flag 5 Stanchions 120 Standard Pkgs. Index. VI to IX Starter Switches 50, 51 Steerer Parts 94 Steerers 92 Steering Wheels 92 Steer Parts 94 Steer Parts 92 Steer Parts 92 Steer Parts 92 Steps - Boarding Boarding 111 Folding 111 Stop Plates 108, 109 Lights 8 to 21, 26 to 32 Pole Lights 6 to 11 Stop - Door 140, 141 Window 144 Stoves - Alcohol 67 Parts 67 Strainers - Fuel 99 Gasoline 99 Gasoline 99 Gasoline <td< td=""><td>Spikes Marline</td></td<>	Spikes Marline
Spotlights 60 to 65 Spreader Lights 22 Spring Clamps 105 Springs for Dockline 125 Spring, Tiller Rope 126 Staffs, Flag 5 Stanchions 120 Standard Pkgs. Index. VI to IX Starter Switches 50, 51 Steerer Parts 94 Steerers 92 Steering Wheels 92 Steerers 92 Steerers 92 Steerers 92 Steps - Boarding Boarding 111 Folding 111 Step Plates 114 Stern - 108, 109 Lights 8 to 21, 26 to 32 Pole Lights 6 to 11 Stop - Door Door 140, 141 Window 144 Stoves - Alcohol Alcohol 67 Parts 67 Strainers - Fuel Fuel 99 Gasoline 99 Gasol	Constinue I lais 61
Spreader Lights 22 Spring Clamps 105 Springs for Dockline 125 Spring, Tiller Rope 126 Staffs, Flag 5 Stanchions 120 Standard Pkgs. Index. VI to IX Starter Switches 50, 51 Steerer Parts 94 Steerers 92 Steering Wheels 92 Steerers 92 Steps - Boarding Boarding 111 Folding 111 Step Plates 114 Stern - 108, 109 Lights 8 to 21, 26 to 32 Pole Lights 6 to 11 Stop - Door Door 140, 141 Window 144 Stoves - Alcohol Alcohol 67 Parts 67 Strainers - Fuel Fuel 99 Gasoline 99 Gasoline 99 Hull 86 Inlet 86 Pump	
Spreader Lights 22 Spring Clamps 105 Springs for Dockline 125 Spring, Tiller Rope 126 Staffs, Flag 5 Stanchions 120 Standard Pkgs. Index. VI to IX Starter Switches 50, 51 Steerer Parts 94 Steerers 92 Steering Wheels 92 Steerers 92 Steps - Boarding Boarding 111 Folding 111 Step Plates 114 Stern - 108, 109 Lights 8 to 21, 26 to 32 Pole Lights 6 to 11 Stop - Door Door 140, 141 Window 144 Stoves - Alcohol Alcohol 67 Parts 67 Strainers - Fuel Fuel 99 Gasoline 99 Gasoline 99 Hull 86 Inlet 86 Pump	Spotlights 60 to 65
Spring Clamps 105 Springs for Dockline 125 Spring, Tiller Rope 126 Staffs, Flag 5 Stanchions 120 Standard Pkgs. Index. VI to IX Starter Switches 50, 51 Steerer Parts 94 Steerers 92 Steerers 111 Steps 113 Boarding 111 Step Plates 108, 109 Lights 8 to 21, 26 to 32 Pole Lights 6 to 11 Stop 6 Door 140, 141 Window 144 Stoves – 67 <td>Spreader Lights 22</td>	Spreader Lights 22
Springs for Dockline 125 Spring, Tiller Rope 126 Staffs, Flag 5 Stanchions 120 Standard Pkgs. Index. VI to IX Starter Switches 50, 51 Steerer Parts 94 Steerer Parts 92 Steerer Parts 92 Steerers 92 Steering Wheels 92 Steers - Boarding Boarding 111 Folding 111 Step Plates 114 Stern - Chocks Chocks 108, 109 Lights 8 to 21, 26 to 32 Pole Lights 6 to 11 Stop - Door Door 140, 141 Window 144 Stoves - Alcohol Alcohol 67 Parts 67 Strainers - Fuel Fuel 99 Gasoline 99 Hull 86 Inlet 86 Nump 77 Round 86<	
Spring, Tiller Rope 126 Staffs, Flag 5 Stanchions 120 Standard Pkgs. Index. VI to IX Starter Switches 50, 51 Steerer Parts 94 Steerer Parts 92 Steerer Parts 111 Folding 111 Step Plates 114 Stern - Chocks 108, 109 Lights 8 to 21, 26 to 32 Pole Lights 6 to 11 Stop - Door 140, 141 Window 144 Stoves - Alcohol 67 Alcohol 67 Parts 67	Conting Granps 11111111111111111
Staffs, Flag 5 Stanchions 120 Standard Pkgs. Index. VI to IX Starter Switches 50, 51 Steerer Parts 94 Steerers 92 Steering Wheels 92 Steerers 111 Steps 114 Stern 6 Door 108, 109 Lights 8 to 21, 26 to 32 Pole Lights 6 to 11 Stop 6 Alcohol 67 Parts 67 Strainers – 99 Gasoline	Springs for Dockline 125
Staffs, Flag 5 Stanchions 120 Standard Pkgs. Index. VI to IX Starter Switches 50, 51 Steerer Parts 94 Steerers 92 Steering Wheels 92 Steerers 111 Steps 114 Stern 6 Door 108, 109 Lights 8 to 21, 26 to 32 Pole Lights 6 to 11 Stop 6 Alcohol 67 Parts 67 Strainers – 99 Gasoline	Spring, Tiller Rope 126
Stanchions 120 Standard Pkgs. Index. VI to IX Starter Switches 50, 51 Steerer Parts 94 Steerer Parts 92 Steerers 92 Steering Wheels 92 Steer Parts 92 Steerers 92 Steering Wheels 92 Steer Parts 92 Steerers 92 Steer Parts 92 Steerers 92 Steer Parts 92 Steer Parts 92 Steer Parts 111 Folding 111 Step Plates 114 Ster Plates 114 Ster Plates 108, 109 Lights 8 to 21, 26 to 32 Pole Lights 6 to 11 Stop - 140, 141 Window 144 Stoves - Alcohol 67 Parts 67 Strainers - Fuel 99 Gasoline 99 Gasoline 99 Hull 86	Staffs, Flag 5
Standard Pkgs. Index. VI to IX Starter Switches	Stanchions 120
Starter Switches 50, 51 Steerer Parts 94 Steerers 92 Steering Wheels 92 Steps - Boarding 111 Folding 111 Folding 111 Step Plates 114 Stern - Chocks 108, 109 Lights 8 to 21, 26 to 32 Pole Lights 6 to 11 Stop - Door 140, 141 Window 144 Stoves - Alcohol 67 Alcohol 67 Parts 67 Strainers - Fuel 99 Gasoline 99 Hull 86 Inlet 86 Pump 77 Round 86 Scoop 86 98, 99 99 Strap Hinges 146 Straps - Cable 47	Chandred Direct Lader VI to IV
Steerer Parts 94 Steerers 92 Steering Wheels 92 Steps - Boarding 111 Folding 111 Folding 111 Step Plates 114 Stern - Chocks 108, 109 Lights 8 to 21, 26 to 32 Pole Lights 6 to 11 Stop - Door 140, 141 Window 144 Stoves - Alcohol 67 Alcohol 67 67 Parts 67 Strainers - Fuel 99 Gasoline 99 Gasoline 99 Hull 86 Inlet 86 Scoop 86 Water 86, 98, 99 Straps - Cable 47	Standard Pkgs. Index. VI to IA
Steerers 92 Steering Wheels 92 Steps - Boarding 111 Folding 111 Folding 111 Step Plates 114 Stern - Chocks 108, 109 Lights 8 to 21, 26 to 32 Pole Lights 6 to 11 Stop - Door 140, 141 Window 144 Stoves - Alcohol 67 Parts 67 Strainers - Fuel 99 Gasoline 99 Hull 86 Inlet 86 Yump 77 Round 86 Scoop 86 Water 86, 98, 99 Straps - Cable 47	
Steerers 92 Steering Wheels 92 Steps - Boarding 111 Folding 111 Folding 111 Step Plates 114 Stern - Chocks 108, 109 Lights 8 to 21, 26 to 32 Pole Lights 6 to 11 Stop - Door 140, 141 Window 144 Stoves - Alcohol 67 Parts 67 Strainers - Fuel 99 Gasoline 99 Hull 86 Inlet 86 Yump 77 Round 86 Scoop 86 Water 86, 98, 99 Straps - Cable 47	Steerer Parts
Steering Wheels 92 Steps - Boarding 111 Folding 111 Step Plates 114 Stern - Chocks 108, 109 Lights 8 to 21, 26 to 32 Pole Lights 6 to 11 Stop - Door 140, 141 Window 144 Stoves - Alcohol 67 Parts 67 Strainers - Fuel 99 Gasoline 99 Hull 86 Inlet 86 yump 77 Round 86 98, 99 Strap Hinges 146 Straps - Cable 47	
Steps - Boarding . 111 Folding . 111 Step Plates . 114 Stern - Chocks . 108, 109 Lights . 8 to 21, 26 to 32 Pole Lights . 6 to 11 Stop - Door . 140, 141 Window . 144 Stoves - Alcohol . 67 Parts . 67 Strainers - Fuel . 99 Gasoline . 99 Hull . 86 Inlet . 86 Water . 86, 98, 99 Strap Hinges . 146 Straps - Cable . 47	
Boarding 111 Folding 111 Step Plates 114 Stern 114 Stern 108, 109 Lights 8 to 21, 26 to 32 Pole Lights 6 to 11 Stop 0 Door 140, 141 Window 144 Stoves 67 Alcohol 67 Parts 67 Strainers 99 Gasoline 99 Hull 86 Inlet 86 Yump 77 Round 86 Strap Hinges 146 Straps 146 Straps 26, 98, 99	
Folding 111 Step Plates 114 Stern - Chocks 108, 109 Lights 8 to 21, 26 to 32 Pole Lights 6 to 11 Stop - Door 140, 141 Window 144 Stoves - Alcohol 67 Parts 67 Strainers - Fuel 99 Gasoline 99 Hull 86 Inlet 86 Scoop 86 Water 86, 98, 99 Straps - Cable 47	Steps —
Folding 111 Step Plates 114 Stern - Chocks 108, 109 Lights 8 to 21, 26 to 32 Pole Lights 6 to 11 Stop - Door 140, 141 Window 144 Stoves - Alcohol 67 Parts 67 Strainers - Fuel 99 Gasoline 99 Hull 86 Inlet 86 Scoop 86 Water 86, 98, 99 Straps - Cable 47	Boarding 111
Step Plates 114 Stern – Chocks 108, 109 Lights 8 to 21, 26 to 32 Pole Lights 6 to 11 Stop – Door 6 to 11 Door 140, 141 Window 144 Stoves – Alcohol 67 Parts 67 Strainers – Fuel 99 Gasoline 99 Hull 86 Inlet 86 Pump 77 Round 86 Strap Hinges 146 Straps – Cable 47	
Stern – Chocks 108, 109 Lights 8 to 21, 26 to 32 Pole Lights 6 to 11 Stop – 0007 Door 140, 141 Window 144 Stoves – 41cohol Alcohol 67 Parts 67 Strainers – Fuel Fuel 99 Gasoline 99 Hull 86 Inlet 86 Pump 77 Round 86 Stoop 86 Strap Hinges 146 Straps – Cable 47	
Chocks 108, 109 Lights 8 to 21, 26 to 32 Pole Lights 6 to 11 Stop 0 Door 140, 141 Window 144 Stoves 67 Alcohol 67 Parts 67 Strainers 7 Fuel 99 Gasoline 99 Hull 86 Inlet 86 Pump 77 Round 86 Scoop 86 Water 86, 98, 99 Straps 146 Straps 26, 98, 99	· · · · · · · · · · · · · · · · · · ·
Pole Lights 6 to 11 Stop	Stern –
Pole Lights 6 to 11 Stop	Chocks 108, 109
Pole Lights 6 to 11 Stop	Lights 8 to 21 26 to 32
Stop – Door 140, 141 Window 144 Stoves – Alcohol 67 Alzonol 67 67 Strainers – Fuel 99 Gasoline 99 99 Hull 86 Inlet 86 Pump 77 Round 86 Scoop 86 Water 86, 98, 99 Strap Hinges 146 Straps – Cable 47	
Door	
Stoves – Alcohol 67 Parts 67 Strainers – Fuel 99 Gasoline 99 Hull 86 Inlet 86 Pump 77 Round 86 Scoop 86 Water 86, 98, 99 Strap Hinges 146 Straps – Cable 47	Stop –
Stoves – Alcohol 67 Parts 67 Strainers – Fuel 99 Gasoline 99 Hull 86 Inlet 86 Pump 77 Round 86 Scoop 86 Water 86, 98, 99 Strap Hinges 146 Straps – Cable 47	Door
Stoves – Alcohol 67 Parts 67 Strainers – Fuel 99 Gasoline 99 Hull 86 Inlet 86 Pump 77 Round 86 Scoop 86 Water 86, 98, 99 Strap Hinges 146 Straps – Cable 47	Window 144
Alcohol	WIIIdow
Parts 67 Strainers 99 Gasoline 99 Hull 86 Inlet 86 Pump 77 Round 86 Scoop 86 Water 86, 98, 99 Strap Hinges 146 Straps 2 Cable 47	
Strainers – 99 Gasoline 99 Hull 86 Inlet 86 Pump 77 Round 86 Scoop 86 Water 86, 98, 99 Strap Hinges 146 Straps – Cable 47	Alcohol 67
Strainers – 99 Gasoline 99 Hull 86 Inlet 86 Pump 77 Round 86 Scoop 86 Water 86, 98, 99 Strap Hinges 146 Straps – Cable 47	Parts
Fuel 99 Gasoline 99 Hull 86 Inlet 86 Pump 77 Round 86 Scoop 86 Water 86, 98, 99 Strap Hinges 146 Straps – Cable Cable 47	
Gasoline 99 Hull 86 Inlet 86 Pump 77 Round 86 Scoop 86 Water 86, 98, 99 Strap Hinges 146 Straps – Cable Cable 47	
Hull 86 Inlet 86 Pump 77 Round 86 Scoop 86 Water 86, 98, 99 Strap Hinges 146 Straps – Cable Cable 47	
Hull 86 Inlet 86 Pump 77 Round 86 Scoop 86 Water 86, 98, 99 Strap Hinges 146 Straps – Cable Cable 47	Gasoline 99
Inlet 86 Pump 77 Round 86 Scoop 86 Water 86, 98, 99 Strap Hinges 146 Straps 6 Cable 47	
Pump 77 Round 86 Scoop 86 Water 86, 98, 99 Strap Hinges 146 Straps 2 Cable 47	
Round 86 Scoop 86 Water 86, 98, 99 Strap Hinges 146 Straps 47	
Scoop 86 Water 86, 98, 99 Strap Hinges 146 Straps 47	Pump 77
Scoop 86 Water 86, 98, 99 Strap Hinges 146 Straps 47	Round 86
Water 86, 98, 99 Strap Hinges 146 Straps 2 Cable 47	
Strap Hinges 146 Straps – Cable 47	
Straps – Cable	
Straps – Cable 47	Strap Hinges 146
Cable 47	
Deck 127	
Eye 127	Eve
Struts 98	

rage	
Stuffing Boxes 93, 96, 97	
Stuffing Box Nuts 96	
Switch —	
Name Plates 47	
Panels 48	
Switches —	
Blower & Ignition 68	
Electric 50 to 52	
Panels, Modular 49	
Pump 80	
Safety Main 51	
Swivel –	
Eye Blocks 129	
Eye Mooring Hooks . 132	
Eye Pulleys 128	
Eye Snaps 132	
Swivels 136	

S

т

"T" Hinges 146
Table Brackets 110
Table Leg Fasteners 144
Tail Pieces 85
Tank -
Caps 101
Clamps 102
Filler 101
Vents 102
Terminal Blocks 48, 52
Thimbles, Rope 134
Throttle Controls 94
Thru-Hull Connections
84, 85 Tiller –
Rope 126
Rope Clamps 126 Rope Guides 125
Rope Guides 125
Rope Pulleys 128
Rope Tighteners 126
Toggle Switches 50
Tools, Hand 131
Towing –
Hooks 112, 124
Lights 26 to 32
Trailer, 4-Way Connector 45
Terrer
Drain Plugs 76
Eyes 113
Handles 115
Pole Lights 11
Stern Light 15, 18
Ventilators 72, 73
Trays, Ash 87
Trim, Hatch
Trolling Pin 154
Tube Flanges 103
Trolling Pin154Tube Flanges103Tubing, Grab Rail121
Turbine Ventilators 75



PERKINS MARINE LAMP & DARDWARE GORP.

ALPHABETICAL INDEX

W

•

T

Page

Turnbuckles 135 Turns, Cupboard 139

U

Universal Joints				93
Universal Struts				98
Utility Light			55,	56

V

Vapor-Proof Fixtures	59
Ventilator –	
Cowl	74
Gas Tank 1	02
Locker	72
Shell Type 70,	71
Transom 72,	73
Turbine	75
Ventilators 69 to	75

Page
Wall Lamps 39, 60
Wardrobe Hooks 145
Water -
Faucets 81
Inlet Fitting 81
Outlet 86
Ski Towing Hooks 112,
124
Strainers 86, 98, 99
Watertight -
Cable Outlets 54
Connection Box 52
Connections 52, 54
Dome Lights 59
Receptacles 52
Switches 52
Wheels, Steering 92
Whistle Signal Light 31
Whistles
Wicks 40
Wind Pennants 87
Window -
Adjusters 122, 123
Handle, Sliding 144
Lock 144
Stop 144

Page Windows 90 Windshield -**Combination Bow and** Anchor Light 6,7 Adjusters 122, 123 Keeper & Plate 123 Mounting Brackets . . 123 Pole Light for 10, 11 Wipers 118 Wing Nuts 133 Wing Pumps 80 Wire -Bowden 95 Rope Clips 133 Rope Pulleys 129 Rope Thimbles 134 Υ Yardarm Lights 13

Ζ

Zincs 104, 105

W



185





The Perko heritage dates back to 1907 when the late Frederick Perkins with his son, Louis, founded a small shop in Brooklyn, N. Y. to manufacture oil lanterns and navigational lights for the maritime industry. Soon the quality of their products became recognized and the company prospered to the point where it incorporated in 1917. During the decades to follow, the original Brooklyn shop was expanded many times to keep pace with the growing demand for the ever broadening Perko line. By 1960 further plant expansion was no longer feasible because of property limitations.


At this point the surviving Co-Founder, Louis Perkins, decided to move the entire operations to its present facility in Miami, Florida. He coordinated and supervised the monumental relocation and played a vital role in planning the highly efficient plant layout.

As a result of his vision and determination, all manufacturing facilities in the Miami plant are effectively arranged under one roof. Every step of production from the bronze and die cast foundry to final assembly and inspection is completely coordinated.

Before his passing in 1964, Louis E. Perkins devoted his efforts to making sure his new plant, the most modern in the industry, produced quality products worthy of the Perko name he founded.

The original area of the plant in Miami in 1961 was 90,000 square feet. The total enclosed area is now 147,000 square feet, which includes a 42,000 square foot addition just completed to improve service and quality.





Frederick Perkins

CO-FOUNDERS

Louis E. Perkins



