



#### FOREWORD AND GENERAL INFORMATION

This catalog has been arranged for convenient reference by grouping the material according to its application in the marine field.

You will find illustrated herein a number of new items added to our fast growing line, indicating constant attention to changes in the marine field, our determination to keep abreast of the times and to retain the ability to supply the most desirable and modern equipment.

Of course we continue our strictest rules of adherence to highest quality and finish, fastest possible delivery and cooperation with our numerous friends and customers throughout the world.

Our products are sold only through marine supply jobbers and dealers, but we will gladly assist the boat-owner when he has need for same.

#### PRICES AND TERMS

Our costs are subject to change due to causes beyond our control. The prices listed herein are only intended for guidance of our jobbers and do not necessarily establish resale prices. Applicable governmental regulations, shipping costs and other complications should be considered in arriving at a fair price. All prices are subject to change without notice and are F.O.B. Miami, Florida, unless quoted otherwise. Terms are 30 days net; 2% if payment is sent 10 days from date of invoice.

We assume no responsibility or liability for any loss, damage or delay caused by strikes, fire, acts of God, or for any other cause which is unavoidable or beyond our reasonable control.

#### **GUARANTEE**

Every item bearing our trade-mark is guaranteed free from defects at time of shipment. In case of defects, adjustments will gladly be made, provided the material is returned to our factory and repairs have not been attempted by other than our own workmen.

#### DESIGNS

For the purpose of constant improvement in our products, the designs and specifications are subject to change without notice.

#### **RETURN GOODS**

Material made to order is not returnable. Stock material is only returnable when permission has been granted by us, and is subject to a handling and refinishing charge. Shipping charges must be prepaid. Be sure to give date and number of invoice. Permission must be requested within 30 days after receipt of material.

#### WEIGHTS

The weights given in this catalog are not guaranteed, but have been carefully determined and should be sufficient for general purposes.

#### RATING

Orders from firms unknown to us and having no satisfactory commercial credit rating must be accompanied by cash or satisfactory references. C.O.D. shipments will be made if a 25% deposit is sent with order.

#### SHIPPING INSTRUCTIONS

Customers should send specific shipping instructions, if this is not done, we will use our own judgment in selecting route.

After delivery of goods to Carrier, we assume no responsibility for delay, loss or damage, same being beyond our control. We will, however, assist in tracing shipments upon request.

#### COPYRIGHT

This catalog including all of its illustrations, form and data is protected by copyright. Same may not be reproduced in other catalogs, circulars, leaflets, etc. without our written permission.



# perkins marine

lamp and hardware corporation (ESTABLISHED 1907 — INCORPORATED 1917)

Factory and Main Office 16490 Northwest 13th Avenue • P. O. Box D Miami, Florida • 33164

Telephone Area Code 305 — 621-7525


Cable Address
"PERKO" Northmiamiflorida

Manufacturers of SHIP AND BOAT EQUIPMENT
NAVIGATION LIGHTS
MARINE HARDWARE FOR ALL SIZES AND TYPES OF VESSELS





COPYRIGHT 1968 in U.S. and Canada by Perkins Marine Lamp and Hardware Corp.



### Sales Representatives

District Sales Managers in the U.S. and in Adjacent Areas



Staff



LEROY F. HOLLENBECK 2nd Vice President Manufacturing



JOHN P. RUSH Asst. Sales Manager



EMILY MANDELION
Sales Department



ALLEN W. MATTHEWS, JR. Sales Department



JOHN W. LEE Export Manager



FELIX F. TRANCHINA Gulf Coast States Alabama to Texas and Tennessee



ROLAND E. McCUNE California, Nevada, Utah, Colorado, Arizona Wyoming, Southern Idaho, New Mexico, Hawaii



JOHN B. MERIFIELD Washington, Oregon, Northern Idaho, Montane, British Columbia, Alaska, Alberta













#### **SALES REPRESENTATIVES:**

PACIFIC COAST AREA McCUNE WESTERN, INC. 1675 Rollins Road, Suite B2

Burlingame, Calif. 94010 McCUNE-WESTERN, INC. ASSOCIATE

James Dugan 892 West 18th St. Costa Mesa, Calif. 92627

JOHN B. MERIFIELD CO., INC. 909 Western Avenue Seattle, Washington 98104

GULF COAST AREA

F. F. TRANCHINA COMPANY, INC. 1005-1013 Magazine St. New Orleans, La. 70130

F. F. TRANCHINA COMPANY OF TEXAS, INC.

Robert Tranchin 2669 Myrtle Springs Ave. Dallas, Texas 72330

F. F. TRANCHINA COMPANY OF TEXAS, INC. Robert Jones

7123 Roos Houston, Texas 77036

F. F. TRANCHINA SALES COMPANY, INC.

Frank R. Marnhout 214 N. Mendenhall Road Memphis, Tenn. 38117

F. F. TRANCHINA COMPANY, INC. Harold Bube 1121 Regent Drive

Birmingham, Ala. 35226 SOUTHERN AREA

HENRY S. GARTNER P.O. Box 1699 Fort Lauderdale, Fla. 33302

HENRY S. GARTNER ASSOCIATE Earl V. "Swede" Aronson 500 Brown Road Anderson, South Carolina 29623 HENRY S. GARTNER ASSOCIATE George P. Bunnell

P.O. Box 611 Vero Beach, Florida 32960 MID-ATLANTIC AREA RAYMOND J. MURPHY 946 Bayside Rockaway Point, N.Y. 11697

NEW ENGLAND AREA WM. K. CARSWELL Southwest Harbor Maine 04679

MID-WEST AREA Eastern Division HERBERT M. HILL, JR. P.O. Box 340 Buffalo, N.Y. 14240 HERBERT M. HILL ASSOCIATE Edward Sheldon 4280 St. Paul Blvd. Rochester, N.Y. 14617 HERBERT M. HILL ASSOCIATE William Enright 4937 Pine Ridge Road Toledo, Ohio 43615

MID-WEST AREA Central Division ARTHUR J. THOMPSON 110 E. Madison St. South Bend, Indiana 46601

MID-WEST AREA Western Division MIDWESTERN SALES COMPANY, INC. W. Wm. Graham 7819 Wornall Road Kansas City, Mo. 64114

STATE OF MINNESOTA WM. D. GREENE 803 Waukegan Rd. Deerfield, III. 60015

CENTRAL AMERICA AREA CHARLES S. ABERNATHY P.O. Box 3501 Panama, Rep. de Panama









## HIGHLIGHTS OF THE LAW AND REGULATIONS CG-290 JANUARY 1968

LIGHTS REQUIRED ON BOATS UNDERWAY BETWEEN SUNSET AND SUNRISE

POWER BOATS Under 65 feet and all Sailing Vessels at anchor must display anchor lights except those under 65 feet in "special anchorage area"

located 9 ft. above gunnels 20 pts. 3 mi.

10 pts.

1 mi.

12 pts.

10 pts. 1 mi. or 20 pt. comb.

2 mi.

20 pts. 3 mi.

10 pts. 1 mi. or 20 pt. comb.

12 pts.

2 mi.

#### ROWING BOATS

Rowing boats, whether under oars or sail, shall have ready at hand a lantern showing a white light which shall be temporarily exhibited in sufficient time to prevent collision







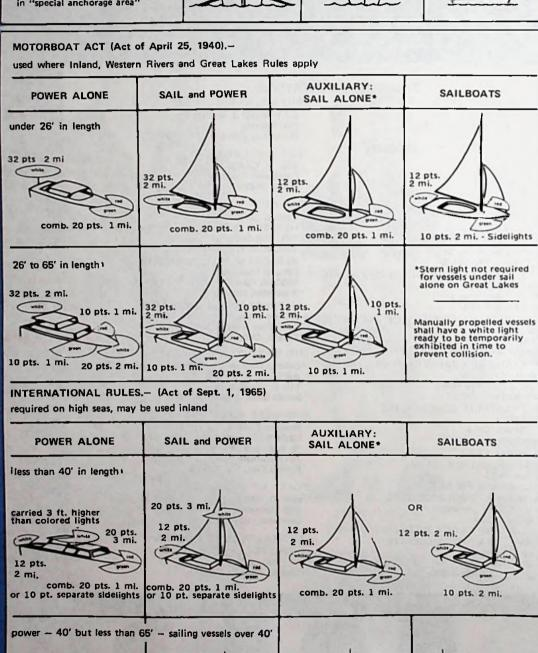
Red over Green 20 pt. 2 mi. for masthead optional for all sallboats

20 pts. 2 mi. optional & additional

10 pts. 2 mi. 3 ft. screen on sidelights

12 pts. 2 mi.

10 pts.



# FROM U.S. COAST GUARD (CG-290) DATED JANUARY 1968

#### **MEASURING FOR "CLASS"**

For determining "class" the length of a boat is the distance measured from end to end over the deck excluding sheer. It means a straight line measurement of the overall length from the foremost part of the vessel to the aftermost part of the vessel, measured parallel to the centerline. Bowsprits, bumpkins, rud-

ders, outboard motors and brackets, and similar fittings or attachments are not to be included in the measurement.

For additional information see "Recreation Boating Guide" (CG-340) or inquire at any Coast Guard Marine Inspection office.

#### Minimum Required Equipment

EQUIPMENT	CLASS A (Less than 16 feet)	CLASS 1 (16 feet to less than 26 feet)	CLASS 2 (26 feet to less than 40 feet)	CLASS 3 (40 feet to not more than 65 feet)
BACK-FIRE FLAME ARRESTOR	One approved device 1940, except outboa	e on each carburetor o rd motors.	f all gasoline engines i	nstalled after April 25,
VENTILATION	properly and efficien	itly ventilating the bilges r decked over after Ap	of every engine and fu	ent for the purpose of el-tank compartment of oline or other fuel of a
BELL	None.*	None.*	One, which when stubell-like tone of full ro	ruck, produces a clear, aund characteristics.
LIFESAVING	purpose water safety	preserver, buoyant ves buoyant device, or buo being towed on water sk	oyant cushion for each	One approved life pre- server or ring buoy for each person on board.
WHISTLE	None.*	One hand, mouth, or power operated, audible at least 1/2 mile.		One power operated, audible at least 1 mile.
FIRE EXTINGUISHER_ PORTABLE When NO fixed fire extinguishing system is installed in machinery space(s).	able fire extinguish outboard motorboat length and not carry if the construction of	pe approved hand port- ner. (Not required on t less than 26 feet in ring passengers for hire of such motorboats will apment of explosive or apors.)	At least Two B-1 type approved hand portable fire extinguishers; OR At least One B-11 type, approved hand portable fire extinguisher.	At least Three B-1 type approved hand portable fire extinguishers; OR At least One B-11 type Plus One B-11 type approved hand portable fire extinguisher.
When fixed fire extinguishing system is installed in machinery space(s).	None.	None.	At least One B-1 type approved hand portable fire extinguisher.	At least Two B-1 type approved hand portable fire extinguishers OR At least One B-11 type approved hand portable fire extinguisher.

Type Size Approval No. 162-028 . . . . " Marine Type USCG

\*NOTE.—Not required by the Motorboat Act of 1940; however, the "Rules of the Road" require these Vessels to sound proper signals.

\*\*NOTE.—Toxic vaporizing-liquid type fire extinguishers, such as those containing carbon tetrachloride or chlorobromomethane, are not accepted as required approved extinguishers on uninspected vessels (private pleasure craft).



Fig. 1215

#### NEW

#### "FUTURA" COMBINATION BOW LIGHT-Fig. 1215

Zamak Die Casting — Chromium Plated — Red and Green Fresnel Lenses — Double Contact Electric Socket — With 12 Volt 6 C.P. Bulb

Smooth attractive styling compatible with our Deck Ventilators — Figs. 866, 867, etc.

Each	Height Inches	Width Inches	Length Inches	Staff Socket Inches	Weight Pounds
\$6.75	2-1/2	3-3/4	5-1/2	3/4	1-1/8

Flag staff, see Fig. 1230. Spare lenses, \$.85 each. Spare electric socket, \$.85 each.



Fig. 1217

#### NEW

#### "HEFTY" COMBINATION BOW LIGHT-Fig. 1217

Zamak Die Casting — Chromium Plated — Red and Green Fresnel Lenses — Double Contact Electric Socket — With 12 Volt 6 C.P. Bulb

A hefty light for a sturdy boat - they go together.

Each	Height Inches	Width Inches	Length Inches	Staff Socket Inches	Weight Pounds
\$6.85	3-3/8	3-1/2	6-3/4	3/4	1-3/8

Flag staff, see Fig. 1230. Spare lenses, \$.85 each. Spare electric socket, \$.85 each.



Fig. 1260

#### "ROCKET" COMBINATION BOW LIGHT-Fig. 1260

Zamak Die Casting — Chromium Plated — Red and Green Fresnel Lenses — Double Contact Electric Socket — With 12 Volt, 6 C.P. Bulb

Each	Height Inches	Length Overall Inches	Height Lens Inches	Flagpole Socket Inches	Weight Pounds
\$7.00	2-5/8	9-3/4	1-1/2	3/4	1-3/4

Price does not include flag staff, see Fig. 1239. Spare Lenses, \$.85 each. Spare electric socket, \$.85 each.

#### "RANGER" COMBINATION BOW LIGHT-Fig. 1218

Zamak Die Casting — Chromium Plated — Red and Green Fresnel Lenses — Rebulbing Feature — Double Contact Electric Socket — With 12 Volt, 6 C.P. Bulb

Size Height Staff
Each Inches Inches Inches Inches Sex Height Socket Weight Inches Inc

Price does not include flag staff, see Fig. 1230.
Spare lenses, \$.85 each.
Spare electric socket, \$.85 each.
Spare rebulbing feature, consisting of plate and D.C. Socket,
\$1.60 each.

"LITTLE JOE" COMBINATION BOW LIGHT-Fig. 1146

Zamak Die Casting - Chromium Plated - With 12 Volt, 2

C.P. Bulb

Each Inches Inches Lens Staff Socket Weight Inches Ounces
\$4.95 2-1/4 4-1/2x2-3/8 1-7/8 1/2 7

Spare miniature bayonet socket, \$.60 each. Spare lenses, \$.85 each. Flag staff, see Fig. 495.

#### "GUIDE" COMBINATION BOW LIGHT-Fig. 1203

Zamak Die Casting — Chromium Plated — Red and Green Fresnel Lenses — Double Contact Electric Socket — With 12 Volt, 6 C.P. Bulb

Complete with base flange for quick mounting. 3 screw holes.

Designed with wide contours for modern broad decked boats.

Each	Height Inches	Width Inches	Length Inches	Staff Socket Inches	Weight Pounds
\$8.75	3	7-1/2	5-3/4	3/4	1-3/4

Price does not include flag staff, see Fig. 1239. Spare lenses, \$.85 each. Spare electric socket, \$.85 each.

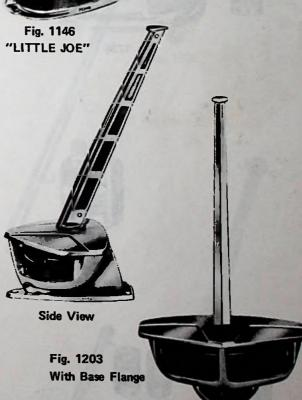
## "GUIDE" COMBINATION BOW LIGHT—Fig. 1202 Same as Fig. 1203 Above Except Without Base Flange

Base of light mounts directly on deck. Top casting is easily removed for installation by loosening one screw inside staff socket.

Each Inches Inches Inches Inches Section Secti	s Pounds
--	----------

Other Specifications and spare parts same as Fig. 1203.





Front View

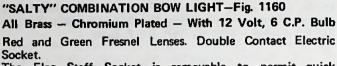


Fig. 1202
Without Base Flange





Fig. 1160 "SALTY"



The Flag Staff Socket is removable to permit quick rebulbing

Each	Height Inches	Base Inches	Wigth Base Inches	Lens Inches	Weight Pounds
\$11.25	3-1/8	7-3/8	4-1/4	2-1/2	1-1/4

Spare lenses, \$.85 each.
Spare electric socket, \$.85 each.



Fig. 1236

#### COMBINATION BOW LIGHT-Fig. 1236

Zamak Die Casting — Chromium Plated — Self Contained Battery Type — with Flag Pole Socket and Switch — For Single Cell Flashlight Battery

\* -

With red and green fresnel lenses, miniature socket and bulb. Battery not included. Alkaline batteries are recommended for longer life.

Each	Height	Base	Lens	Socket	Weight
	Inches	Inches	Inches	Inches	Pounds
\$9.25	3-7/8	6-1/4x3-7/8	2-1/2	3/4	1-1/8

Spare lenses, \$.85 each. Spare bulb, see Fig. 56, 1.3 volts



Fig. 1144

### COMBINATION BOW LIGHT FOR SAIL BOATS—Fig. 1144 Wrought Brass — Electric

For mounting on forward part of mast. Complete with red and green fresnel lenses and double contact electric socket.

Chromium Plated Each	Height Overall Inches	Diam. Body Inches	Height Lens Inches	Weight Pounds
\$10.00	4-1/2	2-7/8	2-1/2	3/4

Spare lenses, .85 each.
Spare electric socket, \$1.00 each.



Fig. 54 Side Lights





Fig. 55 Stern Lights

#### LIGHTS FOR SAILBOATS—Figs. 54 & 55 Self Contained Battery Operated With Switch

For use with 2 "D" cells, we recommend the well advertised alkaline batteries, which by our own tests give good results and long life when used intermittently.

- \*-

Height Overall Inches 4-1/4

Weight Each Ounces 13

FIG. 54 – 10 POINT SIDE LIGHTS, RED AND GREEN FRESNEL LENSES, GALVANIZED BODY. WITHOUT BATTERIES, PER PAIR \$29.80
FIG. 55 – 12 POINT STERN LIGHT, CLEAR FRESNEL LENS, GALVANIZED BODY. WITHOUT BATTERIES,

**EACH \$14.90** 

# PEDRIUS MADINE LAMP & HANDWARE CORP.

FLAG STAFF-Fig. 1239

Zamak Die Casting - Chromium Plated

Attractive structural design adds a great deal of class to the bowlight.

Has neoprene "O" ring for firm grip in staff socket.

Each	Length Overall Inches	Diameter of Base Inches	Weight Ounces
\$3.30	12	3/4	10
Standard package	10 pieces.		

FLAG STAFF-Fig. 1230

Ultra Modern Dynaform Taper Design Zamak Die Cast Chromium Plated

Neoprene Rubber "O" Ring in base for holding in Flag Pole socket.

Each	Length Overall Inches	Diameter Base Inches	Weight Ounces
\$2.90	14	3/4	8

Standard package 10 pieces

#### FLAG STAFF-Fig. 495

Brass - Chromium Plated

With eyes for flag halyard. Sizes No. 2 and 3 have rubber "O" ring for firm fit in socket.

No.	Each	Length Inches	Diam. Base Inches	Weight Ounces
1	\$4.00	14	1/2	2
2	4.50	14	3/4	3
3	4.80	18	3/4	6

Standard package 10 pieces.

#### WOOD FLAG STAFF-Fig. 496 Solid Mahogany - Varnished

No.	Each	Length Overall Inches	Diam. Base Inches	Weight Ounces
2	\$3.60	14	3/4	2-1/2
3	4.00	18	3/4	3-1/2
4	4.35	18	1	5
5	5.15	24	1	6
6	7.75	30	1-1/4	9-1/2
7	9.25	36	1-1/4	14
8	12.75	48	1-1/4	27

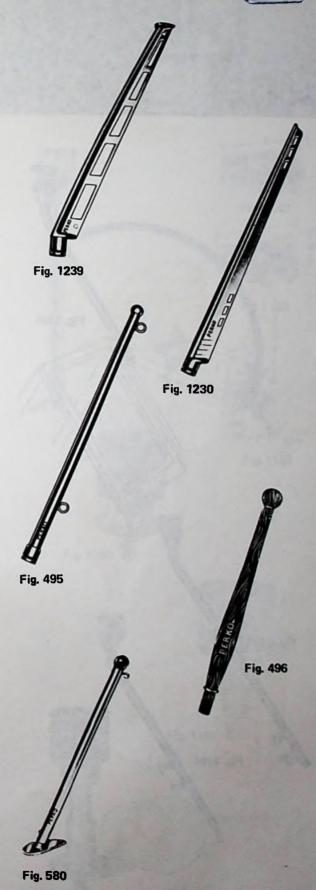
With brass ferrule, add \$.95 each. With chromium ferrule, add \$1.20 each.


#### STERN FLAG STAFF-Fig. 580

Brass - Chromium Plated with Walnut Ball

Complete with base and spring operated button for quick detachment from base.

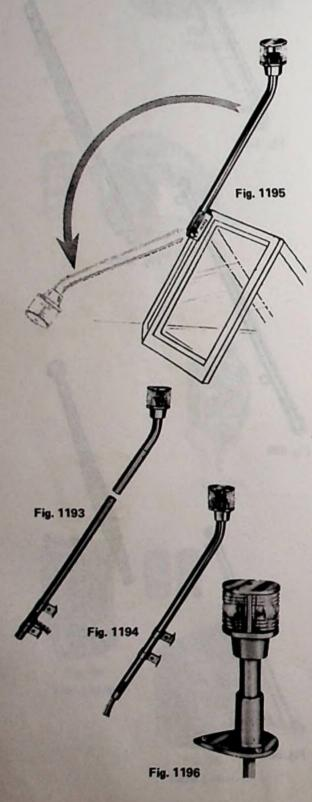
No.	Each	Length Overall Inches	Diameter Pole Inches	Dimensions Base Inches	Weight Pounds
2 3	\$9.25	24	3/4	3-3/8x2-1/4	3/4
	9.75	30	3/4	3-3/8x2-1/4	7/8





### COMBINATION BOW

Here's a dual purpose fitting designed with acompartmented globe section each of which contains a bulb. When the forward compartment is illuminated, the light serves as a bow light which meets the requirements for a 20 point light easily mounted at least 3' above the colored side or combination light. When both compartments are illuminated, it serves as a 32 point anchor light visible all round the horizon.



#### FOLD DOWN ASSEMBLY - Fig. 1195

For Windshield Mounting — Brass Pole — Chromium Plated — Stainless Steel Mounting Bracket — Complete with 2 Bulbs, 12 volt

Each	Length Overall Inches	Mounting Bracket Inches	Diameter Tubing Inches	Weight Pounds
\$18.00	20	1-11/16 x 3	3/4	7/8

Glare Shield for above, see Fig. 1192.

#### PULL-APART ASSEMBLY - Fig. 1193

For Windshield Mounting — Brass Pole — Chromium Plated — Stainless Steel Mounting — Brackets and Cap for Lower Section — Complete with 2 Bulbs, 12 Volt.

Electric connectors are inside tubing.
Contact is made when upper section is mounted.

No.	Length Overall Inches	Each	Height Bottom Section Inches	Width Brackets Inches	Diameter Tubing Inches	Weight Pounds
2	24	\$20.00	16	1	3/4	1-1/4
3	30	20.85	16	1	3/4	1-1/2

Glare Shield for above, see Fig. 1192.

#### FIXED ASSEMBLY - Fig. 1194

For Windshield Mounting — Brass Pole — Chromium Plated — Stainless Steel Mounting Brackets — Wires May be Through Side or Out Bottom of Tubing — Complete with 2 Bulbs, 12 Volts

No.	Length Overall Inches	Each	Width Brackets Inches	Diameter Tubing Inches	Weight Pounds
2	24	\$15.75	1	3/4	1
3	30	16.60	3.1	3/4	1-1/8

Glare Shield for above, see Fig. 1192.

#### FIXED ASSEMBLY - Fig. 1196

For Hard Top Mounting — Brass Pole — Chromium Plated — Complete with 2 Bulbs, 12 Volt

No.	Each	Height Overall Inches	Size Base Inches	Weight Pounds	
1 2	1 \$9.25 2 10.10		6	3x2 3x2	3/4

#### ELECTRIC LAMP FOR ALL ABOVE SEE FIG. 56 NO.4

LENGTHS OTHER THAN ABOVE, SUPPLIED TO ORDER ONLY, PRICE AND DELIVERY ON APPLICATION, IN MANUFACTURING QUANTITY.

### AND ANCHOR LIGHTS

This unit saves time and money for builders and do-it-yourself owners. The light is completely wired for three position switch. Bulbs are 12 volt miniature bayonet type are readily obtainable at auto supply stores and marine supply stores.

This combination bow and anchor light feature can be supplied immediately in the products appearing below. Other assemblies to meet specific requirements can be made to order.

Patent No. 3344264

As a 32 Point Anchor Light

VARIABLE ANGLE ASSEMBLY — Figs. 1181, 1182 & 1184 For Windshield Mounting — Chromium Plated — Complete with Two 12 Volt Bulbs

This light can be adjusted to suit any probable angle of windshield or top

	Height Overali	Diameter Tubing	Weight
Each	Inches	Inches	Ounces
\$11.75	13-1/2	3/4	13

Fig. 1181 for flat windshield or horizontal frame, dimensions, Width (A), 2" — Height (B), 3/4".

Fig. 1182 for V-type windshield. Dimensions, Width (A), 2" — Height (B), 3/4".

Fig. 1184 for flat or V-type center posts of windshield, dimensions, Width (A), 3/4" — Height (B), 2-1/4".

#### MAST ASSEMBLY - Fig. 1183

With Round Flange Mounting Base — Chromium Plated — Complete with Two 12 Volt Bulbs

47.00
\$7.80 2-3/4 1-15/16 8

#### MAST ASSEMBLY -- Fig. 1197

For Mounting Into Masthead or Over a Staff — Brass Mounting Tube — Chromium Plated — Complete with Two 12 Volt Bulbs and 10-inch Pigtails

Each	Overall Inches	Tubing Inches	Tubing Inches	Weight Ounces	
\$6.00	3-1/2	3/4	1	6	

#### GLARE SHIELD - Fig. 1192

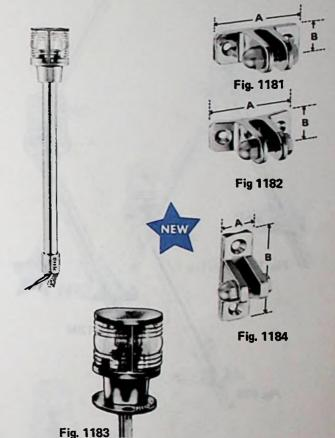
For Combination Bow and Anchor Lights - 18-8 Stainless Steel

Supplied with 2 stainless steel self tapping screws. Bottom of light is pre-drilled for easy installation of shield.

	Dimensions	Weight
Each	Inches	Ounce
\$1.20	4-5/8 x 3-3/8	1-1/4

NOTE—This shield cannot be supplied with Figs. 1183 and 1196 except in manufacturing quantities.

Spare lenses for all above lights, \$.55 each.
Spare Electric Sockets, Miniature Bayonet, \$.85 each.



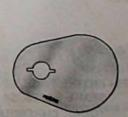



Fig. 1197

Fig. 1192



50/10

# STERN POLE LIGHTS FOR DECK MOUNTING

#### NEW

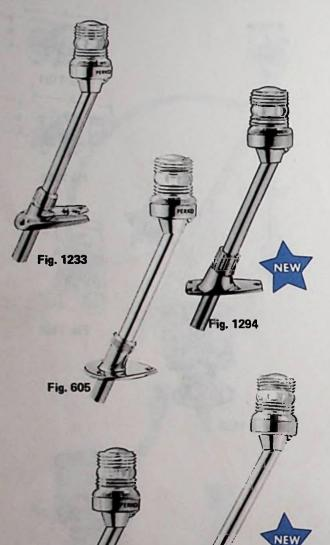


Fig. 1209

TO COMPLY WITH INLAND RULES ON "WHITE LIGHT AFT"

HIGH INTENSITY FRESNEL GLOBES, ALL BRASS 3/4"
DIAMETER POLE, CAST METAL BASE AND GLOBE
HOLDER ALL DUAL CHROMIUM PLATED.\* DOUBLE
CONTACT BAYONET SOCKET. WITH 12 VOLT, 6 C.P.
BULB — WIRED.

#### FIGS, 1233 and 1294

**Bases and Globe Holders are Zamak Die Castings** 

Fig. 1233 Base, Length 3-3/4", Width 2-1/8" Fig. 1294 Base, Length 3-3/4", Width 1-5/8"

Size No.	Maximum Length Inches	Fig. 1233 Each	Fig. 1294 Each	Weight Pounds
1	20	\$ 9.25	\$ 9.25	1-1/8
2	24	9.80	9.80	1-1/4
3	30	10.65	10.65	1-1/2
4	36	11.50	11.50	1-3/4

#### FIGS, 605 and 645

Fig. 605 has Wrought Brass Base.

Fig. 645 has Pressure Cast Silicon Bronze Base. Globe Holders on both are Zamak Die Castings.

Fig. 605 Base, Length 3-3/8", Width 2-1/4" Fig. 645 Base, Length 3-3/4", Width 1-5/8"

Size No.	Maximum Length Inches	Fig. 605 Each	Fig. 645 Each	Weight Pounds
1	20	\$10,35	\$12,50	1-1/8
2	24	10.90	13.05	1-1/4
3	30	11.75	13.90	1-1/2
4	36	12.60	14.75	1-3/4

#### FIG. 1209 - REMOVABLE

Has Two Prong Electric Plug in bottom of Pole for Electric Socket in Base. Pole is instantly removable for stowing away.

Connections are tight friction type, no springs. Supplied with Plastic Cap for Base when Pole is removed.

Base is Wrought Brass, Length 3-3/8", Width 2-1/4".

No.	Length Overall Inches	Each	Weight Pounds
1	20	\$13.25	7/8
2	24	13.80	1
3	30	14.65	1-1/4
4	36	15.50	1-1/2

NOTES-ENTIRE PAGE, SPARE GLOBES SEE FIG. 248-P. SPARE ELECTRIC SOCKETS, \$.95 EACH. SPARE BASES, \$4.00 EACH.

\*DUAL CHROMIUM PLATING MEANS, TWO COATS OF COPPER, ONE COAT OF NICKEL AND TWO COATS OF CHROMIUM.

#### **IMPROVED FIG. 1206-A**

Base and Globe Holder Are Zamak Die Castings.

The Improvement is a New Globe of Higher Intensity and Greater Distance.

Base, Length 3-3/4", Width 2-1/8"

No.	Maximum Length Inches	Each	Weight Pounds
-1	20	\$10.00	1-1/8
2	24	10.55	1-3/8
3	30	11.40	1-3/4
4	36	12.25	2

Flag Pole Socket only \$4.00 each - Spare Electric Sockets, \$.95 each, Spare Globes, \$.65 each.

TELESCOPING TYPE-Fig. 1148-A Improved Base and Globe Holder are Zamak Die Castings. Improvement Same as Fig. 1206-A Above.

The vertical height of this light is adjustable from a minimum of 6 inches to a maximum of 52 inches. Illustration shows two adjusting nuts; height can be changed at either point. Light is designed to extend above most obstructions such as navy tops. standing passengers, etc.

Each	Diameter Lower Tubing Inches	Dimensions Base Inches	Weight Pounds
\$16.00	3/4	3-3/4 x 2-1/8	2

#### ALL BRASS-Fig. 609

Every Metal Part of this Light is Brass. Supplied with Connector. The Globe is High Intensity Fresnel.

No.	Maximum Length Inches	Chromium Plated Each	Weight Pounds	
1	20	\$14.00	1-1/4	
2	24	14.55	1-1/3	
3	30	15.40	1-1/2	
4	36	16.25	1-3/4	

Spare Globes, see Fig. 604-P. Flag Pole Socket only \$4.00 each.

#### LITTLE JOE-Fig. 1147

High intensity Fresnel Ball Globe. Anodized Aluminum Pole and Globe Holder. Zamak Die Cast Base, Chromium Plated with Connector, Wired.

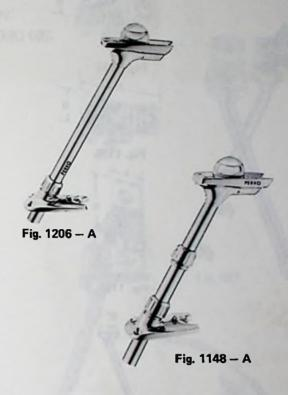
No,	Maximum Length Inches	Each	Diameter Pole Inches	Dimensions Base Inches	Weight Ounces
2	24	\$8.50	3/4	3×2	12
3	30	8.90	3/4	3×2	14

Spare Globes, See Fig. 604-P.

HALYARD EYES-Figs. 234 & 235 For Metal Flag Poles — White Nylon

For quick attachment of flag. Fits 3/4 inch diameter poles.

Fig. 234, \$.15 each. Fig. 235, \$.50 each.



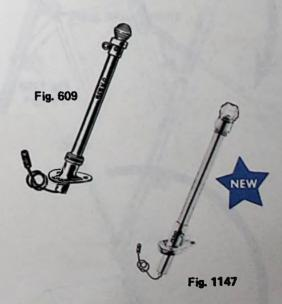
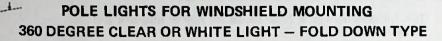




Fig. 234

With Brass Snap Fig. 235

# EBKINS MABINE LAMP & DARDWARE GORP.

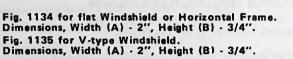


VARIABLE ANGLE ASSEMBLY-Figs. 1134, 1135 & 1137 Die Cast Zamak Base and Globe Holder - Brass Pole -Chromium Plated - Complete with 12 Volt, 6 C.P. Bulb

This light can be adjusted to suit any probable angle of windshield or top.

	Height Overall	Diameter Tubing	Weight
Each	Inches	Inches	Ounce
\$7.50	13-1/2	3/4	13

Fig. 1135 for V-type Windshield. Dimensions, Width (A) - 2", Height (B) - 3/4". Fig. 1137 for flat or V-type Center Posts of Windshield. Dimensions, Width (A) - 3/4", Height (B) - 2-1/4".



#### FIG. 1258 For Flat or V-Type Windshield

Zamak Globe Holder - Brass Pole - Chromium Plated -Stainless Steel Mounting Bracket - Bayonet D.C. Socket Complete with 12 Volt, 6 C.P. Bulb

Length

Each \$13.00	Inches 20	1-1/16 x 3	Pounds 7/8
		*	

Mounting

IMPROVED-Fig. 1259-A For Flat or V-Type Windshield Stainless Steel Mounting Bracket — Zamak Globe Holder — Brass Pole - Chromium Plated

Bayonet D.C. Socket - Complete with 12 Volt, 6 C.P. Bulb The improvement is a new globe of higher intensity and greater distance.

Each \$13.00	Overall Inches 20	Bracket Inches 1-1/16 x 3	Weight Pounds 7/8
		TERRI LINE	NEVANDENIA
	MARKET ST	*	

#### **SPARE PARTS**

Spare Globas for Figs. 1134, 1135, 1137 and 1258, see Fig. 248-P. Spare Globes for Fig. 1259-A \$.65 each. Spare Electric Sockets for all above, \$.95 each.

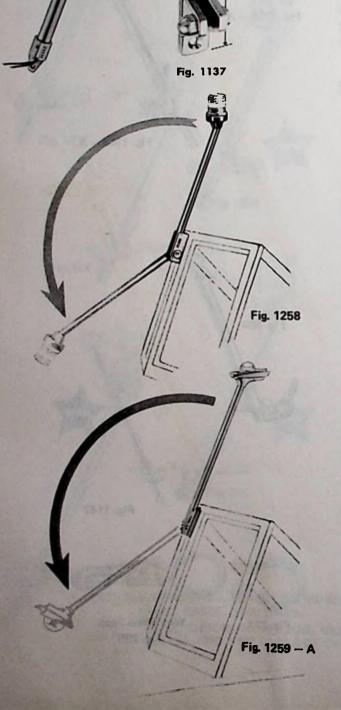


Fig. 1134





For Windshield or Transom Mounting — Chromium Plated — 1-3/4 Inch Fresnel Globe — Stainless Steel Brackets — Double Contact Electric Socket — With 12 Volt, 6 C.P. Bulb

Complete with cork gasket and wired ready for installation. With adjustable brackets for mounting on transom. Width of bracket is 1 inch. Pole diameter is 3/4 inch.

No.	Length Overall Inches	Each	Weight Pounds
1	20	\$ 9.90	7/8
2	24	10.45	100 - 100 cm
3	30	11.30	1-1/8
4	36	12.15	1-1/4

#### "PULL-A-PART" POLE LIGHT-Fig. 658

For Windshield Mounting — Chromium Plated — With 12 Volt, 6 C.P. Bulb — Stainless Steel Brackets

Complete with two mounting brackets, glare shield and waterproof cap for lower portion when disassembled. Pole is 3/4 inch brass tubing. Globe is 1-3/4 inch in diameter, Fig. 248-P. Height of bottom section is 16 inches. Bracket width is 1 inch.

No.	Overall Inches	Each	Weight Pounds	
2	24	\$14.25	1-1/4	
3	30	15.10	1-1/2	
4	36	15.95	1-3/4	

#### "PULL-A-PART" POLE LIGHT-Fig. 660

Chromium Plated — 1-3/4 Inch Globe — Stainless Steel Side Bracket — 3/4 Inch Tubing — With 12 Volt, 6 C.P. Bulb

For mounting and fastening to deck and center post of flying bridge windshield. Pivotal base permits adjustment to any normal angle. Complete with glare shield. Height of bottom section from deck is 17 inches. Bracket width is 1 inch.

No.	Length Overall Inches	Each	Weight Pounds	
2	24	\$14.75	1	
3	30	15.60	1-1/4	
4	36	16.45	1-1/2	

#### NOTES

Spare globes for above, see Fig. 248-P. Spare Glare Shield, \$1.25 each. Spare electric sockets for all above, \$.95 each.

#### INTERNATIONAL SHIELDS—Figs. 507 & 508 Heavy Gauge Plastic

For use with all lights using the 1-3/4 inch or 2-1/2 inch globe, Figs. 248-P and 250.

Each \$2.50









135° Stern Shield Fig. 508

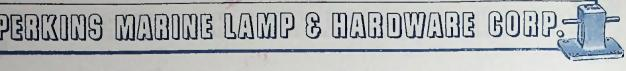




Fig. 491 Standard Type

POLE LIGHTS-Fig. 491 Brass - With Clear Threaded Fresnel Globe - Double Contact **Electric Socket** 

No.	Chromium Plated Each	Spare Globes Each	Diameter Globe Inches	Fig. No. of Globe	Height Overall Inches	I.D. Neck	Maximum Bulb C.P.	Weight Ounces
1 2	\$7.20	\$1.10	1-3/4	248-P	5	3/4	15	5
	7.80	2.40	2-1/2	250	5-1/4	3/4	21	14

#### STERN OR ANCHOR LIGHTS-Figs. 404, 421-A, 422, 438, 455. With Clear Fresnel Globe-Double Contact Electric Socket



Fig.	No.	Polished Brass Each	Chromium Plated Each	Height Overall Inches	Size Base Inches	Weight Ounces
404			\$8.00	3-1/2	2-3/8	7
421-A			8.00	12	3-3/8x2-1/4	17
422	1	\$7.50	8.40	6	2-3/8	7
	3	8.80	10.00	12	2-3/8	15
438	1		8,85	6	3-3/8x2-1/4	6
455	1		6.00	6	3x2-1/8	12
	2		6.50	9	3x2-1/8	15

Spare Globes for Fig. 404 see Fig. 604 Spare Globes for Figs. 422, 438 and 455 see Fig. 248-P Spare Globes for Fig. 421-A, \$.65 each.

Fig. 438 Standard Streamline Type

Fig. 421 - A Tru-Beam Streamline Type

NOTE-Figs. 421 and 455 have Zamak top and base with brass tubing. Other types are all brass.

Fig. 404 with colored globe, add \$1.00 each. Figs. 422, 438, 455 and 491 have plastic globe, clear only. With clear glass globe Fig. 250, add \$1.50 each. With colored globe, add \$2.00 each.

For selection of colors see Figs. 250 or 604.



Fig. 966

#### STERN OR ANCHOR LIGHT-Fig. 966

18-8 No. 304 Stainless Steel - Polished - High Intensity Globe - Clear - Double Contact Bayonet Socket

Each \$7.50	Height Overall Inches 6	Diameter Base Inches 2-1/2	Weight Ounces 6
47.00		2-1/2	

Spare Globes \$.65 each. Spare Electric Sockets \$.55 Each.



# EBKINS MARINE LAMP & HARDWARE

MAST LIGHTS-Figs. 362 & 371

Cast Bronze - Fresnel Globe - Double Contact Socket

Fig. 362 - Tapped for 1/2 inch pipe.

Fig. 371 - Flat base drilled for two flat head screws.

Fig.	Bright Brass Each	Chromium Plated Each	Diam. Globe Inches	Height Overall Inches	Diam. Base Inches	Wt.
362	\$8.70	\$9.90	1-3/4	3-1/4	2-1/8	1/2
371	7.50	8.90	1-3/4	2-7/8	2-1/8	3/8

Spare Clear Globes see Fig. 248-P With Red, Green, or Blue Globe, add \$2.00 each. See Fig. 250.

100-10

Fig. 371

#### POLE OR MAST LIGHT-Fig. 428

All Brass - Chromium Plated - Threaded Fresnel Globe -**Bayonet Double Contact Socket** 

No.	Plain Brass Each	Chromium Plated Each	Diam. Neck Inches	Height Overall Inches	Weight Pounds
1		\$7.60	1-1/4	4-1/4	1/2
2	\$5.60	7.00	1-1/2	4	1

Spare Clear Globes See Fig. 248-P. With Colored Globes, See Fig. 250.



100-10 Fig. 428

#### MAST AND YARDARM LIGHTS-Figs. 103 & 104 Cast Bronze - Clear Fresnel Globe - Medium Screw Socket

Fig. 103 threaded for 1/2 inch pipe. Fig. 104 for mounting on Truck or Yardarm. Will accommodate 15 watt 2-1/8 inch diameter bulb.

Fig.	Plain Bronze Each	Chromium Plated Each	Height Overall Inches	Diam. Globe Inches	Wt.
103	\$10.20	\$14.40	6	3	2
104	11.40	16.20	5-5/8	3	2

Spare clear globes fig. 249, \$3.15 each. Spare sockets fig. 222, No. 1, \$.95 each. With double contact socket fig. 276, add \$1.00 each.



50

Fig. 103



Fig. 104

MEAL AND ABSENT LIGHT-Fig. 329 Cast Bronze - Watertight - Double Contact Bayonet Socket

For mounting on yardarm. Supplied with two fresnel globes, one blue, the other clear, Fig. 250.

Polished	Chromium	Size	Length	Diam.	Wt.
Bronze	Plated	Base	Overall	Globe	
Each	Each	Inches	Inches	Inches	
\$21.30	\$25.00	3-3/8 x 1-3/4	9	2-1/2	2

Bulbs, see Fig. 337 all sizes listed.






Fig. 112



Fig. 113





Fig. 145 with Cast Guard



Fig. 83

without Guard

#### STERN OR ANCHOR LIGHTS-Fig. 112

Cast Bronze - With Fig. 106 Threaded Globe for Bulb Up to 2-3/8 Inch Diameter Inclusive

Equipped with clear fresnel globe and fig. 222 No. 1 medium screw electric socket.

Plain Bronze Each	Chromium Plated Each	Height Overall Inches	Diam. Base Inches	Size of Globe Inches	Weight Pounds
\$14.40	\$20.40	8-3/4	3-1/8	5 x 3-1/2	3-3/4

#### MAST LIGHTS-Fig. 113

Cast Bronze - With Fig. 106 Threaded Globe for Bulb Up to 2-3/8 Inch Diameter Inclusive

Equipped with clear fresnel globe and fig. 222 medium screw electric socket.

Plain Bronze Each \$15.00	Chromium Plated Each \$22.50	Height Overall Inches 9	Diam. Bottom Opening Inches 1-3/4	Inside Length Neck Inches 2-1/2	Size of Globe Inches 5 x 3-1/2	Weight Pounds 4

#### MAST LIGHT-Fig. 83

Cast Bronze - With Threaded Cast Globe Guard - Integral Cable Entrance With Terminal Tube

With Fig. 106 Clear Threaded Globe for bulb up to 2-3/8 inches in diameter inclusive. Medium screw base.

Plain Bronze Each \$26.50	Chromium Plated Each \$36.50	Height Overall Inches	Bottom Opening Inches	Length Neck Inches	Size of Globe Inches 5 x 3-1/2	Weight Pounds 5-1/2	
				,_	0 0 ., =	• ., -	

#### MAST LIGHTS-Figs. 145 & 309

Cast Bronze - With Medium Screw Socket - Fig. 106 Clear Threaded Globe - For Bulbs up to 2-3/8 Inch Diameter Inclusive

Plain

Fig. 145 309		Bron Eac \$19.: 11.:	h 25	Plated Each \$23.75 16.25	
Fig.	Height Overali Inches	Size Globe Inches	Opening In Globe Inches	Tapped for Pipe Size Inches	Wt.
145 309	7-3/8 6-1/2	5 x 3-1/2 5 x 3-1/2	2-3/4 2-3/4	1/2 1/2	3-1/4 2-1/2

Chromium

#### SPARE PARTS - ENTIRE PAGE

Spare clear globes, \$3.80 each.

With red, green, blue or amber globe, add \$2.00 each. Spare medium screw sockets fig. 222 No. 1, \$.95 each. With double contact socket fig. 276 No. 3, add \$1.00 each Spare threaded guards, \$7.00 each.

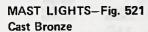


#### STERN OR ANCHOR LIGHTS-Fig. 375

#### **Cast Bronze**

Equipped with 360 degree clear fresnel lens and double contact electric socket. Any height desired can be secured by placing required length of 1 inch brass pipe at joint marked "A". These parts have standard 1 inch pipe thread.

Plain Bronze Each	Chromium Plated Each	Fig. 261 Each		Spare Socket Fig. 52 Each	
\$19.20	\$25.80	\$2.9	90	\$.55	
Height Overall Inches	Diam. Base Inches	Diam. Body Inches	Height Lens Inches	Weight Pounds	
7	3-1/2	3-1/2	3-5/16	2-3/4	



Equipped with 360 degree clear fresnel lens and double contact electric socket. Extra long neck.

Pla Bron Eac	nze P	romium Plated Each	Spare Lens Fig. 261 Each	Spare So Fig. 5 Each	2
\$15.	60 S	20.70	\$2.90	\$.55	
Height Overall Inches	Diam. Body Inches	Height Lens Inches	Inside Length Neck Inches	Inside Diam. Neck Inches	Weight Pounds
6-3/4	3-1/2	3-5/16	2-1/2	1-1/4	2

With Red, Green, Blue or Amber Lens, Add \$1.65 each. With medium screw socket fig. 346 for 15 watt bulb, add \$2.00 each.

#### MAST LIGHTS-Figs. 488 & 489

Cast Bronze - Clear Fresnel Globe - Medium Screw Socket

Fig. 488 threaded 1/2 inch I.P.S.

Fig. 489 drilled for mounting on mast truck.

Plain Bronze Each	Chromium Plated Each	Height Overall Inches	Diam. Base Inches	Size Globe Inches	Opening in Globe Inches	Wt.
\$9.50	\$12.70	6	2-5/8	5-1/2 x 2-5/8	1-7/8	1

Spare clear globes fig. 77, \$2.80 each. With red, green or blue globe, add \$1.25 each. Spare electric sockets see Fig. 346 No. 1.

#### TRANSOM STERN LIGHT-Fig. 939

For Mounting in Transom — 12 Points — 135 Degrees — Visibility 2 Miles — Rebulbing Thru Front or Back — 18 - 8 Stainless Steel — Polished

With Neoprene installation gasket. Bulb supplied is 12 volt, 15 C.P. . . . It is not a special type—but a new type, long life bulb readily available in auto supply stores. Used as standard equipment by one of the largest manufacturers of automobiles.

Each	Dimensions Overall Inches	Depth Inches	Weight Pounds
Eacn	11101103		roung;
¢10.75	5-3/16 x 3-3/8	1-1/2	1/2

NOTE—not available in 6 or 32 volts.

Spare Bulb \$.55 each.

Spare lens with gasket, \$.75 each.

Spare Nylon socket with connectors, \$.80 each.

Spare Installation Gaskets, \$.50 each.







Fig. 521



Fig. 488



Fig. 489



#### STAINLESS STEEL INTERNATIONAL NAVIGATION LIGHTS

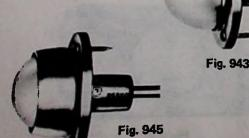
18-8 No. 304 Stainless Steel — Polished — With Screws — Shielded to U.S.C.G. Visibility Requirements, Revised Rules of Motorboat Act. Effective June 4, 1956 Public Law 552. Legal for All Types of Boats — Under 65 Feet in Length and Under 40 Gross Tons For Use on Inland and International Waters. Electric Double Contact Bayonet Type Socket.











SIDE LIGHTS—Fig. 902
10 Points 112-1/2 Degrees — Colored Lenses
For mounting on side of deck house or hull.

Per Pair	Length Inches	Width Inches	Depth	Weight Per Pair Ounces
\$11.60	4	2-1/8	1-1/2	7

SIDE LIGHTS—Fig. 915
10 Points — 112-1/2 Degrees — Colored Lenses
For Mounting on Deck or Top of Deck House —

Per Pair	Length Inches	Width Inches	Depth Inches	Weight Per Pair Ounces
\$11.60	4	2-1/8	1-1/2	7

BOW LIGHT—Fig. 903
20 Points — 225 Degrees — Clear Lens

Each	Length	Width	Height	Weight
	Inches	Inches	Inches	Ounces
\$5.80	4	2-1/8	1-1/2	3-1/2

COMBINATION BOW LIGHT—Fig. 904
Red and Green Lenses

Each \$6.50	Length Inches 4	Width inches 2-1/8	Height Inches 1-1/2	Weight Ounces 3-1/2
T MELL				

BOW LIGHT—Fig. 943
20 Points — 225 Degrees — Clear Lens

For mounting on vertical surfaces. Especially desirable for sailboats.

Each <b>\$4.65</b>	Height of Light Inches	Diameter of Base Inches 2-1/4	Diameter of Neck Inches 3/4	Length Neck Inches 7/8	Weight Ounces 3
			<u> </u>		

TRANSOM STERN LIGHT—Fig. 945
12 Points — 135 Degrees — Clear Lens

Each <b>\$4.65</b>	Height of Light inches	Diameter of Base Inches 2-1/4	Diameter of Neck Inches 3/4	Length Neck Inches 7/8	Weight Ounces 3

Spare Globes, Clear, Red or Green (Fig. 74-P) \$.65 Each.
Spare D.C. Sockets (Fig. 52) \$.55 Each.
Spare Red and Green Special Globe for Fig. 904-\$1.20 Each.
6 C.P. Bulbs recommended for above lights.

# EBKINS MABINE LAMP & HARDWARE CORF

#### STAINLESS STEEL INTERNATIONAL NAVIGATION LIGHTS

18-8 No. 304 Stainless Steel - Polished - With Screws - Shielded to U.S.C.G. Visibility Requirements, Revised Rules of Motorboat Act. Effective June 4, 1956 Public Law 552. Legal for All Types of Boats - Under 65 Feet in Length and Under 40 Gross Tons For Use on Inland and International Waters. Electric Double Contact Bayonet Type Socket. Height of Light 1-3/8"... Diameter of light base 2-1/4"... Diameter of Neck 3/4"... Length of Neck 7/8"... Weight of each Light... 3 ounces.

SIDE LIGHTS-Fig. 962 10 Points - 112-1/2 Degrees - Colored Lenses

For mounting on side of deck house or hull.

\$9.30 Per Pair

SIDE LIGHTS-Fig. 963 10 points-1121/2 Degrees-Colored Lenses

For mounting on deck or top of deck house.

\$9.30 Per Pair

BOW OR MASTHEAD LIGHT-Fig. 964 20 Points - 225 Degrees - Clear Lens

\$4.65 Each

STERN LIGHT-Fig. 965 12 Points - 135 Degrees - Clear Lens

\$4.65 Each

NEW BOW LIGHT-Fig. 944 20 Points - 225 Degrees - Clear Lens Height Overall 6". Diameter Base 2-1/2". Weight 6 oz.

\$7.50 Each

COMBINATION BOW LIGHT-Fig. 972 Red and Green Lenses

> \$5.25 Each - <del>|</del> -

Spare Globes, Clear, Red or Green (Fig. 74-P) \$.65 Each Spare D.C. Sockets (Fig. 52) \$.55 Each Spare Red and Green Special Globe for Fig. 972—\$1.20 Each 6 C.P. Bulbs recommended for above lights.




Fig. 963



Fig. 965






Fig. 962



Fig. 964



Fig. 972

#### ZAMAK INTERNATIONAL NAVIGATION LIGHTS

Zamak Die Castings - Chromium Plated - Watertight - Shielded to U.S.C.G. Visibility Requirements, Revised Rules of Motorboat Act. Effective June 4, 1956 - Public Law 552. Legal For All Types of Boats - Under 65 Feet in Length and Under 40 Gross Tons. For Use on Inland and International Waters. Electric - Double Contact Bayonet Type Sockets - Neck Has 1/2 Inch Female Pipe Thread For Mounting On Pipe. Base Drilled for Wood Screws for Mounting Directly to Deck, Cabin Top and Cabin Sides.



Fig. 1278





Fig. 1280

Fig. 1201



Fig. 1281



SIDE LIGHTS-Fig. 1278 10 Points - 112-1/2 Degrees Colored Lenses 1 Red and 1 Green

**BOW OR MASTHEAD LIGHTS-Fig. 1279** 20 Points - 225 Degrees - Clear Lens

STERN LIGHTS-Fig. 1280 12 Points - 135 Degrees - Clear Lens

Fig.	Per Pair	Each	Length Overall Inches	Width Overall Inches	Weight Pounds	Weight Per Pair Pounds
1278	\$11.25		4-7/8	2-5/8		2-1/4
1279		\$6.35			1	
1280		6.35			1	
Fig.	Height Lens Inches	Li	ight ght hes	Diam. Flange Inches	Diam. Neck Inches	Length Neck Inches
1278	2-1/8				7/8	1-3/16
1279	2-1/8	2-	1/2	2-5/8	7/8	1-3/16
1280	2-1/8	2-	1/2	2-5/8	7/8	1-3/16

#### ANCHOR OR RANGE LIGHTS - Fig. 1281 32 Points - 360 Degrees - Clear Lens

AT 04/0 05/0 05/0 7/0	Inches	Pounds
<b>\$5.00</b> 2-1/8 2-3/8 2-5/8 7/8	1-3/16	5/8

#### **NEW BOW LIGHT-Fig. 1201** 20 Points - 225 Degrees - Clear Lens

This is Fig. 1279 mounted on brass tubing and an attractive base.

Each	Overall	Base	Weight
	Inches	Inches	Pounds
\$8.25	8	3 x 2-1/8	1

#### **ADJUSTABLE LIGHTS** Fig. 1282 Bow Light & Fig. 1283 Stern Light

When boats of classes A or 1 operate in international waters. the rules require a 225 degree 20 point clear bow light mounted 36 inches higher than the combination red and green light forward. Also a 135 degree 12 point clear stern light aft. Height is 36 inches.

Each	Height Lens Inches	Dimensions Base Inches 3-3/4 x 2-1/8	Weight Pounds
\$14.75	2-1/8	3-3/4 X 2-1/8	2-3/4

Mounting base for Figs. 1279, 1280, 1281 see Fig. 938, Spare globes — Clear, Red or Green Fig. 186-P \$.80 each Spare D.C. Sockets Fig. 52, \$.55 each



#### **BRONZE INTERNATIONAL NAVIGATION LIGHTS**

Cast Bronze — Plain Or Chromium Plated — Watertight — Shielded to U.S.C.G. Visibility Requirements, Revised Rules of Motorboat Act. Effective June 4, 1956 — Public Law 552 — Legal For All Types of Boats — Under 65 Feet in Length and Under 40 Gross Tons. — For Use on Inland and International Waters. Electric — Double Contact Bayonet Type Sockets — Neck Has 1/2" Female Thread for Mounting on Pipe — Drilled for Wood Screws for Mounting Directly to Deck, Cabin Top and Cabin Sides.

SIDE LIGHTS—Fig. 910-A 10 Points — 112-1/2 Degrees Colored Lenses 1 Red and 1 Green

Plain Bronze Plated Per Pair Inches Inches \$22.80 \$28.80 \$2.18 \$5 \$2.58 \$15.16 \$1.14 \$2.1/2 \$1.14 \$1.1

For mounting on side of deck house.

BOW OR MASTHEAD LIGHTS—Fig. 911-A 20 Points — 225 Degrees — Clear Lens

STERN LIGHTS—Fig. 912-A 12 Points — 135 Degrees — Clear Lens

ANCHOR OR RANGE LIGHT—Fig. 913-A 32 Points — 360 Degrees — Clear Lens

Fig.	Plain	Chromium	Height	Weight
	Bronze	Plated	Lens	Each
	Each	Each	Inches	Pounds
911-A	\$11.40	\$14.40	2-1/8	1-1/8
912-A	11.40	14.40	2-1/8	1-1/8
913-A	8.70	10.80	2-1/8	7/8
Fig.	Height	Diameter	Diameter	Length
	Light	Neck	Flange	Neck
	Inches	Inches	Inches	Inches
911-A	2-1/2	7/8	2-5/8	1-3/16
912-A	2-1/2	7/8	2-5/8	1-3/16
913-A	2-3/8	7/8	2-5/8	1-3/16

Spare Globes — Clear, Red or Green Fig. 186-P'\$.80 each. Spare D.C. Sockets, Fig. 52, \$.55 each.

MOUNTING BASE—Fig. 938
For International Lights — Brass

Plain Plated Overall The Each Each Inches Inc	pe ead Weight hes Ounces 2 3
---	---------------------------------------

-¥-

ALL BRASS RUNNING LIGHTS — Figs. 1138 & 1139

Double Contact Electric Socket — Rebulbing Feature

Fig. 1138 1139		Polished Brass Per Pair \$37.50	Chromium. Plated Per Pair \$39.00	Bright Finish Each	Polished Brass Each	Plated Each
	Fig.	Extreme Height Inches	Extreme Length Inches	Hei Le Inc	ns	Weight Pounds
	1138 1139	6-3/16 5-1/8	9-5/8 9-1/2	4-1 4-1		3-1/4 2

Spare Lenses, see Figs. 259 and 260.

Spare Sockets, see Fig. 52.

Spare Rebulbing Feature, \$3.50 each. Specify Finish.

Fig. 1139 can be supplied with a 1 inch Flag Pole Socket. Add \$1.25



Fig. 910-A



Fig. 911-A



Fig. 912-A



Fig. 913-A



Fig. 938




Fig. 1138—Side



Fig. 1139-Bow

# NEW HIGH INTENSITY SIDE LIGHTS WITH FRESNEL LENSES


18-8 STAINLESS STEEL - POLISHED
WITH NON-CORROSIVE D.C. BAYONET SOCKET AND
STAINLESS STEEL SCREWS.
MEETS U.S.C.G. AND INTERNATIONAL RULES OF 10
POINTS, 112-1/2 DEGREES
1 MILE VISIBILITY WITH 6 C.P. BULB


Due to increasing boat population and more night running the importance of proper light visibility is being stressed more than ever by the U.S.C.G., various associations and agencies. This light has been produced to meet the need while retaining its small compact size.

Fresnel lenses have been proven to be far superior to other types in marine use.

Per Pair	Length Inches	Width Inches	Depth Inches	Weight Per Pair Ounces
\$11.50	4-1/8	2-1/4	1-1/2	6

Spare lenses \$.50 each.
Spare sockets, \$.55 each.





END VIEW OF REAR AND OUTLINE OF SOCKET INSTALLATION. DRILL SMALL HOLE FOR WIRE ONLY.



Fig. 1264

COMPACT STREAMLINE SIDE LIGHTS—Fig. 1264

Zamak Die Casting — Chromium Plated — 10 Points · 112-1/2

Degrees — Colored Lenses: 1 Red, 1 Green

Chromium Plated Per Pair	Length Overall Inches	Height Overall Inches	Thickness Inches	Weight Per Pair Pounds
\$8.75	5-1/2	3-1/8	1-3/4	1-3/4

Spare Lenses, \$.85 each.
Spare Electric Sockets, \$.85 each.



Fig. 1265

COMPACT STREAMLINE BOW LIGHTS—Fig. 1265

Zamak Die Casting — Chromium Plated — 20 Points — 225

Degrees — Clear Lens

Chromium Plated Each	Length Overall inches	Width Overall Inches	Height Overall Inches	Weight Pounds
\$5.25	6-1/4	3-7/8	3-1/4	3/4

Spare lenses, \$1.65 each.
Spare electric sockets, \$.85 each.

#### **ROYAL COMBINATION BOW LIGHT - Fig. 89**

Electric Only — Double Contact — Red and Green Fresnel Lenses

Galv. Each	Polished Brass Each	Chromium Plated Each	Height Inches	Width Inches	Height Lens Inches	Weight Pounds
\$15.00	\$21.50	\$23.50	3-3/4	4-1/4	3-5/16	1-1/4

Spare Lenses, see Fig. 259, Cl. 1.



Electric Only — Double Contact — Red and Green Fresnel Lenses

Class	Galv. Per Pair	Polished Brass Per Pair	Chromium Plated Per Pair	Height Inches	Height Lens Inches	Weight Per Pair Pounds
1	\$21.75	\$34.00	\$38.50	4-1/4	3-5/16	1-3/4
2	22.00	34.25	38.75	5	4-1/4	2
3	24.00	37.50	41.50	6	5-3/16	3

Spare Lenses, see Fig. 259.

#### ROYAL BOW LIGHT-Fig. 92

Electric Only — Double Contact — Clear Fresnel Lens

Class	Galv. Each	Polished Brass Each	Chromium Plated Each	Height Inches	Height Lens Inches	Weight Pounds
1	\$10.75	\$16.75	\$18.50	4-1/4	3-7/16	1
2	11.00	17.00	18.75	5	4-1/4	1-1/2
3	11.50	18.00	20.00	6	5-3/16	2

Spare Lenses, see Fig. 260.

All above lights with medium screw adapter, Fig. 153, add \$1.20 each.

Spare double contact adapters for above lights, specify Fig. 138, \$3.00 each.

Spare medium screw adapters for above lights, specify Fig. 153, \$3.00 each.

#### **INTERNATIONAL LIGHTS**

Fig. 98 Bow Light & Fig. 99 Stern Light

<u>Electric Only</u> — Double Contact Electric Socket — Clear Fresnel Lens — Visibility 3 Miles

Fig.	Class	Galv. Each	Polished Brass Each	Chromium Plated Each	Height Lens Inches	Height Overall Inches	Weight Pounds
98	2	\$12.00	\$18.50	\$20.50	4-1/4	5-1/4	1-1/2
98	3	13.25	19.00	21.30	5-3/16	6	2
99	2	10.75	17.00	19.00	4-1/4	5-1/4	1-1/2
99	3	12.00	18.25	20.50	5-3/16	6	2

With medium screw socket, add \$1.20 each. Spare lenses, see Figs. 256 and 269, Classes 2 and 3.

#### **INTERNATIONAL LIGHTS**

Fig. 176 Bow Light & Fig. 97 Stern Light

Oil Only - Clear Fresnel Lens

Fig.	Class	Galv. Each	Polished Brass Each	Height Lens	Height Overall	Weight Pounds
97	2	\$17.00	\$25.80	4-1/4	10-1/2	3
97	3	18.15	28.00	5-3/16	12-1/2	3-1/2
176	2	18.15	27.00	4-1/4	10-1/2	3-1/2
176	3	18.75	28.80	5-3/16	12-1/2	4

Oil and double contact electric, add \$3.25 each.
Oil and medium screw electric, add \$4.50 each.
Spare lenses, see Figs. 256 and 269, Classes 2 and 3.



50/10

Fig. 89



50/10

Fig. 91



50/10

Fig. 92





Fig. 98
BOW LIGHT
20 Points—225 Degrees

Fig. 99
STERN LIGHT
12 Points—135 Degrees

Fig. 176
BOW LIGHT
20 Points—225 Degrees

Fig. 97
STERN LIGHT
12 Points—135 Degrees



30



Fig. 48



Fig. 41



Fig. 707



Fig. 268



Fig. 277



Fig. 265

#### 21-DAY BATTERY ANCHOR LIGHT-Fig. 48

All Brass — With Switch and Bulb — Switch Enclosed in Watertight Cover

500 hours of continuous light on one battery. Uses ordinary 1-1/2 volt dry cell such as Eveready No. 6 or equal. Bulb is Fig. 53, 1.35 volts, .06 amps.

Polished Brass Each	Chromium Plated Each	Height Inches	Diam. Base Inches	Weight Pounds
\$21.50	\$25.00	10-1/2	3	1-1/4

With battery, add \$2.50 each.
With red, green or blue globe, add \$.75 each.
Spare globes, see Fig. 250
Spare bulbs, \$.44 each.

#### 60-DAY BATTERY FLASHER LIGHT-Fig. 41

All Brass - Watertight Switch - Clear Globe

Approximately 55 flashes per minute. Standard lantern batteries such as Eveready No. 2746 or Burgess F-4-BP supply the current.

Polished Brass Each	Height Inches	Diameter Base Inches	Weight Pounds
Lacii	Inches	IIICIIGS	Founds
\$41.25	9	4	1.5/8
Price does not incl With colored glob			sh.
voioi de giodi	.,	,	

#### ELECTRIC COMPASS LIGHT-Fig. 707

**Brass** – Chromium Plated

To be mounted on compass box for illuminating compass at night.

Chromium Plated Each	Height Overall Inches	Weight Ounces	
\$5.50	8	5	
			_

#### SPREADER FLOODLIGHT-Fig. 268

All Brass - Chromium Plated - Sealed Beam - 6-12 Volts

A fully watertight unit for flood-lighting decks, anchorages, docks or sails.

Size

6 Voit Each \$14.00	12 Volt Each \$14.00	Diameter Overall Inches 4-5/8	Depth Inches 4-1/4	Mounting Plate Inches 5-5/8 x 3/4	Weight Pounds 1-1/4
		4-5/0 units, 6 or 1			1-1/-
opare se	aled Dealli	units, o or i	Z 40112, 3	2.50 Bacil	

Spare sealed beam units, 6 or 12 volts, \$2.90 each 12 volt will be shipped unless otherwise specified

"JUNIOR" SPREADER LIGHT—Fig. 277
All Brass — Chromium Plated — With 12 Volt, 6 C.P. Bulb
For small sail boats with limited electrical facilities.

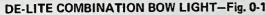
Each	Diameter Overall Inches	Depth Inches	Size Mounting Plate Inches	Weight Ounces
\$6.50	3	3	3-1/8 x 7/8	5

Can be furnished with 15 C.P. Bulb, add \$.25 each.

"NON-FOULING" SPREADER LIGHT-Fig. 265
All Brass -- Chromium Plated -- With 12 Volt, 6 C.P. Bulb

For mounting flush to spreader, will not foul sheets or halyards. Has many other uses aboard the boat.

Each	Overall	Depth	Weight
	Inches	Inches	Ounce
\$4.50	2-3/4	1-1/8	2-1/2



Turret Top - Front Door - Class 1 - Oil and Electric - Double Contact - Red and Green Fresnel Lenses

Gal- vanized Each \$25.00	Polished Brass Each \$32.25	Chromium Plated Each \$38.50	Height Less Ring Inches 9-3/8	Base Dimensions Inches 5x5-1/2	Height Lens Inches 3-5/16	Weight Pounds 3-5/8
------------------------------------	--------------------------------------	---------------------------------------	---	---	------------------------------------	---------------------------

#### DE-LITE COMBINATION BOW LIGHT-Fig. 0-10

Flat Top — Front Door — <u>Electric Only</u> — Double Contact Sockets — Red and Green Fresnel Lenses

Gal- vanized Each	Polished Brass Each	Chromium Plated Each	Height Less Ring Inches	Base Dimensions Inches	Height Lens Inches	Weight Pounds
\$19.25	\$26.75	\$30.75	6-1/2	5x5-1/2	3-5/16	3

#### COMBINATION BOW LIGHT-Fig. 1

Turret Top — Bottom Opening — Red and Green Fresnel Lenses — Oil or Electric

Gal- vanized Each	Polished Brass Each	Chromium Plated Each	Less Ring Inches	Base Dimensions Inches	Height Lens Inches	Weight Pounds
\$19.00	\$27.50	\$29.50	9	4-3/4×4-1/2	3-5/16	2-5/8
Oil and	Electric,	add \$3.25	Each.			

#### COMBINATION BOW LIGHT-Fig. 3

Flat Top — Bottom Opening — Red and Green Fresnel Lenses — Electric Only — Double Contact Socket

Gal- vanized Each \$16.50	Polished Brass Each \$24.00	Chromium Plated Each \$26.00	Height Less Ring Inches 6-1/4	Base Dimensions Inches	Height Lens Inches	Weight Pounds
\$ 10.50	\$24,00	\$26,00	6-1/4	4-3/4x4-1/2	3-5/16	2

#### SAIL BOAT SIDE LIGHTS-Fig. 69

Small Size - Oil Burning - Red and Green Fresnel Lenses

Galvanized Brass Plated Lens	s Inches	Base	Weight
Per Pair Per Pair Per Pair Inche		Inches	Per Pair
\$34.50 \$48.00 \$52.50 3-5/1		4-1/4	Pounds

Oil and Electric with Fig. 735 Fount, add \$6.50 per pair. Electric socket is bayonet double contact. Spare lenses, see Fig. 259 Class 1. Spare Founts, see Figs. 287 or 735. Spare burners and wicks, see Figs. 246 and 302 No. 0.

All lights on this page with medium screw electric sockets, add \$1.50 each.

#### SPARE PARTS

	EACH
Lenses, Fig. 259, Class 1 Combination	\$3.00
Oil Founts, Fig. 582, Brass, for Fig. 01	3.00
Oil Founts, Fig. 733, Brass, for Fig. 1	3.25
Oil and Electric Founts, Fig. 733, Brass, for Fig. 1 .	7.75
Oil Burners, Fig. 246, No. 0, Brass	1.10
Oil Wicks, Fig. 302, No. 0	09
Electric Sockets, Double Contact, Fig. 276, No. 2	1.10
Electric Sockets, Medium Screw, Fig. 346, No. 1	75



Fig. 0-1



Fig. 1



Fig. 0-10

Fig. 3



Fig. 69



Illustration of Front Doors on Figs. 0-1 and 0-10



Fig. 0-4



Fig. 0-5



Fig. 0-40



Fig. 0-50



Illustration of Front Door on All Above Lights

DE-LITE SIDE LIGHTS-Fig. 0-4

Turret Top - Class 2 - Red and Green Fresnel Lenses - Oil and Electric - Double Contact Sockets

Galv. Polished Brass Per Pair Par Per Pair Per Pair Inches Per Pair Pounds

\$44.00 \$60.00 \$69.00 \$10-1/2 5-1/4x5-1/4 \$4-1/4 6-1/4

- \* -

DE-LITE BOW LIGHT-Fig. 0-5

Turret Top - Class 2 - Clear Fresnel Lens - Oil and Electric - Double Contact Socket

Galv. Brass Plated Plated Each Plated Each Inches Pounds

\$22.00 \$30.00 \$34.50 \$10.1/2 \$5x5-1/2 \$4.1/4 \$3\$

With Red, Green, Blue or Amber Lens, add \$3.00 each.

DE-LITE SIDE LIGHTS-Fig. 0-40

Flat Top — Class 2 — <u>Electric Only</u> — Double Contact Socket — Red and Green Fresnel Lenses

Galv. Polished Brass Plated Per Pair Pe

DE-LITE BOW LIGHT-Fig. 0-50

Flat Top Class 2 — Electric Only — Double Contact Socket — Clear Fresnel Lens

Galv. Brass Plated Each Each Each 10.5 \$22.50 \$27.00 7-3/8 5x5-1/2 Height Inches 10.5 \$2.3/4 With Red, Green, Blue or Amber Lens, Add \$3.00 each.

All lights on this page with medium screw electric sockets, add \$1.50 each.

SPARE PARTS	
	Each
Lenses, Fig. 259, Class 2, for Figs. 0-4 and 0-40	\$3.85
Lenses, Fig. 260, Class 2, for Figs. 0-5 and 0-50	. 3.85
Oil Founts, Fig. 582, Brass, for Figs. 0-4 and 0-5	. 3.00
Oil Burners, Fig. 246, No. 1, Brass for Figs. 0-4 and 0-5	. 1.10
Oil Wicks, Fig. 302, No. 1	
Electric Sockets, Double Contact, Fig. 276, No. 2	1.10
Electric Sockets, Medium Screw, Fig. 346, No. 1	75
Electric Socket Supports	. 1.00
Mounting Brackets	1.60

DE-LITE SIDE LIGHTS-Fig. 0-8

Turret Top - Class 3 - Oil and Electric - Double Contact Socket - Red and Green Fresnel Lenses

Galv. Brass Plated Less Ring Dimensions Lens Por Pair Per Pair Per Pair Inches Inches S46.50 S65.00 \$73.00 12-1/4 5-5/8x5-5/8 5-3/16 8



DE-LITE BOW LIGHT-Fig. 0-9

Turret Top — Class 3 — Oil and Electric — Double Contact Socket — Clear Fresnel Lens

Galv. Brass Plated Less Ring Dimensions Lens Weight Each Each Each Inches Inches S23.25 \$31.50 \$36.00 12-1/4 5-1/2x6-1/8 5-3/16 4

With red, green, blue or amber Lens, Add \$3.50 each.



DE-LITE SIDE LIGHTS-Fig. 0-80

Flat Top — Class 3 — <u>Electric Only</u> — Double Contact Socket — Red and Green Fresnel Lenses

Galv. Polished Brass Plated Per Pair Per Pair Per Pair Per Pair S34.50 \$48.00 \$57.50 \$8.1/2 5.5/8x5.5/8 \$5.3/16 7




DE-LITE BOW LIGHT-Fig. 0-90

Flat Top — Class 3 — Electric Only — Double Contact Socket — Clear Fresnel Lens

Galv. Brass Plated Less Ring Dimensions Lens Weight Each Each Inches Inches S17.25 \$24.00 \$28.75 8-1/2 5-1/2x6-1/8 5-3/16 4

With red, green, blue or amber Lens, Add \$3.50 each,



All lights on this page with medium screw socket, add \$1.50 each.

SPARE PARTS E	ch
Lenses, Fig. 259, Class 3, for Figs. 0-8 and 0-80\$	5.00
Lenses, Fig. 260, Class 3, for Figs. 0-9 and 0-90	5.00
Oil Founts, Fig. 582, Brass, for Figs. 0-8 and 0-9	3.00
Oil Burners, Fig. 246, No. 1, Brass, for Figs. 0-8 and 0-9	1.10
Oil Wicks, Fig. 302, No. 1	.10
Electric Sockets, Double Contact, Fig. 276, No. 3	1.10
Electric Sockets, Medium Screw, Fig. 346, No. 1	75
Electric Socket Supports	1.00
Mounting Brackets	1.60



Fig. 0-8



Fig. 0-9



Fig. 0-80



Fig. 0-90

Illustration of Front Door on All Above Lights





Fig. 17



Fig. 18



Fig. 19



Fig. 20




Fig. 4



Fig. 5

#### SPARE PARTS

Electric Adapters, Figs. 291 or 292
Electric D.C. Adapters, Fig. 355
Oil Burners and Wicks, Figs. 246 and 302 No. 1
Oil and Electric Founts Fig. 736
Oil Founts, Fig. 286
Lenses, Figs. 269 and 260
Mounting Brackets, \$1.60 each

#### CLASS 2 SIDE LIGHTS-Fig. 17

Red and Green Fresnel Lenses — Turret Top — Bottom Opening — Spring Fount — Oil or Electric

Galv. Polished Brass Plated Plated Per Pair Per Pair Per Pair Per Pair Pounds 10-1/2 Per Pair Per Pair Per Pair Per Pair Per Pair Per Pair Pounds 10-1/2 4-3/4x5-1/2 4-1/4 5-1/2 Combination Oil and Electric, add \$6.50 per pair to above

#### CLASS 2 BOW LIGHT-Fig. 18

Clear Fresnel Lens - Turret Top - Bottom Opening - Spring Fount - Oil or Electric

- -

Galv. Brass Plated Height Inches Inches Inches 1.6.75 \$25.00 \$27.00 10-1/2 4-1/2x5 4-1/4 3

Combination Oil and Electric, Add \$3.25 Each.

With Red, Green, Blue or Amber Lens, Add \$3.00 Each.

#### CLASS 3 SIDE LIGHTS-Fig. 19

Red and Green Fresnel Lenses — Turret Top — Bottom Opening — Spring Fount — Oil or Electric

Galv. Brass Per Pair Per Pair Per Pair Per Pair Pounds

\$35.00 \$55.00 \$59.00 \$12-1/2 \$5x6-1/4 \$5-3/16 7-1/2

Combination Oil and Electric add \$6.50 per pair.

#### CLASS 3 BOW LIGHT-Fig. 20

Clear Fresnel Lens — Turret Top — Bottom Opening — Spring Fount — Oil or Electric...

Galv. Brass Polished Brass Each Plated Height Inches Inches Inches Pounds Each Plated Each Inches Plated Pounds Inches Pounds Po

#### FLAT TOP SIDE LIGHTS-Fig. 4

Classes 2 & 3 — Red and Green Fresnel Lenses — Bottom Opening — Spring Fount — Electric Only — Double Contact Socket

| Class | Per Pair | P

\*-

#### FLAT TOP BOW LIGHT—Fig. 5

Classes 2 & 3 — Clear Fresnel Lens — Bottom Opening — Spring Fount — Electric Only — Double Contact Socket

| Class | Galv. | Polished Brass | Plated Each | Ea

All lights on this page with medium screw electric sockets, add \$1.50 each.

# PEDI

# PERKINS MARINE LAMP & DARDWARE CORP.

ANCHOR LIGHT—Figs. 0-2 and 0-6

Turret Top — Removable Guards — Oil or Electric — Clear
Fresnel Lens

Fig.	Gal- vanized Each	Polished Brass Each	Chromium Plated Each	Height Less Ring Inches	Diam. Base Inches	Height Lens Inches	Weight Pounds
0-2	\$13.00	\$18.50	\$21.50	8-5/8	4-1/2	3-5/16	2
0-6	16.25	24.50	27.50	11-3/4	5-5/8	4-1/4	3
Con	bination	Oil and	Electric, A	dd \$3.2	5 each.		

ANCHOR LIGHTS—Fig. 11 Junior & Fig. 12 Senior
Flat Top — Removable Guards — Electric Only — Double
Contact Socket — Clear Fresnel Lens

- -

Fig.	Gal- vanized Each	Polished Brass Each	123	Chromium Plated Each
11 12	\$11.55 13.75	\$15.50 20.50		\$19.25 23.50
Fig.	Height Less Ring Inches	Diam. Base Inches	Height Lens Inches	Weight Pounds
11 12	6 9	4-1/2 5-5/8	3-5/16 4-1/4	1-1/2 2-1/2

With Red, Green, Blue or Amber Lens: Figs. 0-2 and 11, add \$2.75 each, Figs. 0-6 and 12, add \$3.00 each. All above lights with medium screw electric sockets, add \$1.50 each. SPARE PARTS

Each	
Lenses, Fig. 261, Clear, for Figs. 0-2 and 11\$2.90	
Lenses, Fig. 261, Clear, for Figs. 0-6 and 123.55	
Oil Founts, Fig. 287, Brass, for Fig. 0-2	
Oil Founts, Fig. 286, Brass, for Fig. 0-6 3.25	
Oil and Electric Founts, Fig. 735, for Fig. 0-2 7.75	
Oil and Electric Founts, Fig. 736, for Fig. 0-6 7.75	
Oil Burners, Fig. 246, No. 0, Brass, for Fig. 0-2 1.10	
Oil Burners, Fig. 246, No. 1, Brass, for Fig. 0-6 1.10	

10-DAY OIL ANCHOR LIGHT—Fig. 596
360 Degree Clear Fresnel Lens — Latched Swivel Fount

At least 10 days of continuous light on one filling of good grade kerosene. Wick is non-carbonizing type.

Polished Brass Each	Height Lens Inches	Height Overall Inches	Diam. Fount Inches	Capacity Fount Pints	Weight Pounds
\$38.75	4-1/4	14	7	3-1/2	4-1/2

With Red, Green, Blue or Amber lens, add \$3.00 each. Fig. 596-A Fount complete \$18.00 each. Light only less Fount, \$20.00 each. Spare burners, wicks and chimneys, see Figs. 245 and 272. Spare lenses, see Fig. 261.

NAVY OR LIFE BOAT LANTERN—Fig. 49
Oil Burning — Hinged Top — Clear Globe

Galvanized Each	Polished Brass Each	Height Inches	Size of Globe Inches	Weight Pounds	
\$27.00	\$33.00	11	4x6-1/2	3	

With Red, Green, or Blue globe, add \$2.00 each. With electric adapter Fig. 292, add \$1.50 each.



Fig. 0-6 Senior



Fig. 11 Junior Fig. 12 Senior

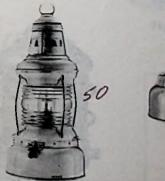


Fig. 596





Fig. 49

#### ELECTRIC NAVIGATION LIGHTS FOR VESSELS OVER 65 FT. LONG

Waterproof — Cast Bronze Rebulbing Cap — Terminal Tubes
Mogul 3-Wire Phenolic Sockets Fig. 270 For Double Filament Bulbs
Size No. 2 Brass Listed in U.S.C.G. — 293 — Misc. Electrical Equipment List



Fig. 1150



Fig. 1151



Fig. 1152



Fig. 1153 Fig. 1154

Recommended For Size Vessel

No. 1 — 65 to 150 Ft. No. 2 — 150 to 300 Ft.

No. 3 - Over 300 Ft.

# SIDE LIGHTS—Fig. 1150 112-1/2 Degree Red and Green Lenses — 10 Point — With Bracket For Mounting

No.	Gal- vanized Steel Per Pair	Plain Brass Per Pair	Polished Brass Per Pair	Lens Fig. 259 Height Inches	Height Less Handle Inches	Weight Per Pair Pounds
1	\$138.00	\$186.00	\$198.00	6-3/4	11-1/4	16-1/4
2	172.00	228.00	244.00	7-1/2	13-1/4	24
3	204.00	264.00	282.00	8-1/2	15-1/2	30-1/4

# MASTHEAD, RANGE AND TOWING LIGHTS—Fig. 1151 225 Degree Clear Lens — 20 Point — With Four Lugs For Mounting

No.	Gal- vanized Steel Each	Plain Brass Each	Polished Brass Each	Fig. 256 Height Inches	Height Less Handle Inches	Weight Each Pounds
1	\$ 69.00	\$ 93.00	\$ 99.00	6-3/4	11-1/4	9-1/2
2	86.00	114.00	122.00	7-1/2	13-1/4	14
3	102.00	132.00	141.00	8-1/2	15-1/2	19

With red or green lens (special purpose), add \$12.00 each. With amber lens in Sizes No. 1 and 2 only, add \$12.00 each.

#### STERN LIGHTS-Fig. 1152

135 Degree Clear Lens — 12 Point — With Four Lugs For Mounting

- \*-

No.	Gal- vanized Steel Each	Plain Brass Each	Polished Brass Each	Lens Fig. 269 Height Inches	Height Less Handle Inches	Weight Each Pounds
1	\$ 69.00	\$ 93.00	\$ 99.00	6-3/4	11-1/4	8-1/2
2	86.00	114.00	122.00	7-1/2	13-1/4	11
3	102 00	132 00	1/11 00	9.1/2	15.1/2	14-1/2

With red or green lens (special purpose) add \$12.00 each. With 45 degree red lens (for suction dredges) add \$16.50 each. With amber lens in Sizes No. 1 and 2 only, add \$12.00 each.

#### ANCHOR LIGHTS-Fig. 1153

360 Degree Clear Lens — 32 Point — With Four Lashing Eyes and Wire Guard

No.	Gal- vanized Steel Each	Plain Brass Each	Polished Brass Each	Lens Fig. 261 Height Inches	Height Less Handle Inches	Weight Each Pounds
1	\$ 69.00	\$ 93.00	\$ 99.00	6-3/4	10-1/2	10
2	86.00	114.00	122.00	7-1/8	12-3/4	14-1/4
3	102.00	132.00	141.00	8-1/2	14-5/8	20-1/4

#### **BREAKDOWN LIGHTS-Fig. 1154**

360 Degree Red Lens — 32 Point — With Four Lashing Eyes and Wire Guard

No.	Gal- vanized Steel Each	Plain Brass Each	Polished Brass Each	Fig. 261 Height Inches	Height Less Handle Inches	Weight Each Pounds
1	\$ 76.00	\$100.00	\$106.00	6-3/4	10-1/2	10
2	93.50	122.00	130.00	7-1/8	12-3/4	14-1/4
3	113.00	144.00	153.00	8-1/2	14-5/8	20-1/4

#### NOTES

Above prices do not include bulbs.
For double filament bulbs see Fig. 532.
With medium screw phenolic sockets Fig. 346, deduct \$1.00 each.
Spare cast bronze watertight caps with gasket, diameter overall 5-3/4", diameter across thread 5". \$8.50 each.
Spare mounting brackets, No. 1 - \$1.60 each. Nos. 2 and 3, \$2.35 each.



#### OIL NAVIGATION LIGHTS FOR VESSELS OVER 65 FT. LONG

American Improved Hinged Top - Bottom Opening

SWIVEL FOUNT FIG. 282 - HINGED BURNER FIG. 242 - LIP CHIMNEY FIG. 267 - FLAT WICK FIG. 302

#### SIDE LIGHTS—Fig. 1155

112-1/2 Degree Red and Green Lenses - 10 Point - With **Bracket For Mounting** 

No.	Gal- vanized Steel Per Pair	Plain Brass Per Pair	Polished Brass Per Pair	Fig. 259 Height Inches	Height Less Handle Inches	Weight Per Pair Pounds
0	\$126.50	\$174.00	\$186.00	5-1/2	13-3/4	14
1	138.00	186.00	198.00	6-3/4	15	16
2	172.00	228.00	244.00	7-1/2	17-1/2	25
3	204.00	264.00	282.00	8-1/2	19-3/4	35

#### MASTHEAD, RANGE AND TOWING LIGHTS-Fig. 1156 225 Degree Clear Lens - 20 Point - With Four Lugs For Mounting

No.	Gal- vanized Steel Each	Plain Brass Each	Polished Brass Each	Fig. 256 Height Inches	Height Less Handle Inches	Weight Each Pounds
0	\$ 63.25	\$ 87.00	\$ 93.00	5-1/2	13-3/4	8
1	69.00	93.00	99.00	6-3/4	15	8-3/4
2	86.00	114.00	122.00	7-1/2	17-1/2	15
3	102.00	132.00	141.00	8-1/2	19-3/4	20

With red or green-lens (special purpose), add \$12.00 each. With amber lens Sizes No. 0, 1 and 2 only, add \$12.00 each.

#### STERN LIGHTS-Fig. 1157

135 Degree Clear Lens - 12 Point - With Four Lugs For Mounting

No.	Gal- vanized Steel Each	Plain Brass Each	Polished Brass Each	Fig. 269 Height Inches	Height Less Handle Inches	Weight Each Pounds
0	\$ 63.25	\$ 87.00	\$ 93.00	5-1/2	13-3/4	7
1	69.00	93.00	99.00	6-3/4	15	8
2	86.00	114.00	122.00	7-1/2	17-1/2	11
3	102.00	132.00	141.00	8-1/2	19-3/4	17

With red or green lens (special purpose), add \$12.00 each. With 45 degree lens (for suction dredges), add \$16.50 each. With amber lens Sizes 0, 1 and 2 only, add \$12.00 each.

#### ANCHOR LIGHTS-Fig. 1158

360 Degree Clear Lens - 32 Point - With Four Lashing Eyes And Wire Guard

No.	Gal- vanized Steel Each	Plain Brass Each	Polished Brass Each	Fig. 261 Height Inches	Height Less Handle Inches	Weight Each Pounds
0	\$ 63.25	\$ 87.00	\$ 93.00	5-1/2	13-1/4	8-3/4
1	69.00	93.00	99.00	6-3/4	14-1/2	10
2	86.00	114,00	122.00	7-1/8	17-1/4	17
3	102.00	132.00	141.00	8-1/2	19-3/4	23

#### BREAKDOWN LIGHTS-Fig. 1159

360 Degree Red Lens - 32 Point - With Four Lashing Eyes And Wire Guard

No.	Gal- vanized Steel Each	Plain Brass Each	Polished Brass Each	Fig. 261 Height Inches	Height Less Handle Inches	Weight Each Pounds
0	\$ 68,75	\$ 93.00	\$ 99.00	5-1/2	13-1/4	8-3/4
1	75.00	100.00	106.00	6-3/4	14-1/2	10
2	93,50	122.00	130.00	7-1/8	17-1/4	17
3	113.00	144.00	153.00	8-1/2	19-3/4	23

ELECTRIC ONLY

With Fig. 288 Medium Screw Adapter, use above prices. With Fig. 1082 3 Wire Mogul Adapter, add \$3.50 each.

OIL AND ELECTRIC
With Fig. 288 Medium Screw Adapter, add \$6.50 each.
With Fig. 1082 3 Wire Mogul Adapter, add \$10.00 each.



Fig. 1156



Fig. 1155



Fig. 1157



Fig. 1158 Fig. 1159



#### Recommended For Size Vessel

No. 0 - 65 to 90 Ft.

No. 1 - 90 to 150 Ft.

No. 2 - 150 to 300 Ft. No. 3 - Over 300 Ft.

# BKINS MARINE LAMP & HARDWARE GORF

#### ELECTRIC NAVIGATION LIGHTS FOR VESSELS OVER 65 FT. LONG

Flat Top Style - Bottom Opening

MEDIUM SCREW 2 WIRE PHENOLIC ADAPTER FIG. 288 FOR SINGLE FILAMENT BULBS



Fig. 30



Fig. 983



Fig. 986



Fig. 32 Fig. 84

Recommended For Size Vessel No. 0 - 65 to 90 Ft. No. 1 - 90 to 150 Ft.

No. 2 - 150 to 300 Ft.

SIDE LIGHTS-Fig. 30

112-1/2 Degree Red And Green Lenses - 10 Point - With **Bracket For Mounting** 

ght Pair nds
1/2
1

MASTHEAD, RANGE AND TOWING LIGHTS-Fig. 983 225 Degree Clear Lens - 20 Point - With Four Lugs For Mounting

No.	Gal- vanized Steel Each	Plain Brass Each	Polished Brass Each	Lens Fig. 256 Height Inches	Height Less Handle Inches	Weight Each Pounds
0	\$ 52.00	\$ 73.00	\$ 79.00	5-1/2	10-1/2	6-3/4
1	55.00	79.00	85,00	6-3/4	11-3/8	7-1/2
2	69.00	97.00	106.00	7-1/2	13-1/4	12-1/4

With red or green lens (special purpose), add \$12.00 each. With amber lens, add \$12.00 each.

STERN LIGHTS-Fig. 986

135 Degree Clear Lens - 12 Point - With Four Lugs For

No.	Gal- vanized Steel Each	Plain Brass Each	Polished Brass Each	Lens Fig. 269 Height Inches	Height Less Handle Inches	Weight Each Pounds
0	\$ 52.00	\$ 73.00	\$ 79.00	5-1/2	10-1/2	5-3/4
1	55.00	79.00	85.00	6-3/4	11-3/8	6-1/4
2	69.00	97.00	106.00	7-1/2	13-1/4	9-1/2

With red or green lens (special purpose) add \$12.00 each. With 45 degree red lens (for suction dredges) add \$16.50 each. With amber lens, add \$12.00 each.

ANCHOR LIGHTS-Fig. 32

360 Degree Clear Lens - 32 Point - With Four Lashing Eyes And Wire Guard

No.	Gal- vanized Steel Each	Plain Brass Each	Polished Brass Each	Lens Fig. 261 Height Inches	Height Less Handle Inches	Weight Each Pounds
0	\$ 52.00	\$ 73.00	\$ 79.00	5-1/2	9-1/4	7-1/2
1	55.00	79.00	85.00	6-3/4	10-1/4	8-1/2
2	69.00	97.00	106.00	7-1/8	13	12-3/4

BREAKDOWN LIGHTS-Fig. 84

360 Degree Red Lens - 32 Point - With Four Lashing Eyes And Wire Guard

No.	Gal- vanized Steel Each	Plain Brass Each	Polished Brass Each	Lens Fig. 261 Height Inches	Height Less Handle Inches	Weight Each Pounds
0	\$ 57.00	\$ 79.00	\$ 85.00	5-1/2	9-1/4	7-1/2
1	61.00	86.00	92.00	6-3/4	10-1/4	8-1/2
2	77.00	106.00	114.00	7-1/8	13	12-3/4

Above prices do not include bulbs. With 3 wire mogul adapter Fig. 1082 for double filament bulb, add \$3.50 each.



# PERKINS MARINE LAMP & DARDWARE CORP.

#### OIL\_NAVIGATION LIGHTS FOR VESSELS OVER 65 FT, LONG

Turret Top - Bottom Opening

SWIVEL FOUNT FIG. 282 - HINGED BURNER FIG. 242 - LIP CHIMNEY FIG. 267 - FLAT WICK FIG. 302

#### SIDE LIGHTS—Fig. 21

112-1/2 Degree Red And Green Lenses - 10 Point - With **Bracket For Mounting** 

No.	Gal- vanized Steel Per Pair	Plain Brass Per Pair	Polished Brass Per Pair	Fig. 259 Height Inches	Height Less Ring Inches	Weight Per Pair Pounds
0	\$104.00	\$146.00	\$158.00	5-1/2	14	12-1/2
1	110.00	158.00	170.00	6-3/4	15	13-1/2
2	138.00	194.00	212.00	7-1/2	18-1/2	22

#### MASTHEAD, RANGE AND TOWING LIGHTS-Fig. 982 225 Degree Clear Lens - 20 Point - With Four Lugs For Mounting

No.	Gal- vanized Steel Each	Plain Brass Each	Polished Brass Each	Fig. 256 Height Inches	Height Less Ring Inches	Weight Each Pounds
0	\$ 52.00	\$ 73.00	\$ 79.00	5-1/2	14	7-1/2
1	55.00	79.00	85.00	6-3/4	15	8
2	69.00	97.00	106.00	7-1/2	18-1/2	14

With red or green lens (special purpose), add \$12.00 each. With amber lens, add \$12.00 each.

#### STERN LIGHTS-Fig. 985

135 Degree Clear Lens - 12 Point - With Four Lugs For Mounting

No.	Gal- vanized Steel Each	Plain Brass Each	Polished Brass Each	Fig. 269 Height Inches	Height Less Ring Inches	Weight Each Pounds
0	\$ 52.00	\$ 73.00	\$ 79.00	5-1/2	14	6
1	55.00	79.00	85.00	6-3/4	15	6-1/2
2	69.00	97.00	106.00	7-1/2	18-1/2	10-1/2

With red or green lens (special purpose), add \$12.00 each. With 45 degree red lens (for suction dredges), add \$16.50 With amber lens add \$12.00 each.

#### ANCHOR LIGHTS-Fig. 23

360 Degree Clear Lens - 32 Point - With Four Lashing **Eyes And Wire Guard** 

No.	Gal- vanized Steel Each	Plain Brass Each	Polished Brass Each	Fig. 261 Height Inches	Height Less Ring Inches	Weight Each Pounds
0	\$ 52.00	\$ 73.00	\$ 79.00	5-1/2	13-3/8	7-1/2
1	55.00	79.00	85.00	6-3/4	14-3/8	9
2	69.00	97.00	106.00	7-1/8	17-1/2	14

#### BREAKDOWN LIGHTS-Fig. 129

360 Degree Red Lens - 32 Point - With Four Lashing Eves And Wire Guard

No.	Gal- vanized Steel Each	Plain Brass Each	Polished Brass Each	Lens Fig. 261 Height Inches	Height Less Ring Inches	Weight Each Pounds
0	\$ 57.00	\$ 79.00	\$ 85.00	5-1/2	13-3/8	7-1/2
ĭ	61.00	86.00	92,00	6-3/4	14-3/8	9
,	77.00	106.00	114.00	7-1/8	17.1/2	14

ELECTRIC ONLY

With Fig. 288 Medium Screw Adapter, use above prices. With Fig. 1082 3 Wire Mogul Adapter, add \$3.50 each. OIL AND ELECTRIC With Fig. 288 Medium Screw Adapter, add \$6.50 each. With Fig. 1082 3 Wire Mogul Adapter, add \$10.00 each.







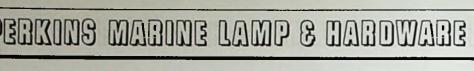
Fig. 985




Fig. 23 or 129

Recommended For Size Vessel No. 0 - 65 to 90 Ft. No. 1 - 90 to 150 Ft. No. 2 - 150 to 300 Ft.

# ERKINS MARINE LAMP & HARDWARE CORP.









20 Point - 225<sup>0</sup> Fig. 1165



**Mounting Flange** Fig. 1171



Fig. 1172-P Fig. 1172-S



Fig. 1169-Clear Fig. 1170-Red



Fig. 494

#### TWO LENS NAVIGATION LIGHTS FOR SHIPS

Per I.E.E.E. Specification No. 45 Section 34 Paragraph 34.01 Watertight - Electric Only - Cast Bronze - Listed in U.S.C.G. - 293 - Misc. Electrical Equipment List

Two individual lights in one body. Each section contains a Fresnel Lens, a medium screw phenolic socket for single filament lamp and a watertight cap for relamping and cleaning. A watertight terminal tube for cable entrance to each section and shields for light angle are included.

Fig.	Description	Degrees of Light	Each
1164-P	Side Light - Port - Red	112-1/2	\$150.00
1164-S	Side Light - Starboard - Green	112-1/2	150.00
1165	Masthead, Range		
	Towing - Clear	225	142.00
1166	Stern - Clear	135	142.00
1167	Anchor - Clear	360	134.00
1168	Breakdown - Red	360	148.00

All Above Supplied With Fig. 1171 Mounting Flange.

FIGS. 1165 OR 1166 WITH COLORED LENSES, RED OR GREEN, ADD \$12.00 EACH LIGHT.

Spare Fig. 26	Lenses 1 No. 1		
Clear Each	Colored Each	Spare Sockets Each	Spare Rubber Lens Gaskets Each
\$16.50	\$24.50	\$1.45	\$1.00
Heigi Overa Inch	all	Height Lens Inches	Weight Pounds
18		6-3/4	30

#### SINGLE LENS LIGHTS

Per Above Specifications - Cast Bronze

Fig.	Description	Degrees of Light	Each
1169	Anchor - Clear	360	\$80.00
1170	Breakdown - Red	360	87.00
1172-P	Side Light - Port - Red	112-1/2	90.00
1172-S	Side Light - Starboard - Green	112-1/2	90.00
1173	Masthead, Range		
	Towing — Clear	225	87.00
1174	Stern - Clear	135	87.00
igs. 1173	or 1174 with colored lens, re-	d or green	add \$6.0

0 each.

Height Overall . Inches	Height Lens Inches	Weight Pounds
10	6-3/4	14-1/2

VISIBLE SIGNAL WHISTLE LIGHT-Fig. 494

Cast Bronze Body With Amber Or Clear Lenses - Watertight - Plain Finish

Flashes Brilliant Light in Unison With Whistle Signal -Medium Screw Electric Socket - Hinged Cover for Rebulbing

Has a cylindrical fresnel lens which gives illumination for 360 degrees around the horizon. Another circular fresnel lens on top of the light beams rays skyward which reflect from the moisture in the atmosphere to provide a distinctive illuminated backdrop.

Each	Height Lens Inches	Height Overall Inches	1.P.S. Thread Inches	Weight Pounds
\$72.00	5-1/2	9-3/4	1	10

Please specify color otherwise amber will be shipped.



# PERKINS MARINE LAMP & DARDWARE CORP.

MAST OR BLINKER SIGNALING LIGHTS—Fig. 403
With Hinged Top For Rebulbing — Cast Bronze — Watertight
Plain Finish With 360° Fresnel Lens

Size No.	Height Lens Inches	Height Overall Inches	I.P.S. Thread Inches	Weight Pounds
2	4-1/4	8-1/4	3/4	6
2 3	5-1/2	9-3/4	1	10
Size No.	Clear Each	Colored Each	Elect Equip	
2	\$34.50	\$37.00	1 medium s	crew socket
2-C	38.50	41.00	1 mogul 3 v	vire socket
3	49.00	57.50	1 medium s	crew socket
3-D	51.50	60.00	1 mogul 3 v	vire socket

Shielded to 112-1/2°, 135°, or 225°, add \$11.00 each.

All above sockets are Phenolic (Bakelite). For spare lenses, see Fig. 261. Colored lenses are red, green or amber.

**BULBS FOR ABOVE** 

120 Volt 50 Watt Fig. 340 clear for Nos. 2, 3 \$.70 each. 120 Volt 50/50 Watt Fig. 532 clear for Nos. 2-C, 3-D, \$9.00 each.



## SINGLE - DOUBLE AND TRIPLE LIGHTS (Triple not illustrated)

Fig.		Each	Height Overall Inches	Weight Pounds
540	Single	\$33.00	10-1/4	6-3/4
541	Double	78.00	46-1/2	16
542	Triple	119 00	82-1/2	25-1/2

Note: Double and triple lights with 1/2 inch brass pipe, lights 3 feet apart. Globe accommodates bulb up to 2-3/8 inch diameter inclusive.

TAPPING Fig. 540 with 1/2 inch pipe tap, add \$1.50, with two 1/2 inch pipe taps, add \$2.00

Figs. 541 and 542 are tapped for the connecting pipe only. If additional taps are required, see above.

SPARE GLOBES clear Fig. 106, \$3.80 each.

COLORED GLOBES can be supplied. Colors are red, green, blue or amber. Add \$1.50 for each globe.

SPARE SOCKETS Porcelain Fig. 222 No. 1, \$.95 each.

SPARE GUARDS Cast Bronze, \$7.00 each.

VAPOR-PROOF FIXTURES—Figs. 1087 & 1090
Combination Junction Box — Ceiling and Bulkhead Type
Cast Bronze with 6" Cast Guards — Screw Glass Globes

Fig.	Туре	Each	For Lamp Wattage	Weight Pounds
1087	Keyless	\$19.00	60 to 100	4
1007	Keyless	19.00	60 to 100	4-1/2

Spare Guards, \$6.60 Each. Spare Globes, \$1.65 Each.

Above fixtures have one 1/2 inch I.P.S. tapping. Extra
tapping \$1.00 per hole.



Fig. 403



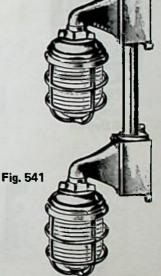




Fig. 1087 Ceiling Type



Fig. 1090 Bulkhead Type



#### SELF CONTAINED BATTERY NAVIGATION LIGHTS

For Oil Carriers, Barges, Scows, Etc.



Fig. 1001 Side Lights 1121/2 Degrees



Masthead or Range Light 225 Degrees



Fig. 1002



Fig. 1001 Red and Green Per Pair Fig. 1003 Clear Am Each Ea Fig. 1002 Clear Amber Each Each Amber Each \$ 95.00 \$107.50 Galvanized \$150,00 \$ 95.00 \$107.50 136.50 24.50 Plain Brass 200.00 124.00 136.50 124.00 Spare Lenses 31.50 36.00 15.25

Watertight Type

Figs. 1001, 1002 & 1003

FOR 4 NO. 6 DRY CELLS IN SERIES - PARALLEL

(3 VOLTS) - WITH SWITCH



Fig. 1003 Stern Light 135 Degrees



Standard No. 6 Dry Cells used with These Lights

#### DIMENSIONS

Fig.	Height Lens Inches	Height Less Handle Inches	Weight Pounds
1001	6-3/4	11-1/2	17
1002	7-1/2	13-1/2	15
1003	7-1/2	13-1/2	12

Above prices include bulbs, no batteries. Spare bulbs, double contact 2.9 volts, .15 amp. Fig. 337, \$2.50 each.




Fig. 1008 Side Lights 112½ Degrees

#### Waterproof Type

Figs. 1008, 1013 & 1014

#### FOR 2 NO. 6 DRY CELLS IN SERIES WITH SWITCH



Fig. 1013 Masthead or Range Light 225 Degrees



Fig. 1014 Stern Light 135 Degrees

	Fig. 1008 Red and Green Per Pair	Clear Each	. 1013 Amber Each	Fig. Clear Each	1014 Amber Each
Galvanized	\$117.00	\$79.00	\$92.00	\$79.00	\$92.00
Spare Lenses	31.50	25.50	36.00	15.25	24.50

#### DIMENSIONS

Fig.	Height Lens Inches	Height Less Handle Inches	Weight Pounds
1008	6-3/4	11-1/4	13
1013	7-1/2	13	12
1014	7-1/2	13	9-1/4

Above prices include bulbs, no batteries. Bulb is double contact, 2.9 volts, 15 amp. Fig. 337, \$2.50 each. Battery containers as illustrated, complete with reflector, socket, bulb and switch, without batteries, \$18.00 each.



# EDKINS MARINE LAMP & DARDWARE CORP

#### 30 DAY BATTERY ANCHOR LIGHT-Fig. 470

360 Degree Clear Fresnel Lens - Waterproof - With Switch and 6 Volt .04 Amp. Bulb

For use with four standard 1-1/2 volt dry cells such as Eveready No. 6, readily obtainable.

No.	Galvanized Steel Each	Plain Brass Each	Height Lens Inches	Height Overall Inches	Weight Pounds
1	\$46.00	\$57.50	4-1/4	14-1/2	5-1/2
2	62.00	76.50	5-1/2	15-3/4	8

Light shielded to 112-1/2, 135 or 225 degrees, add \$11.00 Each. Spare Battery Containers, Galv. \$14.00 each. Brass \$18.00 Each.

#### FIG. 443

This light is same construction as Fig. 470 No. 1 with a larger container for 8 dry cells. The bulb supplied is 6 Volt. .4 Amps., 1.5 C.P. The batteries to be wired series parallel. The purpose, to offer greatly increased candle-power but less life.

Galvanized Each	Height Overall Inches	Weight Pounds
\$68.00	22	6

#### 60 DAY BATTERY ANCHOR LIGHT-Fig. 474

360 Degree Clear Fresnel Lens - Waterproof - With Switch and 6 Volt .04 Amp. Bulb

Uses 6 standard 1-1/2 volt No. 6 dry cells available anywhere.

Galvanized Steel Each	Plain Brass Each	Height Lens Inches	Height Overall Inches	Weight Pounds
\$81.00	\$95.00	5-1/2	16-3/4	9

Light shielded to 112-1/2, 135 or 225 degrees, add \$11.00 each. Spare Battery Containers, Galv. \$18.00 each. Brass \$22.00 each.

-\*·

#### 60 DAY BATTERY FLASHING LIGHT-Fig. 485

360 Degree Clear Fresnel Lens - Waterproof - With Watertight Switch and 5 Volt .09 Amp. Bulb

Flashes continuously at 75 to 80 flashes per minute.

Supplied complete with incandescent bulb, sealed watertight timing mechanism and 4 No. 6 Dry Cells. All wired and hooked up ready for operation. Replacement batteries available anywhere.

Galvanized Steel Each	Plain Brass Each	Height Lens Inches	· Height Overall Inches	Weight Pounds
\$95.00	\$105.00	4-1/4	14-1/2	13

Light Shielded to various degrees. Add \$11.00 Each.




Fig. 443



Fig. 474



Fig. 485

#### SPARE PARTS FOR FIGS. 443, 470 & 474

No. 1 Red, Green or Amber Lens, add \$3.00 each.
Nos. 2 & 3 Red, Green or Amber Lens, add \$7.00 each.
Spare Bulbs, 6 Volt .04 Amp. Miniature Base. \$.37 each.
Spare Lenses Fig. 261.
Spare Switches Fig. 745.
Spare Sockets, \$.55 each.
Spare Socket Holder with socket, \$2.40 each.

#### SPARE PARTS FOR FIG. 485

Spare Bulbs, \$.50 each. Spare Bulbs, \$.50 each.

Spare Timing Mechanisms, \$23.00 each.

With Red, Green or Amber Lens, add \$3.00 each.

Spare Lenses, see Fig. 261. Spare Switches, see Fig. 745.

Spare Battery and Timer Containers,

Galvanized, \$13.75 each.

Brass \$18.00 each.

# PERKINS MARINE LAMP & HARDWARE CORP.

## "PERKO" Bridge and Pier Lights

In strict accordance with specifications and regulations of the Treasury Department, U. S. Coast Guard, on marking and lighting of bridges. See "Aids To Navigation" C.G. 208 Subpart 68.15, January 1st, 1953 with amendments.

REGULATION PIER LIGHTS



Fig. 29

For Piers, Axis, Abutments, Channel Sides, or Channel Margins. 180 Degree Red Fresnel Lens. Body of Sheet Steel or Sheet Brass. Electric Socket Is Medium Screw

Fig. 29—For electric only. With bottom opening and brass swivel electric adapter.

electric adapter.

Fig. 31—Watertight, for electric only, with cast bronze threaded cap and brass packing gland for cable.

Fig. 59—For Oil only, Electric only, or Oil and Electric. Has bottom

Fig. 59—For Oil only, Electric only, or Oil and Electric. Has bottom opening and brass swivel fount with burner, wick and chimney for oil, or brass electric adapter for electricity. Both supplied for "Oil and Electric."

#### All above supplied with four brackets for mounting.

Fig.		Galv. Steel Each	Plain Brass Each	Height Lens Inches	*Height Overall Inches
29	Electric only	\$81.00	\$109.00	7-3/8	13-1/4
31	Electric only	98,00	126.00	7-3/8	13-1/4
59	Oil or Electric	81.00	109.00	7-3/8	18
59	Oil and Electric	87.50	115.50	7-3/8	18
		Midth		C:70	

		Overall	Base Inches	Weight Pounds
29	Electric only	14-1/2	9-7/8×9-1/8	10-1/4
31	Electric only	14-1/2	9.7/8×9.1/8	12
59	Oil or Electric	14-1/2	9-7/8x9-1/8	12
59	Oil and Electric	14-1/2	9-7/8×9-1/8	12

With Clear Lens for main channel markers on fixed bridges or with green or amber lens for special purpose, use above prices. Fig. 59 not available in clear.

#### SPARE PARTS

Fresnel Lenses, Fig. 260, Mld. 59	Each \$26.00
Electric Socket	1.20
Electric Adapter, Fig. 288, No. 2	6.50
Oil Fount, Fig. 282, No. 2	6.50
Oil Burner, Fig. 242, No. 2	3.50
Oil Wicks, Fig. 302, No. 2	12
Chimneys, Fig. 267, No. 2	1.55



Fig. 31



Fig. 59



Fig. 126

SPECIAL PURPOSE LIGHTS ON PEDESTAL—Fig. 126
With 360 Degree Red, Green or Clear Lens. For Sheer
Booms, Isolated Piers, Obstructions, etc. Cast Bronze or Cast
Aluminum — Plain Finish — Watertight — Electric Only

Mounted on 1" brass pipe and good sturdy cast bronze flange. Has medium screw socket. Cast threaded cap.

Cast	Cast	Height	*Height	Bronze
Bronze	Aluminum	Lens	Overall	Weight
Each	Each	Inches	Inches	Pounds
\$132.00	\$110.00	7-1/8	19	24

Mounted on 1-1/2" Brass Pipe and Flange, add \$14.50 Each. Mounted on 2" Brass Pipe and Flange, add \$31.00 Each.

This light can be supplied shielded to various degrees. Prices on application.

\*Height of light does not include handle. Special Heights available. Prices on request.

<sup>\*</sup>Height of light does not include handle or ring.



# PERKINS MARINE LAMP & DARDWARE CORP.

#### **REGULATION PIER LIGHTS**

Cast Bronze or Cast Aluminum — Plain Finish — Watertight. For Piers, Axis, Abutments, Channel Sides or Channel Margins. 180 Degree Red Fresnel Lens. Electric Only — With Medium Screw Socket.

Fig. 1005—Has four integral mounting lugs drilled for 3/8 inch diameter bolt and brass packing gland for cable.

Fig. 125—This is fig. 1005 mounted on 1 inch brass pipe and good sturdy cast bronze flange.

Fig. 1010—This is fig. 1005 mounted on 2 inch brass pipe and fittings. Standard length of pipe "A" is 3-1/2 inches.

Fig.	Cast	Cast	Height	*Height
	Bronze	Aluminum	Lens	Overall
	Each	Each	Inches	Inches
1005	\$132.00	\$115.00	7-3/8	9·1/4
125	156.00	126.00	7-3/8	19
1010	187.00 Width Light Inches	160.00 Siz Bas Inch	e	17-1/2 Bronze Weight Pounds
1005 125 1010	• • 9-1/4 8-1/4 8-1/4	8-3/4× 5		18-3/4 24 28

\*Height of light does not include handle.
\*\*Width is to centers of mounting holes

Fig. 125 mounted on 1-1/2" brass pipe and flange, add \$14.00 each. Fig. 125 mounted on 2" brass pipe and flange, add \$31.00 each. With clear lens for main channel markers on fixed bridges or with green or amber lens for special purpose, use above prices. NOTE—Figs. 125 and 1010 with special length of pipe, add \$15.00 set up charge then the following for length longer than standard.

1" pipe-add \$.50 per inch 1·1/2" pipe-add .85 per inch 2" pipe-add 1.15 per inch








Fig. 1010

# LIGHT COLORS AND HORIZONTAL ARCS OF VISIBILITY IN ACCORDANCE WITH "AIDS TO NAVIGATION" REGULATIONS ON LIGHTING FOR BRIDGES

Fig. 125



180 DEGREE RED — For piers, axis, abutments, channel sides or channel margins



180 DEGREE CLEAR — For main channel markers on fixed bridges. Electric only.



360 DEGREE RED, GREEN OR CLEAR — For sheer booms, isolated piers and obstructions not part of the bridge or bridge approach structure. May be shielded to various degrees as required.



60 OR 90 DEGREE ALTERNATE RED AND GREEN — For draw span of draw bridges or swing span of through swing bridges. When required for swing span of deck or half-through swing bridges, one red lens is shielded.



360 DEGREE GREEN — For mid-channel or channel center, for span of fixed bridge over a navigable channel.



180 DEGREE GREEN AND RED — For span of single and double-lift bascule bridges. Green when lift span is fully open for navigation, red for all other positions of lift span.

SPARE PARTS FOR BRIDGE AND PIER LIGHTS

180 DEGREE LENSES-For Figs. 22-29-31-59-125-1005-1010-1012. Clear \$18.00 each. Colored \$26.00 each.

360 DEGREE LENSES—For figs. 68-80-126-1006-1011. Clear \$19.00 each, Colored \$29.00 each.

WATERTIGHT CAPS complete with rubber gasket and safety chain For figs. 22 - 31 - 35 - 39 - 125 - 126 - 127 - 1005 - 1006 - 1007 - 1010 - 1011 - 1012

\$8.50 each.

ELECTRIC SOCKETS—Medium screw — For all lights

ELECTRIC ADAPTER—For figs, 29-50-59-68-80

OIL FOUNTS-Brass - For figs. 50-59-80 . . . \$6.50 each.

CHIMNEYS—For above burners ........\$1.55 each.

# PEDRINS MADINE LAMP & DARDWARE CORP



Fig. 35



Fig. 39



Fig. 50



Fig. 68



Fig. 1006



Fig. 80

#### REGULATION SWING, DRAW OR FOLDING BRIDGE LIGHTS

For Span of Through, Deck and Half Through Swing Bridges or Single Opening Draw Bridges with Alternate Red and Green 60 or 90 Degree Fresnel Lenses. Socket is Medium Screw.

Fig. 35—Watertight, for electric only. Made of sheet metal, either galvanized steel or brass with cast bronze threaded cap and brass packing gland for cable.

Fig. 39—Watertight, for electric only. Made of cast bronze or cast aluminum in plain finish. With cast threaded cap and packing gland for cable.

Fig. 50—For Oil, Electric or Oil and Electric. Made of sheet metal, either galvanized steel or brass. Has bottom opening and brass swivel fount with burner, wick and chimney for oil, or adapter for electricity. Both supplied for "Oil and Electric."

FIG.	Galv. Each	Plain Brass Each	Cast Bronze Each	Cast Aluminum Each	Spare Lenses Each
35 Elec. only 39 Elec. only	\$110.00	\$142.00	\$174.00	\$154.00	\$12.00 12.00
50 Oil or Elec.	92.50	122.50			12.00
50 Oil and Elec.	99.00	129.00			12.00

FIG		Height Lens Inches	Height Overall Inches	Bronze Weight Pounds
35	Elec. only	7-3/8	13-1/4	14-1/4
39	Elec. only	7-3/8	11-3/4	21
50	Oil or Elec.	7-3/8	18	14
50	Oil and Elec.	7-3/8	18	14-1/2

60 Degree Lenses are standard and will be shipped unless 90 degree is specified.

Supplied with one lens shielded for 3-way light (one red, two green) use above prices. Specify.

two green) use above prices. Specify.

Fig. 39 — Mounted on pedestal per Fig. 126, 1" pipe add \$15.00 each. 1-1/2" pipe add \$30.00 each. 2" pipe add \$47.00 each.

#### **REGULATION MID-CHANNEL SPAN LIGHTS**

For Fixed Bridges — 360 Degree Green Fresnel Lens — Electric Socket Is Medium Screw.

Fig. 68 — For electric only, with bottom opening and brass swivel electric adapter. Made of sheet metal, either galvanized steel or brass.

Fig. 1006 -- Watertight, for electric only. Made of cast bronze or cast aluminum in plain finish. With cast threaded cap and brass packing gland.

Fig. 80 — For oil only, electric only, or oil and electric. Made of sheet metal, either galvanized steel or brass. Has bottom opening and brass swivel fount with burner, wick and chimney for oil, brass electric adapter for electricity.

FIG.	Galvanized	Plain	Cast	Cast
	Steel	Brass	Bronze	Aluminum
	Each	Each	Each	Each
68 Electric only 1006 Electric only 80 Oil or Elec. 80 Oil and Elec.	\$ 77.00 93.50 100.00	\$106.00 122.00 128.50	\$108.00	\$93.50
FIG.	Height Lens Inches		Height Overall Inches	Bronze Weight Pounds
68 Electric only	7-1/8		12-3/4	13
1006 Electric only	7-1/8		9-1/2	19
80 Oil or Elec.	7-1/8		17-1/4	15-1/2
80 Oil and Elec.	7-1/8		17-1/4	15-1/2

Fig. 1006 - Mounted on pedestal, see Fig. 126.

Can be supplied with clear or red lenses for special purpose.



## REGULATION MID-CHANNEL SPAN LIGHTS WITH PIVOT MOUNTING—Fig. 1011

Cast Bronze or Cast Aluminum — Plain Finish — Watertight — Electric Only — Medium Screw Socket — 360 Degree Green Fresnel Lens — 2 Inch Pipe

This is Fig. 1006 with pivot mounting allowing light to be seen beneath the bridge yet can be swung to the upper level for rebulbing or cleaning. Entrance is through cast threaded cap in bottom of light body. Standard length at "A" and "B" is 2 inches.

Cast	Cast	Height	*Height	Bronze
Bronze	Aluminum	Lens	Overall	Weight
Each	Each	Inches	Inches	Pounds
\$204.00	\$176.00	7-1/8	20-1/4	36

With Alternate Red and Green 60 degree or 90 degree Lenses per Fig. 39, add \$35.00 Each.

Special length of pipe at "A" or "B", add \$15.00 set up charge then \$1.15 for each additional inch.



For Single and Double Lift Bridges. 180 Degree Red and Green Fresnel Lenses. Cast Bronze or Cast Aluminum — Plain Finish — Watertight — Electric Only — Medium Screw Socket

Fig. 22 — Swinging type with fixed extension. Pipe is 2 inch size, 6 inches long. Light contains two medium screw sockets, one for each lens. Entrance for rebulbing or cleaning is through two 4-1/2 inch openings, one in back of upper section, the other in bottom of lower section, both closed by threaded cast caps. Complete with brass grease cup.

Fig. 127 — Fixed type, has eight integral mounting lugs, drilled for 3/8 inch diameter bolt. Two brass packing glands for cable and two threaded caps for entrance to each section.

Fig. 1012 — Swinging type with pipe extension, pipe "A" and "B" is 2 inch size, 2 inches long at "A" and 6 inches long at "B". Light is the same as Fig. 22 above.

Fig.	Cast	Cast	*Height	Height	Bronze
	Bronze	Aluminum	Overall	Lens	Weight
	Each	Each	Inches	Inches	Pounds
22	\$348.00	\$297.00	30-1/2	7-3/8	54
127	276.00	231.00	18-1/2	7-3/8	36
1012	408.00	352.00	32	7-3/8	56

Supplied in special color combinations if required . . . such as two red or two green lenses . . . also clear or amber lenses at above prices. Special length of pipe at "A" or "B", add \$15.00 set up charge then \$1.15 for each additional inch.



Fig. 1011



Fig. 1012



Fig. 22



Fig. 127

<sup>\*</sup>Height does not include handle.

<sup>\*</sup>Height does not include handle.

## ANTIQUE DESIGN SHIPS LANTERNS

Although these lanterns are manufactured now the design is unchanged from that of centuries ago.

Old sailing vessels used Fig. 44 with a clear globe for cabin illumination and with a red globe for signaling "Breakdown" or "Not Under Command."

The oil burning bulkhead lantern Fig. 46 was used for illumination in cabins, passageways, decks, etc.

These lanterns are hand made for outdoor use by the countries oldest and leading manufacturer of marine naviation lights. They are authentic marine lanterns, not imitations.



Fig. 44



Fig. 46




Fig. 1045

## OIL SIGNAL LIGHT—Fig. 44 With Clear Globe

No.	Diam. Globe Inches	Galvanized Steel Each	Polished Brass Each	Height Overall Inches	Weight Pounds
1	6	\$27.00	\$35.00	11	3
2	8	33.00	42.00	14-1/2	6
3	10	59.00	73.00	17-3/8	8-1/2

Distress Light with Red Globe, Add \$7.00 Each. Also available blue or white frosted globe — Same price as red. Electric same price as oil.

SPA	RE	PARTS
OL W	ne	FARIO

			Founts		
Size	Globes	Burners	Oil	Elec.	
6	Fig. 264	Fig. 246 No. 0	Fig. 287	Fig. 274	
8	Fig. 264	Fig. 246 No. 1	Fig. 286	Fig. 292	
10	Fig. 264	Fig. 242 No. 2	Fig. 282	Fig. 288	

10 Inch Size supplied with Fig. 267 Chimney.

## OIL BULKHEAD LANTERN-Fig. 46 Polished Brass

No.	Each	Size Body Inches
1	\$63.00	7 x 9-1/2 x 13
2	74.00	9 x 13 x 17

Spare brass founts only, \$8.00 each. Specify size required. Spare reflectors, \$6.00 each. Specify size required. Spare burners, see Fig. 242 No. 2. Spare chimneys, see Fig. 267 No. 2.

## ELECTRIC BULKHEAD LANTERN—Fig. 1045 With Medium Screw Electric Socket — Polished Brass

No.	Each	Dimensions Inches
1 2	\$66.50 77.50	7 x 9-1/2 x 13



#### ELECTRIC SIGNAL LIGHT-Fig. 1032

Canopy and Chain With White Frosted Globe — Polished Brass Supplied with 12 inches of chain and dome glass bottom for illumination of deck.

		Height Lamp Only	Diam. Globe	Approx Weight
No.	Each	Inches	Inches	Pounds
1	\$44.00	11	6	3
2	50.00	14	8	4-1/2
3	76.00	16-1/2	10	6-1/2

With colored Globe Nos. 1 and 3 (red or blue), No. 2 (red, green or blue), add \$2.00 each.



#### **ELECTRIC ANCHOR LIGHTS**

With dome glass bottom for illumination of deck. Globe is clear Fresnel

All Brass - Medium Screw Electric Socket - Wired

#### Flush Canopy-Fig. 1023

No.	Polished Brass Each	Chromium Plated Each	
1	\$25.50	\$28.50	
2	30.00	33.00	
4	30.00	33.00	

#### Canopy and Chain - Fig. 1024

No.	Polished Brass Each	Chromium Plated Each
1	\$26.50	\$29.50
2	31.50	34.50
3	88.00	98.00
4	106.00	116.00



CANOPY AND CHAIN Fig. 1024

Wall Bracket - Fig. 1025

No.	Polished Brass Each	Chromium Plated Each	
1	\$27.00	\$30.00	
2	32.50	35.50	

Sizes No. 1 and 2 Have Vertical Guards Only Per Illustration of Fig. 1023.

#### Dimensions: Figs. 1023, 1024 & 1025

	Height Lamp	Diam. Lamp	Height Lens	Approx. Weight		RED LENSES  -Amber-Frosted
No.	Only	Inches	inches	Pounds	No.	Add Each
1	8-5/8	4-1/2	3-5/16	3	Total Land	\$2.00
2	11-3/4	5-5/8	4-1/4	4	2	2.40
3	14-1/2	7-1/2	6-3/4	10	3	6.00
4	17-3/4	9-3/4	7-1/8	14	4	7.00



FLUSH CANOPY Fig. 1023



WALL BRACKET Fig. 1025










Fig. 246



Fig. 302




Fig. 245



Fig. 272



Fig. 262



Fig. 267



Fig. 230



Fig. 231



Fig. 264



Fig. 94



Fig. 173

#### HINGE BURNERS-Fig. 242

All Brass

Used in all cabin lamps, large running lights, bulkhead lamps.

No. 2	Per Dozen \$42.00	Diam. Thread Inches 1-1/4	Width Wick Inches 7/8

#### **BRASS BURNERS-Fig. 246**

No. 0 used in Class 1 lights. No. 1 used in Classes 2 & 3 Lights.

No.	Per Dozen	Diam. Thread Inches	Width Wick Inches
0	\$13.20	7/8	1/2
1	13.20	7/8	5/8

#### FLAT WICKS-Fig. 302

Per Dozen Flat Wicks, No. 0, 1/2 inch wide Flat Wicks, No. 1, 5/8 inch wide \$1.08 1.20 Flat Wicks, No. 2, 7/8 inch wide 1.44

#### LONG TIME BURNER AND CHIMNEY-Figs. 245 & 272 Brass - Used in 10-day Anchor Light Fig. 596

Burners Per Dozen \$69.00	Chimneys Per Dozen \$21.00	Wicks Per Dozen \$2.65	Height Chimney Inches 1-3/4	Diameter Chimney Inches 1-1/2	

#### NAVY LANTERN GLOBE-Fig. 262

Standard equipment on Navy Lantern Fig. 49. Diameter of top 2-1/2 inches. Diameter of bottom - 4 inches. Overall height - 6-1/2 inches. Net weight per dozen - 9 pounds.

Clear	Red	Green	Blue
Each	Each	Each	Each
\$4.50	\$8.00	\$6.50	

#### LIP OR DUAL CHIMNEYS-Fig. 267

No.	Per Dozen	Height Inches	Bottom
2	\$19.80	6	2-1/16

#### **HORNET CHIMNEY AND BURNER-Figs. 230 & 231**

Clear Chimney - Brass Burner

Used on Cabin Lamp Fig. 141 Size 1 and Fig. 168 Size 0. Burner uses Flat Wick Fig. 302, No. 0

Chimneys Per Dozen \$10.80	Burners Per Dozen \$13.20	Size Size Inches 4-5/8 x 1-1/2	Thread Inches 7/8	
		A		

#### ROUND GLOBES—Fig. 264

For Fig. 44 Globe or Distress Lights. Supplied in clear, colored or frosted. Colors are Red, Green or Blue. 6 and 10 Inch sizes NOT available in green.

	_	Frosted or	Dia	meter	Height
Size Inches	Clear Each	Cotored Each	Top	Bottom Inches	Overall
6	\$ 7.50	\$12.00	3-1/8	3-1/8	6-3/16
8	10.00	16.00	4	4	7-1/2
10	15.00	24.00	5-3/8	5-3/8	10-1/8

#### EAGLE CHIMNEY AND BURNER-Figs. 94 & 173

Fig. 94 is 6-1/2 or 8-1/2 inches high and 3 inches diameter base. Base Weight - 4 ounces, Please specify height.

Clear. . . . . . . . . . \$15.60 per dozen Frosted..... \$18.00 per dozen

Fig. 173 uses Flat Wick Fig. 302, No. 2, Thread diameter is 1-3/16 inches. Weight is 1-1/2 ounces. All Brass \$16.80 per dozen.



## OIL FOUNTS AND ELECTRIC ADAPTERS All Brass

#### SPRING TYPE-For Motorboat Lights

Fig.		Each	Diameter Overall Inches	Opening In Light Inches	Weight Per Dozen Pounds
286		\$3,25	3-5/8	3-3/16	2-1/2
291		4.50	3-5/8	3-3/16	3
292		4.50	3-5/8	3-3/16	3-1/2
*733	Oil only	3.25	3-1/2	2-5/8	2
733	Oil and Electric	7.75	3-1/2	2.5/8	3-3/4
736		7.75	3-5/8	3-3/16	4-1/2

#### \*Supplied without burner or wick.

Fig.	For Lights Figs.
286	06-17-18-19-20-49-176-and 44, 8 inch size
291	4-5-06-12-17-18-19-20-176
292	06-12-17-18-19-20-49-176-408 No. 0 and 44, 8 inch size
733	
736	06-17-18-19-20

#### SWIVEL TYPE-For Motorboat Lights

Fig.	Each	Diameter Overall Inches	Opening In Light Inches	Weight Per Dozen Pounds	
274	\$4.50	4-1/2	4	4	
287	3.25	4-1/2	4	3	
293	4.50	4-1/2	4	4	
735	7.75	4-1/2	4	4-1/2	
Fig.		For Light Figs.	ts		
74	02-11	-69 and 44,	6 inch size		
287		and 44, 6 i			
293 735	02-11-69 and 44, 6 inch size 02-69				

#### For Lights for Vessels Over 65 Feet Long

Size No.	Fig. 282 Only Each	*Fig. 282 Complete Each	Fig. 288 Each	Fig. 1082 Each
0	\$5.75	\$10.75	\$6.50	\$10.00
1	5.75	10.75	6.50	10.00
2	6.50	11.50	6.50	10.00

#### \*Complete with Burner, Wick and Chimney

Size No.	Height Fig. 282 Inches	Diameter Overall Inches	Diameter Opening In Light Inches
0	2-7/8	4-3/4	3-3/4
1	3-1/2	4-3/4	3-3/4
2	4-1/2	5-3/4	4-3/4

Note - Size No. 2 is also used in all No. 3 size lights on page 29.

NOTES

Chimneys - See Fig. 267

Oil burners and wicks, see Figs. 242, 246, and 302.

D. C. Electric sockets for Figs. 291 and 293, see Fig. 355.

D. C. Electric sockets for Figs. 733, 735 and 736, see Fig. 276.

Medium screws sockets for Figs. 274, 288 and 292, see Fig. 346, No. 1.



Fig. 286 Oil



Fig. 736
Oil and Electric
Double Contact



Fig. 291
Electric
Double Contact



Fig. 292 Electric Medium Screw

Fig. 733
Oil and Electric
Double Contact



Fig. 274
Electric
Medium Screw





Fig. 287 Oil



Fig. 293
Electric
Double Contact



Fig. 735
Oil and Electric
Double Contact



Fig. 282 Oil



Fig. 288
Electric
2 Wire
Medium Screw

Fig. 1082 Electric 3 Wire Mogul

# PERKINS MARINE LAMP & HARDWARE CORP.

## FRESNEL LENSES

#### FOR SIDE AND COMBINATION LIGHTS **112-1/2 DEGREES**

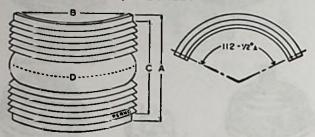


Fig. 259

For Motor Boats Class 1 Class 2 Class 3	A In. 3-5/16 4-1/4 5-3/16	B In. 2-9/16 3-3/16 3-11/16	C In. 2-7/8 3-11/16 4-3/8	D In. 3-5/8 4-3/4 5-9/16	Red or Green Each \$3.00 3.85 5.00
For Vessels Over 65 ft.					
No. 0 No. 1 No. 2 No. 3	5-1/2 6-3/4 7-1/2 8-1/2	5-3/4 6 8-1/2 9-3/4	5 6 6-7/8 7-3/4	8-5/16 8-5/8 11-3/8 13	\$12.00 15.75 21.00 24.50

#### FOR ANCHOR LIGHTS-360 DEGREES

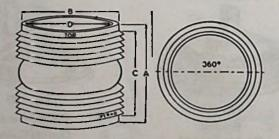


Fig. 261

For Motor Boats Junior Senior For Vessels	A in. 3-5/16 4-1/4	8 In. 3-3/16 4	C In. 2-7/8 3-9/16	D In. 2-3/4 3-7/16	Clear Each \$2.90 3.55	Colored Each \$3.70 5.25
Over 65 Ft. No. 0 No. 1 No. 2 No. 3	5-1/2 6-3/4 7-1/8 8-1/2	5-1/2 5-1/4 7-5/16 8-1/2	5 6-1/8 6-1/8 7-3/4	4-3/8 4-1/2 6-7/8 7-3/4	\$12.00 16,50 19.00 24.50	\$19.00 24.50 29.00 38.50

#### **COLORS AVAILABLE**

SIZE Senior, 0, 1, 2 **COLORS** 

Red, Green, Amber, Blue Red, Green, Amber

#### FOR BOW LIGHTS-180 DEGREES

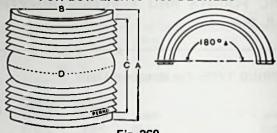


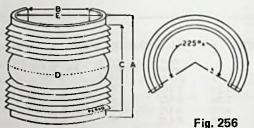
Fig. 260

For Motor Boats	A In.	B in.	C In.	D In.	Clear Each	Colored Each
Class 1	3-7/16	2-3/4	2-7/8	5-3/8	\$3.70	\$6.00
Class 2	4-1/4	3-1/4	3-5/8	6-3/8	3.85	6.15
Class 3	5-3/16	3-7/8	4-9/16	7-13/16	5.00	7.50
Mld. 59	7-3/8	6-7/8	6-3/8	12-5/8		26.00

#### COLORS AVAILABLE

SIZE **COLORS** Classes 1, 2, 3 Red, Green, Blue, Amber MId 59 Red, Green, Amber

#### FOR MASTHEAD LIGHTS-225 DEGREES

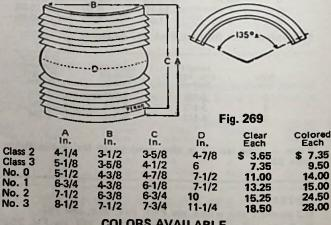


	ln.	In.	lň.	Ĭň.	In.	Each	Each
Class 2	4-1/4	3-3/8	3-5/8	8-3/8	3-1/4	\$ 4.20	
Class 3	5-1/8	3-1/4	4-1/2	10-1/8	4	5,25	
No. 0	5-1/2	4	5	12-1/8	4-3/8	13.25	\$24.75
No. 1	6-3/4	4	6	12-1/8	4-1/2	17.00	28.50
No. 2	7-1/2	5-7/8	6-3/4	16-3/8	6-1/2	25.50	36.00
No. 3	8-1/2	6-7/8	7-5/8	18-5/8	7-3/4	29.50	

#### **COLORS AVAILABLE**

SIZE Nos. 0, 1, 2 **COLORS** Red, Amber

#### FOR STERN LIGHTS-135 DEGREES



#### **COLORS AVAILABLE**

SIZE COLORS Classes 2, 3 Amber No. 0 Red, Amber Red, Blue, Amber No. 1 No. 2 No. 3 Blue, Amber



Clear

# erkins marine lamp & hardware corp

## FRESNEL GLOBES

Amber

#### FOR POLE, MAST AND STERN LIGHTS

Red

Fig.	Eacn	Eacn	Eacn	Eacn	Each
77	\$2.80	\$3.65	\$3.65		
106	3.80	5.25	5.25	\$5.25	\$5,25
248-P	1.10				
249	3.15				
250	2,40	2.90	2.90	2.90	2.90
604-P	1.10	2.10	2.10		
	Outside	Height	Diam,	Diam.	
Fig.	Diam.	Overall	Opening	Thread	Weight
_	Inches	inches	Inches	Inches	Ounces
77	2-5/8	5-1/2	1-7/8	2-3/8	8
106	3-1/2	5	2-3/4	3-3/16	20
248-P	1-3/4	2-1/2	1-11/16	2	1-1/2
249	3	3-5/8	2-1/4	2-3/4	10
250	2-1/2	2-5/8	1-1/2	2	6
604-P	1-1/2	1-7/8	13/16	1-1/16	1-3/4

Green

Blue







Fig. 77

Fig. 106

\*Fig. 248-P

FIG. 77 for FIGS. 488 and 489.

\*Globes are high grade acrylic plastic.

FIG. 77 for FIGS. 488 and 489.
FIG. 106 for Figs. 83, 112, 113, 145, 309, 540, 541, 542.
FIGS. 248-P and 250 for Light Figs. 41, 48, 329, 362, 371, 422, 428, 438, 455, 491, 605, 645, 658, 660, 687, 1134, 1135, 1137, 1147, 1209, 1233, 1258, 1294.
FIG. 249 for Light Figs. 103, 104.
FIG. 604 for Light Figs. 404, 609.



Fig. 249

Fig. 250

\*Fig. 604-P

## PLASTIC GLOBES

ACRYLIC

Fig.	Each	Height Inches	Inside Diam, Inches	Weight Ounces
74-P	\$.65	1-1/4	1-3/8	1/2
186-P	.80	2-1/8	1-1/2	3/4

Figs. 74 and 186 in clear, red or green. Fig. 74 for S.S. Lights, Figs. 902, 963, etc. Fig. 186 for Figs. 910A, 911A, 1278, 1279, etc.

281-P- we still have



Fig. 74-P



Fig. 186-P

#### GLOBES FOR DOME LIGHTS

				Dia	all	
Trade Size Inches	Fig. 132 Each	Fig. 133 Each	Fig. 257 Each	Fig. 132 Inches	Fig. 133 Inches	Fig. 257 Inches
3 4 5	\$1.60	\$3.15 3.65	\$1.60 2.10 2.30	2-3/4 4 5	4-1/4 5-3/8	2-3/4 4 5
6	2.65 3.40	1277101	2.65	6 7-3/4		6

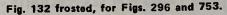


Fig. 133 Opal, for Fig. 385.

Fig. 257 diffusing, for Figs. 294, 300, 308 and 555.



Fig. 132



Fig. 133



Fig. 257

# PERKINS MARINE LAMP & DARDWARE CORP.

Volts

2.9

6-8

6-8

12-16

12-16

12-16

12-16

32

32

32

120

10 -

11 -

18 -

19 -

23 -

3

6

6

15

21

3

6

15

#### **ALL ILLUSTRATIONS** SHOW ACTUAL SIZE OF BASE



**Bayonet Double Contact** (D.C.)

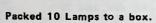


**Miniature Bayonet** 



Miniature Screw







Medium Screw



Medium	
Prefocus	

#### FIG. 53 MINIATURE SCREW BASE

10

**ELECTRIC LIGHTING LAMPS** 

FIG. 337 BAYONET D.C. BASE

Watts.

1

3/4

3/4

3/4

3/4

3/4

3/4

7/8

.15

Clear Each

\$2,50

.25

.25

.21

.25

.37

.40

.65

.75

.86

.53

1 -	1.35	.06	3/8	.44
2 —	6	.04	9/16	.37

#### FIG. 56 MINIATURE BAYONET BASE

1 –	1.3		.1	7/16	.34
2 –	6	1.5	.40	7/16	.40
3 —	12	2		9/16	.20
4 –	12	6		13/32	.40

#### FIG. 340 MEDIUM SCREW BASE


5 —	12	15	2-1/8	1.45	\$1.20
6 –	12	25	2-3/8		1.10
7 –	12	50	2-5/8		1.22
10 —	32	15	1-3/8	1,68	
11 -	32	15	2-1/8	1.15	.95
12 –	32	25	2-3/8		.80
13 -	32	50	2-5/8		.80
17 –	120	50	2-3/8	.70	
19 —	120	100	2-3/8	.70	

#### FIG. 532 MOGUL SCREW BASE

1-	120	Double Filament	50-50	3-1/8	9.00
2 –	120	Double Filament	100-100	3-1/8	9.00

#### FIG. 70 CARTRIDGE TYPE BASE

0 -	12	6	.74	17/32×1-3/4	.55
1 -	12	15	1.17	17/32x1-3/4	.55



Cartridge Type

Mogul

FIGS. 800 to 811 HIGH POWER LAMPS FOR SEARCHLIGHTS -SEE PAGE 68.



#### 4-WAY CONNECTOR FOR TRAILER LIGHTS-Fig. 739

This lustrously, chormium plated, die cast 4-way plug-in socket set is the convenient answer to connecting all trailer lights with auto electrical system. The receptacle end is recessed into the auto body. It features a snap cover which keeps moisture out when plug is not in use and also serves to lock the male plug fast into socket when lights are hooked-up. The plug is keyed to assure all lights are properly connected. Both the socket and the plug are easily wired to inside screw terminals.

Each	Length Overall Inches	Width Flange Inches	Weight Ounces
\$3.25	3-3/4	2-1/8	4-1/2



Bakelite Body — Soft Rubber Caps — Screw Terminals — Fixed Polarity — All Brass

Excellent for boat trailer electrical hookups.

	Length Overall	Diameter Overall
Each	Inches	Inches
\$1.65	2	1-1/8

Standard package 10 pieces.

#### DOUBLE CONTACT CONNECTOR-Fig. 749

Hard Rubber Insulation — Brass Contacts — Soft Rubber Waterproof Caps

Each	Size Inches	Weight Dozen Ounce:
¢1 15	15/16 v 2-1/2	10

Standard package 10 pieces.

#### DOUBLE CONTACT CONNECTOR-Fig. 42

Hard Rubber Insulation - Brass Contacts

Inches	Dozen Ounces
1 x 9/16	6

#### BAYONET DOUBLE CONTACT SOCKETS-Fig. 747

Brass Case - Hard Rubber Insulation

Length Inches	Outside Diameter Inches	Weigh Dozei Ounce
1-1/8	11/16	6
	Inches	Length Diameter Inches Inches

Wires enter bottom, screws in side. Standard package 10 pieces.

## BAYONET DOUBLE CONTACT SOCKET WITH PIGTAILS—Fig. 52

Brass Case — Bronze Spring

An improved socket having a single coil spring below contact platform. A more positive contact. Has 5 inch wire pigtails.

Each	Outside Diameter Inches	Length Inches	Weight Ounces
\$.55	11/16	7/8	1/2

Standard package 10 pieces.

This socket used with the following items:

277	371	438	1138
294	375	491	1139
296	385 #7	521	1144
329	422 #1	980	1282
348	422 #2	984	1283
200	420		

Also all International Lights such as Figs. 962, 910A and 1278 series.




Fig. 739



Fig. 751



Fig. 749



Fig. 42



Fig. 747



Fig. 52

# edkins marine lamp & dardware Gorp


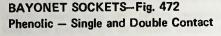




Fig. 472



No. 20	Each \$1.55	Type Double contact	Height Inches 1	Base Inches 1-3/8	Dozen Ounces 9
21	1.55	Single contact	1	1-3/8	9
Stand	lard packa	age 10 pieces.			



Fig. 276

#### BAYONET DOUBLE CONTACT SOCKETS-Fig. 276 Brass Case - Tapped 1/8 Inch I.P.S.

Used in De-Lite motor boat lights, classes 1, 2 and 3 and various types of dome lights.

No.	Each	Length Overall Inches	Weight Per Dozen Ounces
0	\$1.10	1-1/2	7
2	1.10	2	11
3	1.10	2-3/8	14
4	1.10	3	16



Fig. 222

#### MEDIUM SCREW SOCKET-Fig. 222 Porcelain - 250 volts - 660 Watts

No.	Complete Each	Gaskets Only Each	Height Inches	Size Base Inches	C to C of Slots Inches
1	\$.95	\$.12	1-5/8	2×1-1/4	1-1/2



Fig. 346

#### MEDIUM SCREW SOCKETS-Fig. 346

Phenolic - 250 Volts - 660 Watts - Approved by the U.S.C.G. and U.S.M.A.

With 1/8 or 3/8 inch I.P.S. thread.

No.	Each	Size Thread Inches	Height Inches	Extreme Diameter Inches	Weight Dozen Pounds
1	\$.75	1/8	1-7/8	1-3/8	1
2	.75	3/8	1-7/8	1-3/8	1
Standard	package	5 pieces.			



Fig. 270

MOGUL 3-WIRE SOCKET-Fig. 270

Phenolic - Navy Drawing 9-4779-L - 600 Volts - 1500

For use with double filament bulb Fig. 532.

Each \$3.75	Height Inches 2-3/16	Outside Diam, Inches 2-1/8	Mounting Holes Inches	Weight Ounces 6
75.75	20,10	2-1/0	1-3/0	•

With white metal mounting cap tapped 3/8 inch I.P.S. add \$.40 each.



Fig. 405

#### **ELECTRIC SOCKET ADAPTERS-Fig. 405** For Converting Various Types of Sockets

1—From Bayonet Dble. Contact to Med. Screw 2—From Med. Screw to Bayonet Dble. Contact 3—From Mogul to Medium Screw	1.50

Each

Standard package 5 pieces.

# PERKINS MARINE LAMP & DARDWARE GORP.

#### PLASTIC CABLE STRAPS - Fig. 196

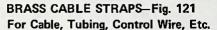
Made of pliable butyrate in clear color and ultra-violet stabilized for weather resistance, this new strap eliminates the need for insulating cushion and provides excellent cable support at low cost. Single screw saves labor and fastenings. Width for all cable sizes 1/2". I.D. of fastening hole 3/16"

No.	Cable Diameter Inches	Per 100	No.	Cable Diameter Inches	Per 100
1	3/16	\$2.90	5	1/2	\$4.20
2	1/4	3.10	6	5/8	5.25
3	5/16	3.35	7	3/4	6.25
4	3/8	3.55			

Standard package 100 pieces per size.



Fig. 196



No.	Inside Diam. Inches	Per 100	Length Inches	Width Inches		Inside Diam. Inches	Per 100	Length Inches	Width Inches
1	1/8	\$3.50	1-7/16	1/2	6	7/16	\$5,00	1-5/8	1/2
2	3/16	3.75	1-3/8	1/2	7	1/2	5.35	1-1/2	1/2
3	1/4	4.15	1-5/16	1/2	8	5/8	6.25	1-3/4	1/2
4	5/16	4.15	1-3/16	1/2	9	3/4	7.00	1-7/8	1/2
5	3/2	4 60	1.5/9	1/2					

Standard package 100 pieces per size.



Fig. 12

#### LINE SUPPORT CLIPS-Figs. 163, 164 & 165

#### Aluminum - Synthetic Rubber Cushion

Used in the aircraft industry for supporting electrical, fuel, instrument, oil and water lines.

- 🛨 -

No.	For O.D. Line Inches	FIG. 163 Per 100	FIG. 164 Per 100	FIG. 165 Per 100	Width Inches
1	3/16	\$10.75	\$18.50		3/8
2	1/4	9.35	17.00		3/8
3	5/16	10.25	17.00	\$23.50	1/2
4	3/8	10.25	17.25	24.50	1/2
5	1/2	11.50	19.25	28.50	1/2

\*

Standard package 100 pieces per size.



Fig. 163 Single



Fig. 164 Double



Fig. 165 Triple

**BE SURE TO SPECIFY SIZE** 

## BLACK BAKELITE SWITCH NAME PLATES—Fig. 519 Engraved White Lettering

#### Stock name plates are:

otook marrie proces are	
Anchor Light	Horn
Anchor Winch	Ignition
Bilge Pump	Lights
Blower	Master
Bow Light	Masthead Light
Cabin Lights	Misc.
Choke	Neutral
Compass	Off
Deck Lights	On
Docking Light	Outdrive Tilt
Dome Lights	Panel Lights
Engine Room	Pilot
Fan	Port Light
Flood Lights	Radio
Forward	Range Light
Fuel	Reverse
Fuel Pump.	Running Lights
Heater	Searchlight
Learen	oca, c.igii t

Per Length Width Screw Inches Inches Size No. \$4.80 1-1/2 1/2 4

Siren
Spreader Light
Stbd. Light
Starter
Stern Light
Switch
Tachometer
Throttle
Towing Lights
Water System
Wiper
6 Volt
12 Volt
32 Volt
110 Volt
110V AC
110V DC

Weight Per Dozen Ounces 1/2



Fig. 519

Standard package, one dozen each name.
Less than one dozen each name, \$.60 each.
Special name plates in standard size, \$.90 each. Minimum quantity 1 dozen each name.
Special name plates in special sizes. Price on application.
Minimum quantity, 1 dozen each name.

# PERKINS MARINE LAMP & HARDWARE GORP:







BACK VIEW OF IMPROVED PANEL



Fig. 626



Fig. 647




Fig. 629



Fig. 694



Fig. 627

#### **BLACK BAKELITE SWITCH PANEL-Fig. 517**

Engraved White Lettering — Chromium Plated Brass Switches — Improved 5 Gang Panel — With Fuse Holders

Our stock panel is illustrated. Dealer or user may change name plates as desired as they are removable. For additional selection see Fig. 519. For changes made at factory, add \$1.00 per panel.

The fuse holders will accommodate standard 1/4 x 1-1/4 glass tube fuses.

Each	Size Inches	Weigh Ounce
\$21.50	6-1/2×4-1/4	10
Curitabas Can E	is 7/5 No 2	

Spare Switches, See Fig. 745, No. 2 Spare Fuse Holders, \$.80 each.

#### FUSE PANELS-Fig. 626

Molded Plastic Base — Brass Parts — For 20 Amp. Glass Fuses

Number of Gangs	Each	Dimensions Inches	Weight Ounces
3	\$1.85	2-1/4x2-7/16x3/16	2
4	2.55	3 x2-7/16x3/16	2-1/4
5	3.05	3-3/4x2-7/16x3/16	2-1/2
6	3.75	4-1/2x2-7/16x3/16	2-3/4

Standard package 5 pieces

#### COMBINATION FUSE

AND TERMINAL BLOCK-Fig. 647

With Heavy Duty Binding Posts — Molded Plastic Base — Brass Parts — For 20 Amp. Glass Fuses

Number Of Gangs	Each	Dimensions Inches	Weight Ounces
4	\$ 7.00	3 x3-5/16x3/16	3-1/2
6	9.65	4-1/2×3-5/16×3/16	5
8	12.25	6 x3-5/16x3/16	7
12	18.25	9 x3-5/16x3/16	11

Standard package 5 pieces.

#### FUSE PANELS-Fig. 629

With Single Buss Bar — Molded Plastic Base — Brass Parts — For 20 Amp. Glass Fuses

Number Of Gangs	Each	Dimensions Inches	Weight Ounces
4	\$3.00	3 x2-7/16x3/16	2
6	4.65	4-1/2x2-7/16x3/16	3
8	6.20	6 x2-7/16x3/16	4
12	8.50	9 x2-7/16x3/16	6-1/2

Standard package 5 pieces.

#### FUSE PANEL-Fig. 694

Molded Plastic — Brass Metal Parts — For Glass Fuses up to 30 Amp

For two active fuses and one spare.

Each \$1.50	Dimensions Inches 2-7/16x1-1/2x3/16	Length Fuse Inches 1-1/4	Weight Ounces 1-1/2
Standard need.			

Standard package 5 pieces.

#### TERMINAL BLOCKS—Fig. 627 Molded Plastic Base — Brass Parts

Number of Gangs	Each	Dimensions Inches	Weight
2	\$1.15	1-1/2x1-1/2x3/16	1-3/4
6	2.20 3.30	3 x1-1/2x3/16 4-1/2x1-1/2x3/16	2-1/4

Supplied in even number of gangs only. Standard package 5 pieces.

# NEW MODULAR SWITCH PANELS

#### CHROMIUM PLATED

Embossed Turquoise Lettering - Aluminum Matte Background - Self-Adhesive Name Plates - Chromium Plated Brass Toggle Switches - Bakelite Fuse Holders for Glass Fuses

Add to or remove sections as desired, size of panel and quantity of switches regulated only by the space available.

#### ASSEMBLED 5 POSITION PANEL-Fig. 512

This is a stock panel but section "B" may be added or names changed by dealer or owner. See selection of name plates below.

> Fach \$21.00

Dimensions Inches 6-1/4x3-3/4

Weight Ounces 16

Note This panel assembled with one section "A". Four section "B". One section "C".

#### MODULAR SECTIONS - Fig. 511

To be purchased individually and assembled by owner to meet requirements.

#### **SECTION "A"**

As illustrated, consists of top mounting panel, one switch, one fuse holder, no name.

> Each \$3.15

Dimensions Inches 1-3/4x3-3/4

3-1/2

SECTION "B"

Consists of one switch, one fuse holder, no name.

Each \$3.15 \*Dimensions 7/8x3-3/4

2-1/2

SECTION "C"

Consists of bottom mounting panel.

Each \$1.20 \*Dimensions Inches 1x3-3/4

Weight Ounces 2-1/4

\*Does not include assembly eyes.

#### NAME PLATE FRAMES - Fig. 531

#### **Chromium Plated**

To accommodate any of the following embossed self-adhesive name plates.

> Each \$ .25

Dimensions Inches 1-1/2x1/2

1/2




Fig. 511

PERKO



Fig. 512

C

Fig. 531

#### ALUMINUM NAME PLATES - Fig. 490

Each

\$ .25

Embossed turquoise lettering - self adhesive. For all above panels and frames.

- -

#### Name Selection Available.

Misc.

Anchor Light Bilge Pump Blower Cabin Lights Compass

Dome Light Fuel Horn Masthead Light

> Dimensions Inches 15/16 x 3/8

Radio Running Lights Spreader Light Starter Wiper

LIGHTS


RUNNING

Fig. 490

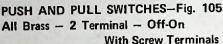
Note - Personalized Name Plates for Section "C" supplied in minimum quantity of 50 pieces. Price on application.



# PERKINS MARINE LAMP & HARDWARE CORP.







3/8

No.	Chromium Plated Each	Diam. Neck Inches	For Wood Thickness Inches	Length Overall Inches	Diam. Knob Inches	Weight Ounces
1	\$1.65	3/8	1	3	3/4	2
2	1.75	3/8	1-1/4	3-1/4	3/4	2-1/2

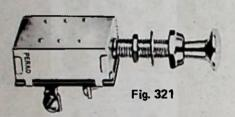
With Quick Disconnect Terminals

3/4

2

Standard package 10 pieces.

\$1.65



# PUSH-PULL SWITCH—Fig. 321 All Brass — 3 Terminal — Off-On-On First "On" Position Energizes One Circuit.

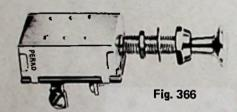
Second "On" Position Energizes Other Circuit.

Ideal for Anchor Light on separate circuit from I

Ideal for Anchor Light on separate circuit from Running Lights, all on one switch.

Each	Diam, Neck Inches	Diam. Knob Inches	For Wood Thickness Inches	Weight Ounces
\$2.25	3/8	3/4	1	3-1/4

Standard package 10 pieces.




#### 3-POSITION PUSH-PULL SWITCH—Fig. 366

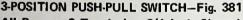
All Brass - 2 Circuit - Off-On-On

For use with combination bow and anchor lights illustrated on pages 6 and 7. First position is off; second position for side, stern and bow lights third position is for anchor light...illuminates both compartments of bow-anchor light.

Each	Diam. Neck Inches	Diam. Knob Inches	For Wood Thickness Inches	Weight Ounces
\$2,25	3/8	3/4	1	3-1/4

Standard package 10 pieces.





All Brass - 3 Terminal - 3/4 Inch Chromium Plated Knob 3 position switch - OFF - ON - ON

First "on" position energizes one circuit. Second "on" position energizes all circuits.

NEW	
	St

#### With Screw Terminals

No.	Each \$2.05	Neck Inches 3/8	Thickness Inches	Overall Inches 3-3/4	Weight Ounces 3

With Quick Disconnect Terminals \$2.05 3/8 1 3-3/4 3

> Max. Thickness of Panel Inches

3/16

Weight

Standard package 10 pieces.

TOGGLE SWITCH-Fig. 688

Nickel Plated Each

\$1.05



Fig. 688

#### B Standard p

# Standard package 10 pieces. \*\*TOGGLE SWITCHES—Fig. 745

Inches

Brass with Bakelite Insulation — With 6 Inch Wire Leads — 20 Amp.

Nickel	Length	Diam.	Between	
Plated Each	Neck Inches	Neck Inches	Lock Nuts Inches	Weight Ounces
\$.90	7/16	7/16	6/16	3/4

With watertight cap and chain, add \$1.10 each.

All Brass - Screw Posts - No Leads - 30 Amp.

Diam.

Neck Inches

. 7/16





# PEBKINS MARINE LAMP & DARDWARE CORP.



All Brass — Push Button Type — 2 Point, 2 Terminal Spring Action — Chromium Plated Button — 20 Amp.

#### With Screw Terminals

No.	Each	Diameter Neck Inches	For Wood Thickness Inches	Weight Ounces
1	\$2.00	5/8	1	2-1/2

- 1	\$2.00	5/6		2-1/2
	With Quick	Disconne	ct Terminals	
3	\$2.00	5/8	Jayon - 33	2-1/2
	Standard	Package,	10 Pieces	

#### IGNITION LOCK SWITCH-Fig. 316

Face Plate Chromium Plated — 2 Terminal — 2 Keys — 30 Amp.

No. 1 Die Cast Zinc Housing No. 2 All Brass

No.	Each	Diameter Neck Inches	Length Neck Inches	Weight Ounces
1	\$2.75	3/4	5/8	4
2	4.40	13/16	1	4-1/2

#### Standard Package, 10 Pieces

#### IGNITION-STARTER SWITCH-Fig. 310

All Brass — Lock Type — 3 Terminal — 2 Keys 3 position switch — OFF - IGNITION - START Returns automatically from start to ignition position. Face nut is chromium plated, springs are stainless steel.

	Diameter Neck	Length Neck	Weight
Each	Inches	Inches	Ounces
\$4.65	3/4	1-1/16	4-1/2

#### Standard Package, 10 Pieces

NEW MAGNETO IGNITION STARTER SWITCH Fig. 304
All Brass — 5 Terminals — 2 Keys —
3 POSITIONS - OFF - RUNNING - START

Face Nut Chromium Plated, Stainless Steel Springs

Each	Diameter Neck Inches	Length Neck Inches	Weight
¢5 25	13/16	1.1/4	Q

#### Standard package, 5 Pieces.

#### **IMPROVED SAFETY MAIN SWITCHES**

Red Lexan Plastic Housing — Vapor Tight — Bakelite Control Knob — Copper Contacts — Brass Terminals — Stainless Steel Spring.

For Use With Alternators or Generators.

Rated at 210 amperes continuous, 315 amperes intermittent. (6, 12, and 32 volts)

Supplied for flush mounting with battery cable through bulkhead.

Tested and accepted for labeling and listing by the Yacht Safety Bureau, Inc.


Fig. 85-A for 2 or more batteries

Fig. 96 for a single battery.

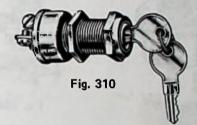
Each	Diameter	Depth	Weight
	Inches	Inches	Ounces
\$13.75	5	1-3/4	10

If offset mounting is required permitting cable to pass in back of housing, we supply a set of offset legs 1/2 inch long. Per set \$.55.

Spare Control Knobs \$.75 each.







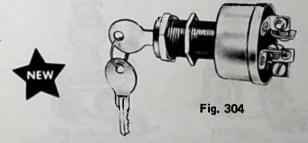




Fig. 85-A



Fig. 96

# PERKINS MARINE LAMP & HARDWARE GORF






Fig. 191






Fig. 968





Fig. 1252





NOTE: All boxes have one 1/2" I.P.S. Tapping. Extra tappings add \$1.00 for each hole. Packing Glands for above, \$2.00 each. Chromium plated finish supplied to order, price on application.

#### KNIFE OR BATTERY SWITCHES-Fig. 191

Ebony Asbestos Base - High Jaws - One or Two Pole - Single or Double Throw - 250 Volt D.C. - 500 Volt A.C.

#### SINGLE POLE - SINGLE THROW

No.	Each	Amps	Dimensions Base Inches	Weight Pounds	
1	\$ 6.90	60	6-3/4 x 1-5/8 x 5/8	3/4	
2	13.75	100	6-3/4 x 2 x 3/4	2-1/2	
2	22.50	200	10 x 3 x 1	4	
SINGLE	POLE - I	OUBLE	THROW		
4	\$11.00	60	9-1/4 x 2 x 3/4	3-1/2	
5	25.50	100	10 × 3 × 3/4	4	
6	37.50	200	12 x 4 x 1	8	
DOUBLE	POLE -	SINGLE	THROW		
7	\$10.50	60	6 x 4-1/2 x 5/8	3	
8	20.75	100	7-1/8 x 5 x 3/4	3	
9	35.25	200	9-1/2 x 6 x 1	10-1/4	
DOUBLE POLE - DOUBLE THROW					
10	\$16.25	60	9-1/2 x 6 x 3/4	5-1/4	
11	39.00	100	$10-1/4 \times 7 \times 3/4$	8-1/2	
12	54.50	200	15 × 7-3/4 × 1	16	

RECEPTACLES AND PLUGS—Figs. 968, 969, 970 & 971

YACHT SIZE — WATERTIGHT — CAST BRONZE BOXES —
6 TO 125 VOLTS

Fig. 968 Round Flush Type Without Box -5 Amp. -2 Wire

Complete With Plug Each \$19.50	Plug Only Each	Diam. Plate Inches 2-1/4	Depth Inches	Weight Pounds 1/2
				Poui

Fig. 969 Round Flush Type With Box — 5 Amp. — Bottom Inlet - 2 Wire

Complete With Plug Each \$22.75	Plug Only Each \$6.60	Diam. Plate Inches 2-1/4	Diam. Box Inches 1-5/8	Depth Box Inches 1-1/4	Weight Pounds 3/4
--	-----------------------------	-----------------------------------	---------------------------------	---------------------------------	-------------------------

Fig. 970 Heavy Duty Flush Type — 10 Amp. — 2 Wire Fig. 971 Heavy Duty Surface Type — 10 Amp. — 2 Wire

Fig. 970 Complete Each \$22.75	Fig. 971 Complete Each \$22.75	Plugs Only Each \$6.60	Diam. Plate Fig. 970 Inches 3-1/2	Diam. Box Fig. 971 Inches 2-3/4	Weight Fig. 970 Pounds 1-3/4
---	---	---------------------------------	---	---	---------------------------------------

WATERTIGHT SNAP SWITCH-Fig. 974

Flush or Surface Types — Cast Bronze — 10 Amp. — 2 Wire Ratchet under knob to prevent turning in wrong direction.

Single Pole	Flush Type \$18,00	Surface Type \$16.50	Diam. Plate Inches	Diam. Box Inches	Depth Box Inches	Weight Pounds
Olligic i Old	Ψ10.00	\$ 10.5U	4	3	1-1/2	2

#### WATERTIGHT CONNECTION BOX - Fig. 1252

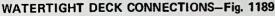
Cast Bronze - Surface Type

With 4-wire phenolic connection block and rubber gasket. Price does not include packing glands in illustration.

Complete Each \$12.75	Spare Blocks Each	Inside Diam. Inches	Inside Depth Inches	Weight Pounds
\$12.75	\$2.60		1-3/8	1-3/4



# PERKINS MARINE LAMP & DARDWARE GORP.



Brass with Black Plastic Caps — Double Contact - Chromium Plated

The caps snap on or off for quick connection. The connector is brass, well insulated.

Each \$4.50

Diameter Inches 1-5/8 Height Inches 1-3/16 Weight Ounces 2

Standard Package, 10 Pieces

WATERTIGHT DECK CONNECTION-Fig. 1190

Zamak with Plastic Caps — Double Contact — Chromium

Same as above Fig. 1189 in every detail except metal flange is Zamak.

Each \$2.40

Standard Package, 10 Pieces

WATERTIGHT CABLE OUTLET-Fig. 424

All Brass — for 5/16 inch cable

Has rubber grommet for watertight passage of cable through deck or bulkhead, also prevents chafing of cable insulation.

Chromium Plated Each \$2.60 Extreme Diameter Inches

Standard Package, 10 Pieces

WATERTIGHT CABLE OUTLET-Fig. 1191

Zamak - Chromium Plated

Same as above Fig. 424 in every detail except flange and cap are Zamak.

Each \$1.65

Standard Package, 10 Pieces

FUSED LINE CONNECTOR — Fig. 786

Molded Bakelite — With 20 AMP. Fuse and Wire Leads

FOR STANDARD GLASS FUSES 1-1/4 INCHES LONG

Each \$.75 Length Inches 2-1/8 Diameter Inches 5/8 Weight Ounces 3/4

Standard Package, 10 Pieces

DASHBOARD LAMP - Fig. 184

Brass — Chromium Plated — Double Contact Socket With Switch

Bulb is not included.

Each Length Overall Inches \$3.25 2-1/2 Size Base Inches

1-11/16 x 1-3/16

Weight Ounces 1-3/4

Standard Package, 10 Pieces

HORN PUSH BUTTON - Fig. 275

Brass - Chromium Plated - Bakelite Button and Interior

Chromium Plated Each \$1.30 Length Overall Inches 2-5/8 C to C Holes Inches 2-1/8 Diam. Inches 1-1/2

Weight Ounces 1

Standard Package, 10 Pieces



Fig. 1189



Fig. 1190



Fig. 424



Fig. 1191



Fig. 786



Fig. 184



Fig. 275

# PERKINS MARINE LAMP & HARDWARE GORP.



# Fig. 1125





SHIP TO SHORE CONNECTIONS 20 Amp. 125/250 Volts A.C. or D.C. — 3 Wire

## DOCKSIDE OUTLET RECEPTACLE—Fig. 1133 Self Closing Snap Cover

3-wire, 20 Amp. "Twist-Lock" outlet and a black non-metallic box with two 3/4" I.P.S. molded in knockouts.

Complete Each, \$21.50

#### SHIP RECEPTACLE FOR POWER INLET-Fig. 1125

Fig. 1125 Ship Receptacle — Polished chrome plated wrought brass receptacle is sealed with a tight fitting, black Neoprene stopper which is attached with a brass chrome plated bead chain. Contacts and screws are brass. Screw terminals provide for inside wiring. Highly corrosion resistant. Depth through hull is 1-3/4".

Each \$6.50

#### LIVE CONNECTOR - Fig. 1126

Fig. 1126 Connector Body — Female design provides safe handling...no dangerous "live" prongs. High impact Bakelite body is covered with seal-tite Neoprene covering which forms a moisture proof gasket when locked into ship receptacle. Fitted with brass screws and contacts, the unit is easily wired to screw terminals inside the body. Highly corrosion resistant. Overall length is 3-5/8".

Each \$7.25

#### SHORE PLUG TO DOCKSIDE OUTLET-Fig. 1127

Fig. 1127 Shore Plug — Standard design fits conventional 3 wire grounded dockside receptacle. Embodies same quality materials and workmanship as Fig. 1126 above. Overall length is 3-5/8".

Each \$5.25

## SHIP RECEPTACLE FOR POWER INLET—Fig. 1128 With Snap Cover

Fig. 1128 Ship Receptacle — Made of sturdy, reinforced fiberglas, this unit is fitted with a snap cover hinged on a stainless steel pin. A stainless steel spring closes cover tightly on a Neoprene gasket to render the unit virtually waterproof. Frame is also fastened down on a similar gasket. All parts are noncorrosive including nickel plated brass screws and contacts. Screw terminals are provided for inside wiring. Frame and cover are impregnated with a high visibility yellow finish. Frame measures 4-5/8" x 2-7/8"; through hull depth is 1-1/2"; thickness outside hull is 1".

Each \$15.00



# ERKINS MARINE LAMP & DARDWARE GORP;

#### SHIP RECEPTACLE FOR POWER INLET - Fig. 1122

Fig. 1122 Ship Receptacle- Polished chrome plated forged bronze screw cap and flange are linked with monel metal bead chain. Neoprene gaskets under flange and cap render receptacle waterproof. All parts are noncorrosive including contacts and screws which are nickel plated brass. Bakelite base provides convenient back wiring. Flange face measures 3" x 3"; through hull depth is 13/16"; thickness outside hull is 1.1/8".

> Each \$23.50 -\*-

#### LIVE CONNECTOR - Fig. 1123

Fig. 1123 Connector Body- Female design eliminates danger of protruding "live" prongs. High impact Bakelite body is shrouded with a tight fitting seal-tite cover. When locked in place, covering serves as a moisture proof gasket with ship receptacle. Cord grip adjustable from .625" to 1" diameter cable. Unit is easily wired because of exclusive screwless pressure grip terminals. Noncorrosive throughout. Length overall is 3-7/8".

> Each \$12.50 -\*-

#### SHORE PLUG TO DOCKSIDE OUTLET - Fig. 1124

Fig. 1124 Shore Plug -Standard design fits conventional 3 wire grounded dockside receptacles. Embodies the same high quality materials and fabrication as Figure 1123 above. Length overall is 3-5/8".

Each \$7.50

#### **DUPLEX WALL RECEPTACLE**

Specially designed for Marine Use in Highly Corrosive Atmosphere

Fig. 1131 receptacle is a Navy type unit with all brass metal parts and phosphor bronze contacts. Body is made of high impact Bakelite. Each receptacle will accommodate either standard two pronged plugs or grounded 3 pronged plugs. Unit is fitted with two grounding screws for recommended 3 wire systems. 15 Amp. - 125 Volts.

Each \$2.65

Standard Package, 10 Pieces

#### STAINLESS STEEL MARINE COVER PLATE

Fig. 1132 cover plate is made of high quality, noncorrosive 18-8 stainless steel. Its beautiful natural satin finish will last for years.

Each \$1.20

Standard Package, 10 Pieces

#### LIGHT DUTY SHIP TO SHORE CONNECTOR-Fig. 72 110 Volts - 25 Amps. - 2 Wire

Bakelite base has light duty male terminal. Plug is phenolic with bronze female prongs, all rubber covered. Will accommodate No. 10 wire. Plug locks in base. A chained rubber cap for base when disconnected.

Diam. Base Base Complete Each Weight Ounces 3/4 1-3/4

Part A — Complete with Cap and Chain, each \$2.30
Part B — Live Connector only, each \$1.00 Parts B and C —
Connector with cover, each \$2.20
Part C — Less Part B, each \$1.65
Part A — only supplied complete as illustrated

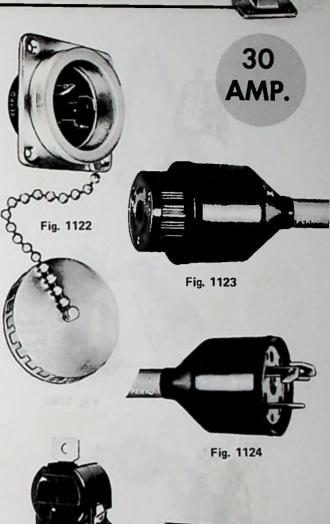




Fig. 1131 Duplex Wall Receptacle

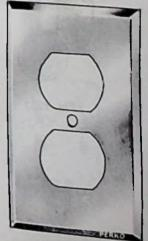



Fig. 1132 Cover Plate





# PERKINS MARINE LAMP & DARDWARE GORP:



Fig. 217 — Zamak Fig. 450 — Bronze



Fig. 1295



Fig. 1237


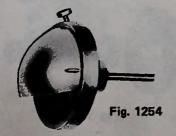


Fig. 1219



#### **ELECTRIC CABIN FIXTURES**

With Medium Screw Sockets For 6 - 12 - 32 or 110 Volts

STREAMLINE PATTERN — Figs. 217 and 450

Zamak Die Casting or Cast Bronze with Turn Switch

Fig.	Polished Bronze Each	Chromium Plated Each	Size Base Inches	Projection Less Lamp Inches	Weight Ounces
217		\$2,50	2-1/2×2-1/4	2-1/2	8
450	\$6.50	\$7.00	2-1/2x2-1/4	2-1/2	11

Spare socket with switch, \$1.00 each.

#### STREAMLINE PATTERN - Fig. 1295

With Power Takeoff Receptacle for Electric Razor and Appliances — Zamak Die Casting — Chromium Plated — Turn Switch

Chromium Plated Each	Size Base Inches	Drop Less Lamp Inches	Depth Less Lamp Inches	Weight Ounces
\$3.00	2-1/2x2-1/4	2-1/4	2-1/2	8-1/2

Spare socket with switch \$1.00 each Spare power receptacle \$.45 each.

#### OVAL BASE PATTERN - Fig. 1237

Zamak Die Casting - Chromium Plated - Turn Switch

Chromium Plated Each	Size Base Inches	Drop Less Lamp Inches	Projection Less Lamp Inches	Weight Ounces
\$3.85	4-1/2x1-5/8	4-1/2	2-5/8	6

Spare socket with switch, \$1.00 each.

## ELECTRIC CABIN FIXTURE — Fig. 1219 Zamak Die Casting — Chromium Plated — Turn Switch

Each	Base Dimensions Inches	Projection Less Lamp Inches	Weight Ounces
\$4.00	3-7/8×1-1/2	2-5/8	6

#### ADJUSTABLE UTILITY LIGHT - Fig. 1254

Zamak Die Casting — Chromium Plated — Bayonet D.C. Socket — Complete With 12 Volt 6 C.P. Bulb — Shield Swivels To Any Desired Position

A shielded light serving numerous requirements. For berths, instrument panels, chart table, etc.

Each	Diameter Overall Inches	Length Neck Inches	O.D. Neck	Weight Ounces
Lacii	inches	HIGHES	Inches	Ounces
\$3.55	2-5/8	3/4	7/8	6



## ERKINS MARINE LAMP & HARDWARE CORP.



Anodized Aluminum - Chrome Satin Finish - Translucent White Plastic Shade - Medium Screw Socket - Turn Switch Adjustable Angle

Each \$6.60 Height Overall Inches

Normal Projection Inches



#### ADJUSTABLE BERTH LIGHT-Figs. 341 & 372

Anodized Aluminum with Satin Chrome Finish - Push Switch in Wall Plate - Adjustable Angle.

With aluminum shade for directional light or with translucent white plastic shade for diffused light.

No. 1 has double contact bayonet socket. No. 2 has medium screw socket.

	Fig. 341	Fig. 372	Normal Projection	Diameter Wall Plate	Weight
No.	Each	Each	Inches	Inches	Ounces
1	\$8.50	\$7.75	4-1/4	3-5/16	5-1/2
2	9.75	8.75	4-3/4	3-5/16	7

#### DOUBLE ADJUSTABLE BERTH LIGHT-Fig. 354

Anodized Aluminum with Satin Chrome Finish.

For ship and shore current. Shades are adjustable to any angle. Has two push switches, one for each socket.

No. 1 has two bayonet double contact sockets.

No. 2 has two medium screw sockets.

No.	Each	Height Overall Inches	Normal Projection Inches	Diameter Wall Plate Inches	Weight Ounces
1	\$13.75	5-1/2	4	3-3/8	10-1/2
2	14.75	7	4-3/4	3-5/8	13

#### MARINE SHIELDS FOR FIXTURES - Figs, 27 & 28

Translucent Plastic - Washable - Hand Laced to Brass Plated Frame - Painted or Plain

Colorful painted marine design makes these shields very decorative and appropriate for a yacht stateroom, cabin, club or marine room. Metal clip is for bulb up to 60 watts.

Width **Painted** Plain Each \$2.40 \$1.85 4-1/2 4-5/8

Standard Package, 10 Pieces



Fig. 341 With Aluminum Shade Fig. 372 With Plastic Shade







For Hanging Bulb Fig. 27



For Upright Bulb Fig. 28

#### SHIELD DESIGNS - Figs, 33, 34, & 36

Same quality and construction as Figs. 27 and 28 above. Attractive two color marine designs suitable for hanging and upright bulb.

Painted Each \$2.40

Standard Package, 10 Pieces



Fig. 33



Fig. 36

# erking maring lamp & hardware corf



Fig. 308



Fig. 300



Fig. 294 Diffusing Fig. 296 Frosted Dusc



Fig. 385



Fig. 555

#### FLUSH TYPE DOME LIGHTS-Fig. 308

Brass - Chromium Plated - With Switch - With Fig. 257 Globe - Double Contact Socket

For installation into the ceiling, providing more headroom and modern lighting.

No. 1 2	Diameter Glass Inches 4 5	Each \$7.25 8.30	Diameter Overall Inches 4-1/2 5-1/2	Weight Ounces 7 9
---------------	---------------------------------------	------------------------	---	----------------------------

#### DOME LIGHTS - Fig. 300

Brass - Chromium Plated - With Push Switch - With Fig. 257 Globe - Double Contact Socket

No.	Diameter Glass Inches	Each	Diameter Overall Inches	Depth Overall Inches	Weight Ounces
1	4	\$8.15	5-3/8	1-7/8	9
2	5	9.00	6-1/2	2	11

#### DOME LIGHT - Figs. 294 & 296

Wrought Brass - Chromium Plated - Toggle Switch -**Double Contact Socket** 

With Fig. 257 Diffusing Globe or Fig. 132 Frosted Glass

No.	Diam. Glass Inches	Fig. 294 Each \$10.75	Fig. 296 Each \$10.75	Base Inches Diam. 4-1/4	Depth Overall Inches 2	Weight Ounces 6
•	3	\$10.75	\$ IU./5	4-1/4	2	
2	4	12,25		5-1/2	2-1/4	9
3	5	13.75		6-1/2	2-1/2	15
4	6	16.50	16.50	7-1/2	2-3/4	20

#### DOME LIGHT - Fig. 385

Wrought Brass - Opal Globe - Toggle Switch - Double Contact or Medium Screw Socket

#### With Fig. 52 Double Contact Socket

No. 8	Chromium Plated Each \$15,50	Diam. Base Inches 7	Diam. Globe Inches 5-3/8	Depth Inches 2-5/8	Weight Ounces 15

	With Fi	g. 346	Medi	um S	Screv	Sock	et		
9	16.00	7		5-3	3/8	2-5	/8		16
Bulb with Spare glob	medium	screw	base	for	this	light,	S00	Fig.	340.

#### DOME LIGHT - Fig. 555

Cast Bronze - Chromium Plated - Toggle Switch - With Fig. 257 Diffusing Globe

Has Fig. 346 medium screw socket and will accommodate a 15-watt bulb. Fig. 340.

Each \$32.00	Diam. Globe Inches 6	Diam. Base Inches 7-7/8	Depth Inches 3-1/8	Weight Pounds 3-3/4



# PERKINS MARINE LAMP & HARDWARE GORP.

SHIP-N-SHORE DOME LIGHT - Fig. 318

White Translucent Plastic Globe — 18-8 Stainless Steel Base — Brass Sockets — 3 Position Toggle Switch for Dual Voltage

Complete with 2, 12 volt and 2, 110 volt bulbs, all double contact bayonet base.

Each \$16.00	Length Inches 9-3/4	Width Inches 3-3/4	Depth Inches 1-7/8	Weight Ounces 14



Fig 318

#### DOME LIGHT - Fig. 753

Wrought Brass - Toggle Switch - Nickel Plated Reflector Frosted Glass Fig. 132 - Medium Screw Socket Fig. 346

Will accommodate bulbs up to 100 watts.

No. 1 has one socket and switch.

No. 2 has two sockets and switches. This light is desirable for ship and shore current.

No.	Chromium Plated Each	Diameter Base Inches	Diameter Glass Inches	Depth Overall Inches	Weight Pounds
1	\$38.00	9-1/2	8	3	2
2	41.00	9-1/2	8	3	2-1/4



Fig. 753

#### MODERN DESIGN DOME LIGHTS - Figs. 761 & 763

Chromium Finish — Nylon Base and Globe — With 12 Volt, 15 C.P. Fig. 70 Bulb — Impervious to Heat and Salt Atmosphere

	Fig. 761		Fig. 763	
	Each		Each	
	\$2.75		\$3.00	
Figs.	Length Overall Inches	Width Overall Inches	Depth Overall Inches	Weight Ounces
761 763	7 6-1/8	2-3/4 2-3/4	3/4 1-1/8	2 2-1/2



Fig. 761



Fig. 763

## WATERTIGHT DOME LIGHT — Fig. 1266 Cast Bronze — Double Contact Socket — Diffusing Globe

For small boats. Will accommodate up to a 1-3/8 inch diameter bulb. With nickel plated reflector, toggle switch and one packing gland for cable.

Each control inches inches pour	eight unds -3/4
---------------------------------	-----------------------

Spare Sockets, \$.70 each. Spare Globes, \$1.00 each. Extra packing glands installed, \$2.50 for each gland.




Fig. 1266



# PERKINS MARINE LAMP & DARDWARE GORP;



Fig. 312



Fig. 168







#### UNIVERSAL WALL OIL LAMP - Fig. 312

#### **Brass**

Has polished reflector and gives excellent illumination. Uses No. 2 size wick.

Polished Brass Each	Spare Chimneys Each	Spare Burners Each	Height of Back Inches	Diam. of Fount Inches	Weight Pounds
\$10.75	\$1.30	\$1.30	9	5	1-1/2

#### JUNIOR CABIN OIL LAMP - Fig. 168

#### Double Swing - Weighted Base - All Brass

Same construction as our well known Newport Cabin Lamp Fig. 141, but reduced in size for use where space or headroom is limited.

No.	Polished Brass Each	Chromium Plated Each	Overall Height Inches	Exten- sion Inches	Capacity Fount Pints	Weight Ounces
0	\$18.25	\$21.00	9	5	1/2	19

#### NEWPORT CABIN OIL LAMP - Fig. 141

#### Double Swing - Weighted Base - All Brass

This lamp is of very study construction, refined appearance and minimum practical extension from wall. Diameter of wall plate 2-1/2 inches.

olished Brass Each	Chromium Plated Each	Overall Height Inches	Exten- sion Inches	Capacity Fount Pints	Weight Pounds
21.50 22.50	\$23.50 24.50	10-1/2 12-1/2	5-1/2 6	1	1-3/4 2
	Brass Each 321.50	Brass Plated Each Each 521.50 \$23.50	Brass Plated Height Each Each Inches 121.50 \$23.50 10-1/2	Brass Plated Height sion Each Inches Inches 521.50 \$23.50 10-1/2 5-1/2	Brass Plated Height sion Fount Each Each Inches Inches Pints 621.50 \$23.50 10-1/2 5-1/2 1

## SMOKE BELL AND ARM — Fig. 128 All Brass

No.	Polished Brass Each	Chromium Plated Each	Diam. Bell Inches	Extension to Center Inches	Weight Ounces
0	\$4.75	\$6.25	3-1/2	3-1/2	3-1/2
1	4.75	6.25	4	3-3/4	4
2	4.75	6.25	4	4	4

No. 0 size is for lamp Fig. 168. No. 1 and 2 sizes are for lamp Fig. 141.

#### SPARE PARTS FOR CABIN LAMPS

No.	Each
0 and 1 Spare Burners Fig. 231	\$1.10
0 and 1 Spare Chimneys Fig. 230	90
2 Spare Burners Fig. 242 No. 2	3.50
2 Spare Chimneys Fig. 267 No. 2	1.55

#### DECK TYPE FLOODLIGHT - Fig. 228

#### With Medium Screw Socket

With aluminum enameled reflector and weatherproof sealed lens. Gray tone enamel exterior and 6 foot approved cord and plug.

Each	Lens Inches	Length Housing Inches	Diam. Base Inches	Maximum Wattage	Weight Pounds
\$9.75	7-1/2	8	4-1/4	100	3

Spare lenses with gasket, \$4.25 each Spare rim for lens, \$2.40 each



# PERKINS MARINE LAMP & HARDWARE CORP.

### PERKO SEALED BEAM SEARCHLIGHTS

All Brass - Chromium Plated - Clear Lens - Not Fluted

The one piece sealed beam unit is most practical for marine searchlights because it is absolutely waterproof and vibration proof.

DECK CONTROLLED SEARCHLIGHT — Fig. 538

With Switch in Head

12 Volts - 50,000 Beam C.P. - Range About 1/4 Mile

Each	Diam. Lens Inches	Diam. Base Inches	Height Overall Inches	Weight Pounds
\$16.75	4-1/2	3-1/2	7-1/2	1-1/2

DETACHABLE HEAD SEARCHLIGHTS - Fig. 539
With Switch in Head - 8 Feet of Coiled Cord

No. 1 — 12 Volts — 50,000 Beam C.P. — Range About 1/4 Mile

No. 3 – 12 Volts – 250,000 Beam C.P. – Range About 5/8 Mile

No. 3 - 32 Volts - 260,000 Beam C.P. - Range About 3/4 Mile

No.	12 Volt Each	32 Volt Each	Diam. Lens Inches	Weight Pounds
1	\$23.50		4-1/2	1-7/8
3	36.50	\$40.50	7	2-1/2

#### HAND SEARCHLIGHTS - Fig. 440

Push Button Switch — 8 Feet of Coiled Cord — With Cigar Lighter Plug

No. 1 - 12 Volts - 50,000 Beam C.P. - Range About 1/4 Mile

No. 3 – 12 Volts – 250,000 Beam C.P. – Range About 5/8 Mile

No. 3 — 32 Volts — 260,000 Beam C.P. — Range About 3/4 Mile

No.	12 Volt Each	32 Volt Each	Diam. Lens Inches	Weight Pounds
1	\$22.00		4-1/2	1-3/4
3	32.50	\$36.50	7	2-3/4

#### SPARE SEALED BEAM SPOTLIGHT UNITS - Fig. 433

No.	12 Volt Each	32 Volt Each	Watts	Amps.	Diam. Lens Inches	Beam C.P.
1	\$3.75		30	2.5	4-1/2	50M
2	6.00		100	8.3	6	200M
3	6.25		100	8.3	7	250M
3		10.25	200	6.4	7	260M





Fig. 440



Fig. 433



#### **PERKO SEALED BEAM SEARCHLIGHTS**

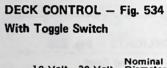
Brass Head — Cast Bronze Base — Chromium Plated — High Power — Long Distance Sealed Beam Spotlight Units

12 or 32 Volts

Size No. 2 — 12 Volts — 200,000 Beam Candlepower — Range About 1/2 Mile. Size No. 3 — 12 Volts — 250,000 Beam Candlepower — Range About 5/8 Mile. Size No. 3 — 32 Volts — 260,000 Beam Candlepower — Range About 3/4 Mile. Horizontal Rotation 350 Degrees



Fig. 534




No.	12 Volt Each	32 Volt Each	Nominal Diameter Inches	Dimensions Base Inches	Above Deck Inches	Weight Pounds
2	\$51.75		6 4-7	/8 x 3-1/8 x 2	12	4-5/8
**3	51.75	\$55.75	7 4-7	/8 x 3-1/8 x 2	12-1/2	5

"Height is overall, from deck to top of head.

Length of head excluding handle 6 inches.

#### NOTE -

\*\*This size has a larger, more powerful sealed beam unit. It does not have the lens bezel illustrated. The unit is held in by a snap ring. Easily removable for quick replacement.



PILOT HOUSE CONTROL — Fig. 535
With White Rubber Grip on Lever Handle
With finishing plate for underside of cabin top and position locking device.

No.	12 Volt Each	32 Volt Each	Nominal Diameter Inches	Dimensions Base Inches	*Height Above Deck Inches	Weight Pounds
••3	\$63.25 63.25	\$67.25		/8 x 3-1/8 x 2 /8 x 3-1/8 x 2	12 12-1/2	5 5-1/2

For thickness of top or deck maximum 4-1/2 inches \*Height is overall, from deck to top of head.

Length of control below base, 7-1/4 inches.

Length of head overall, 6 inches.

For special length of control, price on application.

\*\*See note on fig. 534.

Spare Sealed Beam Units for Above, See Fig. 433.



# PERKINS MARINE LAMP & HARDWARE CORP.

#### FLEXIBLE REMOTE CONTROL - Fig. 536

For Operation From Dash

Smooth operation in vertical and horizontal planes by single control handle on dash. Has attractive knob tightening device on dash for maintaining set position of head

	With 36			18 inch	With 6 Con	
No.	12 Volt Each	32 Volt Each	12 Volt Each	32 Voit Each	12 Volt Each	32 Volt Each
2 3	\$68.00 68.00	\$72.00	\$69.50 69.50	\$73.50	\$71.00 71.00	\$75.00
No.	Nominal Diameter Inches	8	ensions ase ches	*Height Above Deck	Length Head Inches	Weight Pounds
**3	6 7	4-7/8 x 3 4-7/8 x 3		12 12-1/2	6	5 5-1/2

#### SPECIFY SIZE NO. WHEN ORDERING

\*Height is overall, deck to top of head.

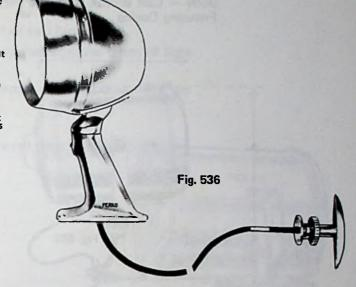
Above cable lengths are standard stock.

Special lengths longer than above.

add \$2.30 per foot or fraction thereof.

Maximum length for smooth operation is 12 feet.

\*\*See note on fig. 534.



#### SEALED BEAM YACHT SEARCHLIGHTS

All Brass Body — Cast Bronze Base and Parts — Waterproof Construction with Terminal Tube Cable Entrances — Position Holding Device — Highly Concentrated Spotlight Beam

12 or 32 Volts

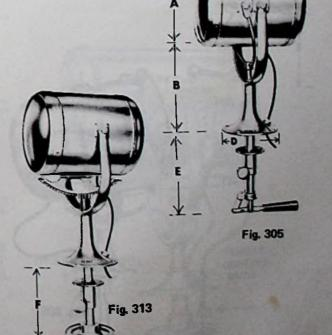
12 Volts — 250,000 Beam Candlepower — Range About 5/8 Mile 32 Volts — 260,000 Beam Candlepower — Range About 3/4 Mile

LEVER CONTROL - Fig. 305 WHEEL CONTROL - Fig. 313

Painted Gray Each \$144.00	Polished Brass Each \$144.00		Chromium Plated Each \$163.00	
"A" inches	inches 8-1/2	"C" Inches 10	"D" Inches 5-5/8	
Inches 8-1/2	"F" Inches 7-1/4	"G" Inches	Weight Pounds 14	

For thickness of top or deck, maximum 4 inches. Spare Sealed Beam Units, see Fig. 433 No. 3.

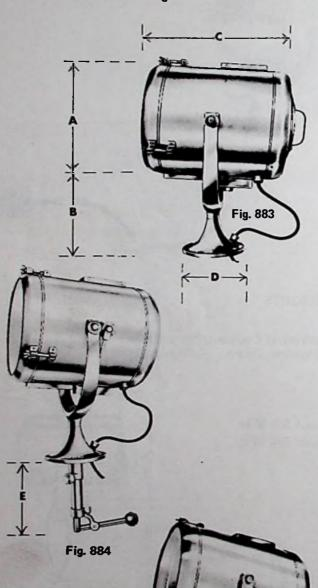
Supplied with standard length of controls only. Special lengths in manufacturing quantity of 25 or more, price on application.





#### PERKO "SOLAR-RAY" SEARCHLIGHTS

High Power — Mirror Reflector — 6-12-32-120 Volts — Heavy Gauge Brass Body — Cast Bronze Base and Parts — Waterproof Construction — Conventional Focusing Device



#### Fig. 883 DECK CONTROL

No.	Painted Gray Each	Polished Brass Each	Chromium Plated Each
1	\$148.00	\$148.00	\$180.00
2	210.00	210.00	245.00
3	260,00	260.00	315.00

#### **Dimensions And Weight**

No.	Diam. Reflector Inches	"A"	"B"	"C"	"D"	Weight Pounds
1	10	10-1/8	9	13	7	25
2	12	12-1/8	10	15	7	30
3	14	14-1/8	11	17	7	45

#### Fig. 884 LEVER CONTROL

No.	Painted Gray Each	Polished Brass Each	Chromium Plated Each
1	\$178.00	\$178.00	\$213.00
2	240.00	240.00	280,00
3	290.00	290.00	345.00

#### **Dimensions and Weight**

No.	Diam. Reflector Inches	"E"	Weight Pounds
1	10	8-1/2	30
2	12	8-1/2	35
3	14	8-1/2	50

Other Dimensions see Fig. 883

#### Fig. 885 WHEEL CONTROL

Fig. 885

No.	Painted Gray Each	Polished Brass Each	Chromium Plated Each
1	\$178.00	\$178.00	\$213.00
2	240.00	240.00	280.00
3	290.00	290.00	345.00

#### **Dimensions and Weight**

No.	Diam, Reflector Inches	"F"	"G"	Weight Pounds
1	10	7-1/2	1-1/2	30
2	12	7-1/2	1-1/2	35
3	14	7-1/2	1-1/2	50

Other Dimensions see Fig. 883

NOTE - WHEN ORDERING SEARCHLIGHT, GIVE FIG. NO. OF BULB TO BE USED. SEE PAGE 68.

BULBS NOT INCLUDED IN ABOVE PRICES, SEE PAGE 68 FOR RECOMMENDATIONS AND OTHER INFORMATION.

10 INCH SIZE HAS SINGLE VENTILATION
12 AND 14 INCH SIZES HAVE DUAL VENTILATION



## PERKO HIGH POWERED DE LUXE SEARCHLIGHTS HEAVY DUTY – MARINE

With Mirror Reflector — 6-12-32-120 Volts — Packing Glands at Cable and Control Rod Entrances

BODIES: constructed of heavy wrought brass.

STANDS, YOKES and CONTROL MECHANISM are all cast bronze.

REFLECTORS: glass mirror which projects a highly concentrated beam of light

a great distance.

FOCUSING DEVICE: new remote control type permits changing beam diameter

from pilot house.

PILOT HOUSE CONTROLS: wheels or lever type.

WIRING: enclosed in flexible metal hose, fully protected from weather.

### LEVER CONTROLLED SEARCHLIGHT-Fig. 297

Size Inches	Polished Brass Each	Chromium Plated Each
8	\$270.00	\$300.00
10	300.00	333.00
12	370.00	405.00
14	440.00	475.00

#### WHEEL CONTROLLED SEARCHLIGHT-Fig. 529

Polished Brass Each	Chromium Plated Each
\$295.00	\$325.00
325.00	358.00
395.00	430.00
465.00	500.00
	Brass Each \$295.00 325.00 395.00

Size Inches	Diameter Reflector Inches	*Range	*Beam Candle Power
8 10	8 10	up to 3/4 mile up to 1 mile	350,000 590,000
12	12	up to 1-1/2 miles	700,000
14	14	up to 2 miles	850,000

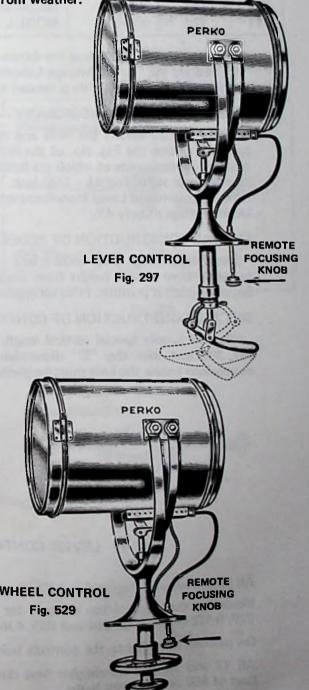
Size Inches	Length of Body Inches	Clearance of Glass in Door Inches	Height Above Deck Inches	Diameter of Base Inches	Weight Pounds
8	12-3/4	7-3/4	19	6-7/8	30
10	14-3/4	9-1/2	21	6-7/8	34
12	17	11-3/4	24	6-7/8	41
14	19	13-1/2	26	8-1/8	56

#### NOTES

Standard length of control below base; Fig. 297 all sizes, from base to fulcrum of handle is 8 inches; Fig. 529, all sizes from base to center of upper wheel rim is 6-1/2 inches.

NOTE - GIVE FIG. NO. OF BULB TO BE USED - SEE PAGE 68. BULBS NOT INCLUDED IN ABOVE PRICES' SEE PAGE 68 FOR RECOMMENDATIONS AND OTHER INFORMATION

8 and 10 INCH SIZES HAVE SINGLE VENTILATION 12 and 14 INCH SIZES HAVE DUAL VENTILATION



## PERKO SEARCHLIGHTS IMPORTANT INFORMATION

BULB	RECOMME	NDATIONS	A Property of the Control of the Con	asov o		- 1 - 1 - 1 - 1 - 1 - 1 - 1 - 1 - 1 - 1	
FIG.	VOLTS	WATTS	*TYPE BASE	**RA		SEARCHLIGHT SIZE-INCHES	PRICE
800	6	108	MEDIUM SCREW	50 F	IOURS	8-10-12	\$ 9.75
801	12	130 C.P.	D.C. BAYONET	50	**	8-10-12	2.50
802	32	300	MEDIUM SCREW	50	**	8-10-12	14.75
805	32	500	MEDIUM PREFOCUS	50	**	8-10-12-14	22.50
806	32	900	MOGUL	100	**	12-14	31.00
807	120	500	MEDIUM PREFOCUS	25	"	8-10-12-14	9.25
809	120	750	MEDIUM PREFOCUS	25	"	12-14	14.00
810	120	1000	MEDIUM PREFOCUS	25	**	12-14	12.00
811	120	1000	MOGUL	25	**	12-14	18.50

- \* Illustrations of these bases are shown on page 46.
- \*\* These are the "Rated Average Laboratory Life-Hours" of the Bulb Manufacturer.

  No guarantee that the life is limited to the time indicated.

### **BULB INFORMATION NECESSARY —**

To give good results the bulb and reflector must be perfectly compatible, therefore be sure to mention the Fig. No. of the Bulb desired. Peak candlepower is exceedingly sensitive to many factors, some of which are listed below, reduction may range up to 20%. Light source out of focus by 1/32 inch.

Difference between Lamp Manufacturers

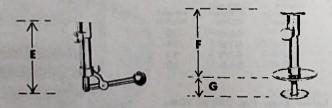
Under-voltage of only 4%.

### **SPECIAL CONSTRUCTION OF PEDESTAL —**

Searchlights Figs. 297 - 529 - 883 - 884 - 885 can be supplied with special height of pedestal. Give overall height from deck to top of searchlight head not including controls. Supply sketch if possible. Price on application.

### SPECIAL CONSTRUCTION OF CONTROLS -

We will supply special vertical length of controls to order. For Lever Controls per Figs. 297, 305 and 884 the "E" dimension, on Figs. 313, 529 and 885 the "F" and "G" dimensions below the base must be given.



LEVER CONTROL

WHEEL CONTROL

All Searchlights on Pages 66 and 67 are equipped with Halo Deflectors.

Maximum thickness of top or deck for standard searchlights. Fig. 297, 4-1/4 inches. Fig. 529, 5-1/2 inches. Figs. 884 and 885, 4 inches.

On painted searchlights, the controls below the base have brushed brass finish. Not painted.

All 12 and 14 inch searchlights have dual ventilation, very necessary to dissipate the high heat of 500 or 1000 watt bulbs.

## PEBKINS MABINE LAMP & HARDWARE CORP.

## PERKO STAINLESS STEEL ALCOHOL STOVE — Fig. 364 2 BURNER — PRESSURE TYPE — SATIN FINISH

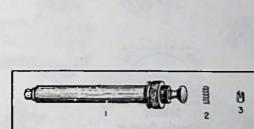
18-8 Stainless Steel Body and Tray. Cast Bronze Slotted Burners. Brass, Chromium Plated Guard Rail. Tray is removable for cleaning. Air pressure gauge shows best working pressure.

Pressure pump is brass and has back pressure valve. Fuel tank is hidden behind front apron and holds 1-1/8 gallons. Its top is lined with sheet asbestos for heat insulation. Front section of guard rail is removable.

Perko Burners are by reputation the most dependable and fastest heating of all alcohol burners in the marine field. Using a good grade of "burning alcohol," both burners will operate for 14 hours on one gallon of fuel and one pound of pressure.

Complete	Extreme Length	Extreme Width	Extreme Height	Weight
Each	Inches	Inches	Inches	Pounds
\$110.00	20-1/2	12	8-1/2	27

Above price includes a Fig. 365 funnel for filling.



5 6 7 8 8 8 9 10 10 12 13-14 15

Fig. 364

Fig. 368

## ALCOHOL STOVE PARTS — Fig. 368 For Fig. 364

No.		acı
1	Fuel Tank Air Pump Complete	4.5
2	Pump Check Valve Spring	.5
	Pump Check Valve	.7
4	Leather Plunger for Pump	.4
5		1.0
6		1,2
7		3.5
8		1.0
9	Filler Cap for Fuel Tank	1.5
ŏ		1.0
1		1.3
2		.4
3		.3
4	"O" Rings for Filler Cap No. 9	
5	Graphite Packing for Valve Stem	.1
6	Spare Fuel Tanks	_
7		2.7
	Grates only	2./

### PERKO ALCOHOL BURNER — Fig. 367 Cast Bronze

Complete		Each \$21.75
Wire Brush Filters Only	• • •	2.75
Packing Nut for Valve Stem		

#### OFFSET FUNNEL - Fig. 365

Heavy Gauge Zinc - Brass Strainer

In addition to filling stoves, this funnel is handy for many purposes on the boat or at home.





Fig. 367



Fig. 365



# PERKINS MARINE LAMP & HARDWARE CORP.





Fig. 778

Speedy Mounting Bracket




Fig. 791





Fig. 193

### IMPROVED MARINE EXHAUST BLOWERS-Fig. 778

HEAVIER DUTY MOTOR WITH 18-8 NON-MAGNETIC STAINLESS STEEL SHAFT - WHITE DELRIN IMPELLER -12 VOLTS

NO. 1 IMPROVED TO MEET YACHT SAFETY BUREAU STANDARD E-30 AND IS LISTED AND LABELED BY THAT AGENCY.

For removing dangerous gasoline fumes from the bilge and engine room, exhausting excess heat and cooking odors from the galley. Getting rid of foul air or odors from cargo holds and bilges.

An absolute necessity to the motor boat because their use decreases the hazard of fires and explosions from gasoline fumes.

Size No. 1 has Zamak Housing, White Enameled Over Zinc Chromate — Supplied complete with speedy mounting bracket.

Size No. 2 has Cast Aluminum Housing.

No.	Size Intake Inches	Size Outlet Inches	Dimensions Overall Inches	Rated C.F.M.	Size Flange Inches
1 2	3	2-1/2 3-3/4	6-1/2 x 6 x 5 7 x 8 x 7	109 226	3 × 3 4-3/4 × 4-3/8
	81-	Free	Spare Impellers		Weight

No.	Each	Spare Impellers Each	Weight Pounds
1	\$19.25	\$2.00	3-1/2
2	35,50	2.50	6-1/2

### IMPROVED EXHAUST BLOWERS FOR BILGE INSTALLATION—Fig. 791

\$21.00

12 Volts

This is our improved Fig. 778 Blower with the motor enclosed in an additional housing. The stainless steel shaft passes through a neoprene seal and the electric cable through a waterproof rubber gland.

No. 1 2	Size Intake Inches 3 4	Size Outlet Inches 2-1/2 3-3/4	Dimensions Overall Inches 7-1/2 x 6 x 5 8 x 8 x 7	Rated C.F.M. 109 226	Flange Inches 3 x 3 4-3/4 x 4-3/8
	No.	Each	Spare Impellers Each		Weight Pounds

\$2.00

2.50

BLOWER AND IGNITION SWITCH—Fig. 193
RED LEXAN PLASTIC HOUSING — VAPOR PROOF —
MULTIPLE POLE — COPPER CONTACTS — STAINLESS
STEEL SPRING.

MEETS Y.S.B. STANDARD E-37 AND IS LISTED AND LABELED BY THE YACHT SAFETY BUREAU, INC.

With these improved switches the engine cannot be started before the blower has been turned on, then before the engine can be stopped the blower must again be started thus clearing out any remaining fumes before and after engine operations.

Each	Diameter Inches
13.75	5

3-3/4

6-3/4

# PERIODS MARINE LAMP & DARDWARE GOR

### NEW VENTILATION KITS — FIG. 871

KIT No. 1 - \$10.75 Each

Consists of: 2 Chrome Fig. 870 No. 1 Vents. 2 S.S. Fig. 6400 Hose Clamps. 4-1/2 Ft. Fig. 789 2-1/2" Duct.

Weight - 4-1/2 Pounds

#### KIT No. 2 - \$12.75 Each

Consists of: 2 Chrome Fig. 870 No. 2 Vents. 2 S.S. Fig. 6400 Hose Clamps. 4-1/2 Ft. Fig. 789 3" Duct.

Weight - 5-1/2 Pounds

#### KIT No. 3 - \$14.50 Each

Consists of: 2 Chrome Fig. 870 No. 3 Vents. 2 S.S. Fig. 6400 Hose Clamps. 6 Ft. Fig. 789 3-1/2" Duct. Weight — 6 Pounds

### NEW BLOWER AND VENT KIT — FIG. 872 \$29.75 Each

. ★

Consists of: 1 Fig. 791 No. 1 — 12 Volt Blower. 1 Fig. 784 Mounting Adapter.

1 Chrome Fig. 870 Vent for 3" Duct.

4-1/2 Ft. Fig. 789 3" Duct. 2 S.S. Fig. 6400 Hose Clamps.

Weight - 8 Pounds

## NEW BLOWER AND VENT KIT — FIG. 873 WITH MOUNTING ADAPTER

\$25.00 Each

Consists of: 1 Fig. 870 Vent with 3" neck. 1 Fig. 790 Adapter.

1 Fig. 791 No. 1 - 12 Volt Blower.

Weight -- 5-1/2 Pounds

# NEW BLOWER TO VENT MOUNTING ADAPTER -- FIG. 790 Zamak Die Casting -- Painted White \$1.00 Each

For mounting a Fig. 778 or 791 No. 1 Blower as high as possible directly to vent without duct in between. For Vent with 3" neck. Complete with attaching screws.

Weight - 5-1/2 Ounces

### MOUNTING ADAPTERS FOR EXHAUST DUCT — Figs. 784 & 787

Zamak Die Casting - White Enameled

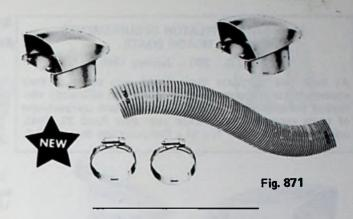
Fig. 784 for mounting blower and leading duct to outlet ventilator.


Fig. 787 for outlet end of duct or to support free end of duct in various installations. Can be fastened thru base under deck or thru side if preferred.


Each \$2.20

Dimensions Inches 3-3/4 x 3-1/2 x 1-5/8

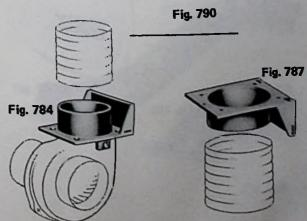
Weight Dunces 14














## PERKINS MARINE LAMP & DARDWARE CORP.

### MINIMUM VENTILATOR REQUIREMENTS FOR MOTOR BOATS

U.S.C.G. - 290 - January 1968

At least two ventilator ducts fitted with cowls or their equivalent for the purpose of properly and efficiently ventilating the bilges of every engine and fuel-tank compartment of boats constructed or decked over after April 25, 1940, using gasoline or other fuel of a flashpoint less than 110° F.





### SHELL TYPE VENTILATORS

Cast Bronze or Zamak Die Castings - Chromium Plated

#### Zamak Dimensions

Size No.	For I.D. Duct Inches	Mouth Opening Square Inches	Length Overall Inches	Width Overall Inches	Average Weight Ounces
1	2-1/2	5	5-1/8	3-7/8	22
2	3	7	5-1/8	3-7/8	25
3	3-1/2	10	6-1/4	4-3/4	27

#### **Bronze Dimensions**

1 3 5 5.1/8 3.7/8 30 Figs. 650 and 866 have base drilled and tapped for three 1/4-20 screws.

Fig.	No. 1 Each	No. 2 Each	No. 3 Each
650	\$8.75		
866	2.20	\$2.40	\$3.00

Figs. 651 and 867 have three studs  $12-24 \times 1-1/2$  inches long. Nuts and washers included.

Fig.	No. 1 Each	No. 2 Each	No. 3 Each
651	\$9.50		
867	2.80	\$3.00	\$3.60

Figs. 652 and 868 have base drilled and tapped for three 1/4-20 screws. With neck for exhaust duct.

Fig.	No. 1	No. 2	No. 3
	Each	Each	Each
652	\$10.50	¢2.65	¢4.75

Figs. 653 and 869 have three studs 12 - 24 x 1-1/2 inches long. With neck for exhaust duct. Nuts and washers included.

Fig.	Each	Each	Each
653	\$11.75		
869	4.00	\$4.35	\$5.35

Figs. 654 and 870 have flange on front and hole in rear for No. 10 wood screw mounting. With neck for exhaust duct.

Fig.	No. 1 Each	No. 2 Each	No. 3 Each
654 870	\$10.60	04.00	6E 00
870	3.65	\$4.00	\$5.00

### IMPROVED FLEXIBLE EXHAUST DUCT - Fig. 789

Vinyl — with high tensile spring wire coil non-flammable — resists many corrosive chemicals — long life under exposure to sunlight — color is blue.

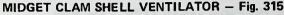
Stock Length Feet	Inside Diameter Inches	Inside Diameter Inches	Inside Diameter Inches	Inside Diameter Inches	Lengths Per Carton
	2-1/2	3	3-1/2	4	
4-1/2 Ft. Ea. 6 Ft. Ea.	\$3.00	\$3.50	\$4.75		20 20
9 Ft. Ea. 12 Ft. Ea.	5.80	6.80			10
12 Ft. Ea. 25 Ft. Ea.	15.00	18.00	9,25 19.50	\$22.00	10 2

### SHIPPED ONLY IN FULL CARTONS

Special lengths available in quantity, price and delivery on application.



## PERKINS MARINE LAMP & DARDWARE CORP.



18-8 Stainless Steel - Polished - Heavy Gauge

Here's a streamlined, midget ventilator with many uses including shielding gas tank vents.

No.	Each	Base Dimensions Inches	Height Opening Inches	Thickness Inches	Weight Ounce:
1	\$ .55	1-5/8×1-1/2	7/16	.045	1/2
2	.65	2 x2	9/16	.062	1-1/4

Standard Package, 20 Pieces



**Brass** - Chromium Plated

Beautifully styled to enhance the appearance of any boat. Bored and countersunk for No. 6 screw.

	Width	Height Opening	Base Dimensions	Weight
Each	Inches	Inches	Inches	Ounces
\$3.10	2-1/2	1-5/8	4 x 3-3/4	5

Standard Package, 5 Pieces

### CLAM SHELL VENTILATORS - Fig. 323

Cast Bronze

No.	Chromium Plated Each	Width Opening Inches	Height Opening Inches	Size Base Inches	For Screw No.	Weight Ounces
4	\$4.75	2-5/8	1-1/2	3-1/2×3-1/4	7	10
5	6.90	3-1/2	2	3-7/8×3-1/2	7	13

Standard Package, 5 Pieces

### STREAMLINE VENTILATORS - Fig. 324 Cast Bronze

No.	Chromium Plated Each	Width Opening Inches	Height Opening Inches	Size Base Inches	For Screw No.	Weight Ounces
2	\$4.20	1-3/4	1	2-5/8x3-3/8	7	6
3	6.15	2-7/8	1-5/8	3-5/8×4-3/4	7	12

Standard Package, 5 Pieces

### DECK VENTILATOR - Fig. 931

Cast Bronze - Chromium Plated

A very handsome and practical fitting.

Each	Extreme Length Inches	Extreme Width Inches	Opening Inches	Weight Pounds
\$15.00	8-3/4	5-1/2	5-1/4 x 1	2-1/2

Standard Package, 2 Pieces.

### FIBRE GLASS VENTILATORS — Fig. 338 Lustrous White Outside Finish

No.	Each	Length Overall Inches	Width Overall Inches	Weight Ounces
1	\$5.75	6-3/4	5-1/2	3-1/2
2	7.55	7-1/2	7-1/8	4-1/2

Standard Package, 5 Pieces.

#### CRUISER VENTILATOR-Fig. 908

**Cast Bronze** 

An extremely neat ventilator for cruiser decks and cabin roofs.

An integral water guard inside mouth prevents spray or rain from entering ventilator. A bronze screen permanently installed to keep insects out of cabin.

Brushed Bronze Each	Polished Bronze Each	Chromium Plated Each	Size Base Inches	Height Overall Inches	For Screw No.	Weight Pounds
\$19.50	\$26.00	\$28.00	6-3/8x5-3/4	3-1/4	8	4



Fig. 315



Fig. 339



Fig. 323





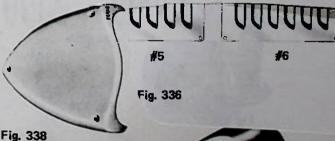




Fig. 908

# PERKINS MARINE LAMP & DARDWARE GORP



Fig. 1069




Fig. 1062



Fig. 550



Fig. 1271





Fig. 1238



### JUNIOR TRANSOM VENTILATOR - Fig. 1069

Cast Bronze

Plain Chromium
Bronze Plated
Each Each
\$2.50 \$4.60

Flange Inches 6-1/2x2-1/8

Size

\*

For Screw No.

Weight Pounds 1/2

Standard Package, 5 Pieces

### SENIOR TRANSOM VENTILATOR — Fig. 1062

Cast Bronze

Plain Chromium Plated Each Each \$4.50 \$7.50

Dimensions Inches 10 x 4 For Screw No.

> Weight Ounces

> > 3

Weight Pounds

Standard Package, 5 Pieces

## TRANSOM OR LOCKER VENTILATOR — Fig. 550 18-8 Stainless Steel — Polished

Dimensions Screw No.
7 x 2-1/2 8

Standard Package, 10 Pieces

Each \$1.60

# TRANSOM OR LOCKER VENTILATOR — Fig. 1271 Zamak Die Casting — Chromium Plated — With Grill Type Screen

Each Dimensions Screw Weight Inches No. Ounces \$1.45 6 x 2 8 3

Standard Package, 10 Pieces

# TRANSOM OR LOCKER VENTILATOR — Fig. 1238 Zamak Die Casting — Chromium Plated — With Grill Type Screen

Each Dimensions Screw No. Ounces \$1.30 8-3/8 x 2-1/4 8 3

Standard Package, 10 Pieces

### NEW LOCKER VENTILATORS — Fig. 330

18-8 Stainless Steel - Polished

No. Each Diameter For Weight Ounces

1 \$.60 2-1/2 6 1
2 .80 3-1/4 6 2

Standard Package, 10 Pieces

LOCKER VENTILATORS — Fig. 783

Cast Bronze — Chromium Plated

Each Diam. of Opening Inches \$9.85 1-5/8

Plate Inches 2-1/2 x 2-1/2

Weight Pounds 1/2



## PERKINS MARINE LAMP & HARDWARE CORP.

COMBINATION TRANSOM VENT AND 135° STERN LIGHT — Figs. 980 & 984

18-8 Alloy No. 304 Stainless Steel - Polished

Fig.	No.	Complete Each	Length Inches	Width Inches	Length Louvers Inches	Weight Ounces
980	1	\$7.40	8	3	2	6
980	2	8.00	10	3-1/2	3	7-1/2
984	1	8.75	13-1/4	3	2	8-1/2
984	2	9.60	17	3-1/2	3	10

Makes a very neat dual purpose installation. For details on light see Fig. 945 Stainless Steel International Light.





Fig. 984

## STAINLESS STEEL LOUVER VENTILATORS 18-8 Alloy No. 304 — Polished

Fig. 334

No.	Each	Size Inches	Length Louvers Inches	Weight Ounces
2	\$1.50	3 x 2-1/2	2	1
2-A	1.65	4 x 2-1/2	3	1-1/2
4	2.00	5-1/2 x 2-1/2	2	2
4-A	2.20	7-1/2 × 2-1/2	3	2-1/2
6	2.60	8 × 2-1/2	2	3
6-A	2.85	11 × 2-1/2	3	4

Standard Package, 10 Pieces per size

Fig. 335

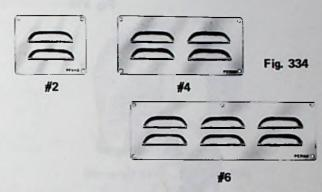
No.	Each	Size Inches	Length Louvers Inches	Weight Ounces
3	\$1.75	3 x 3	2	1-1/2
3-A	1.90	4 × 3-1/2	3	2
6	2.40	5-1/2 x 3	2	2-1/2
6-A	2.65	7-1/2 x 3-1/2	3	3-1/4
9	3,20	8 x3	. 2	3-1/2
9-A	3.40	11 x 3-1/2	3	4


Standard Package, 10 Pieces Per size

Fig. 336

Each	Size Inches	Length Louvers Inches	Weight Ounces
\$2.00	3-3/4 x 3	2	1-3/4
	4-3/8 x 4	3	2
2.40	4-1/2 x 3	2	2
2.65	5-3/8 x 4	3	2-1/4
2.80	5-1/4 x 3	2	2-1/2
3.00	6-3/8 x 4	3	3
	\$2.00 2.20 2.40 2.65 2.80	\$2.00 3-3/4 x 3 2.20 4-3/8 x 4 2.40 4-1/2 x 3 2.65 5-3/8 x 4 2.80 5-1/4 x 3	Size Louvers Inches \$2.00 3-3/4 x 3 2 2.20 4-3/8 x 4 3 2.40 4-1/2 x 3 2 2.65 5-3/8 x 4 3 2.80 5-1/4 x 3 2

Standard Package, 10 Pieces Per size





[9




Fig. 336

### ANGLE TYPE - Fig. 342

Supplied In Pairs, Port and Starboard

No.	Per Pair	Size Inches	Length Louvers Inches	Weight Pair Ounces
3	\$3.55	4-3/4 x 2-1/2	2	1-3/4
3-A	3.85	6 x3	3	2-1/4
6	5.75	7-3/4 x 2-1/2	2	2-3/4
6-A	6.20	9-3/4 x 3	3	3-1/4

000



Fig. 342

Standard Package, 5 Pairs Per Size





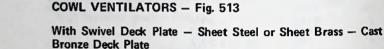
Fig. 510

### **COWL VENTILATORS - Fig. 510**

Round Mouth — With Threaded Deck Plate — Sheet Steel or Sheet Brass — Cast Bronze Deck Plate

Steel ventilators are hot galvanized after fabrication.

Deck Plate Size Inches	Galv. Each	Polished Brass Each	Chromium Plated Each	Diam. Mouth Inches	Height Overall Inches	Weight Pounds
2	\$21.00	\$33.00	\$36.00	4	5-1/2	1-1/8
2-1/2	22.50	36.00	39.50	5	6-1/2	1-3/4
3	26.50	44.50	48.00	6	8	2-1/2
4	35.00	56.00	61.00	8	11	4
5	45.00	72,00	77.50	10	13	6
6	67.00	115.00	122.00	12	16	9
8	92.50	190.00	232.00	16	21	15-1/2



Deck
Plate Polished Chromium Diam. Height
Size Galv. Brass Plated Mouth Overall Weight
Inches Each Each Inches Pounds

Plate Size Inches	Galv. Each	Polished Brass Each	Chromium Plated Each	Diam. Mouth Inches	Height Overall Inches	Weight Pounds
3	\$23.50	\$47.50	\$ 54.00	6	8	2
4	31.50	57.50	65.00	8	12	3-3/4
5	39.50	69.50	77.50	10	13-1/2	4-3/4
6	57.00	104.00	115.00	12	17-1/2	7-1/2
8	75.00	180.00	225.00	16	20-1/2	11-1/2

When ordering Fig. 510 & 513 without deck plate, specify with or without ring on neck.

Figs. 510 and 513 sizes are standard; special sizes and heights made to order.



Fig. 513



Fig. 570 Screw Type



Fig. 571 Swivel Type

OVAL MOUTH COWL VENTILATORS - Figs. 570 & 571

**Cast Bronze** 

Deck Plate Size Height Above Deck
Size Mouth Fig. 570 Fig. 571 Weight Inches Inches 1 Inches 9-1/8 6



## PERKINS MARINE LAMP & HARDWARE CORP.

## STREAMLINE SPACE SAVER VENTILATOR — Fig. 771 Cast Bronze — Chromium Plated

Bosses for fastening are inside ventilator out of sight but angled toward mouth for insertion of wood screws. Drilled for No. 8 F.H. wood screw.

Supplied in pairs for starboard and port sides. When ordering a half pair mention side required.

Per Pair	Length	Height	Dimensions	Weight
	Overall	Overall	Mouth	Per Pair
	Inches	Inches	Inches	Pounds
\$19.75	9-3/4	4-1/2	4 x 1-3/4	2-3/4



Starboard Side Fig. 771

### SPACE SAVER VENTILATORS - Fig. 782

Cast Bronze - Chromium Plated

No.	Per Pair	Inside Diameter of Base Inches	Inside of Mouth Inches	Height Overall Inches	For Screw No.	Weight Per Pair Pounds
1	\$25.00	2-1/2	2-3/8x5	6-3/4	8	3-3/4
2	43.00	3-1/2	3-1/8x7-1/2	9	8	6

When ordering a half pair, please mention whether for port or starboard side.



Starboard Side

Port Side

Fig. 782

### TURBINE VENTILATORS - Fig. 744

For Marine Use — Improved Bearing Running in Oil — Steel or Copper

Inside Diam. Inches	Steel Each	Copper Each	Height Overall Inches	Diam. Overall Inches	Capacity C.F.M.	Weight Pounds
4	\$14.00	\$26.00	10	7	140	2-3/4
5	14.25	26.50	12	8-1/2	152	3-1/2
6	14.75	27.00	13	9-1/2	196	4-1/2
7	17,50		15	11	243	6
8	18.75		16	12-1/2	285	7
10	22.50		18-1/2	15	445	10
12	25.50		20	17-1/2	650	12

With reinforcing band around bottom of neck supplied to order, price on application.

Steel vents are painted aluminum.



## TURBINE VENTILATOR WITH MOUNTING FLANGE — Fig. 748

For removing gasoline fumes from engine room and bilge, cooking odors from the galley, ventilation of the cabins, etc.

The moving breeze whirls the head and the resulting vacuum causes a powerful upward lift to the air below.

Absolutely quiet in operation, durable and rainproof.

Inside Diameter Inches 4 5 6	Steel Each \$18.00 19.50 21.75 27.50	Copper Each \$29.25 31.50 34.00	Base Diameter Inches 6 7 8 10	Height Overall Inches 10-1/4 12-1/4 13-1/4 16-1/2	Weight Pounds 3-1/2 4-1/2 6
---	---	---	---	---	---



Fig. 748

## PERKINS MARINE LAMP & DARDWARE GORP,



Fig. 414 — Brass Fig. 414-A — Aluminum

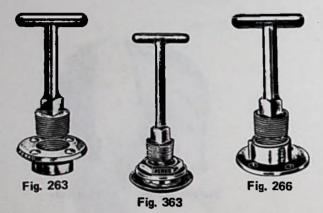




Fig. 714 No. 1



Fig. 714 No. 2



Fig. 737 No. 1



Fig. 737 No. 2



Fig. 124



Fig. 729

#### **IMPROVED**

TRANSOM DRAIN PLUGS — Fig. 414
Brass or Aluminum — Expanding Plug with Safety Chain

Complete		Plug Only		Tube Only		
No. 1	Brass Each \$1.90 2.10	Aluminum Each \$1.75 1.95	Brass Each \$1.50	Aluminum Each \$1.40	Brass Each \$.55	Aluminum Each \$.50

### Standard Package, 10 Pieces

No.	Diam. Tube Inches	Length Overall Inches	Length Tube Inches	Weight Ounces
1 2	1	2-1/2 3-1/4	2-3/4	4-1/2 5

## GARBOARD DRAIN PLUGS - Figs. 263, 363 & 266 Cast Bronze

#### Figs. 263 and 266

Each \$4.10	Pipe Size Inches 3/4	Diam. Flange Inches 2-5/8	Depth Inches 5/8	Weight Ounces 11
44.10	3/4	2-0/0	2/0	

Fig. 363

For plywood, fibreglass or metal hulls.

No.	Each	Pipe Size Inches	Diam. Flange Inches	Length Threaded Neck Inches	Max. Hull Thickness Inches	Weight Ounces
1	\$6.00	3/4	2-3/8	9/16	3/16	13-1/2
2	7.50	3/4	2-3/8	1	1/2	14
3	7.50	3/4	2-3/8	1-1/4	3/4	14-1/2

#### Standard Package, 5 Pieces

#### **GARBOARD DRAIN PLUGS --**

Figs. 714 & 737

#### **Pressure Cast Silicon Bronze**

Figs. 737 No. 1 and 737 No. 2 have extra brass flange and 3 F.H. machine screws, maximum space between flanges is 7/16 inches.

Fig.	No.	Each	Size	Flange Inches	Depth Inches	Weight Ounces
714	1	\$2,10	1/2	2	5/8	3
714	2	2.40	1/2	2	5/8	4
737	1	3.15	1/2	2	5/8	6
737	2	3.50	1/2	2	5/8	7
Stand	lard Pac	kage 5 Pi	ieces			

### GARBOARD DRAIN PLUGS - Fig. 124

### Cast Bronze

A few of these drain plugs installed in garboard allows quick drainage of boat when hauled out. Threads are tapered pipe sizes and plugs are watertight.

Each	Pipe Size Inches	Diam. Flange Inches	Depth Inches	Weight Ounces
\$6.60	1	3-1/8	1	10

Furnished complete with galvanized wrench. Standard Package, 5 Pieces

### NEW FLUSH DRAIN PLUG - Fig. 729

### Pressure Cast Silicon Bronze

Has wide slot for screw driver or large coin.

Plain Bronze Each	Chromium Plated Each	Pipe Size Inches	Diameter Flange Inches	For Screw No.	Weight Ounces
\$3.15	\$3.80	1/2	2	8	3-1/2

Standard Package, 5 Pieces




## PERKINS MARINE LAMP & HARDWARE GORP.

### SMALL BOAT DRAINER - Fig. 386

### Threaded Type - Cast Bronze

Starts draining at speed of 5 miles per hour. Install in after end of boat and be sure that mouth is toward the stern. Made for hulls 3/8 inch or thicker but may be used with thinner hulls by cutting away necessary portion of neck. Depth of mouth below hull is 3/4 inch.

Each	Height Inside Boat Inches	Width Overall Inches	Weight Pounds
\$6.50	2-3/4	2-1/2	1-1/4





### LIFE BOAT DRAINER - Fig. 213

### **Cast Bronze**

Sponge rubber ball check valve closes automatically when boat is launched, opens for drainage when boat is hauled out

Cover threaded 1-13/16 inches, No. 14.

Complete Each	Caps Only With Chain Each	Balls Only Per Dozen	Diam. Opening Inches	Diam. Flange Inches	Diam. Ball Inches
\$7.50	\$1.95	\$2.00	1-1/4	3-5/8	1-1/2



Fig. 213

### BRONZE NAVY PUMP STRAINERS -

### Figs. 704, 705, 721 & 722

Fig.	Each	Pipe Thread Inches	For Hose Inches	Length Inches	Width Inches	Weight Pounds
704	\$6.70		1-1/4	7	2-3/4	2
705	6.00		1-1/4	4-3/4	2-3/4	1-1/2
721	6.00	1-1/4		5	2-3/4	1-1/2
722	6.00	1-1/4		4-3/4	2-3/4	1-3/8

Standard Package, 5 Pieces.



Fig. 704



Fig. 721




Fig. 705



Fig. 722

### JUNIOR STRAINER - Fig. 709

#### Cast Bronze - For 5/8 Inch Rubber Hose

Excellent for use with bilge pumps having 5/8 inch hose for intake such as our Fig. 202, etc.

Each	Length Overall inches	Width Inches	Weight Ounces
\$2.70	4	1-3/4	6

Standard Package, 5 Pieces.



Fig. 709

## RUBBER HOSE AND STRAINER — Figs. 208 & 209 For Figs. 200, 202 and 723 Brass Bilge Pumps

Heavy moulded rubber hose, durable and lasting. 1/2 inch inside diameter. Standard hose length is 5 feet. Other lengths of hose can be furnished. Price on application.

Fig. 208 - Standard 5 ft. length	\$1.45
Fig. 209 — Cast Bronze Strainer	\$1.10

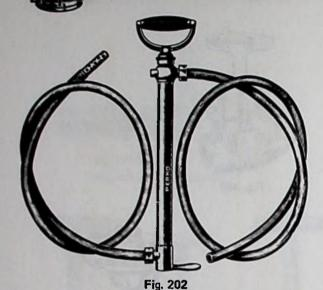


Fig. 208



Fig. 209

# PERKINS MARINE LAMP & DARDWARE CORP



### BRASS BILGE PUMPS - Fig. 202

**Double Action** 

Cast bronze foot rest and two 5 foot lengths of hose for suction and discharge.

No.	With Hose Each	Height Inches	Diameter Inches	Capacity Per Min. Gallons	Weight Pounds
5	\$23.75	18-5/8	1-1/8	5	3
6	27.50	21	1-1/2	10	4

Without hose, deduct \$1,00 for each hose




**Double Action** 

Heavy brass seamless tubing, cast bronze fittings, treated leather packing, hollow brass ball checks. "D" shaped handle. Moulded rubber hose 5 feet long furnished with each pump.

No.	With Hose Each	Height Inches	Diam. Inches	Capacity Per Min. Gallons	Weight Pounds
1 2	\$17.75	17-5/8	1-1/8	5	2-1/4
	23.00	20	1-1/2	10	3-1/4

Without hose, deduct \$1.00 each




Single Action

Complete with 5 feet of rubber hose.

Has moulded neoprene rubber plunger producing excellent capacity. Capacity 2-1/2 gallons per minute.

With Hose Each	Without Hose Each	Diameter Inches	Extreme Length Inches	Weight Pounds
\$16.50	\$15.50	1-1/8	17-5/8	2



### CRANK CASE PUMP - Fig. 146

Double Action - Brass

For draining the crank case through filler opening, with outlet spout for attaching rubber hose. Intake is bronze flexible metal hose.

Capacity - 30 strokes per gallon.

Complete Each \$20.00	Intake Hose Each \$4.20	Length Overall Inches 17-1/2	Length Intake Hose Inches 12-1/2	Diam. Pump Inches 1-1/8	Weight Pounds 2-1/2
			Inches	Inches	

Fig. 723

#### SPARE PARTS FOR ABOVE PUMPS

Flange Washer Fig. 203 Cup Washer Fig. 204	No. 1 No. 2 No. 1 No. 2	Outside Diam. Inches 1-1/16 1-7/16 1-1/16 1-3/8	Each \$ .40 .45 \$ .40	Split Washer Fig. 205 Hollow Ball Fig. 206	No. 1 No. 2 No. 1 No. 2	Outside Diam. Inches 13/16 1-13/16 1/2 7/8	Each \$ .11 .17 \$ .35 .40
---	----------------------------------	---	---------------------------------	---	----------------------------------	--	--

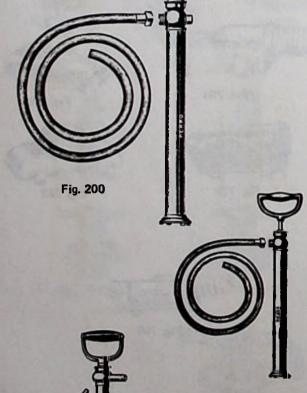


Fig. 146



## erking marine lamp & hardware corp.

CHAMPION NAVY BILGE PUMP - Fig. 1016

Brass Cylinger - Cast Bronze Parts - For Pipe - With Weighted Leather Valve

#### **CAPACITY - 16 STROKES - 5 GALLONS**

Each	Extreme Length Inches	Diameter Cylinder Inches	Inlet Pipe Thread Inches	Outlet Pipe Thread Inches	Diameter Plunger Rod Inches
\$45.50	24	2-3/4	1-1/4	1-1/2	1/2

Fig. 147 — Weighted leather valve only, each ........\$1.65 Fig. 151 — Flax packed plunger only, each .........3.25

JUNIOR NAVY BILGE PUMP - Fig. 1018

Brass Cylinder - Cast Bronze Parts - For Pipe - With Weighted Leather Valve

### **CAPACITY - 16 STROKES - 3 GALLONS**

This is the Fig. 1016 "Champion" Pump reduced in length for installation in limited space.

Each	Extreme Length Inches	Diameter Cylinder Inches	Inlet Pipe Thread Inches	Outlet Pipe Thread Inches	Weight Pound:
\$40.00	16-1/4	2-3/4	1-1/4	1-1/2	5-1/2

### SUPER NAVY BILGE PUMP - Fig. 701 For Hose - With Weighted Leather Valve

Each	Extreme Length Inches	Inlet Hose Inches	Outlet Hose Inches	Weight Pounds
\$45.50	27	1-1/4	1-1/2	9-1/2

### MIDGET NAVY BILGE PUMP - Fig. 702 For Hose - With Weighted Leather Valve

Our Fig. 701 pump reduced in length for boats requiring a large capacity pump to be installed where space is limited.

Each <b>\$40.00</b>	Extreme Length Inches 18-1/4	Dlameter Cylinder Inches 2-3/4	Inlet Hose Inches 1-1/4	Outlet Hose Inches 1-1/2	Weight Pound: 7-5/8
		Lower			

COMPLETE PLUNGER ASSEMBLY ONLY - Fig. 108

No. 1 for Figs. 702 & 1018	\$10.00 Each
No. 2 for Figs. 701 & 1016	12,00 Each



Fig. 1016



Fig. 151 Flax Packed Plunger

Fig. 147 Weighted Leather Valve



Fig. 1018



Fig. 702





## PERKINS MARINE LAMP & HARDWARE GORP:







Fig. 662

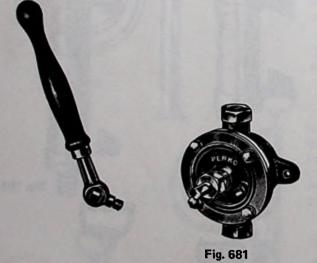




Fig. 682 — Upper Shaft Fig. 684 — Lower Shaft

#### **ELECTRIC PUMPS**

All Brass Except Motor — Non-Automatic Nylon Impeller — Nylon Bearings — 12 Volt — Motor has 18 - 8 Stainless Steel Shaft

Fig. 780 — For bilge or sump, outlet for 5/8 inch hose. Fig. 781 — For water system or bait tank. Inlet in bottom for 1/2 inch pipe. Outlet for 5/8 inch hose. Has side mounting bracket.

Complete	Motor	Height	Weight
Each	Only	Inches	Pounds
\$24.75	\$10.50	8-1/2	2-5/8

AUTOMATIC SWITCH FOR BILGE PUMPS — Fig. 662
Pressure Operated Diaphragm Type — For Non-Automatic
Bilge Pumps — Cast Bronze — With Synthetic Rubber
Diaphragm — Heavy Duty Mechanical Switch — For All
Voltages From 6 to 110

This switch will start the pump operating when the water reaches the top of the switch or 2-1/4 inches. It will turn off again when the water reaches a depth of 1 inch but by connecting 1/4 inch tubing to the 1/8 inch pipe tapped end of switch and into the discharge line of the pump. The pressure in the pump discharge line will continue to operate the switch until the pump sucks air.

Complete Each \$19.00	Spare Switch Each \$3.50	Spare Diaphragm Each \$1.00	Height Inches 2-1/4	Diam. Base Inches 4-1/4	Weight Pounds 2
-----------------------------	-----------------------------------	--------------------------------------	---------------------------	-------------------------------	-----------------------

### PERKO WING PUMPS - Fig. 681

All Bronze — Double Action — Oscillating — Great Capacity — Lift and Head over 35 Ft. Effortless Operation — Hardwood Handle

Constructed entirely of cast bronze, principally for use as a marine bilge pump, but is used in large quantities in the industrial field for pumping oil and gasoline, hot liquids, juices, etc. The interior consists of a cast bronze wing which oscillates on a bronze shaft connected to handle. The wing has lubricated square flax packing set in grooves which runs on interior of drum and as no metal parts rub together this pump will last for years without noticeable wear. Packing is very easily replaced. Intake valves have been greatly improved and priming is unnecessary even after several weeks of disuse.

No.	Each	Size Pipe Connec- tion Inches	Overall Diam. of Body Inches	Capacity Per Minute Gallons	Weight Pounds
0	\$72.00	1/2	5-1/8	5	11-1/2
-	82.00	3/4	5-3/4	7	14
2	93.00	1	6-5/8	9-3/4	19-1/2

Spare handles complete \$8.25 each. Wood only \$2.20 each.

ALL BRONZE SPUR GEAR PUMPS—Figs. 682 & 684
Reversible — For Upper or Lower Shaft — Brass Grease Cups
— 5/8 inch Drive Shaft — Body is drop forged bronze —
non-porous

No.	Complete Each \$29.50	Pipe Size Inches	Weight Pounds 5-1/2	Spare Gears Each	Spare Drive Shaft Each	Spare Idle Shaft Each
4	32.50	3/8 1/2	5-1/2 6	\$4.50 5.50	1.75	1.25

Note — When operating by belt and pulley, use intermediate bearing on shaft.



## PERKINS MARINE LAMP & WARDWARE CORP.



Bronze - Chromium Plated

FIG. 467 WITH METAL HANDLE

FIG. 473 WITH MAHOGANY HANDLE

Both Feature Inlet Valve Designed to Hold Prime and Leakproof Neoprene U-Cup Seals

Fig.	Diam. Barrel Inches	Length Barrel Inches	Length Neck Inches	Threaded For Pipe Inches	Weight Pounds
467	1-1/2	6-1/2	2-1/2	1/2	3-1/2
473	1-1/2	6	2-1/2	1/2	3-1/2

Fig.	Chromium Plated Each	Chromium Plated Handle Only Each	Mahogany Grip Only Each
467	\$35.00	\$5.25	
473	37.75	6.50	\$1.15

Repair Kit, each \$3,30



Fig. 467 Metal Handle



Fig. 473 Mahogany Handle

FIG. 144 & FIG. 1040

Flared Flange — Neoprene Plunger and Valve Designed to Hold Prime

Length of stroke - 5-1/4 inches. Inlet thread - 3/4 inch pipe.

Fig.	Diam. Barrel Inches	Length Overall Inches	Projection Spout Inches	Height Spout Inches	Weight Pounds
144	1-1/2	13-1/2	3	0	3
1040	1-1/2	14-1/2	4-1/2	3	3-1/2
	Fig.	P	romium lated Each	Repair Kits Each	
	144	\$:	27.50	\$3.00	
	1040		30.00	3.00	



Fig. 144



Fig. 1040

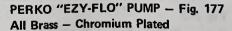
### BRASS ANGLE TYPE PUMP - Fig. 677

Double Action - Swivel Spout

When installed with handle toward the user, this pump is extremely simple to operate. Spout swivels to any desired position. Bottom Valve holds prime. Capacity: 10 strokes per quart.

Chromium Plated Each	Inlet Pipe Size Inches	Spout Projection Inches	Flange To Spout Inches	Weight Pounds
\$26.50	3/8	4	3-1/2	2

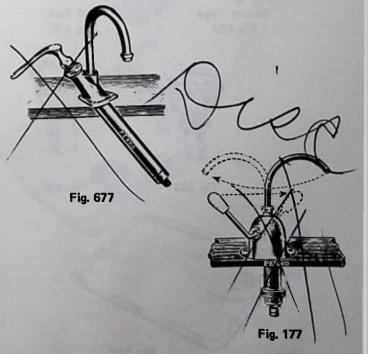
Repair Kit, each \$2.50.



Finger tip control, easy operation and self priming, "Ezy-Flo" functions with simple short rocking strokes. Spout swivels in any direction. Inlet fits 5/8 inch rubber hose or 3/8 inch pipe. Capacity 20 strokes per quart.

2-1/4

Each	Extreme Height Above Drain Board Inches	Dimensions Mounting Base Inches
\$30.00	8	4 x 1-7/8



Repair Kit, each \$4.50

# PERKINS MARINE LAMP & HARDWARE GORP,

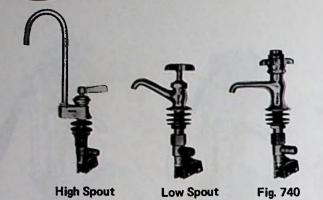


Fig. 728

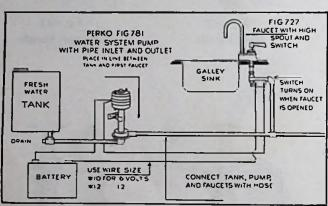
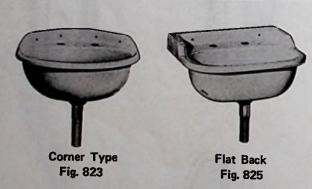


Fig. 727







### PERKO ELECTRIC WATER FAUCETS

All Cast Bronze — With Adjustable Spout — All Voltages 6 to 120 — Turn the Handle and the Wate-Starts to Flow — No Hand Pumping or Priming Necessary

HAND CLOSING TYPES - Figs. 727 & 728

Fig.	Chromium Plated Each	Height Above Drain Board Inches	Length Below Drain Board Inches	Weigh1
727	\$27.00	8-1/4	5-1/2	2-1/2
728	22.75	3-1/4	5-1/2	2

### SPRING ACTION - SELF CLOSING TYPE - Fig. 740

Chromium Plated Each	Meight Above Drain Board Inches	Spout Projection Inches	Weight Pound
\$30.00	3-5/8	2-5/8	2-1/2

Connect one or several of the faucets to our Figure 781 electric pump. (See sketch for suggested installation.) Water is then supplied to your sink or lavatory as easily as in your home. All connections are for 5/8 inch hose.

## FIBRE GLASS LAVATORIES — Figs. 823 & 825 Chip Proof — Heat Resistant — Resilient — Glazed White

These sturdy basins have all the appearance of fine vitreous china and will perform all the functions of same while providing light weight and lower cost. Will accommodate regular faucets or our various lavatory pumps.

Supplied complete with 1-1/4 inch tail piece for outlet.

Fig.	Complete	Size	Basin	Back	Depth	Weight
	Each	Inches	Inches	Inches	Inches	Pounds
823 825	\$24.50 21.00	13-1/2×13-1/2 15-1/4×12-3/4		1-1/2 1-3/8	5 5	2-1/4

\*-

Spare Tail piece and stopper only - \$3.00 each

### DRAIN FITTINGS - Figs. 357 & 586

Brass - Chromium Plated - With Tail Piece for Hose

Fig.	Each	Opening In Sink Inches	Diameter Tail Piece Inches	Weight Ounces
357	\$5.50	3-1/2	1-1/2	20
586	3.25	2	1-1/2	10

Fig. 357 is for sinks Figs. 356, 382, 392. Fig. 586 is for sinks Figs. 240 and 391.

### SINK FRAMES - Fig. 347

For Flush Installation - Self Sealing - Stainless Steel - Easily Installed - No Special Tools Required

Complete with mounting lugs, bolts and corner brackets.

No.	Each	For Sink Outside Dimension Inches		
1 2	\$6.85	12 × 16		
3	6.85 6.85	13-1/2 x 18-3/4 13-5/8 x 21-5/8		



## PERKINS MARINE LAMP & HARDWARE CORP.



RECTANGULAR STAINLESS STEEL SINKS - Fig. 356

Deep Drawn, Seamless Construction — 19 Gauge 18-8 — Natural Finish

Corrosion resistant and immune to rust.
No crevices for dirt or bacteria to collect.
No painted or coated surface to crack or wear off.
Bottom is heavily undercoated for sound deadening.
Packed in individual cartons.

No.	Each	Size Inside Inches	Size Outside Inches	Depth Inside Inches	Weight Pounds
1	\$27.50	10 x 14	12 x 16	7	6
2	38.00	11-1/2 x 16-3/4	13-1/2 x 18-3/4	6	6-1/2
3	51.00	11-5/8 x 19-5/8	13-5/8 x 21-5/8	7	7-1/2

Finishing frame for above, see Fig. 347. Drain fittings not included, see Fig. 357.



ROUND STAINLESS STEEL SINKS - Fig. 391

Deep Drawn, Seamless Construction — 20 Gauge 18-8 — Polished Finish — Self Rimming Bottom heavily undercoated for sound deadening. Packed in individual carton.

No.	Each	Diameter Inside Inches	Diameter Outside Inches	Depth Inside Inches	Weight Pound:
					Poulid
6	\$18.00	11-3/4	13-3/4	5	2

Finishing frame not required.

Drain fitting not included, see Fig. 586.



Fig. 391

STAINLESS STEEL SINKS - Fig. 392

Deep Drawn, Seamless Construction — 20 Gauge 18-8 — Natural Finish — Self Rimming Bottom heavily undercoated for sound deadening. Packed in individual carton.

No.	Each	Size Inside Inches	Size Outside Inches	Depth Inside Inches	Weight Pounds
1	\$33.00	10 x 14	13 x 17	7-1/2	7
2	42.00	14 x 15	17 x 19	7	6-1/2

Finishing frames not required.

Drain fitting not included, see Fig. 357.



Fig. 392

## FIBRE GLASS GALLEY SINK - Fig. 382 Glazed White - Self Rimming

Each	Inside Dimensions Inches	Outside Dimensions Inches	Inside Depth Inches	Weigh Pound
\$17.75	11-1/2x16-3/4	13-1/2×18-3/4	6	2-1/4

Drain fitting not included, see Fig. 357. Finishing frame not required




Fig. 382

## ROUND FIBRE GLASS SINK — Fig. 240 Glazed White — Self Rimming

Inside Diamete Each Inches 11.75 10-3/4	Outside Diameter Inches 13	Inside Depth Inches 5	Weigh Ounce
--	-------------------------------------	--------------------------------	----------------

Drain fitting not included, see Fig. 586. Finishing frame not required.



# ERKINS MARING LAMP & HARDWARE CORP









### BRONZE ROUND WAY SEA COCKS - Figs. 834 & 835 With Drain Plugs and Removable Handle

No.	Size Inches	Fig. 834 Each	Fig. 835 Each	With Fig. 86 Strainer Add Each	Size Strainer Inches	Hull Connection Deduct Each
1	3/4	\$20.70	\$20.35	\$1.50	3-1/2	\$2.50
2	1	30.40	28.70	1.50	3-1/2	3.50
3	1-1/4	38.30	36.55	2.00	4	5.20
4	1-1/2	44.70	44.35	3.40	5	6.40
5	2	80,55	78.20	3.60	6	9.40





### ECONOMY ROUND WAY SEA COCKS-Fig. 821 Cast Bronze - Drain Plug

No	Pipe Size . Inches	Each	Without Hull Connection Deduct, Ea.	Without Hose Connection Deduct, Ea.	With Fig. 86 Strainer Add, Ea.	Complete Weight Pounds
0	1/2	\$10.75	\$2,40	\$1.30	\$ .95	7/8
1	3/4	13.00	3.30	1.60	1.50	1-1/2
2	1	18.50	4.70	2.10	1.50	2-1/2
3	1-1/4	26.50	7.20	2.60	2.00	4
4	1-1/2	35.00	8.80	3.60	3.40	5-1/4

NOTE: The  $1/2^{\prime\prime}$  size has connection for  $5/8^{\prime\prime}$  hose. Other sizes use same size hose as pipe size. For Diameter Strainer, See Figs. 834-835.

1/2 Inch Size requires a 2-1/2 inch Strainer.



Fig. 331 Without Strainer

FLUSH TYPE "NO BULGE" THRU HULL CONNECTIONS-Figs. 331 & 361 Cast Bronze

### END PORTION OF PIPE THREAD IS TAPERED.

An improved thru hull fitting for all types of boats, but especially appreciated by builders and owners of fibre glass and planked sail boats. Nothing extending beyond hull to cause friction or slow boat down. The ends of these fittings have tapered threads for easy attachment of valves or other pipe fittings.

No. 1 2 3 4	Pipe Size Inches 1/2 3/4 1 1-1/4	Fig. 331 Each \$5.20 5.60 7.35 8.85	Fig. 361 Each \$6.10 6.50 8.65	Length Overall Inches 2-7/16 2-3/4 3	Inside Diameter Inches 1/2 3/4 1	Diameter Flange Inches 2-1/2 2-1/2 3	Weight Pounds 3/4 7/8 1-1/4 1-3/4
	3/4	5.60	6.50	2-3/4		2-1/2	





# PERKINS MARINE LAMP & DARDWARE CORP.

### **IMPROVED**

THRU-HULL CONNECTIONS-Fig. 322

Cast Bronze — Machined Flange — Threaded to 1/8 Inch From Flange

End of Thread is Tapered for Valves or Pipe Fittings

No.	Pipe Size Inches	Each	Length Neck Inches	Diameter Flange Inches	Weight Pounds
1	3/8	\$ 2.10	2-3/8	1-1/2	1/4
2	1/2	2.40	2-3/8	1-5/8	3/8
3	3/4	3.30	2-1/2	2	1/2
4	1	4.70	2-7/8	2-1/4	3/4
5	1-1/4	7,20	3-1/2	2-7/8	1-1/2
6	1-1/2	8.80	3-3/4	3	1-5/8
7	2	13.00	4	3-1/2	1-3/4
8	2-1/2	18.60	4	4-1/2	2-3/4



Fig. 322

## THRU-HULL CONNECTIONS—Fig. 64 With Tail Piece

This is our Fig. 322 with Fig. 67 Tail Piece for hose or lead pipe.

No.	Pi pe Size Inches	Each	O.D. Tail Piece Inches	Weight Pounds
1	3/8	\$ 3.60	1/2	3/8
2	1/2	3.90	5/8	1/2
3	3/4	5.00	3/4	5/8
4	1	7.15	1	1
5	1-1/4	9.85	1-1/4	1-3/4
6	1-1/2	13.25	1-1/2	2-1/8
7	2	18.00	2	3



### THRU-HULL CONNECTIONS FOR HOSE—Fig. 311 Cast Bronze

Plain Each	Polished Chromium Plated Each	For Size Hose Inches	Inside Diameter Inches	Length Overall Inches	Diam. Flange Inches	Weight Ounces
20011	Cucii	fileiles	IIICIICS	11101103	11101103	Q 011003
\$1.90	\$3.00	3/4 and 1	9/16	3-1/8	2-1/8	7



## THRU-HULL CONNECTIONS FOR HOSE—Fig. 350 Cast Bronze — Machined Flange

No.	For Hose Inches	Plain Each	Polished Chromium Plated Each	Diam. Flange Inches	Maximum Wood Thickness Inches	Weight Pound:
1	5/8	\$2.90	\$3.90	1-5/8	1-1/4	3/8
2	3/4	3,35	4.40	2	1-5/8	1/2
3	1	5.00	6.15	2-3/8	1-7/8	7/8
4	1-1/4	7.80	9,00	3	2	1-3/8
5	1-1/2	8.40	10.00	3-1/8	2	1-1/2



Fig. 350

## FLANGED NUTS-Fig. 75 Cast Bronze - For Hull Connections

No.	Pipe Size Inches	Each	Weight Ounces
1	3/8	\$ .50	1
2 3	1/2	.55	1-1/4
	3/4	.80	2 '
4	1	1.15	2-1/2
5	1-1/4	2,00	6
6	1-1/2	2.40	6
7	2	3.60	10
8	2-1/2	4.00	15



Fig. 75

## PERKINS MARINE LAMP & HARDWARE CORP.



Fig. 332





Fig. 65



Fig. 76



Fig. 66



Fig. 86



Fig. 67 Straight Fig. 78, 90 Degree

# IMPROVED WATER OUTLETS—Fig. 332 THE END HAS TAPERED THREAD TO FIT VALVES AND OTHER PIPE FITTINGS

Cast Bronze		Plain	Chron	nium
No.		Bronze Each \$6.25	Plat	ed
			\$8.20	
	2	7.90	9.9	90
No.	Pipe Size Inches	Diam. Flange Inches	Length of Neck Inches	Weight Ounces
1	3/4	2-5/8	2-1/4	12
2	1	2-7/8	3-1/4	16

# IMPROVED SPEEDBOAT STRAINERS—Fig. 65 THE END HAS TAPERED THREAD TO FIT VALVES AND OTHER PIPE FITTINGS

Cast Bronze - Plain

No.	Size Pipe Inches	Each	Length Neck Inches	Dimensions Strainer Inches	Weight Pounds
1	1/2	\$ 4.60	2-5/8	3 x 4	5/8
2	3/4	6.00	2-9/16	3 x 4	7/8
3	1	7.90	3	3 x 4	1-1/8
4	1-1/4	11.60	3-1/2	3-1/4 × 4-1/4	1-3/4

### CAST BRONZE PIPE TO HOSE ADAPTER-Fig. 76

No.	Pipe Size Inches	Each	Hose Size Inches	Length Overall Inches	Weight Ounces
1 2 3 4 5 6	1/2 3/4 1 1-1/4 1-1/2 2	\$1.30 1.60 2.10 2.60 3.60 5.75	5/8 3/4 1 1-1/4 1-1/2 2	1-5/8 1-3/4 1-3/4 2 2-1/4 2-5/8	1-1/2 2-1/8 3-1/2 5-1/8 8-1/8

### SCOOP STRAINERS-Fig. 66

Cast Bronze Outside Thru-Hull Weight Pounds Flange Inches No. Each 1/4 3/4 \$1.30 1/2 3-1/2x2-1/2 3.30 x3-1/4 3 1-1/4 4.60 6-1/4×4-1/4 7.90 Standard Package, 5 Pieces

### ROUND STRAINERS-Fig. 86

**Cast Bronze** 

No.	Outside Diam, Inches	Each	Inside Diam. Inches	Weight Pounds
1 2 3	2-1/2 3 3-1/2	\$ .95 1.15 1.40	1-5/8 2 2-3/8	1/5 1/4 1/3
4 5	4 5	2.00 3.40	3 3-3/4	1/3
6	6	3.60	4-1/2	

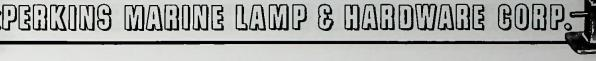
### Standard Package, 5 Pieces

### BRONZE TAIL PIECES-Figs. 67 & 78

For lead pipe or hose connections, furnished complete with

No.	Pipe Size Inches	O.D. Tail Piece Inches	Fig. 67 Each	Fig. 78 Each
1	1/4	3/8	\$1.35	14510
2	3/8	1/2	1.40	10000
3	1/2	5/8	1.50	40 OF
5	3/4	3/4	1.70	\$2.05 4.15
6	1-1/4	1	2.45	4.40
7	1-1/2	1-1/4 1-1/2	2.65 4.45	4.80
8	2 1/2	1.1/2	5.05	7.40





### "NEPTUNE" MARKED LEAD LINES-Fig. 190

With Vinylite Plastic Markers - 5/16 Inch Diameter - Italian Hemp Line

Instead of the old cryptic markings, this line makes use of colored plastic markers printed with numerals in contrasting colors. These markers are soft and resilient, unaffected by salt, grease, oil and sunlight. The Neptune Line was widely used during the war by the Navy, Army and U. S. Maritime Commission. It is also used by skin divers with a float to mark the depth of a dive.

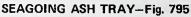
Length Fathoms	Each	Length Fathoms	Each
7	\$ 9.25	20	\$17.80
10	11.15	25	21.60
15	14.80	30	25.50

NOTE: Markings up to 10 fathoms inclusive marked every fathom and half fathom, the latter indicated by a yellow strip. Longer lines marked according to Navy standard . . . i.e. 2 - 3 - 5 - 7 - 10 - 13 - 15 - 17 - 20 fathoms and every 5 fathoms thereafter.



All weights from 2 to 10 pounds inclusive carried in stock.

PER POUND - \$.84



All Brass - Chromium Plated

This item features a tapered, slotted wall plate which enables the tray to be easily removed for emptying. Swing mount keeps tray steady as boat rolls. Notches in removable rim grip ciragettes.

Dimensions Mounting Plate Inches		Overall Height Inches	Weight Ounces
1-3/4 x 1-1/4		3	5-3/4
	Mounting Plate Inches	Mounting Plate Inches	Mounting Plate Height Inches Inches

CAN AND GLASS HOLDERS—Fig. 804
Swinging Type — All Brass — Chromium Plated

Holds 12 ounce beer cans or straight sided glasses.

Each	Size Mounting Plate Inches	Inside Diam. Ring Inches	Weight Ounces 5
\$6.50	1-3/4 x 1-1/4	2-3/4	
Spare Mo	unting Plates, \$1.75 ea	ch.	

#### .----

WIND PENNANTS—Fig. 435
Adjustable Counterbalance — Aluminum Pennant — Brass
Standard — Red Anodized Finish

Pennant swings and has an adjustable counterbalance should the weight of the pennant change from the application of paint or attachments of any kind.

Perfect balance makes this pennant instantly responsive to the lightest of winds.

For Mast 1 Inch Diam. at Top, 5/16" Hole

Each	Size of Pennant Inches	Height Overall Inches	Weight Ounces
\$4.50	6-1/2 x 3	6-1/2	2-1/2

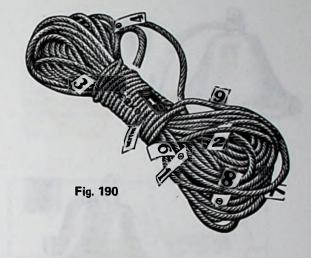




Fig. 940



Fig. 795



Fig. 804



Fig. 435

# PERKINS MARINE LAMP & DARDWARE GORP.












Fig. 167



# BRASS FOG BELLS—Fig. 159 With Removable Arm and Wall Plate Clapper has short arm for Lanyard.

Diameter Inches	Plain Brass Each	Polished Brass Each	Chromium Plated Each	Height Overall Inches	Weight Pounds
6	\$ 8,40	\$10.00	\$11.75	4	1
8	14.00	15.75	17,75	5	2-1/4
Wall Plate Only	1.20	1.35	1.75		
Arm Only	1.80	2,40	2.85		
Clapper Only	1.65		2.30		
Eye Bolt Only	1.65		2.00		

## CAST BRONZE FOG BELLS-Fig. 420 Medium Weight - With Removable Bracket

Diameter Inches	Polished Bronze Each	Chromium Plated Each	Height Overall Inches	Weight Pounds
6	\$24.00	\$27.50	5	3-1/4
8	44.50	48.00	6-1/8	6-1/2
Wall Plate	Only			
6	\$3.60	\$4.20	2-1/2	1/3
8	3.60	4.20	2-1/2	1/3

## CAST BRONZE FOG BELLS-Fig. 150 Heavy Weight - With Removable Bracket

Diameter Inches 8 10 12	Polished Bronze Each \$49.00 90.00 145.00	Chromium Plated Each \$ 53.00 96.00 152.00	Height Overall Inches 8 10-1/2 12	Weight Pounds 9 16-1/2 31
Wall Plate	Only			
8 10 12	\$3.60 6.50 6.50	\$4.20 7.20 7.20	2-1/2 3-7/8 3-7/8	1/3 1 1

## FOG HORNS—Fig. 162 Galvanized Steel or Brass — Nylon Mouthpiece

Length Overall Inches 12-1/2 Standard Packas	Galvanized Steel Each \$3.00	Polished Brass Each \$5.00	Weight Per Dozen Pounds 5			

### TRIPLEX MOTOR BOAT WHISTLE-Fig. 167

Plastic			
Per Dozen	Length Overall Inches	Width Overall Inches	Weight Per Dozen Pounds
\$5.76	6	1-3/4	1
Standard Packag	e, 1 Dozen		

## POLICE OR SIGNAL WHISTLE—Fig. 349 Brass — Nickel Plated

Per	Length	Width	Weight Per Dozen Ounces
Dozen	Inches	Inches	
\$22.20	2	3/4	17

Standard Package, 1 Dozen



## PERKINS MARINE LAMP & DARDWARE CORP

### COURSE PROTRACTOR - Fig. 706

Indicates Course and Reverse Course - Transparent

Arm has various mileage scales used on all coastal and harbor charts. Arm extended on short end to show reverse course. A precision instrument, accurate in detail. Positions, depths, etc., are clearly visible through protractor.

Each	Extreme Length Inches	Diam. Compass Card Inches
\$4.00	21-1/2	6-3/8



### LUCITE PARALLEL RULES-Fig. 630

Transparent - Aluminum Bars - Heavy Type

Chart data shows clearly through transparent lucite. Heavy type with finger grips, and corprene non-sliding discs.

Length Closed Inches	Each	Width Closed Inches	Thickness Inches	Weight Ounces
12	\$5.25	2-1/2	3/16	6-1/2
15	5.50	2-1/2	3/16	7-1/2
18	7.00	2-1/2	3/16	8-1/2

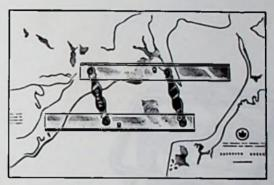


Fig. 630

### PARALLEL RULES-Fig. 686

Ebony Finish — Aluminum Bars — Finger Grips and Corprene Non-Sliding Discs

Length Closed Inches	Each	Width Closed Inches	Weight Ounces
12	\$4.75	2-1/2	6
15	5.00	2-1/2	6-1/2
18	6.80	2-1/2	7



Fig. 686

## DIVIDERS-Fig. 693 Brass - Chromium Plated - Navy Type

No.	Each
1 Length, 5-1/2 inches	
2 Length, 7 inches	5.40
No. 2 size has straightening device and seversible points.	

No. 2 size has straightening device and reversible poin Standard Package, 10 pieces.



## YACHT LOG BOOK-Fig. 708 112 Pages - Water Resistant Binding

Binding is hard Pyroxlin coated linen vellum. Water resistant and washable. Navy blue with gold lettering. In addition to pages for log data, these books contain useful information such as extracts from Bowditch Practical Navigator on symbols for weather, state of sea, cloud formations, force of wind, guest log and marine telephone log.

Weight, 20 Ounces



Fig. 708

# PERKINS MARINE LAMP & HARDWARE GORP,










Fig. 442



### MARINE WINDOWS-Fig. 796

With Spigot - Plain Bronze or Aluminum - Watertight - Two Fastenings

Clear or Green Tinted Glass

Furnished complete with removable screen and outside finishing frame.

Designed to supply the maximum amount of air and light possible while keeping bulk and weight to a minimum.

Length spigot is 2 inches. Glass thickness is 1/4 inch.

No.	Size of Opening Inches	Plain Bronze Each	Plain Aluminum Each	
1	5x12	\$48.00	\$35.00	
2	7x16	66.00	43.00	
	Dimensions Outside of Frame Inches	Dimensions Outside of Spigot Inches	Bronze Weight Pounds	Aluminum Weight Pounds
1	7-7/8×14-7/8	5-3/8×12-7/16	15	6-1/2
2	10x19-1/8	7-3/8×16-1/2	22	8-3/4

NOTE-Specify type of glass, clear will be shipped unless otherwise specified.

### MARINE WINDOWS-Fig. 803

Without Spigot - Plain Bronze or Aluminum - Watertight - Two Fastenings

Clear or Green Tinted Glass

Furnished complete with removable screen. Without finishing frame.

No.	Size of Opening Inches	Plain Bronze Each	Plain Aluminum Each	Bronze Weight Pounds	Alum- inum Weight Pounds
3	5×12	\$38.50	\$28.00	11-1/2	5
4	7x16	51.00	35.00	16	7

NOTE—Specify type of glass, clear will be shipped unless otherwise specified.

No.	SPECIA	L FINISHING	<b>FRAMES</b>	<b>FOR FIG. 803</b>	
3	5x12	\$ 6.50	\$5.00	2-1/2	1
4	7x16	10.80	6.00	3-1/2	1-1/2

NOTE — These special Finishing Frames have mounting holes drilled to line up with those in window frame. For other dimensions, see Fig. 796 above.

NOTE - Spare Screens for Figs. 796 and 803, size 5x12 inches - \$6.00 each. Size 7x16 inches - \$6.90 each.

ROUND PORTLIGHT SCREENS-Fig. 442

Bronze - Spring Type

For Figs. 157 & 317 Portlights

For Size Opening Inches 4 5	Bronze Each \$3.55 4.00	Dull Chromium Plated Each \$4.90 5.30	For Size Opening Inches 6	Bronze Each \$4.50 5.75	Dull Chromium Plated Each \$5.75 7.10
---	----------------------------------	--	------------------------------------	----------------------------------	--

### PORTLIGHT CHAINS-Fig. 441

**Bronze** 

Polished Each	Chromium Plated Each	Length Inches	Size Plate Inches	Weight Ounces
\$2,65	\$3.70	8	1-1/4×1	3



## PERKINS MARINE LAMP & HARDWARE CORP.

### ROUND PORTLIGHTS-Fig. 317

Cast Bronze - Glass Area Is Same Diameter As Opening

ight inds
3/4
1/2
-1/4

<sup>\*8&</sup>quot; size has two dog bolts.



Fig. 317

### MORE-AIR PORTLIGHTS-Fig. 157

Inside Pattern — For Wood Hulls — Cast Bronze — Plain Complete With Outside Finishing Ring — Glass Area Is Same Diameter As Opening — All Sizes Are Grooved for Screens

	For Thickness of Wood			
Opening Inches	1-1/2 Inch Plain Bronze Each	3 Inch Plain Bronze Each		
4	\$19.20	\$24.50		
5	24.00	30.00		
6	30.00	37.00		
Q	42 00	50.00		

Opening Inches	Outside Diameter Frame Inches	Thickness Glass Inches	Weight 1-1/2 Inch Spigot In Pounds
4	7	1/4	4-3/4
5	8	1/4	7-1/4
6	9	1/4	8-1/2
•8	11-5/8	1/4	12-3/4

For 1 inch wood, use 1-1/2 inch price.
For 2 or 2-1/2 inch wood use 3 inch price, etc.
\*8 inch size has two Dog Bolts.

WITHOUT OUTSIDE FINISHING RING, DEDUCT FROM ABOVE PRICES THE FOLLOWING:

	4 Inch		5 Inc	h	6 Inch		8 Inch
Plain	\$1.40		\$1.55	5	\$1.90		\$3.70
NOTE -	SCREENS	EOR	ALL	PORTI	IGHTS	AROVE	SEE



Cast Bronze - For Wood Decks

FIG. 442.

Diameter Clear Glass Inches	Plain Bronze Each	Thickness Glass Inches	Outside Diam. Frame Inches	Weight Pounds
4	\$ 9.60	1/4	6	1-3/4
5	11.20	1/4	7-1/2	2
6	12,60	1/4	8-1/4	2-3/4
*8	24.50	1/4	11	5-1/4

<sup>\*8</sup> inch size has Safety Glass.

### RUBBER FOR PORTLIGHTS AND WINDOWS-Fig. 461

Size	Per Length
1/4 inch	\$2.35

Supplied only in 10 foot lengths,



Fig. 157



Showing Screen in Place



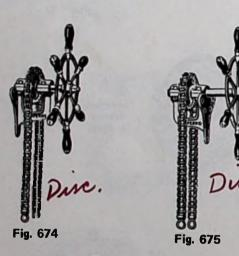
Fig. 838



# PERKINS MARINE LAMP & DARDWARE GORP,









### DRUM STEERERS-Fig. 661

Cast Aluminum or Cast Bronze — For Tiller Rope — With Die Cast Zamak Drum

Diameter Overall Alumin Inches Each		Chromium Plated Each	Size Base Inches	Diameter Drum Inches	Length Drum Inches
12 \$12.0	0 \$22.25	\$23.00	4 x 4	2-3/8	2-1/4
16 15.7	5		4 x 4	2-3/8	2-1/4

### CHAIN TYPE STEERERS-Fig. 678

All Bronze - With Roller Chain - For Wheel Box Mounting

Each	Wheel End of Shaft Inches	*Length Shaft Inches	For Wheel Hub Inches	Dimensions of Bracket Inches	Weight Pounds
\$80.00	1	2-7/8	2-1/8	6×5-1/2	11

With chromium plated nut add \$.75 each. \*Length between bracket and wheel.

Chain only, without Shackles, per foot	. \$10.50
Chain Shackles, each	1.30
Acorn Nuts, each	2.60
Sprocket only, each	9.00

Sprocket, 4-3/8 inch diameter, 21 teeth. Chain, 36 inches long, 5/8 inch pitch. Shaft machined for hub 2-1/8 inches thick.

Special machining of shaft, on application. Supplied with reversed shaft for thru-bulkhead mounting at above prices, please specify.

Wheels for above see Figs. 914 and 976, Sizes 4, 5 and 6.

### CHAIN TYPE STEERERS-Fig. 674 & 675

With Fig. 976 Cast Bronze Wheel — Polished Or Chromium Plated

Diameter Wheel Inches	Polished Bronze Each	Chromium Plated Each	Diam. Shaft Inches
16	\$111.00	\$115.00	1
20	123.00	128.00	i
24	158.00	163.00	1

Wheel, shaft and nut only are polished or plated, balance of steerer is plain bronze.

NOTE — Both of the above steerers can be supplied with Fig. 914 wheel. For price, add or subtract the difference between Figs. 976 and 914, sizes No. 4, 5 or 6.

### THROTTLE CONTROLS-Figs. 730 & 731

Key feature of these controls is ultra smooth operation. This is the result of balanced design and precision manufacture of all working parts. The attractive face plate and throttle handle of both controls is made of lustrous chromium plated brass. Throttle grip is polished black Bakelite. The unexposed parts are heavy bronze castings for lasting, dependable service. Tension is easily adjusted with a tightening nut. Both controls may be mounted either vertically or horizontally.

Each \$14,50	Length Face Plate Inches 5-3/4	Width Face Plate Inches	Length Throw Inches	Weight Pounds
<b>414,50</b>	5-3/4	1-1/2	2-1/8	1-3/8



## PERKINS MARINE LAMP & DARDWARE CORP.

### MAHOGANY STEERING WHEELS-Fig. 657

With Bronze or Zamak Hub - Chromium Plated

These new 6 spoke wheels are beautifully finished with four coats of marine spar varnish, hand rubbed. The mounting nut is hidden behind a chromium plated cap.

These wheels are very strong and well engineered. The spokes are held firmly within the hub by integral spacers and partitions. Packed in individual cartons.

Nominal Size Inches	Actual Diameter Overall Inches	With Zamak Hub Each	With Bronze Hub Each	For Shaft Inches	Weight Pounds
18	17-1/4	\$39.75	\$45.00	3/4 or 1	2-3/4
20	19-1/4	41.50	46.50	3/4 or 1	3-1/4
22	22-1/4		54.00	1	5
24	24-3/8		65.00	1	7
28	28		80.00	1	10
30	30		90.00	1	12

NOTE - A special adapter kit to use above wheel with our Fig. 678 steerer add \$2.00 each.

3/4 inch bore on 18 and 20 inch wheels is tapered. 1 inch bore is straight.

Length bore, 18", 20", 22" sizes, is 1-1/4" Length bore, 24", 28", 30" sizes, is 1-5/8"

Please specify type and bore of hub.

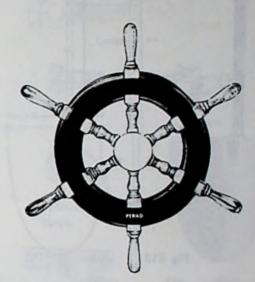
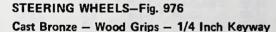


Fig. 657



Long Hub for Steerers Figs. 674, 675, 678

No.	Diam. Overall Inches	Polished Bronze Each	Chromium Plated Each	For Shaft Inches	Length Hub Inches	Weight Pounds
4	16	\$40.00	\$42.50	1	2-1/8	4-1/4
5	20	54,50	57.00	1	2-1/8	7-3/4
6	24	74.00	77.50	1	2-1/8	11



STEERING WHEELS-Fig. 914

Brass — Wood Grips — Round Spokes — 1/4 Inch Keyway

Long Hub for Steerers Figs. 674, 675, 678

No.	Diam. Overall Inches	Polished Brass Each	Chromium Plated Each	For Shaft Inches	Length Hub Inches	Weight Pounds
4	16	\$32.50	\$35.50	3/4 or 1	2-1/8	4-3/4
5	20	40.50	44.00	3/4 or 1	2-1/8	6-1/4
6	24	48.50	52.50	1	2-1/8	7





Fig. 914

## PERKINS MARINE LAMP & HARDWARE GORP.

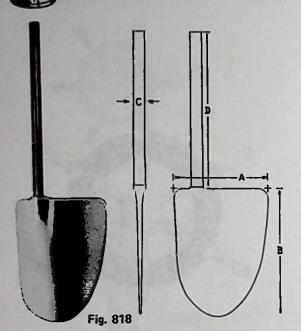








Fig. 815



Fig. 93

### HYSPEED RUDDERS- Fig. 818

#### Cast Manganese Bronze

Constructed in perfectly balanced proportion. Designed for express cruisers, runabouts, speedboats and all boats not carrying a skag

			Dimension	ninches		Weight
Vo.	Each	Α	В	С	D	Pounds
1	\$49.00	9	12	. 1	16	13
2	62.00	10-1/2	14	1-1/8	18	17
3	81.50	12	16	1-1/4	18	23

### **RUDDER STUFFING BOXES-Fig. 1088**

Cast Bronze — Plain — With Square Flange — Four Bolt Holes

No.	For Diam. Post Inches	Each	Size Flange Inches	Length Bearing Inches	Drilled For Fastening Inches	Weight Pounds
1	1	\$16.80	3-3/4×3-3/4	5-1/4	3/8	3
2	1-1/8	19.80	3-3/4×3-3/4	5-5/8	3/8	3-1/2
3	1-1/4	23.50	3-3/4×3-3/4	6-1/4	3/8	4

### **RUDDER STUFFING BOXES-Fig. 1089**

Cast Bronze - Plain - With Oval Flange - Two Bolt Holes

No.	Size Inches	Each	Size Flange Inches	Length Bearing Inches	Drilled for Fastening Inches	Weight Pounds
1	3/4	\$13.80	4 x2	5-1/8	5/16	3
2	7/8	14.40	4-1/4x2-1/4	5-3/8	3/8	3-1/4
3	1	14.40	4-1/4x2-1/4	5-3/8	3/8	3-1/4
4	1-1/8	16.50	5 x2-5/8	5-1/4	1/2	3-3/4
5	1-1/4	22.00	5-3/4x3	6-3/8	1/2	5-1/2
6	1-3/8	26.00	6-1/4x3-1/4	6-3/4	1/2	6-1/2
7	1-1/2	28.50	6-1/2x3-1/2	6-3/4	1/2	6-3/4

### BRONZE RUDDER COLLARS—Fig. 815

No.	For Diam. Stock Inches	Each	Outside Diameter Inches	Thickness Inches	Weight Ounces
1 2 3	3/4	\$2.70	1-1/8	13/1 <b>6</b>	2-1/4
	7/8	3.00	1-1/4	7/8	4
	1	3.30	1-3/4	15/16	7
4	1-1/8	3.60	1-3/4	15/16	6-1/2
5	1-1/4	5.25	2-1/8	15/16	11
6	1-3/8	5.50	2-1/2	1-1/8	19
7	1-1/2	6.30	2-1/2	1-1/8	19

## BRONZE UNIVERSAL JOINTS-Fig. 93 Cast Bronze

No.	Bored Each	Tapped Each	Bored for Rod Inches	Tapped for Pipe Inches	Extreme Length Inches	Weight Pounds
1 2	\$10.80 14.40	\$10.20 14.00	3/4	1/2 3/4	4-1/2 6	2-1/4

Specify if for rod or pipe.



## ERKINS MARINE LAMP & HARDWARE CORP.

### STEERER AND CONTROL PARTS-Fig. 865

21FF	HEK A	AND C	ONIR	UL PAR	15-rig.	000		
Cast	Bronze							1 annth
			Plain Fronze	Polished Bronze	Chromiu	ım L	ength verall	Length C. to C.
No.	Item		Each	Each	Each	Ĩ	nches	Inches
1	Lever	\$	10.80				8	6
1-A	Lever		12,90			1	0	<b>16-7-8</b>
1-B	Lever		12,90			1	0	t6-7-8
1-C	Lever		12.90			1	0	t6-7-8
2	Clevis		3.90				2-1/2	
2-A	Clevis		3.90				2-1/2	
2-B	Clevis		5.75				4-1/16	
2-C	Clevis		5.75				4-1/16	
3	Lever		8.40				4-1/2	2-3/4
4	Clevis		9.00				3-1/2	
4-A	Clevis		9.00				3-1/2	
5	Clevis		5.40				3	
5-A	Clevis		5.40				3	
6	Brack	at	0.70	\$7.20	\$8.40		6-7/8	
ž	Brack			8.40	9.60		4-1/4	
7-A	Brack			8.40	9.60		4-1/4	
8			4.65	8.40	3.00	141	T 1/4	
9	Bearin Shelf		4.00	8.40	9.00		3-7/8	
10					6.50		3-770	
	Deck			5.70 5.70	6.50			
10-A	Deck		F 20	5.70	6.50			
11	Bearin		5.20	0.00	4.00			
12	Collar			3.30	4.00			
12-A	Collar			3.30	4.00			*** 6
14	Lever		11.35					**5.6
15	Lever		11.85					5-6-7
	For	For						
	Diam.	Diam.	Diam.	Tapped		Inside	Diam.	
	Shaft	Pin	Bolt	For Rod	For Pipe	Jaw Inches	Flange	Pounds
	Inches	Inches	Inches	Inches	Inches	IIICIIES	IIICIIES	
1	1	1/2						1-3/4
1-A	1	1/2						2-1/3
1-B	1-1/8	1/2						2-1/4
1-C	1-1/4	1/2						2-1/4
2			1/2	3/4		1/2		1/2
2-A			1/2		1/2	1/2		1/2
2-B			1/2		3/4	9/16		3/4
2-C			1/2	1		9/16		3/4
3	1	1/2	3/8					1
4			1/2		3/4	1/2		1
4-A			1/2	1	P. 22 State	1/2		1
5			1/2		3/4	1/2		3/4
5-A			1/2	1		1/2		3/4
6	1							3/4
7	1							3/4
7-A	1-1/8						1 10000	3/4
8	1						3-1/2	3/4
9	1							1-1/4
10	1						4	1/2
10-A	1-1/8						4	1/2
11	1						3-3/4	1
12	1							1/4
12-A	1-1/8							1/4
14	3/4	1/2	5/16					. 1
15	1	1/2	3/8					1-1/2

Depth of Bearing - No. 8, 5/8 Inches - No. 9, 1 inch -No. 11, 1-3/4 Inches.

\*\*No. 14 Has Two Pin Holes Instead Of Three Illustrated. tNos. 1-A, 1-B, 1-C Are Of Heavy Construction Like No. 1, And With Three Pin Holes Like No. 15.



1. Lever







4. Elbow Clevis



5. Angle Clevis



6. Bulkhead **Bracket** 





8. Lower Bearing



7. Bulkhead **Bracket** 



10. Deck Plate



9. Shelf Plate



12. Collar



11. Lower Bearing



### BRASS BALL JOINTS-Figs. 792 & 793

Fig. 793 is adjustable for wear. Spring tension around ball with screw for adjusting.

No.	Fig. 792 Each \$.75	Fig. 793 Each \$.90	Thread Inches	Length Thread Inches	Female End Inches	Weight Ounces 1/2
2	3.75	1.20	5/16-18	1/2	7/16	1 1/2
3	.72	.90	1/4 -28	1/2	5/16	1/2







# KINS MARING LAMP & HARDWARE GORE





Fig. 328



Fig. 295




Fig. 298





Fig. 692





### **CLUTCH CONTROL HANDLES-Fig. 946**

### Cast Bronze For 1 Inch Shaft

Length from Center of Bore Inches	Polished Bronze Each	Chromium Plated Each	Weight Pounds
8	\$15.00	\$16.00	1-3/4
10	16.80	17.80	2
12	19.50	21.00	2-1/4

### CONTROL ROD SOCKETS-Figs. 328, 295 & 298 Plain Brass

#### Standard Fig. 328

No. 1 2 3	Each \$ 84 .96 1.15	Tapped For Rod Inches 1/4 -20 5/16-18 3/8 -16	Outside Diam. Inches 3/8 7/16 1/2	Length Overall Inches 1-5/8 1-5/8	Between Jaws Inches 3/16 3/16 1/4	Length Jaws Inches 5/8 9/16 3/4
		Hea	vy Duty	Fig. 295		
4	\$1,20	1/4 -20	1/2	1-5/8	1/4	3/4
4-A	1.20	1/4 -28	1/2	1-3/4	1/4	3/4
5	1,20	5/16-18	1/2	1-3/4	1/4	3/4
6	1.35	3/8 -16	1/2	1-7/8	1/4	1-1/16
6-A	1.35	10-32	1/2	1-3/4	1/4	3/4
		Hea	vy Duty	Fig. 298		
7	\$1.15	1/4 -20	7/16	1-3/8	1/4	7/16
8	1.20	5/16-18	7/16	1-7/16	1/4	7/16
9	1.15	1/4 -28	7/16	1-3/8	1/4	7/16
Leng	th jaws	measured t	o center o	of pin.		

Standard Package, 10 Pieces per size.

### CONTROL WIRE SOCKETS-Fig. 679

Plain Brass

### Complete with brass set screws.

\*

No.	Each	Length Inches	Diameter Inches	Between Jaws Inches	Length Jaws Inches	Weight Ounces
1 2	\$ .84	1	3/8	1/8	1/2	1/2
	1.15	1-7/8	1/2	1/4	1-1/16	3/4

Length jaws measured to center of screw. Standard Package, 10 Pieces per size

### CONTROL WIRE HANDLES-Fig. 692

### For Casing With Left Hand Lay - All Brass - Chromium Plated - With Phosphor Bronze Spring

\*

Control wire and casing can be easily attached. No soldering necessary, wire held by set screw in knob. Casing threaded into tube. For use on a dash or bulkhead up to 2 inches thick.

Each	Overall Closed Inches	Diam. Stem Inches	Weight Ounces
\$4.60	4-7/8	3/8	2
Standard Package,	10 Pieces.		

### BOWDEN WIRE AND CASING-Fig. 353

Brass - 1/4 Inch O.D. Casing - Left Hand Lay - Wire Diameter .072 Inches

50 FOOT LENGTHS ON	LY
1 Casing only per len	gth \$28

No. 1 Casing only per length No. 2 Wire only, per length	\$28.50 3.25

### **BOWDEN CASING CLAMP-Fig. 352**

Brass - Swivel Type - Plain

Will hold control casing firmly while swivel feature allows smooth sliding of control wire in casing at any angle.

Each	Size Base Inches	Weig
1.30	2-1/4×1	3



# PERKINS MARINE LAMP & HARDWARE CORP.

### STUFFING BOXES-Fig. 320

Cast Bronze - Regular

No.	Shaft Size Inches	Each	Size Flange Inches	For Diam. Bolt Inches	Length Bearing Inches	Weight Pounds
1	5/8	\$ 7.50	3-7/8×1-3/4	5/16	2-1/8	1-1/8
2	3/4	7.80	4 x1-3/4	3/8	2-1/8	1-1/8
3	7/8	8.70	4-1/8×1-7/8	7/16	2-5/8	1-1/2
4	1	9.90	4-1/4x2-1/8	7/16	2-5/8	1-3/4
5	1-1/8	12.60	4-7/8x2-1/8	1/2	2-7/8	2-1/4
6	1-1/4	15.30	5-3/4x2-3/8	1/2	2-7/8	3
7	1-3/8	19.50	6-1/4×3	1/2	3	3-1/4
8	1-1/2	22.50	6-1/2x3	1/2	3	3-1/2
9	1-3/4	35.40	7 ×3-3/4	5/8	4	5-3/4




Fig. 320

### EXTRA HEAVY STUFFING BOXES-Fig. 819

Rectangular Flange - Cast Bronze

No.	Shaft Size Inches	Each	Size Flange Inches	For Diam. Bolt Inches	Length Bearing Inches	Weight Pounds
1	1	\$22.80	5 x3	3/8	4	5-1/2
2	1-1/8	25.00	5-1/2×3-3/8	1/2	4-1/4	6-1/2
3	1-1/4	28.00	5-5/8x3-5/8	1/2	4-1/4	6-1/2
4	1-3/8	38.00	6 x4	1/2	5	9
5	1-1/2	44.00	6 x4-3/8	1/2	5-1/2	10
6	1-3/4	56.00	6-1/2×4-1/2	5/8	7	13-1/2
7	2	59.50	7-3/4x5	5/8	7-3/8	15-1/2



### SELF-ALIGNING STUFFING BOXES-Fig. 734

Cast Bronze - Rectangular Flange

For Shaft No. Inches	Each	Size Flange Inches	from Flange to End of Box Inches	Weight Pounds
1 3/4	\$16.80	5x3-1/4	6-1/2	5
2 7/8	18.25	5x3-1/4	6-1/2	5
3 1	19.00	5x3-1/4	6-3/4	5
4 1-1/8	23.25	6x4-1/4	7-3/4	9
5 1-1/4	25.00	6x4-1/4	7-3/4	9-1/2
6 1-3/8	36.00	7x4-1/2	8	12-1/2
7 1-1/2	38.00	7x4-1/2	8-1/4	13

Note: Length Bearing does not include packing nut or space for packing.



### PACKING NUT AND LOCK NUTS-Figs. 73 & 79

For Stuffing Boxes - Cast Bronze

No.	Shaft Size Inches	Fig. 73 Each	Fig. 79 Each	For Use With Figures
1	5/8	\$ 1.80	\$ .95	320 - 672 No. O-L
2	3/4	1.80	.95	320 & 672 No. 1-L
3	3/4	2.35	.95	672 No. 1-H & 1089
4	7/8	2.35	.95	320 & 1089
5	7/8	2.35	.95	672 No. 2-H
6	1	2.50	1.15	320,672 No. 3-H, 819, 1088, 1089
7	1-1/8	3.50	1.45	320, 672 No. 4, 819, 1088, 1089
8	1-1/4	3.50	1.55	672 No. 5
9	1-1/4	4.50	1.90	320, 819, 1088, 1089
10	1-3/8	4.80	2.00	320, 672, No. 6, 819, 1089
11	1-1/2	4.80	2,00	672 No. 7
12	1-1/2	5.75	2.30	320, 819, 1089
13	1-3/4	10.20	4.00	320, 819
14	2	11.00	4.75	819



Fig. 73



### BRASS GREASE CUPS-Fig. 961

Each	lo.	Height Closed Inches	Outside Diam. Inches	Pipe Thread Inches	Capacity
\$ .75	1	1-7/16	7/8	1/8	1/4
1.00	2	1-3/4	1-3/16	1/8	1/2
1.85	3	2	1-7/16	1/8	2/3

Standard Package, 10 Pieces.



Fig. 961

## PERKINS MARINE LAMP & HARDWARE GORP,



# A STATE OF THE STA



Fig. 671

## SELF ALIGNING SHAFT LOGS-Fig. 671 Cast Bronze

#### LIGHTWEIGHT TYPE

No.	Each	Size Shaft Inches	Size Base Inches	Overall	of Angle	Wt. Lbs.
0-L	\$14.40	5/8	9-3/8x2-1/2	15	12	3-1/2
1-L	14.40	3/4	9-3/8x2-1/2	15	12	3-1/2
3-L	16.80	1	9-1/2x2-7/8	15	12	3-3/4
		HEA	VYWEIGHT	TYPE		
No.	Each	Size Shaft Inches	Size Base Inches	Length Overall Inches	Degrees of Angle	Weight Pounds
1-H	\$20,40	3/4	12x3-1/2	18	12	5-1/4
2-H	20.40	7/8	12x3-1/2	18	12	5-1/4
3-H	20,40	1	12×3-1/2	18	12	5-1/4
4	41.50	1-1/8	17×4-1/4	23-1/2	10	10-1/4
5	41.50	1-1/4	17x4-1/4	23-1/2	10	10-1/4
6	54.50	1-3/8	19x5	28	10	17-3/4
7	54.50	1-1/2	19x5	28	10	17-3/4

NOTE — Sizes Nos. 0-1-2-3 in both the lightweight and heavyweight types are drilled for screws. Balance of sizes are spotted but not drilled.



Fig. 589

## SELF ALIGNING SHAFT LOGS-Fig. 589 Cast Bronze - Allows Installation of Engine Well Aft

Base is drilled for bolts or screws.

No.	Each	For Size Shaft Inches	Size Base Inches	Length Overall Inches	Degrees of Angle	Wt. Lbs.
0	\$13.75	5/8 or 3/4	9x4	10	9	3-1/2
1	20.00	3/4	11x5	12-1/4	13	6
2	20.00	7/8	11x5	12-1/4	13	6
3	20.00	1	11x5	12-1/4	13	6
4	33.00	1-1/8	13x5-1/2	14-1/2	14	10
5	33.00	1-1/4	13x5-1/2	14-1/2	14	10

Stuffing Box only for above, see Fig. 672 heavy pattern such as No. 1-H, 2-H, etc.



Fig. 672



Fig. 673



Fig. 1092

## STUFFING BOX, EXTRA HOSE AND CLAMPS — Figs. 672, 673 and 1092 For Self Aligning Shaft Log

For Log No.	Size Shaft Inches	Stuffing Box Each	Hose Each	Hose Clamps Per Pair	I.D. Hose Inches	Length Hose Inches
0-L 1-L 3-L 1-H 2-H 3-H 4 5	5/8 3/4 1 3/4 7/8 1 1-1/8 1-1/4 1-3/8 1-1/2	\$ 6.00 6.00 7.00 8.25 8.25 8.25 12.50 12.50 19.00	\$ .90 .90 1.05 1.20 1.20 1.20 3.00 3.00 3.00 3.00	\$ .95 1.00 1.00 1.00 1.00 1.10 1.10 1.15 1.15	1-1/4 1-1/4 1-1/2 1-3/4 1-3/4 1-3/4 2-3/8 2-3/8 2-5/8 2-5/8	3-1/4 3-1/4 3-1/2 4 4 5 5



## EBKINS MABINE LAMP & DABDWABE CORP.

### ADJUSTABLE STRUTS-Fig. 1019

For Cutless Rubber Bearing - Cast Bronze


Size Shaft Inches	Width Flange Inches	Length Flange Inches	Length Bearing Inches	Weight Pounds
3/4	3	5-1/2	3	6-3/4
7/8	3	5-1/2	3-1/2	6-3/4
1	3	5-1/2	4	6-3/4
1-1/8	3	5-1/2	4-1/2	6-3/4
1-1/4	3-1/2	6-1/2	5	12
1-3/8	3-1/2	6-1/2	5-1/2	12
1-1/2	3-1/2	6-1/2	6	12

### PRICES BELOW DO NOT INCLUDE RUBBER BEARING

Use bearings having the smallest outside diameter listed, except 1 inch size which is bored for 1-1/2 inch O.D. bearing.

Lgth. Drop.	Size Shaft Inches									
in.	3/4	7/8	1	1-1/8	1-1/4	1-3/8	1-1/2			
5	\$22.00	\$24.00	\$26.00	\$26.00						
6	23.00	25.00	27.00	27,00	\$37.00	\$37.50	\$42.00			
7	24.00	26.00	29.00	29,00	39.00	40.00	44.50			
8	25.00	27.00	30.00	30.00	42.00	43.50	46.50			
9			32.50	32.50	44.00	47.00	49.50			
10			34.00	34.00	45.00	47.50	52.00			
11					61.00	62.00	61.00			
12					64.00	65.00	63,50			

Specify size of shaft and length of drop, when ordering.



### UNIVERSAL STRUTS-Fig. 1055

Cast Manganese Bronze - For Cutless Rubber Bearings

These struts can be made any length shorter than standard by sliding the shank up through the base to the required length. The necessary angle for the shaft is also obtained in the same way. The shank is then drilled for the two bolts and the excess metal above the mounting base is cut off.

Two Everdur Hex Head Bolts are furnished. Extreme drop to center of shaft is 7 inches. Base drilled for 5/16 inch bolts. Dimensions of base 5-3/8 x 3-1/8 inches.

Without Bearing Each	For Diam. Shaft Inches	For Cutless Bearing Code	Length Bearing Inches	Weight Pounds
\$30.00	3/4	Kale	3	6
30.00	7/8	Katy	3-1/2	6
30.00	1		4	6
34.50	1-1/8		4-1/2	7-1/2
34.50	1-1/4	Kibble	5	7-1/2
	\$30.00 30.00 30.00 34.50	Without Diam. Shaft Shaft Inches \$30.00 3/4 30.00 7/8 30.00 1 34.50 1-1/8	Without Diam. Cutless Bearing Shaft Bearing Each Inches Code \$30.00 3/4 Kale 30.00 7/8 Katy 30.00 1 Kava 34.50 1-1/8 Kersey	Without Diam. Cutless Length Bearing Shaft Bearing Bearing Each Inches Code Inches \$30.00 3/4 Kale 3 30.00 7/8 Katy 3-1/2 30.00 1 Kava 4 34.50 1-1/8 Kersey 4-1/2

### ZINC MARINE OILERS-Fig. 326

**Spring Brass Bottom** 

Complete Per Dozen	Extra Spouts Per Dozen	Capacity Ounces	Diam.	Length Spout Inches	Weight Per Dozen Pounds
		Ounces	A	A	
\$19.56	\$5.40	8	4	4	3-1/2

Standard Package, 12 Pieces.



Fig. 1019

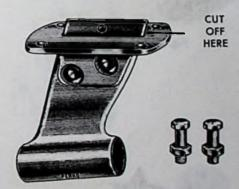


Fig. 1055



Fig. 326



Fig. 456

### **NEW FLAME ARRESTERS-Fig. 456**

Circular Type — Brass

U. S. Coast Guard Approved

Offers protection against fires caused by carburetor backfiring and reduces the possibility of water and dirt entry into carburetor.

Diameter overall, 6-1/2 inches, weight 12 ounces

	No.	No.	Each	Inches	Inches	Inches
4.00	1	B-175-22	\$20.25	1-1/2	7/32	4-7/32
1	2	B-175-23	22.25	1-1/8	5/8	2-21/32
RECEIVED PERSONNEL	3	B-175-24	22.25	1-1/8	7/16	2.5/8
1	4	B-175-25	22.25	1-1/8	7/16	2-5/16
7/7		8 175 26	20.25	1 1/2	5/0	4 7/22
	6	B-175-31	22.25	1-1/8	5/8	4-7/32
	7	B-175-32	22.25	1-1/8	1/4	4-7/32
	8	B-175-33	20.25	1-1/2	5/8	2-21/32
9/9	3	D-175-05	24.25	1/2	11/16	5-1710



Fig. 464





Ei- 457



Rectangular Type

U. S. Coast Guard Approved

No.	Style No.	Each	A	B Inches	D Inches
3	B-175-19A B-175-14	\$18.25 20.50	2-1/8 2-7/32	3-5/8 4-1/8	1-1/2 2-1/16
5	B-175-12A B-175-12	18.00 19.75	2-19/32 2-19/32	5-1/8 5-1/8	2-5/16 2-3/8
7 8	B-175-16 B-175-13	19.75	2-19/32	5-1/8	2-5/8 3
•	D-170-13	21.75	2-19/32	5-7/8	3

### GASOLINE LOCKOFF VALVE-Fig. 457

U. L. Approved

Shuts off supply of fuel to carburetor when ignition is turned off.

Each \$29.00



Fig. 458

### OIL PRESSURE SWITCH-Fig. 458

U. L. Approved

Use with lockoff valve to shut off fuel to carburetor when oil pressure drops below safe limit.



### PERKINS MARINE LAMP & HARDWARE CORP.



Cast Bronze Housing — With "Kwick Klean" Filter — Elements And Corprene Gaskets — For Gasoline — Diesel Fuel — Lubricating Oil — Air — Water

The filter elements used are equivalent to 300 mesh screen cloth and are guaranteed to strain water from gasoline. They have a high flow rate, long life and are easy to clean. They can also be replaced in a few minutes by the removal of one nut. A soldering iron is not necessary. The special highly engineered filter element we supply is not ordinary wire mesh but a wound microcarbon ribbon, phenolic resin impregnated. Easily cleaned by reverse flow or back flushing of compressed air.

Size No.	Complete Each	Spare Elements Each	Length Overall Inches	Diam. Inches	For Pipe Inches	Weight Pounds
1-A	\$21,00	\$1.00	5-1/2	2-3/8	1/4	3-3/4
1-B	21.00	1.00	5-1/2	2-3/8	3/8	3-3/4
1-1/2-A	30.00	1.10	6-1/4	3-1/8	3/8	5-1/2
1-1/2-8	30.00	1.10	6-1/4	3-1/8	1/2	5-1/2



Cast Bronze with Mounting Bracket — Brass Bowl — "Kwick Klean" Filter Element

Tapped For Pipe Inches	Length Overall Inches	Width Overall Inches	Weight Pounds
3/8	4	3-1/4	1-1/2
	Tapped For Pipe Inches	Tapped Length For Pipe Overall Inches Inches	Tapped Length Width For Pipe Overall Inches Inches Inches

#### INTAKE WATER STRAINER-Fig. 493-A

Cast Bronze — Stainless Steel Strainer — Transparent Lucite Cylinder

No.	Pipe Size Inches	Complete Each	Size Cylinder Inches	Height Inches	Width Overall Inches	Weight Pounds
0	3/8	\$20.50	2-1/2×2-3/4	4-1/4	3-1/4	1-5/8
00	1/2	20.50	2-1/2×2-3/4	4-1/4	3-1/4	1-5/8

#### INTAKE WATER STRAINERS-Fig. 493

Cast Bronze — Stainless Steel Strainer — Transparent Lucite Cylinders — Brass Or Monel Inside Tie Rod

#### Two Bronze Outside Tie Rods

For installation between hull connection and water pump to the engine. Gaskets are corprene, (neoprene and cork) waterproof and resilient.

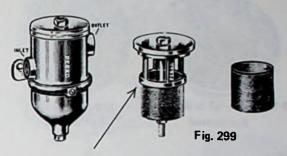
No.	Complete Each	Spare Lucite Cylinders Each	Spare Cylinder Gaskets Each	Spare Strainers Each	With Monel Tie Rod Add Each
1	\$30.00	\$ 5.50	\$.35	\$2.65	\$ 1.75
2	37.80	6.85	.45	4.10	3.75
3	39.50	7.15	.45	4.60	3.95
4	42.00	8.25	.45	5.25	4.15
5	64.00	12.00	.75	6.00	7.25
6	79.00	17.00	.75	8.80	10.00
7	106.00	17.00	.75	8.80	10.00

Spare Nylon Wing Nut Gaskets

Nos. 1 Thru 4...... \$.35 each. Nos. 5, 6, 7..... \$.50 each.

No.	Pipe Size Inches	Size Cylinder Inches	Height Inches	Width Overall Inches	Weight Pounds
1	1/2	3-1/2×4	5-3/4	4-1/2	3-3/4
2	3/4	4-1/2×5	7-3/8	5-1/4	5
3	1	4-1/2×5-1/2	8-1/8	5-1/2	5-1/2
4	1-1/4	4-1/2×6	8-3/4	5-1/2	5-3/4
(5)	1-1/2	6 x8	11-1/2	7	10-1/2
6	2	6 x12	16	7-1/4	12-3/4
7	2-1/2	6 x12	16	7.1/2	17

Height does not include top nut or drain plug.



Improvement — Threaded here instead of at top flange. This prevents passage of foreign matter out of lower chamber.



Fig. 303



Fig. 493-A



Fig. 493

# PERKINS MARINE LAMP & DARDWARE GORP



1-1/4 and 1-1/2 Inch Sizes
Are Slotted



Other Sizes are Not Slotted



Fig. 528



Fig. 526



Fig. 527



Fig. 419



Fig. 1248

#### PIPE DECK PLATES-Fig. 528

Cast Bronze - With Key - I.P.S. Thread

Flange crowned with bevelled edge, no cutout necessary.

Unmarked or marked "GAS", "FUEL" or "WATER" in flange, all sizes except 3/4 inch. No "WATER" in 1 inch size.

Marking must be specified otherwise unmarked will be shipped.

Pipe Size Inches	Machine Finish Complete Each	Polished Chromium Plated Complete Each	Keys Only Each	Outside Diam. Plate Inches	Standard Package	Weight Pounds
• 3/4	\$ 3.90	\$ 5.80	\$ .25	2-5/8	5	1/2
*1	4.50	6.30	.25	2-7/8	5	5/8
*1-1/4	5.70	7.70	.25	3-5/16	5	7/8
*1-1/2	6.70	8.75	.25	3-5/8	5	1
*2	10.50	13.00	.35	4-1/4	5	1-1/2
2-1/2	14.00	16.50	.55	4-5/8	1	2
3	19.00	21.50	.65	5-3/8	1	2-1/2

Caps only, price is 50% of complete plate. \*Supplied with new key Fig. 1248.

#### REGULAR DECK PLATES-Fig. 526

Cast Bronze - With Key

Diam. Opening Inches	Machine Finish Complete Each	Polished Chromium Plated Complete Each	Keys Only Each	Outside Diam. Plate Inches	Standard Package	Weight Pounds
*1	\$ 3.95	\$ 5.65	\$ .25	2-1/2	5	1/3
*1-1/2	4.95	6.90	.25	3-3/16	5	3/4
•2 •	5.80	8.00	.35	3-5/8	5	3/4
*2-1/2	7.50	10.00	.35	4-1/2	1	1
3	8.60	12.70	.75	4-7/8	1	1-1/2
3-1/2	13.00	15.00	.85	5-1/2	1	1-3/4
4	13.25	16.50	.85	5-3/4	1	2
5	19.00	22.50	1.00	7-1/16	1	2-3/4
6	26.50	34.00	1,85	8-1/4	1	5
8	43.00	47.50	2.65	10-1/4	1	7

Caps only, price is 50% of complete plate. \*Supplied with new key Fig. 1248.

#### **VENTILATOR DECK PLATES-Fig. 527**

Cast Bronze - Screw Type

Diameter Opening Inches	Machine Finish Each	Polished Bronze Each	Chromium Plated Each	Diameter Plate Inches	Weight Pounds
•2	\$ 7.80	\$10.50	\$11.00	3-5/8	3/4
*2-1/2	9.50	12.50	13.25	4-1/2	1-1/4
3	12.00	14.00	16.00	4-7/8	1-5/8
3-1/2	13,00	17.50	18.50	5-1/2	2
4	16.50	21.00	22.50	5-3/4	2-1/2
5	21.00	26.50	28.00	7-1/16	3-1/2
6	33.50	40.00	42.00	8-1/4	6-1/4
8	50.00	56.00	58.00	10-1/4	8-1/2

\*

Complete with key and extra ring for cowl. \*Supplied with new key Fig. 1248.

#### SWIVEL DECK PLATES-Fig. 419

Cast Bronze - For Cowl Ventilators

	For Size Venti- lator Inches	Open- ing in Base Inches	Machine Finish Each
	3	2-1/4	\$ 9.50
	4	3-1/2	13.00
	5	4-1/2	16.75
-	6	5	24.00
	8	7	31.00

Permits cowl to be turned to any direction.

#### DECK PLATE KEYS-Fig. 1248

Zamak Die Casting - Natural Finish

These more efficient keys are supplied with certain sizes of deck plates as indicated above. They are very strong and provide much greater leverage.

See Figs. 526 and 528 for Size and Price.



#### GAS TANK CAP-Fig. 1245

With Deck Flange And 15 Inches Of Bead Chain - Zamak Die Castings - Chromium Plated

Each	Threaded for Pipe Inches	Height Overall Inches	Diam. Deck Flange Inches	For Screw No.	Weight Ounces
\$2.75	1-1/2	1-1/8	3-1/8	7	9-1/2
Spare o	aps only with	h chain, \$2	00 each.		

Standard Package, 5 Pieces.

#### GAS TANK CAP - Fig. 520

#### Cast Bronze - Chromium Plated

No.	Each	Threaded for Pipe Inches	Height Overall Inches	Diam. Deck FLange Inches	Screw No.	Weight Ounces
1 2	\$ 8.40 10.75	1-1/2 2	13/16 13/16	3-1/4 3-7/8	8	9-1/2 15

Standard Package, 5 Pieces.

### GAS TANK FILLER WITH THREADED CAP—Fig. 1251 Zamak Die Casting — Chromium Plated

No.	Each	Inside Diameter Neck Inches	For Hose Inches	Length Neck Inches	Height Overall Inches	Weight Pounds
1	\$4.50	1-3/8	1-1/2	2-7/8	4-1/4	1-1/8
2	4.50	1-5/8	1-7/8	3-1/8	4-1/4	1-1/4
Chair	n is atta	ched to inside	tube.			

### FUEL TANK FILLER WITH SPLASH GUARD—Fig. 1276 Zamak Die Casting — Chromium Plated

Splash guard directs spilled fuel over the side. Cap is fitted with 15 inches of bead chain which runs through filler pipe.

No.	Each	Inside Diam. Neck Inches	For Hose Inches	Length Neck Inches	Flange Dimensions Inches	Weight Pounds
1	\$5.50	1-3/8	1-1/2	2-7/8	4x4	1-1/4
2	5.50	1-11/16	1-7/8	3-1/8	4×4	1-5/8
Chai	in is atta	ched to insid	de tube.			

#### NEW FUEL TANK FILLER-Fig. 1210

Flush Deck Plate Type — With Key — Zamak Die Casting — Chromium Plated

Cap with holes and slot for key, screw driver or large coin. Cap has beaded safety chain.

Each	Inside Diameter Neck Inches	For Hose Inches	Length Neck Inches	Diameter Flange Inches	Weight Ounces
\$4.20	1-5/8	1-7/8	3-1/8	3-1/8	15

#### OUTBOARD GAS TANK CLAMPS-Fig. 1275

#### Zamak Die Casting

Made to fit most gas tanks now in use, by turning the top portion 180 degrees it will fit tanks with the seam folded either vertically or horizontally.

Each	Length	Width	Weight
	Inches	Inches	Ounces
\$.75	1-1/2	1	2

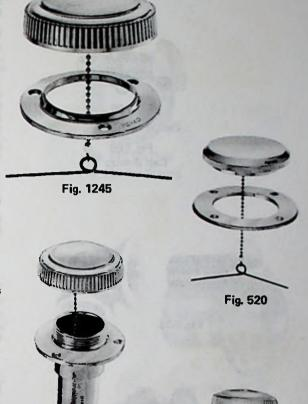




Fig. 1276



Fig. 1210

Fig. 1251



Fig. 1275

## PERKINS MARINE LAMP & DARDWARE GORP;



Fig. 506
Zamak Die Casting

Fig. 509 Cast Bronze

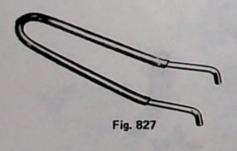




Fig. 503



Fig. 515






Fig. 826

#### GAS TANK VENTS-Figs. 506 & 509

Natural or Chromium Plated Finish — With Copper Wire 30 Mesh Screening

Natural finish is desirable when fitting is to be painted to match color of hull or transom.

Fig.	Size No.	Natural Finish Each	Chromium Plated Each	Pipe Size Inches	Hose Size Inches	Max. Wood Thickness Inches	Weight Ounces
506		\$1.50	\$1.75	3/8	9/16	1	2
509	1	2.75	3.60	3/8	9/16	1	4
509	2	3.25	4.50	1/2	5/8	7/8	6

Standard Package, 10 Pieces.

#### GAS TANK VENTS-Fig. 503

Cast Bronze — With Flanged Elbow — With Copper Wire 30 Mesh Screening

No.	Plain Each	Chromium Plated Each	Neck Pipe Size Inches	Elbow Pipe Size Inches	Max. Wood Thickness Inches	Weight Ounces
1	\$3.30	\$4.10	3/8	3/8×3/8	1	5-1/2
2	3.30	4.10	3/8	3/8×1/2	1	5-1/2
3	3.90	5.25	1/2	1/2×1/2	7/8	6

Standard Package, 5 Pieces.

#### GAS TANK VENTS-Fig. 515

Cast Bronze - With Copper 30 Mesh Screening

No. 1 2	Natural Finish Each \$2.75 3.25	Chromium Plated Each \$3.75 4.50	Pipe Size Inches	Max. Wood Thickness Inches 7/8	Weight Ounces 3-3/4 5-1/4
	lard Package	4.50	1/2	7/8	5-17-4

#### DECK PLATE KEY-Fig. 827

Stainless Steel

Will fit various sizes of deck plates up to 3 inches.

Each	Length Overall Inches	Diameter Metal Inches	Weight Ounces
\$1.10	5-3/4	3/16	1-3/4
Standard Package	10 Pieses		

#### DECK PLATE KEY-Fig. 826

Cast Bronze — Adjustable to all sizes of Deck Plates — Improved Unbreakable Pins — Heavy Duty

Will fit all sizes of deck plates up to 8 inch diameter, making it unnecessary to have separate keys for each plate.

Weight Pounds

Each	Length Overall Inches	
\$3.60	8-1/2	

Standard Package, 5 Pieces.



### PERKINS MARINE LAMP & HARDWARE CORP.

#### EXHAUST FLANGES—Figs. 214 & 738

**Cast Bronze** 

Fig. 214 for Pipe

Size Inches	Plain Each	Chromium Plated Each	Inside Diameter Inches	Outside Diameter Inches	Weight Pounds
1-1/2 2 2-1/2 3 3-1/2	\$2.20 2.65 3.25 4.15 4.30	\$3.00 3.70 4.50 5.20 5.40	1-7/8 2-13/32 2-29/32 3-17/32 4-1/32	3-1/4 4 4-1/2 5-1/2 6	1/8 1/3 1/2 3/4
Fig. 73	8 for Tul	oing			
2 2-1/2 3 3-1/2 4 5 6 8	\$2.65 3.25 4.15 4.25 4.25 6.00 8.65 9.80	\$ 3.70 4.50 5.20 5.35 5.35 7.20 10.20 14.00	2-1/16 2-9/16 3-1/16 3-9/16 4-1/16 5-1/16 6-1/16 8-1/16	4 4-1/2 5 5-1/2 6 7-1/16 8-1/16 10-1/16	1/3 1/2 5/8 3/4 3/4 1 1-3/8 1-7/8



With "No Stain" Collar - Cast Bronze - For Hose

A desirable exhaust fitting for small engines. The outside diameter of the neck is for 1-7/8 inch hose which fits over 1-1/2 inch pipe. The collar extends 7/8 inches beyond the transom. This helps to prevent stain from exhaust drip.

Plain Each	Chrome Plated Each	Length Overall Inches	Inside Diameter Inches	Diameter Flange Inches	Weight Pounds
\$4.80	\$7.00	3-1/4	1-9/16	3-1/2	1-1/8

### STAINLESS STEEL "SURE-TITE" MARINE HOSE CLAMPS-Fig. 6400

No Rivets - Welded

HIGH SPEED — Goes on with hose in position . . . safety collar on screw keeps screw driver from slipping. HIGH POWER — Gear-drive principle assure positive, leak-proof seal under all conditions.

Part			hes	Clamp D	ies	Вох	Weight Per 100 in
Number	Each	From	To	Min.	Max.	Quantity	Pounds
4	\$.45	1/4	5/8	3/8	11/16	10	2
10	.55	3/8	5/8	5/8	1-1/16	10	6
12	.55	5/8	3/4	11/16	1-1/4	10	6
16	.55	3/4	1	13/16	1-1/2	10	7
*20	.55	1	1-1/4	13/16	1-3/4	10	7
*28	.55	1-1/4	1-3/4	1-5/16	2-1/4	10	8
*36	.60	1-3/4	2-1/4	1-13/16	2-3/4	10	9
44	.60	2-1/4	2-3/4	2-5/16	3-1/4	10	9
52	.62	3	3-1/4	2-13/16	3-3/4	10	11
56	.62	3-1/4	3-1/2	3-1/16	4	10	11
64	.65	3-1/2	4	3-9/16	4-1/2	10	12

<sup>\*</sup>The most popular stock sizes.

#### COCKPIT SCUPPER-Fig. 142

Cast Bronze - With Rubber Ball Back Water Check

Expecially needed in sailboats when outlet is below the waterline. With key for removing cap.

Angle of outlet is 45 degrees.

No.	Plain Each	Chromium Plated Each	Diameter Flange Inches	Diameter Grate Inches	For Diam. Hose Inches	Weight Pounds
1	\$ 8.50	\$10.75	3-1/4	1-13/16	1	1-1/4
2	12.25	14.75	3-3/4	2-1/4	1-1/2	2



Fig. 214 for Pipe Fig. 738 for Tubing




Fig. 755

Fig. 6400
100% ALL 18-8 STAINLESS STEEL BAND.
HOUSING AND SCREW.





## erkins marine lamp & Hardware Gorp;

#### **ELECTROLYSIS COLLARS-Fig. 252**

Streamlined Zinc Die Casting - Precision Made And Balanced - For Shaft - Silicon Bronze Bolts And Nuts

The electrolysis collar is the least expensive way of protecting the most expensive parts of any boat against electrolytic action. It is a precision made collar of pure zinc designed to fit properly on any propeller shaft regardless of the shaft R.P.M. These collars can be easily and almost instantly installed by anyone. They are doweled, so the two halves will always locate themselves. These collars not only protect vital underwater fittings such as propellers, struts, shafts, strut bolts, but stop pitting of all underwater fastenings.

Sizes No. 1 thru 5 have 2 bolts, larger sizes 4 bolts.

No.	Each	Shaft Size Inches	Length Overall Inches	Diam. Overall Inches	Standard Package	Weight Pounds
1	\$1.75	3/4	2	2	10	3/4
2	1.75	7/8	2	2	10	3/4
3	1.85	1	2-1/4	2-1/4	10	1-1/8
4	1.85	1-1/8	2-1/4	2-1/4	10	1-1/8
5	1.85	1-1/4	2-1/4	2-1/4	10	1-1/8
6	2.40	1-3/8	2-3/4	2-1/2	10	1-3/8
7	2.40	1-1/2	2-3/4	2-1/2	10	1-3/8
8	3.20	1-3/4	2-7/8	3-1/4	5	2-1/2
9	3.20	2	2-7/8	3-1/4	5	2-1/2






Fig. 253

#### **ELECTROYLSIS COLLARS-Fig. 253**

Zinc Sand Castings - Heavy Duty Commercial Type - For Shaft

9-A	\$5.75	2-1/4	1-3/4	5	4-3/4
10	5.50	2-1/2	1-3/4	5	4
11		3	1-3/4	5	4



Fig. 407

#### **ELECTROLYSIS ELIMINATORS—Fig. 407**

For Rudders

For Hull

Zinc Die Castings

Smooth Zinc Die Castings - Silicon Bronze Flush Bolts And Nuts

No.	Per Set as Illustrated	Diameter Inches	Thickness Each Half Inches	Length Bolt Inches	Standard Package	Weight Complete Pounds
2	\$1.80	2-7/8	5/8	1-1/2	10	1
→3	4.50	5	5/8	2	5	3





Depth Inches Length Inches No. Each Weight \$ .75 1.45 1-3/4 2-1/8 6-1/2 oz. 10 10 5/8



Fig. 247

#### **ELECTROLYSIS ELIMINATORS—Fig. 247** For Hull

ELECTROYLSIS ELIMINATORS—Fig. 244

Zinc Die Castings

Each \$1.10	Length	Width	Thickness	Standard	Weight
	Inches	Inches	Inches	Package	Ounces
	4-3/4	2	3/4	10	12
\$1.10	4-3/4	2	3/4	10	12



# PERKINS MARINE LAMP & HARDWARE GORP.

#### ELECTROLYSIS ELIMINATORS—Fig. 345

Die Cast Zinc - For Hull

Each	Length	Width Inches	Thickness Inches	Weight Pounds
\$2.45	6-1/4	2-3/4	5/8	2-1/4
Standard	Package, 5 P	ieces.		

#### **ELECTROLYSIS ELIMINATORS-Fig. 254**

For Marine Engines - Pure Zinc With Forged Bronze Plug

No.	Complete Each	Spare Zincs Each	Plug I.P.S. Inches	Zinc Dimensions Inches	Weight Ounces
1	\$1.70	\$ .70	3/8	3/8x1-3/4	2
2	2.10	.90	1/2	5/8x2	4-1/2
3	2.65	1.10	3/4	3/4×2	7
4	2.90	1.30	3/4	3/4x3-1/4	8-1/2
Stand	lard Package.	5 Pieces	per size.		

#### BOAT HOOKS-Fig. 224

Ball Points - Galvanized Malleable Iron

Size No.	Each	Pole Inches		Lengi Inch	th		ight ices
4	\$2.40	1-1/4		8-1/-	4	1	2
5	3.30	1-1/2		9-3/	8	1	8
	- Pole end is ith surface of p		by	outside	diameter	to	fit

#### **BOAT HOOK HOLDERS-Fig. 492**

18-8 Stainless Steel - Polished

Will accommodate poles up to 1-1/2 inch in diameter, and hold them firmly in place.

Per Pair	Length Inches	Width Inches	For Screw No.	Packed Per Box	Weight Ounces
\$1.20	3-1/2	1	6	10 pr.	1-1/2

#### "HOLDALL" SPRING CLAMPS-Fig. 502

18-8 Stainless Steel - Polished

Excellent for stowing fishing rods, boat hooks, oars, swab, broom, flashlight, flagstaff, pump, etc.

No.	Per Pair	Adjust- ability Inches	From Wall Inches	Width of Metal Inches	For Screw No.	Per Pair Ounces
1	\$ .90	5/8 to 1-1/4	1-1/2	1/2	6	2
2	1.05	1 to 1-3/4	2-1/4	5/8	6	2-1/2
Stan	dard Pack	age, 10 Pair Pe	r Size.			

#### "HOLDALL" SPRING HOLDERS-Fig. 525

No. 316 Stainless Steel - Non-Corrosive Stainless Steel Spring - Stainless Steel Rivet

These are especially made for marine use. Not to be confused with the ordinary hardware store variety.

Each	Spread Inches	Length From Wall Inches	Weight Ounces
\$1.05	up to 1-1/4	2-3/8	1
Standard Package,	10 Pieces.		

#### RING BUOY HOLDERS—Fig. 1017

**Cast Bronze** 

Plain Bronze Each \$2.50	Chromium Plated Each \$5.25	Width Mounting Plate Inches 3	Hgt. Over- all Inches 4-1/2	For Screw No.	Wt. Lbs. 1/2
Standard	Package, 5	Pieces.			



Fig. 345



Fig. 254



Fig. 224



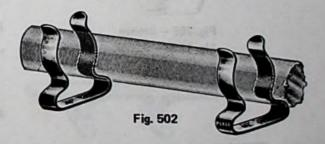




Fig. 525



Fig. 1017

# PERKINS MARINE LAMP & DARDWARE GORP






Fig. 850 — Bronze Fig. 566 — Zamak



Fig. 851 — Bronze Fig. 1250 — Zamak



Fig. 765 — Bronze Fig. 1200 — Zamak



Fig. 766 — Bronze Fig. 1204 — Zamak

#### STREAMLINE CLEATS

Cast Bronze - Chromium Plated - Fig. 850

Length Inches	Each	Size Base Inches	For Diam. Rope Inches	For Screw No.	Packed Per Box	Weight Ounces
3	\$2.50	2-5/8×1-5/16	3/8	8	10	3-1/2
4-1/2	4.00	4-1/4×1-3/4	5/8	10	10	9

#### Zamak Die Castings - Chromium Plated - Fig. 566

Length Inches	Each	Size Base Inches	For Diam. Rope Inches	For Screw No.	Packed Per Box	Weight Ounces
2	\$ .65	2-3/16x1-1/8	5/16	6	10	1-1/2
3	.85	3-1/8 x1-1/2	3/8	8	10	4-1/2
4-1/2	1.35	4-7/16x1-7/8	1/2	10	10	8-1/2
6	2.10	5-1/2 x2	3/4	12	5	13-1/2
7-1/2	5.00	4-3/8 ×2-3/4	1	12	5	26

#### **MODERN DESIGN CLEATS**

Cast Bronze - Chromium Plated - Fig. 851

Length Inches	Each	Size Base Inches	Diam. Rope Inches	For Screw No.	Packed Per Box	Weight Ounces
3	\$2.50	1-7/16x1-3/16	3/8	8	10	2
4-1/2	3.25	1-3/4 x1-1/2	5/8	8	10	5

#### Zamak Die Castings - Chromium Plated - Fig. 1250

Length Inches	Each	Size Base Inches	For Diam. Rope Inches	For Screw No.	Packed Per Box	Weight Ounces
3	\$ .95	1-1/2×1-1/4	3/8	8	10	2
4-1/2	1.45	1-7/8x1-1/2	1/2	8	10	5-1/2
6	2.25	2-1/4x2-1/8	3/4	10	5	10-1/2

#### STURDY CLEATS

Cast Bronze - Chromium Plated - Fig. 765

No.	Length Inches	Each	Size Base Inches	For Rope Inches	For Screw No.	Weight Ounces	
3	5 6-1/2		1-7/16x1 1-3/4 x1-3/16	5/8 3/4	10 10	5 13-1/4	

#### Zamak Die Castings - Chromium Plated - Fig. 1200

No.	Length	Each	Size Base Inches	For Rope Inches	For Screw No.	Weight Ounces
1	2-3/8	\$ .80	7/8 x1/2	3/8	8	1
2	3-1/2	1.00	1-3/16x11/16	1/2	8	2-1/4
3	5	1.50	1-7/16x1	5/8	10	4-3/4
4	6-1/2	2.20	1-3/4 x1-3/16	3/4	10	7
Star	ndard Pa	ackage,	10 Pieces.			

#### STURDY CLEATS WITH STUDS

Studs 1/4"-20x1-1/4" Long — With Nuts and Washers — Cast Bronze — Chromium Plated — Fig. 766

No.	Length Inches	Each	Size Base Inches	For Rope Inches	Weight Ounces
3	5	\$4.50	1-7/16x1	5/8	6-1/2
	6-1/2	5.20	1-3/4 x1-3/16	3/4	9-3/4

Standard Package, 5 Pieces Per Size.

Zam	ak Die Cas	tings —	<b>Chromium Plate</b>	d - Fig. 12	04
No.	Length Inches	Each	Size Base Inches	For Rope Inches	Weight Ounces
2	3-1/2	\$1.45	1-3/16×11/16	1/2	3-1/4
3	5	1.85	1-7/16x1	5/8	7-1/2
4	6-1/2	2.65	1-3/4 x1-3/16	3/4	11-1/2
Stano	lard Packs	no 10 D	ones Per Cin-		



# PERKINS MARINE LAMP & HARDWARE GORP:

#### SOLID BASE BOAT CLEATS-Fig. 544-A

Cast Bronze

Length Inches	Polished Bronze Each	Chromium Plated Each	For Screw No.	Standard Package	Weight Ounces
3	\$2.10	\$2,20	8	10	2-1/2
4	2.50	2.75	10	10	4
5	3.60	3.95	1/4"	10	5-1/2
6	4.30	4.60	1/4"	10	8



#### OPEN BASE BOAT CLEATS-Fig. 544

Galvanized Iron Or Cast Bronze

Length Inches	Cast Iron Each	Polished Bronze Each	Chromium Plated Each	Galv. Weight Pounds
3-1/2	\$ .42			3/16
4	.48	See	Figure	1/4
5	.65		14 A	3/8
6	.90			1/2
8	1.65	\$6.60	\$7.00	1-1/4
10	2.75	11.00	11.50	2-1/4
12	4.10	16.50	17.40	3-3/4
14	6.00			6-1/4



Fig. 544

#### CAST ALUMINUM CLEATS-Fig. 545

Plain Finish

Length Inches	Each	Size Base Inches	Screw No.	Weight Ounces
3	\$ .47	1-1/2x5/8	8	1-1/2
4	.55	1-5/8×3/4	10	2
5	.65	2 x7/8	1/4"	3
6	.90	2-1/4x7/8	1/4"	4
*8	1.15	2-5/8×1-1/8	1/4"	5
10	2.10	3-5/8x1-1/4	5/16"	9
*12	2.60	4 x1-1/2	5/16"	14

<sup>\*</sup>These sizes are open base type. Balance of sizes are solid base type.



Fig. 545



#### **YACHT CLEATS**

Cast Bronze - Fig. 572

Length Inches	Polished Bronze Each	Chromium Plated Each	For Screw No.	Standard Package	Weight Pounds
4-1/2	\$ 4.30	\$ 4.80	10	10	1/2
5-1/2	4.95	5.30	10	5	5/8
6-1/2	6.45	6.85	12	5	3/4
*8	7.30	7.95	1/4"	5	1-1/4
*10	11.60	12.60	5/16"		2
*12	17.20	18.95	5/16"		3

#### Zamak Die Castings - Chromium Plated - Fig. 1188

Length Inches	Each	Width Base Inches	For Screw No.	Standard Package	Weight Ounces
4	\$1.95	1-5/8	10	10	3-1/2
6	2.35	1-3/4	10	10	7-1/2

<sup>\*</sup>These Sizes Are Hollow, Balance Of Sizes Are Solid.



Fig. 572-Bronze Fig. 1188-Zamak

#### CAST ALUMINUM SHIP'S CLEATS-Fig. 530 Plain Finish

Each	Size of Base Inches	Diam. Bolts Inches	Weight Each Pounds
\$ 3.50	4 x2-1/4	1/2	1-1/8
4.65	4-1/2×3	1/2	1-3/4
7.15	6-1/2x2-7/8	5/8	3-1/2
10.75	7 x3-1/4	3/4	4-7/8
	\$ 3.50 4.65 7.15	Each Inches  \$ 3.50 4 x2-1/4 4.65 4-1/2x3 7.15 6-1/2x2-7/8	each Inches Inch



Fig. 530

# PERKINS MARINE LAMP & HARDWARE GORP



Fig. 767 Bronze
Fig. 1292 Zamak



Fig. 852




Fig. 1253



Fig. 546



Fig. 1223



#### "STURDY" CHOCKS

Cast Bronze - Chromium Plated - Fig. 767

Extreme

Per Pair	Overall	Base Inches	Diameter Inches	Screw No.	Per Pair Ounces
\$6.00	4-1/2	1	1/2	10	11
Zamak	Die Castin	g — Chromi	um Plated -	Fig. 1292	
Per Pair	Length Overall Inches	Extreme Width Base Inches	For Rope Diameter Inches	For Screw No.	Weight Per Pair Ounces
\$2.20	4-1/2	1	1/2	10	8
Standar	d Package,	10 Pairs.			
			+		

For

#### MODERN DESIGN BOW CHOCKS—Fig. 852 Cast Bronze — Chromium Plated

Per Pair	Length Overall Inches	Width Base Inches	For Diam. Rope Inches	For Screw No.	Weight Per Pair Ounces
\$6.00	4	15/16	1/2	8	10
Standard	Package,	10 Pairs.			

#### MODERN DESIGN BOW CHOCKS—Fig. 1253 Zamak Die Castings — Chromium Plated

Per Pair	Length Overall Inches	Width Base Inches	For Diam. Rope Inches	For Screw No.	Weight Per Pair Ounces
\$1.85	4	13/16	1/2	10	7
Standard	Package,	10 Pairs.			

### BOW CHOCKS—Fig. 546 Cast Bronze

Standard Package, 5 Pairs.

Lgth.	Polished Bronze Per Pair	Chrome Plated Per Pair	Width Inches	For Diam. Rope Inches	Bronze For Screw No.	Wt. Per Pair Lbs.
3	\$ 3.50	\$ 3.95	5/8	1/2	8	1/4
4	4.50	4.95	3/4	5/8	10	1/2
5	8.50	9.25	7/8	7/8	10	1
6	11.75	12.55	1	1	14	1-1/2
8	16.60	18.00	1-1/4	1-1/8	14	3

### SKENE BOW CHOCKS-Fig. 1223 Zamak Die Casting - Chromium Plated

Base Inches	Rope	Screw No.	Per Pair Ounces
7/8	1/2	8	4
	Inches	Inches Inches 7/8 1/2	7/8 1/2 8

### STRAIGHT STERN CHOCKS—Fig. 119 Cast Bronze

Length Inches 4 5 6	Polished Bronze Each \$3.85 5.10 5.80 9.70	Chrome Plated Each \$ 4.15 5.40 6.10 10.50	Width Inches 7/8 1 1-1/8 1-5/8	For Diam. Rope Inches 3/4 7/8 1 1-1/8	Bronze For Screw No. 8 10 12 14	Wt. Each Lbs. 1/4 1/2 3/4 1-1/2
10 12		10,30	1-3/4 2-5/8	1-1/2 1-3/4	5/16" 3/8"	2-3/4 7-1/2

Standard Package, 4, 5 & 6 inches. 5 Pieces.



### PEBKINS MABINE LAMP & NABOWABE COBP.

#### STREAMLINE CHOCKS-Fig. 1240

For Bow Or Stern — Zamak Die Castings — Chromium Plated

The bow line can pass through these chocks at the usual angle without wear as the vertical part of each jaw is rounded for that purpose.

Per Pair	Length Inches	Extreme Width Inches	For Diameter Rope Inches	For Screw No.	Weight Per Pair Ounces
\$2.00	4	1	1/2	10	3-1/2
Standar	d Package	10 Pairs			



Fig. 1240

### SKENE BOW CHOCKS—Fig. 160 Cast Bronze

Size No.	Polished Bronze Per Pair	Chromium Plated Per Pair	Length Inches	Width Inches	For Diam. Rope Inches	Weight Per Pair Pounds
1	\$ 8.30	\$ 9.25	4-1/2	3/4	5/8	3/4
2	12.50	13.40	5-1/8	1-1/8	3/4	1-1/2
3	24.00	25.00	7-1/4	1-3/8	7/8	4



Fig. 160

#### SKENE STERN CHOCKS-Fig. 161

#### Cast Bronze

Size No.	Polished Bronze Each	Chromium Plated Each	Length Inches	Width Inches	For Diam. Rope Inches	Weight Each Pounds
11	\$ 4.10	\$ 4.80	4	7/8	5/8	1/2
12	8.10	8.90	5-3/4	1-1/4	3/4	1
13	12.00	12.90	7	1-5/8	7/8	2



Fig. 161

#### HAWSE HOLE PLATE-Fig. 752

#### Cast Bronze

Generally used in the covering board or gunwale deck for passing a dock line to a cleat under the deck.

Plain Bronze Each	Chromium Plated Each	Dimensions Overall Inches	Dimensions Inside Inches	Length Spigot Inches	Weight Pounds
\$6.50	\$9.00	4-1/4×6-1/4	2-1/16x4	1-1/16	1-1/4



Fig. 752

### COMBINATION BITT AND ROPE DECK PIPES—Fig. 431 Cast Bronze — With Stainless Steel Cross Pin

No.	Polished Bronze Each	Chromium Plated Each	Size Base Inches	Height Inches	For Diam. Rope Inches	Weight Pounds
2	\$15.00	\$15.60	4-1/4×4-1/4	3-1/2	3/4	1-3/4
3	27.50	28.50	6 x6	5	1	4
4	57.50	60.00	7 x7	6-1/2	1-1/4	12

No. 2 Drilled for 1/4 inch bolt.

No. 3 Drilled for 5/16 inch bolt.

No. 4 Drilled for 1/2 inch bolt.



Fig. 431

#### MOORING BITTS-Fig. 608

Cast Bronze - With Stainless Steel Cross Pin

No.	Polished Bronze Each	Chromium Plated Each	Size Base Inches	Height Inches	For Screw No.	Weight Pounds
1	\$ 7.50	\$ 8.50	3 x3	2-1/2	10	7/8
2	13.40	14,40	4-1/4x4-1/4	3-1/2	1/4"	1-7/8
3	26.00	27.00	6 x6	5	5/16"	4-1/2
4	55.00	58.00	7 x7	6-1/2	1/2"	12



## PERKINS MARINE LAMP & HARDWARE GORP,



Fig. 750



Fig. 742 — Bronze Fig. 757 — Zamak



Fig. 741



Fig. 1246



Fig. 1299



ROPE AND CHAIN DECK PIPE-Fig. 750

For Lightweight Anchors Using Chain — Cast Bronze — Chromium Plated

When lightweight anchors are used a short length of chain is generally shackled to the rope line.

This deck pipe will accommodate 3/4 inch line on a thimble, the shackle and 1/4 inch chain. It has a hook for hanging the chain, the weight of which holds the cover down.

Each	Dimensions of Flange Inches	Dimensions Inside Inches	Height Inches	Weight Pounds
\$15.25	5-1/4×4	3-3/4×2-1/2	1-3/8	2
Spare Co.	ver With Hook	and Chain \$8.75	5.	

#### ROPE DECK PIPE-Figs. 742 and 757

With Hinged Cover - Chromium Plated — Zamak Die Casting or Cast Bronze

Fig. 742	Fig. 757	For Diam.	Inside	Diameter	Bronze	Zamak
Bronze	Zamak	Rope	Diameter	Flange	Weight	Weight
Each	Each	Inches	Inches	Inches	Pounds	Pounds
\$7.50	\$3.10	1	1-3/4	<b>3</b> -3/8	3/4	1/2

#### ROPE DECK PIPES-Fig. 741

Cast Bronze - Chromium Plated

No.	Each	For Diam. Rope Inches	Inside Diam. Inches	Diam. Flange Inches	For Screw No.	Weight Pounds
0	\$ 7.75	5/8	1-1/4	3	8	3/4
1	12.50	3/4 & 1	1-5/8	4-1/4	8	1-5/8
Spare	caps with	Chain, half	of above	prices.		

#### FENDER HOOKS-Fig. 1246

Zamak Die Casting - Chromium Plated

Each	For Rope Diameter Inches	Size Plate Inches	For Screw No.	Weight Ounces
\$.55	3/8	1-3/4×1-1/4	6	1-1/4

#### Standard Package, 20 Pieces.

#### FENDER LOCK-Fig. 1299

Zamak Die Casting - Chromium Plated

Attach and detach fenders instantly, eye is permanently fastened to fender line, it quickly engages the deck flange and stays there until its job is done.

Each	Diameter Flange Inches	I.D. Eye Inches	Weight Ounces
\$.95	1-1/2	3/8	1
Standard Package	10 Pieces		

#### TABLE BRACKETS-Fig. 148

18-8 Stainless Steel - Satin Finish

For removable tables in cabin or cockpit.

A pair of angle brackets attached to table and several pairs of wall plates mounted in cabin and cockpit allows placing of table as desired.

Angle bracket cannot jump out of wall plate when table leg is firmly placed on deck.

Per Set \$5.00	Angle Brackets Only Per Pair \$2.50	Plates Only Per Pair	imensions Angle Bracket Inches	Dimensions Wall Plate Inches	Weight Bracket Ounces	Weight Wall Plate Ounces
Standa	rd Packa	10, 5 Sets.		OO,OAL		

A set consists of 2 brackets and 2 plates.



# PERKINS MARINE LAMP & DARDWARE GORP:

### LADDER HOOKS—Fig. 717 For Folding Boarding Ladders — Cast Bronze

A Inches 6-1/8	B Inches 4	C Inches 2-1/2	D Inches 7/8	Length Curved Arm Inches	Size Plate Inches 2-1/2×3-1/4	Weight Per Set Pounds 2-1/2
	Comple	te			Plates Only	
Polished Bronze Per Set	Bronze Plated		Potish Broni Per P	Ze	hromium Plated Per Pair	
\$21.00	\$21.00 \$23.50		\$6.5	0	\$7.75	

#### LADDER LOCKS-Fig. 669

For Companionway or Upper Berth — Pressure Cast Silicon Bronze

Height Inches	Length Socket Inches	Length Bracket Inches	Weight Per Set Ounces
1-1/4	1	1-3/4	12
Co	mplete	Spare So	ckets Only
Plain Bronze Per Set	Chromium Plated Per Set	Plain Bronze Per Pair	Chromium Plated Per Pair
\$3.50	\$7.00	\$2.00	\$3.00

A set consists of four pieces illustrated. Standard Package, 5 Sets.



Cast Bronze - Stainless Steel Spring

For mounting on hull or transom, folds up out of way when not in use. Spring holds step in position.

Plain Bronze Each	Chromium Plated Each	Size Step Inches	Size Base Inches	Extends Folded Inches	Weight Pounds
\$5.00	\$10.50	4x2	4-1/4×1-3/4	7/8	1-1/8
Standar	d Package, 5	Pieces.			

#### BOARDING STEP-Fig. 351

**Cast Bronze** 

Designed for mounting on transom, permitting easy access to or from the water or for mounting on bulkhead for climbing to the flying bridge.

All high spots are polished.

Plain Bronze Each	Chromium Plated Each	Dimensions Of Step Inches	Dimensions Mounting Bracket Inches	Weight Pounds
\$6.30	\$8.40	6x4-1/4	6x2	1-5/8

#### **BOARDING STEP-Fig. 501**

**Cast Bronze** 

Designed for mounting on transom, permitting easy access to or from the water or for mounting on bulkhead for climbing to the flying bridge.

All high spots are polished

Plain Chromium Dimensions Mounting Bronze Plated Of Step Bracket Weig Each Each Inches Inches Pour	All nigh	shore are bou	Dimensions		
\$10.50 \$15.40 1184-1/2 1182 2-7	Bronze	Plated	Of Step	Mounting Bracket	Weight Pound: 2-7/8


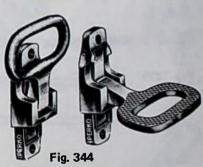


Fig. 717



Fig. 669



FOLDED

**OPEN** 

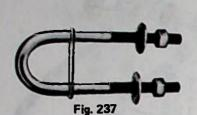


Fig. 351

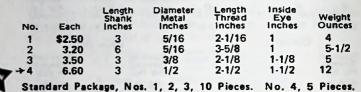


Fig. 501

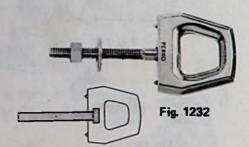
# PERKINS MARINE LAMP & DARDWARE CORP,

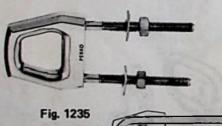


### BOW EYES—Fig. 237 18-8 Stainless Steel — Polished

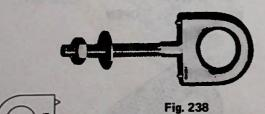


\*











#### BOW EYES-Fig. 1232

Die Cast Zamak Eye - Chromium Plated - Forged Steel Shank, Nut and Washer

Eye is die cast around the square head of shank as illustrated. Cannot pull out. Very strong.

No.	Each	Length Shank Inches	Length Thread Inches	Diameter Shank Inches	Eye Inside Inches	Weight Ounces
1	\$1.75	3	2-1/2	3/8	1	10
3	1.80	3	2-1/2	1/2	1	10-1/2

Standard Package, 10 Pieces Per Size.

#### BOW EYES-Fig. 1235

Die Cast Zamak Eye — Chromium Plated — Forged Steel Shanks, Nut and Washer — Shanks Are One Continuous "U" Bolt Cast Inside Eye

-\*-

No. 1	Each \$1.90	Length Shank Inches	Leng Threa Inche 2-3/	es es	Diameter Shank Inches 5/16	Inside Eye Inches	Weight Ounces 11
Note	illustra	tion o	f "U"	bolt	which	provides	greater

Standard Package, 10 Pieces.

#### BOW EYES-Fig. 238

Cast Bronze - Steel Shank

Bronze eye is cast around the square head of shank as illustrated. Strength has been greatly improved.

Nickel Plated Bronze Each \$3.25	Chromium Piated Each \$4.15	I.D. Eye Inches	Length Shank Inches	Diameter Shank Inches 3/8	Length Thread Inches 2-1/2	Weight Ounces
Standa	rd Package,	10 Piece	_	40		

#### BOW EYES-Fig. 239

**Drop Forged Bronze** — Extra Strong Shank

No.	Duil Bronze Each	Chromium Plated Each	I.D. Eye Inches	Lgth. Shank Inches	Diam. Shank Inches	Weight Ounces
1 2	\$2.65 3.60	\$3.10 4.10	1	3-1/8	3/8 3/8	5-1/2 7

Standard Package, 10 Pieces.




### PERKINS MARINE LAMP & DARDWARE CORP.

#### NEW TRANSOM EYES—Fig. 236 18-8 Stainless Steel — Polished

For use as towing or lashing eye, has heavy gauge stainless steel finishing plate, stainless steel nuts and washers.

No.	Each	Diameter Metal Inches	Length Shank Inches	Inside Eye Inches	Dimensions Plate Inches	Weight Ounces
1	\$2.75	5/16	3	1	3x1-3/4	6
3	3.50	3/8	3	1-1/8	3x1-3/4	10
4	7.00	1/2	3-1/2	1-1/2	4x1-3/4	14-1/2



### NEW PAD OR LASHING EYES—Fig. 423 CAST MANGANESE BRONZE

No.	Burnished Each	Polished Chrome Each	Size Plate Inches	Size Eye Inches	Size Bolt Inches	Weight Ounces
1	\$2.25	\$4.25	4x2-1/2	1	1/4	8
2	3.70	6.00	5x3-1/8	1-1/2x1	5/16	14-1/2



#### HEAVY DUTY LIFTING EYES-Figs. 409 & 410

18-8 Stainless Steel - Type No. 304 - Satin Finish - For 5/8" Rod

A good strong eye made to do the job and designed to conform in styling with other fittings on the modern boat.

Fig.	Each	I.D. Eye Inches	O.D. Eye Inches	Weight Ounces
409	\$18.00	1-1/2	2-1/4	17-1/2 17
410	19.25	1-1/2	2-1/4	17





#### ANGULAR KEEL PLATES-Fig. 447

Cast Manganese Bronze - Burnished - For 5/8 Inch Rod

Each	Dimensions Base Inches	For Diam. Bolt Inches	Weight Ounces
\$3.25	3-1/4x1-3/8	1/4	9



#### RING ON PLATE-Fig. 607

Galvanized Drop Forged Steel

No.	Each	Size Ring Inches	Size Plate Inches	For Screw No.	Weight Per 100 Pounds
1	\$1.65	5/16x1-1/2	2-1/8x2-1/8x1/4	12	33
2	2.10	3/8 x2	2-1/8x2-1/8x1/4	. 12	50

rig. 4



Fig. 607

#### RINGS WITH STRAPS—Fig. 1020

Cast Bronze

Plain Bronze Each	Chromium Plated Each	Size Strap Inches	For Screw No.	Weight Ounces
\$1.45	\$3.15	4-1/8x3/4	8	4-1/2



Fig. 1020

# PERKINS MARINE LAMP & HARDWARE GORP,




Fig. 1225



Fig. 1043



Fig. 1044








Fig. 406

#### STEP PLATES-Fig. 1225

Zamak Die Casting – Chromium Plated – With White Moulded Rubber Step Pads

No.	Complete Each	Overall Dimensions Inches	For Screw No.	Weight Ounces
0	\$1.50	8-3/8×2-1/4	6	5
1	1.85	8-3/4x3-1/4	6	8
2	3.75	11-1/2×5-3/4	8	12

Standard Package, Nos. 0 & 1, 10 Pieces. No. 2, 5 Pieces.

#### STEP PLATES-Fig. 1043

Cast Bronze Frame — Chromium Plated — With White Moulded Rubber Step Pads

No.	Complete Each	Overall Dimensions Inches	For Screw No.	Weight Pounds
0	\$3.55	8 x2-1/4	4	1/2
1	6.80	8-3/4x3-1/4	6	3/4
2	10.65	11-1/2x5-3/4	8	1-3/4

Standard Package Nos. 0 and 1, 10 Pieces. No. 2, 5 Pieces.

#### UTILITY RUBBER STEP PLATES-Fig. 1044

Heavy Corrugated — White With Brass, Chromium Plated Frame

No.	Each	Overall Dimensions Inches	Weight Pounds
4	\$ 8.50	10 x 4	3/4
-5	9.50	13 = 5	
-6	<del>- 11.75 -</del>	17_x 6	1-1/2.
7	13.00	18 x 7	2

NEW CURVED REAR VIEW MIRRORS BRASS - CHROMIUM PLATED

DECK MOUNTING—Fig. 401
WINDSHIELD MOUNTING—Fig. 402

Fig.	Each	Width Mirror Inches	Height Mirror Inches	Weight Ounces
401 \$7.00	7 7	3-1/2	12	
402 6.50		3-1/2	9	

CURVED REAR VIEW MIRRORS

Wide Vision - Non-Glare - Lead Backed Glass

WINDSHIELD MOUNTING - ADJUSTABLE - Fig. 400 DECK MOUNTING - CHROMIUM PLATED BASE-Fig. 406

Fig.	Each	Mirror	Mirror Inches	Base Inches	Overall Inches	Weight Ounces
400 406	\$7.00 9.25	11-3/8 12	2-1/2 2-3/4	3-3/4×3/4	4-1/2	1/2 3/4



## PERKINS MARINE LAMP & DARDWARE CORP.

#### BOW HANDLE WITH EYE-Fig. 853

Cast Bronze - Chromium Plated

Length For Weight Ounces Base Deck Inches Screw No. Each 15 \$7.75 7-1/2 1-3/4



#### BOW HANDLE-Fig. 1244

Zamak Die Casting - Chromium Plated

Chromium Plated Each	Length Base Inches	Above Deck Inches	For Screw No.	Weigh Ounce
\$3.85	12	1-3/4	8	13
Standard Pag	kana 5 Piece			



Standard Package, 5 Pieces.

#### BOW HANDLE-Figs. 1221 & 1234 Zamak Die Casting - Chromium Plated

Chromium Plated Each	Length Overall Inches	Above Deck Inches	For Screw No.	Weight Ounces
\$1.75	6-1/2	2	8	5-1/2



Standard Package, 10 Pieces.

#### TRANSOM HANDLE-Fig. 854 Cast Bronze - Chromium Plated

Each	Length Base Inches	Height Above Deck Inches	For Screw No.	Weight Ounces
\$4.00	5-3/4	1-5/8	8	8
Standard	Package, 10 P	ieces.		



#### TRANSOM HANDLE-Fig. 1229 Zamak Die Casting - Chromium Plated

Chromium Plated Each	Length Overall Inches	Length Inside Inches	For Screw No.	Weight Ounces
\$.90	5-1/4	3-1/2	6	2-1/4



Fig. 1229

#### ROUND GRIP TRANSOM HANDLE-Fig. 1231

Zamak Die Casting - Chromium Plated

Standard Package, 10 Pieces

Extra strong for heavy boats. The round grip has no sharp edges and is ample to accommodate a man size hand.

Each \$1.25	Length Overall Inches 6	Length Inside Inches 3-1/2	Height Inside Inches 1-5/16	For Screw No. 10	Weight Ounces 7-1/4
Standa	rd Package,	10 Pieces.			


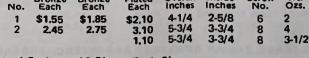


Fig.	No.	Burn. Bronze Each	Polished Bronze Each	Chrome Plated Each	Length Overall Inches	Length Inside Inches	For Screw No.	Wt. Ozs.
775	1	\$1.55	\$1.85	\$2.10	4-1/4	2-5/8	6	2
775	2	2,45	2.75	3.10	5-3/4	3-3/4	8	4
1222				1.10	5-3/4	3-3/4	8	3-1/2







Standard Package, 10 Pieces Each Size.

# PERKINS MARINE LAMP & HARDWARE CORP.









Fig. 1285





Fig. 1228



Fig. 1286

RIBBED SOCKET ROWLOCKS-FIg. 1262

Zamak Die Castings - Quiet Action - With Delrin Bearing in Socket - Long Wear

Between Horns, 1-3/4 Inches - Weight Per Pair, 12 Ounces

Complete Per Pair	Only Per Pair	Sockets Only Per Pair
\$2.20 3.65	\$1.00 1.95	\$1.2 <b>0</b> 1.70
	Per Pair \$2.20	Per Pair Per Pair \$2.20 \$1.00

RIBBED SIDE PLATE ROWLOCKS—Fig. 1263

Zamak Die Castings — With Delrin Bearing in Socket

Between Horns, 1-3/4 Inches — Weight Per Pair, 17 Ounces

	Complete Per Pair	Horns Only Per Pair	Sockets Only Per Pair
Natural Finish Burnished	\$2.50	\$1.00	\$1.50
Chromium Plated	4.50	1.95	2.55

RIBBED SIDE PLATE ROWLOCKS—Fig. 1285

Zamak Die Castings — Delrin Bearing In Socket

Between Horns, 1-3/4 Inches. Weight Per pair, 15 Ounces

	Complete Per Pair	Horns Only Per Pair	Sockets Only Per Pair
Natural Finish Burnished	\$2.25	\$1.00	\$1.25
Chromium Plated	4.10	1.95	2.15

NORTH RIVER ROWLOCKS — Fig. 1227

Zamak Die Casting — With Delrin Bearing in Socket

Between Horns, 1-3/4 Inches — Weight Per Pair, 15 Ounces

	Complete Per Pair	Horns Only Per Pair	Sockets Only Per Pair
Natural Finish Burnished	\$2.40	\$1.20	\$1.20
Chromium Plated	3.85	2.15	1.70

NORTH RIVER ROWLOCKS — Fig. 1228
Zamak Die Casting — With Delrin Bearing in Socket
Between Horns, 1-3/4 Inches — Weight Per Pair, 18 Ounces

	Complete Per Pair	Horns Only Per Pair	Sockets Only Per Pair
Natural Finish Burnished	\$2.70	\$1.20	\$1.50
Chromium Plated	4.70	2.15	2.55

NORTH RIVER ROWLOCKS—Fig. 1286

Zamak Die Castings — Delrin Bearing In Socket

Between Horns, 1-3/4 Inches. Weight Per Pair, 15 Ounces

	Complete	Only	Only
	Per Pair	Per Pair	Per Pair
Natural Finish Burnished	\$2.45	\$1.20	\$1.25
Chromium Plated	4.30	2.15	2.15

NOTE-ALL PERKO ZAMAK ROWLOCKS ARE INTERCHANGEABLE. SHANK IS 1/2 INCH DIAMETER, 1-3/4 INCHES LONG.



## PERKINS MARINE LAMP & HARDWARE CORP.

ROUND ROWLOCK WITH REGULAR SOCKET-Fig. 1267

Zamak Die Castings - Delrin Bearing in Socket - Inside Diameter Horns, 2 Inches - Weight Per Pair, 14 Ounces

	Complete Per Pair	Horns Only Per Pair	Sockets Only Per Pair
Natural Finish Burnished Chromium Plated	\$2.30 3.75	\$1.10 2.05	\$1.20 1.70
Standard Package, 10 Pai	rs.		

7437 364

#### ROUND ROWLOCK WITH FANCY SOCKET-Fig. 1268

Zamak Die Castings - Delrin Bearing in Socket - Inside Diameter Horns, 2 Inches - Weight Per Pair, 18 Ounces

Natural Finish Burnished	Complete Per Pair \$2.60	Only Per Pair \$1.10 2.05	Sockets Only Per Pair \$1.50 2.55
Chromium Plated	4.60	2.05	2.55
Standard Package 10 Pais	•		

And we stone your and the



Zamak Die Castings – Delrin Bearing in Socket – Inside Diameter Horns, 2 Inches – Weight Per Pair, 16 Ounces

	Complete Per Pair	Horns Only Per Pair	Sockets Only Per Pair
Natural Finish Burnished	\$2.35	\$1.10	\$1.25
Chromium Plated	4.20	2.05	2.15
Standard Package, 10 Pa	irs.		

#### RIBBED SOCKET ROWLOCKS-Fig. 638

Galvanized - Cast Iron

Size No.	Complete Per Pair	Horns Only Per Pair	Sockets Only Per Pair	Opening Inches	Weight Per Pair Pounds
0	\$1.70	\$1.05	\$.65	1-3/4	1-1/8
1	1.85	1.20	.65	2	1-1/4

#### STANDARD SOCKET ROWLOCKS-Fig. 639

Galvanized Malleable Iron

	Horns Only Per Pair	Sockets Only Per Pair	Opening Inches	Weight Per Pair Pounds
2.30	\$1.60	\$.70	1-3/4	1-1/8
2.95	2.25	.70	2	1-1/4
	mplete er Pair \$2.30 2.95	er Pair Per Pair \$2.30 \$1.60	omplete Only Only Per Pair Per Pair S2.30 \$1.60 \$.70	mplete Only Only Opening Per Pair Per Pair Inches \$2.30 \$1.60 \$.70 1-3/4

#### BOSTON SIDE PLATE ROWLOCKS-Fig. 646

Galvanized Malleable Iron

Size No.	Complete Per Pair	Horns Only Per Pair	Sockets Only Per Pair	Opening Inches	Weight Per Pair Pounds
0	\$3.55	\$1.75	\$1.80	1-3/4	1-1/4
1 99	3.70	1,90	1.80	2	1-1/2



Fig. 1267



Fig. 1268



Fig. 1269



Fig. 638



Fig. 639





# PERKINS MARINE LAMP & HARDWARE GORP:

### NORTH RIVER ROWLOCKS—Figs. 643 & 644 Galvanized Malleable Iron





Fig. 643



Fig. 644



Fig. 641

#### DAVIS PATTERN ROWLOCKS-Fig. 641

#### Galvanized Malleable Iron

Size No.	Per Pair	Opening Inches	Weight Per Pair Pounds
0	\$4,75	1-3/4	2
1	5.00	2	2



#### Galvanized Malleable Iron

Only D	nside Weight liam. Per Pair nches Pounds
\$.65 2	1-1/8
.65 2	-1/4 1-1/4
	Only D Per Pair In \$.65 2



Fig. 642

#### OAR LEATHERS AND BUTTONS-Fig. 233

#### Russet Leather

No.	Per Pair
1	Complete, Leathers and Buttons \$2.00
2	Leathers Only-7x6-1/2 inches
3	Buttons Only-1/2x13 inches
Sta	dard Package, 10 Pairs.



Fig. 233

# "SAV-OR" COMBINATION OAR SLEEVE AND STOP-Fig. 648 Black Moulded Natural Rubber

An excellent item for adding years of life to a pair of oars plus noiseless operation when fishing. Also serves as a sleeve for outrigger or fishing pole socket.



Fig. 648

Each \$3.50	Length Inches 9	Outside Diameter Inches 1-3/4 to 2	Inside Diameter Inches 1-1/2 to 1-3/4	Weight Ounces 6-1/2



Fig. 1224

#### TRANSOM PLATES-Fig. 1224

#### Zamak Die Castings - Chromium Plated

For outboard motor brackets, saves wear and tear on transom and helps to prevent loss of motor.

No.	Per Pair	Length Overali Inches	Inside Diameter Inches	Weight Per Pair Ounces	Standard Package
1	\$1.30	3-1/2	1-7/8	2-3/4	20
2	2.00	3-1/2	2-1/16	3	20



# PERKINS MARINE LAMP & DARDWARE CORP.

#### "PERKO" RAIL FITTINGS

Cast Bronze - Polished Chromium Plated With Stainless Steel Allen Set Screws - Drilled and Countersunk 1/4"

#### ROUND ANGLE BASE-Fig. 992

Each \$6.60	For Tubing Inches 7/8	Diameter Base Inches 2-5/8	Height Inches 1-3/4	Weight Ounces 8
	angle – 60°	2-3/6	1-3/4	

#### ROUND STRAIGHT BASE-Fig. 973

Tubing Inches	Base Inches	Height Inches	Weight Ounces
7/8	2-5/8	1-5/8	7
	Tubing Inches	Tubing Base Inches Inches	Inches Inches Inches

#### RECTANGULAR ANGLE BASE-Fig. 981

Each	For Tubing Inches	Dimensions Base Inches	Height Inches	Weight
\$6.95	7/8	2-7/8×1-3/4	1-3/4	8
Included	angle – 60°.			

#### RECTANGULAR STRAIGHT BASE-Fig. 977

Each	For Tubing Inches	Dimensions Base Inches	Height Inches	Weight Ounces
\$6.50	7/8	2-3/4×1-3/4	1-5/8	6-1/2

#### ANGLE TEE-Fig. 990

#### Right or Left Hand

Each \$5.75	For Tubing Inches 7/8	Length Inches 2	Height Inches 2-3/16	Weight Ounces 6
	angle - 60°. ecify hand,			

#### STRAIGHT TEE-Fig. 989

Each <b>\$5.75</b>	For Tubing Inches 7/8	Length Inches 2	Height Inches 2	Weight Ounces 6
--------------------	--------------------------------	-----------------------	-----------------------	-----------------------

BOW FORM-Fig. 993 With 3/4" Flag Pole Socket

Each	For Tubing Inches	Width Overall Inches	Angle Degree	Weight Ounces
\$9.50	7/8	4-1/4	110	12-1/2
NOTE -	STANDARD	PACKAGE,	ENTIRE PAGE,	5 PIECES.







Fig. 992



Fig. 977





Fig. 989



# PERKINS MARING LAMP & DARDWARE GORP.







Fig. 1207 End Posts
Fig. 1208 Center Posts







Fig. 432 End Posts
Fig. 432-A Center Posts







Fig. 413 End Posts
Fig. 413-A Center Posts





Fig. 380 End Posts
Fig. 380-A Center Posts

Fig. 1297 End Posts
Fig. 1298 Center Posts





Center Fig. 215 End Posts Fig. 215-A Center Posts

STREAMLINE GRAB RAIL POSTS-Figs. 1207 & 1208

Zamak Die Castings -- Chromium Plated -- For 3/4 Inch O.D. 20 Gauge Brass Tubing

Fig. 1207 1208	Each \$1.30 1.20	Height Overall Inches 1-3/4 1-3/4	Dimensions Base Inches 1-7/8x1-5/8 1-1/2x1-1/8	For Screw No. 10 10	Weight Ounces 6-1/2 5
----------------------	------------------------	---	--	---------------------------------	--------------------------------

Standard Package, 10 Pieces.

#### GRAB RAIL POSTS-Fig. 432 & 432-A

Cast Bronze — Chromium Plated — For 5/8 Inch O.D. 22 Gauge Brass Tubing

Fig.	Each	Height Overall Inches	Dimensions Base Inches	For Screw No.	Weight Ounces
432	\$4.20	1-5/8	2-1/16x1-9/16	6	5
432-A	3.60	1-5/8	1-5/8 ×1-1/4	6	2-3/4
Standar	d Package	a, 5 Pieces.			

#### GRAB RAIL POSTS-Figs. 413 & 413-A

Cast Bronze — Chromium Plated — For 1 Inch O.D. 20 Gauge Brass Tubing

Fig.	Each	Height Overall Inches	Dimensions Base Inches	For Screw No.	Weight Ounces
413	\$6.00	2-1/4	3 x2	8	10
413-A	5.00	2-1/4	2-3/4×1-1/2	8	7-1/4
Standard	Package	. 5 Pieces			

### GRAB RAIL POSTS-Figs. 380 & 380-A Cast Bronze - Hollow - Chromium Plated

No.	Each	Diameter Hole Inches	Height Overall Inches	Diameter Base Inches	Weight Ounces
1	\$6.00	1	3-3/8	2-1/2	10
Stand	lard Packag	e, 5 Pieces	660		0 20 76

### NEW GRAB RAIL POSTS—Figs. 1297 & 1298

Zamak Die Castings - Chromium Plated For 3/4 inch rod or tubing

	Height Overall Inches	Diameter Base Inches	Weight Ounces
\$1.10	1-3/4	1-5/8	2-3/4
Standard Package, 1	O Pieces.		

### GRAB RAIL POSTS-Figs. 215 & 215-A

Cast Bronze — Chromium Plated
For
Diam. Height
Rail Overall

Each	Rail	Overall Inches	of Base Inches	Weight Ounces
64.80	1	1-3/4	3-1/2x5/8	5
Standard	Package, 5 P	ieces.		




### PERKINS MARINE LAMP & DARDWARE GORP,

#### GRAB RAILS-Fig. 936

18-8 Stainless Steel 7/8" Tubing - Chromium Plated Brass Ends - Chromium Plated Cast Bronze Bases - Stainless Steel Screws.

No.	Each	Length Overall Inches	Height Under Tubing Inches	Weight Pounds
1	\$12.90	12	1-1/4	1
2	14.00	18	1-1/4	1-3/8
3	15.35	24	1-1/4	1-3/4
4	17.75	36	1-1/4	2-1/2




#### GRAB RAILS-Fig. 379

Cast Bronze Posts - Brass Tubing - Chromium Plated

No.	Each	Length Between Posts Inches	Diameter Tubing Inches	Diameter Base Inches
1	\$15.50	12	CHICAGO INC.	2-1/2
2	16.80	18	1	2-1/2

Longer Lengths, Add \$3.00 for Each Foot or Fraction Thereof.

NOTE - Lengths longer than these listed above are made to order only and are not returnable. Not supplied in lengths longer than 6 feet.



#### STAINLESS STEEL TUBING-Fig. 916

For Bow, Hand and Grab Rails - 18-8 Non Magnetic -Polished - 7/8" O.D. - .049 Wall

No.	Each	Length Feet	Weight Pounds
1	\$ 9.65	4	1-1/2
2	19.25	8	3
3	28.50	12	4-1/2



Fig. 916

#### BRASS-CHROMIUM PLATED TUBING-Fig. 498

No.	*Each	**Per Inch	Outside Diameter Inches	Length Feet	B & S Gauge
1	\$10.50	S.18	5/8	6	22
2	12.50	.20	3/4	6	20
3	15.00	.24	1	6	20

\*Applies to 6 foot lengths only.

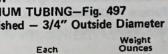
\*\*Applies to lengths less than 6 feet. These are cut to order before plating. Not supplied in lengths longer than 6 feet. Large O.E.M. quantities, price on application.



Fig. 498


#### ANODIZED ALUMINUM TUBING-Fig. 497 For Grab Rails - Polished - 3/4" Outside Diameter

Length Feet Each \$4.50 10 6



#### WOOD RAIL HINGES AND LATCHES-Figs. 180 & 185 Cast Bronze - Chromium Plated - Stainless Steel Pins

Fig. 18	30	Size Rail	Length Overall	Weight
No.	Each	Inches	Inches	Pounds
100	\$11.75	2-3/8x1-3/8	5	3/4
2	12.50	2-7/8×1-1/4	5-1/2	Trans.
Fig. 18	5			
No.	Each	Size Rail Inches	Length Overall Inches	Weight Pounds
1	\$11.00	2-3/8x1-3/8	5	1-1/16
2	12.00	2-7/8×1-1/4	5-1/2	1-1/4



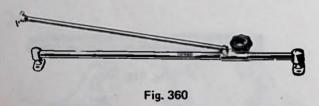


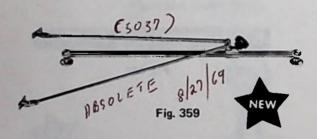



# PERKINS MARINE LAMP & HARDWARE GOR














#### WINDSHIELD ADJUSTERS-Figs. 1290 & 1291

Zamak Die Castings - Chromium Plated

Per Pair	Spare Knobs Each	Length Overall Inches	Length Adjustment Inches	Diam. Knob Inches	Weight Per Pair Pounds
\$8.50	\$ .85	12	9-1/2	1-3/4	1-1/2

NOTE — When ordering 1/2 pair, specify whether for port or starboard side. Illustration is port side.

### WINDSHIELD ADJUSTERS—Fig. 82

**Cast Bronze** 

No.	Polished Bronze Per Pair	Chromium Plated Per Pair	Length Overall Inches	Length Adjustment Inches	Weight Per Pair Pounds
2	\$19.50	\$21.50	9	7	1-3/4
3	23.50	25.50	12	9-1/2	2-3/8

NOTE — When ordering 1/2 pair, specify whether for port or starboard side.

### "SKIPPER" WINDSHIELD ADJUSTER—Fig. 360 Chromium Plated — For Heavy Cruiser Windshields

Enables the skipper to adjust the windshield with one hand without leaving the wheel. The large bakelite knob is used for pushing, pulling, tightening or loosening in one operation.

Each	Length Base Overall Inches	Length Windshield Arm Inches	Length of Adjustment Inches	Weight Pounds
\$17.50	27-1/2	23	22-1/2	3-3/4

Special sizes to order, in manufacturing quantities only. Minimum 100 pieces.

### NEW DOUBLE ARM WINDSHIELD ADJUSTER—Fig. 359 Brass — Chromium Plated — For Heavy Windshields

The arms are double jointed at both ends for attachment and smooth operation of windshield at any practical angle. The large knob is used for pushing, pulling or tightening with one hand.

Each	Length Base Overall Inches	Length Windshield Arm Inches	Length of Adjustment Inches	For Screw No.	Weight Pounds
\$32.00	28	24-1/2	24	8	3-3/4

### IMPROVED WINDSHIELD ADJUSTERS—Fig. 1179 Heavy Pattern — Chromium Plated

Illustration shows swivel base on left side and swinging base on right.

No.	Each	Length Closed Inches	Length Open Inches	Outside Tube Inches	Weight Ounces
1	\$8.25	10	18	1/2	9
2	8.75	12	20	1/2	11

### IMPROVED WINDSHIELD ADJUSTERS—Fig. 1180 Chromium Plated

A powerful non-slip grip keeps this adjuster in desired position.

Each	Length Closed Inches	Length Open Inches	Outside Tube Inches	Weight Ounces	
\$8.50	12	21	1/2	10	



## PEBKINS MARINE LAMP & DARDWARE CORP.

### WINDSHIELD ADJUSTERS—Fig. 1116 Chromium Plated

No.	Each	Length Inches	Diam, Rod Inches	Weight
1	\$6.00	8	3/8	11
2	6.25	10	3/8	12
3	6.50	12	3/8	13

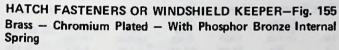
### WINDSHIELD KEEPER OR HATCH FASTENER-Fig. 967 Cast Bronze — Chromium Plated

Set Inches Inches Inc	oft Standard Weight hes Package Ounces 1/4 10 6
-----------------------	---

### WINDSHIELD KEEPER OR HATCH FASTENER-Fig. 697 Chromium Plated

Per Set	Base of Keeper Inches	Base of Plate Inches	Standard Package	Weight Ounces
\$3.35	1-1/2×5/8	1-1/2x3/4	10	3

A set consists of parts illustrated.



This fastener has strong spring action providing quick grip or release and more than adequate holding power.

Each	Length Overall Inches	Size of Mounting Inches	Standard Package	Weight Ounces
\$6.90	3-7/8	1-1/2x9/16	10	3-1/4

### HATCH FASTENER OR WINDSHIELD KEEPER-Fig. 769 Chromium Plated

Each	Dimensions For Each Base Inches	Standard Package	Weight Ounces
\$5.45	1-1/2×5/8	10	4-1/2

### WINDSHIELD MOUNTING BRACKETS—Fig. 1247 Zamak Die Casting — Chromium Plated

These are used to fasten the bottom of plexiglass windshields to the deck.

Each	ength Overall Inches 2-5/8	Size Thread No. 10-32	Depth Thread Inches 3/8	Standard Package 10	Weigh Ounce
------	-------------------------------------	--------------------------------	----------------------------------	---------------------------	----------------



Fig. 1116

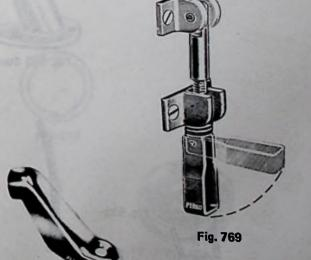






Fig. 1247

Fig. 155



# PERKINS MARINE LAMP & HARDWARE CORP.

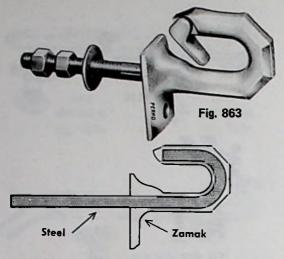




Fig. 861



Bow Fig. 218



Fig. 219



Fig. 220



Stern Fig. 221



Fig. 343 Stern



No. 1 with Straight Blade

#### WATER SKI TOWING HOOK-Fig. 863

For Mounting Through Transom — Zamak Hook — Steel Bolt — All Chromium Plated

Designed for both strength and looks. Zamak is die cast around the steel core as illustrated. Polished chromium plated hook provides a good looking fitting and the steel core provides the necessary strength for enjoyable skiing.

Each	Length Overall Inches	Diameter Bolt Inches	Length Bolt Inches	Length Thread Inches	Weight Ounces
\$2,85	6	5/16	3-1/4	2-1/2	10
Standar	d Package,	5 Pieces.			

#### WATER SKI TOWING HOOK-Fig. 861

Cast Bronze - Chromium Plated

Link prevents tow line from jumping out. This unit also serves as a chock or hook for dock line.

	Length Overali	Width	For	Weight
Each	Inches	Inches	No.	Pounds
\$5.95	3-1/4	1-3/4	12	1/2

Standard Package, 5 Pieces.

#### FLUSH TYPE FLAG POLE SOCKETS—Figs. 218 & 219

Cast Bronze - Chromium Plated

No.	Inside Diam. Inches	Fig. 218 Each	Fig. 219 Each	Diam. Flange Inches	Depth Socket Inches	Weight Ounces
1	3/4	\$2.65	\$2.90	2	1-1/2	4-1/2
2	1	3,40	3.95	2-3/8	1-3/4	5
3	1-1/4	4.00	4.40	2-5/8	2	9
4 *-	1-1/2		6.10	3-1/8	2-3/8	15

Standard Package, 5 Pieces.

### UPRIGHT TYPE FLAG POLE SOCKETS—Figs. 220 & 221 Cast Bronze — Chromium Plated

Weight Ounces Height Inches No. Inches Each Inches 2-1/8 2-1/2 3/4 \$4,10 1-3/4 5-1/4 5.00 5.10 10-3/4 1-1/4 5.80 2-1/8 5.95 2-3/4

Standard Package, 5 Pieces.

# UPRIGHT TYPE FLAG POLE SOCKETS—Fig. 343 Zamak Die Castings — Chromium Plated — Drilled For No. 6 Screw

Each Inside Diam. Base Overall Inches Inches Inches Inches State Overall Inches Inches Inches Inches Overall Inches Ounces St.40 3/4 3x2-1/8 2 4-1/2

Standard Package, 5 Pieces.

Spare Curved Blade .

#### HAND WINDSHIELD WIPERS-Fig. 533

For Straight or Curved Windshields — Stainless Steel Extensible Arm and Blade Holder — Other Parts Chromium Plated — Rustproof — Leakproof — With 12 Inch Blade

The arm is extensible from 9 to 12 inches, spring tension is adjustable for best wiping pressure.

No. 1 Each	No. 2 Each	Overall Inches	Shaft Inches	Handle Inches	Weight Ounces
\$6.85	\$7.50	15 to 18	3/8	2-3/8	8
For thic	kness of wo	od up to 1-1/8	Inches.		
Spare A				\$	2.20 each



# PERKINS MARINE LAMP & HARDWARE CORP.

#### TILLER ROPE GUIDES-Fig. 1256

Zamak Die Casting - Chromium Plated

Each	Size Hole Inches	Size Base Inches	For Screw No.	Weight Ounces	Standard Package
\$ .35	5/16	1-1/4×3/4	6	1/2	25



Fig. 1256

#### TILLER ROPE GUIDES-Fig. 1261

Zamak Die Casting - Chromium Plated

Each	Size Hole Inches	Size Base Inches	For Screw No.	Weight Ounces	Standard Package
\$ .35	5/16	1-1/4x3/4	6	1/2	25



Fig. 1261

#### TILLER ROPE GUIDES-Fig. 1243

Zamak Die Casting – Chromium Plated – With Nylon Sheave

Each	For Diam, Rope Inches	Size Base Inches	Weight Ounces	Standard Package
\$1.10	1/4	$2 \times 3/4$	1-3/4	10

1/4 2 x 3/4 1-3/4 10

Drilled for No. 8 screw



Fig. 1243

#### TILLER ROPE GUIDES-Figs. 229 & 932

**Brass Spring Wire** 

F	ig. 229	F	ig. 932			
Brass Each \$ .07	Chromium Plated Each \$ .10	Brass Each \$ .08	Chromium Plated Each \$ .11	Size Hole Inches 3/8	Length Inches 1-7/16	Weight Ounces 1/3

Standard Package, 50 Pieces



Fig. 229



Fig. 932

#### RINGS-Fig. 417

**Polished Brass** 

No.	Inside Diam. Inches	Thick- ness Inches	Per Dozen	No.	Inside Diam. Inches	Thick- ness Inches	Per Dozen
1 2 3	1/2 3/4 1	1/8 1/8 3/16	\$1.44 1,92 3.12	4 5 6 7	1-1/4 1-1/2 1-3/4 2	3/16 7/32 1/4 1/4	\$3.84 4.80 5.76 8.04



Fig. 417

#### SHEAVES-Fig. 154

White Nylon - Common Bushed

No.	Each	Diam. Inches	Thickness Inches	For Rope inches	Size Pin Inches
20	\$ .15	7/8	3/8	1/4	3/16
27	.25	1-3/4	3/8	1/4	1/4
28	.30	2-5/16	3/8	1/4	1/4





# PERKINS MARINE LAMP & DARDWARE GORP,



Fig. 857



Fig. 1226



Fig. 358





Fig. 732-C



Fig. 754

#### VINYL COVERED TILLER ROPE-Fig. 857

7x8 Aircraft Cable - Very Flexible

The vinyl coating cushions the wires against abrasion and protects them against oils, detergents, alkalies and oxidizing acids.

Outside Diameter Inches	Per 100 Feet	Core Diameter Inches	Breaking Strength Pounds	Weight Per 100 ft. Pounds
3/16	\$13.00	3/32	1000	3

Supplied in 250 foot reels.

#### TILLER ROPE CLAMPS-Fig. 1226

Zamak Die Castings — Brass, Chromium Plated Phillips Head Screws

No.	For Rope Diam. Inches	Natural Finish Each	Chromium Plated Each	Length Inches	Width	Weight Ounces
1	1/8	\$ .24	\$ .36	1-1/8	9/16	3/4
2	3/16	.28	.40	1-1/4	11/16	1

Standard Package, 50 Pieces.

#### TILLER ROPE CLAMPS-Fig. 358

Galvanized Iron Or Bronze

For Rope Diameter Inches	Galv. Each	Plain Bronze Each	Width	Standard Package	Weight Ounces
1/8	\$ .38	\$ .55	3/4	20	1-3/4
3/16	.44				2
1/4	.50	.85	1	10	3
	Diameter Inches 1/8 3/16	Diameter Galv. Each 1/8 \$ .38 3/16 .44	Diameter Galv. Bronze Each 1/8 \$ .38 \$ .55 3/16 .44 .60	Diameter   Galv.   Bronze   Width   Inches   1/8   \$ .38   \$ .55   3/4   3/16   .44   .60   3/4	Diameter   Galv.   Bronze   Width   Standard   Package   1/8   \$.38   \$.55   3/4   20   3/16   .44   .60   3/4   20

NEW STAINLESS STEEL
TILLER ROPE TIGHTENERS—Fig. 732-SS

18-8 S.S. -- Max. Pull 100 Pounds

Each	Normal Length Inches	Length Compressed Inches	Outside Diameter Inches	Weight Ounces
\$ .90	4	5	1	2-1/4

Standard Package, 10 Pieces.

#### STEEL TILLER ROPE TIGHTENERS

Cadmium Plated - Maximum Pull, 100 Pounds

Fig.	Each	Normal Length Inches	Length Compressed Inches	Outside Diameter Inches	Weight Ounces
732-C	\$ .42	4 4-3/4	5	1	3-1/2
754	.33		6-1/2	7/8	3

Standard Package, 25 Pieces.



# PERKINS MARINE LAMP & DARDWARE CORP.

#### EYE STRAPS-Fig. 562

18-8 Stainless Steel

Each	Length Inches	Size Eye Inches	For Screw No.	Weight Ounces	Standard Package
\$ .10	1-5/8	1/4	8	1/8	50



Fig. 562

#### EYE STRAPS-Fig. 1242

#### Zamak Die Casting - Chromium Plated

Each	Length Inches	Size Eye Inches	Stock in Eye Inches	For Screw No.	Weight Ounces	Standard Package
S .17	1-7/8	5/16	1/4	8	1/4	50



Fig. 1242

#### EYE STRAPS-Fig. 881

#### Forged Bronze - Very Strong

No.	Natural Bronze Each	Chromium Plated Each	Length Inches	Size Eye Inches	Stock in Eye Inches	For Screw No.	Wt. Ozs.
0	\$ .55	\$1.05	1-7/8	1/4	1/4	8	1/2
1	.84	1.50	2-1/4	5/16	9/32	10	3/4
2	.90	1.70	2-3/4	1/2	5/16	10	1-1/2
Star	dard Pa	ckage, Nos.	0 and	1, 50 pcs	. No.	2, 25	pcs.



Fig. 881

#### DECK STRAPS-Fig. 882

#### Cast Bronze

No.	Plain Bronze Each	Polished Bronze Each	Chromium Plated Each	Length Inches	Size Eye Inches	Stock in Eye Inches	Wt. Ozs.
1	\$1,10	\$2.30	\$2.50	3-1/2	1/2	5/16	2-1/2
2	1.10	2.30	2.50	4-1/4	9/16	3/8	2-1/2
Stan	dard Pa	ckage N	o 1 25 ne	e No	2. 10 r	ocs.	



Fig. 882

#### FLANGE EYES-Fig. 877

#### Cast Bronze

No.	Plain Bronze Each	Polished Bronze Each	Polished Chromium Plated Each	Size Opening Inches	Size Base Inches	Weight Ounces
1 2	\$ .50 1.00	\$1.68 2.20	\$2.00 2.55	5/8 3/4	2-1/8x 15/16 2-1/4x1-3/16	1 2



#### DECK BLOCKS-Fig. 87

#### Open Pattern - Galvanized Cast Iron - Single

No.	Each	For Diam, Rope Inches	Size of Sheave Inches	Weight Pounds
0	\$ .70	5/16	1-3/8x7/16	3/16
1	.73	3/8	1-1/2x1/2	3/8
3	1.25	1/2	2 ×5/8	13/16




Fig. 87

#### DECK BLOCKS-Fig. 88

#### Open Pattern - Galvanized Cast Iron - Double

No.	Each	For Diam. Rope Inches	Size Sheave Inches
2	\$1.30 2.75	3/8 1/2	1-1/2x1/2
-	2,75	1/2	2 x5/8







Figs. 564 & 565



Figs. 1241 & 1277



Figs. 611 & 634



Figs. 1288 & 1296



Fig. 1255



Fig. 95

#### TILLER ROPE PULLEYS

SWIVEL TYPE WITH WHITE NYLON SHEAVE — FOR TILLER ROPE UP TO 1/4 INCH DIAMETER

STAINLESS STEEL USED IN THESE PULLEYS IS TYPE NO. 304 NON-MAGNETIC 18-8.

IMPROVED SWIVEL EYE PULLEYS — Figs. 564 & 565 All 18-8 Stainless Steel except the sheave which is white nylon.

The Eye, Rivet and Pin have been greatly strengthened.

Fig.	Complete Each	Overall	Overall Inches	Strap Inches	Standard Package	Weight Ounces
564 565	\$1.10 1.20	3 3-3/4	1-3/4 2-5/16	1-5/8 1-5/8	25 25	1-1/2
202	1.20	3.3/4	2-0/10	1-0/0	20	4

Without strap, deduct \$.10 each.

### SWIVEL EYE PULLEY-Figs. 1241 & 1277 Zamak Body, Eye and Strap — Chromium Plated

Fig.	Complete Each	Length Overall Inches	Overall Inches	Length Strap Inches	Standard Package	Weight Ounces
1241	\$1,10	3-1/4	1-3/4	1-7/8	25	3
1277	1.35	4	2-5/16	1-7/8	25	3-1/2

Without strap, deduct \$.17 each.

# IMPROVED SNAP HOOK PULLEYS—Figs. 611 & 634 All 18-8 Stainless Steel except the sheave which is white nylon.

The Hook, Spring, Rivet and Pin are much stronger. The Hook is 1/4" Diameter Stainless Steel.

Fig.	Complete Each	Length Overall Inches	Snap Throat Opening Inches	Overall Inches	Standard Package	Wt. Ozs.
611	\$1.60	3-7/8	1/2	1-3/4	25	2-1/4
634	1.70	4-5/8	1/2	2-5/16	25	2-1/2

#### SNAP HOOK PULLEYS-Figs. 1288 & 1296

#### Zamak Body and Improved Snap - Chromium Plated

The improvement in the snap is an interlocking tongue and body when closed, less chance of hook opening or spreading under strain.

Fig.	Complete Each	Overall	Opening Inches	Diam. Sheave Overall Inches		OZS.
1288	\$1.75	4-1/8	1/2	1-3/4	25	3-1/2
1296	1.95	5	1/2	2-5/16	25	4

#### COAMING PULLEYS-Fig. 1255

Zamak Die Casting – Chromium Plated – White Nylon Sheave

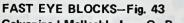
No. 1	Each \$1.25	Diam. Sheave Inches	For Diam. Rope Inches	Dimensions of Plate Inches 3-1/2x1-5/16	Standard Package 25	Weight Ounces
2	1.45	2-3/8	1/4	4-7/8x1-1/4	10	2-1/2

### CHEEK BLOCKS—Fig. 95 Galvanized Cast Iron — Single

Size No.	Each	For Diam. Rope Inches	Size Sheave Inches	Standard Package	Weight Pounds
0	\$1.05	1/4	1-1/8x3/8	10	3/16
1	1.10	5/16	1-3/8x7/16	10	1/4
2	1.25	3/8	1-1/2x1/2		3/8
3	1.80	1/2	2 x5/8		3/4




# PERKINS MARINE LAMP & DARDWARE CORP.



Galva	nized	Malleable	Iron Or	Bronze ~	Single
		Plain	For Diam.	Size	
Size	Galv.	Bronze	Rope	Sheaves	St

Size No.	Galv. Each	Plain Bronze Each	Diam, Rope Inches	Size Sheaves Inches	Standard Package	Weight Pounds Each
1	\$ .43	\$ .83	3/16	3/4x5/16	10	3/32
3 5	.69 .77	1.05 1.90	1/4 5/16	1 x3/8 1-3/8x7/16	10 10	3/16 1/4
7	.93	2.20	3/8	1-1/2×1/2	10	3/8
9	1.25 1.78		7/16 1/2	1-3/4x9/16 2 x5/8		1/2 5/8
13	3.00		5/8	2-1/2×3/4		1-7/16
15	4.45		3/4	3 x7/8		1-5/8



Size No.	Each	For Dlam. Rope Inches	Size Sheaves Inches	Standard Package	Weight Pounds Each
2	\$ .80	3/16	3/4×5/16	10	3/16
	.96	1/4	1 ×3/8	10	1/4
6	1.37	5/16	1-3/8x7/16	10	3/8
8	1.65	3/8	1-1/2x1/2	10	5/8



Galvanized Malleable Iron Or Bronze - Single

Size No.	Galvanized Iron Each	Plain Bronze Each	For Diam. Rope Inches	Diameter Sheave Inches	Standard Package	Weight Per Doz. in Lbs.
0	\$ .49	\$2.05	3/16	1/2	10	1/2
1	.56	2.12	3/16	3/4	10	1-1/4
3	.72	2.75	1/4	1	10	2
5	.99	3.35	5/16	1-3/8	10	2-7/8
7	1.21	3.85	3/8	1-1/2	10	4-7/8

#### SWIVEL EYE BLOCKS-Fig. 101

Galvanized Malleable Iron - Double

Size No.	Each	For Diam. Rope Inches	Diameter Sheave Inches	Standard Package	Per Doz. in Lbs.
00	\$.83	3/16	1/2	10	1-1/16
2	.98 1.20	3/16 1/4	3/4	10 10	2-1/4 3-3/8
6	1.75	5/16	1-3/8	10	4-1/2
8	2.40	3/8	1-1/2	10	-

#### WIRE ROPE PULLEYS-Figs. 194 AND 279

Galvanized Malleable Iron

Fig. 19	94 Single		Cina	
Size No.	Each	For Diam. Rope Inches	Size Sheave Inches	Weight Pounds
1	\$3.25	3/16	2-1/2×3/8	1/2
2	3.90	1/4	3-1/4×1/2	1-1/4
3	6.00	5/16-3/8	4-1/2x5/8	2-1/2

-:-	270	Single
-14	//4	Sinnie

Size No.	Each	For Diam. Rope Inches	Size Sheave Inches	Weight Pound:
10	\$3.25	3/16	2-1/2x3/8	5/8
20	3.90	1/4	3-1/4×1/2	1-1/2
30	6.00	5/16-3/8	4-1/2x9/16	2-1/2

#### Fig. 280 Double - Upright Pattern Only

1 19		- b 3		
110 120 130	\$4.70 5.30 8.70	3/16 1/4 5/16-3/8	2-1/2×3/8 3-1/4×1/2 4-1/2×5/8	1-1/8 2 4-3/4
130	0.70	3/10-3/0	4 1/ ENO/ O	+3/4











Fig. 194 Side Pattern Single



Fig. 279 **Upright Pattern Single** 






Fig. 1249

#### LASHING HOOK-Fig. 1249

For Boat Covers - Zamak Die Casting - Chromium Plated

Chromium Plated Each	Length Overall Inches	Width Overall Inches	Inside Hook Inches	For Screw No.	Standard Package	Weight Ounces
\$ .22	15/16	1/2	1/4	6	50	1/2



### BOAT COVER SOCKETS—Fig. 578 Zamak Die Casting — Chromium Plated

Sockets will accommodate a piece of wood lattice 3/8 inches thick and up to 1-3/4 inches wide.

Per Pair	Length Overall Inches	Size Opening Inches	Width Overall Inches	For Screw No.	Weight Per Pair Ounces
\$ .85	3-1/4	1-7/8×7/16	5/8	8	2

Standard Package, 10 Pairs.



Fig. 395

Nos. 5 and 6

### IMPROVED CONVERTIBLE TOP FITTINGS—Fig. 395 Zamak Die Castings — Chromium Plated

Improvements include more modern design, heavier sections and much better finish.

No.	Each	Item
1	\$1,10	Deck Hinge or Bracket
2	1.00	Socket for 3/8 inch pipe
3	1.00	Socket for 3/4 inch tubing
4	.80	Eye End for 3/4 inch tubing
5	1.45	Slide for 3/8 inch pipe
6	1.45	Slide for 3/4 inch tubing
7	.85	Deck Socket for Brace

Standard Package 10 pieces.

Average Weight — 2 ounces each.

NOTE — We have retooled for these fittings. Interesting prices on application to large quantity users or buyers. State quantity per order and delivery requirements.



Flanged Stud Single Fig. 994 Double Fig. 995





No. 7



Washer Fig. 997

### ALL BRASS CURTAIN FASTENERS Nickel Plated

Stud Fig. 991, has brass 3/8" No. 7 wood screw. Single Studs used with one Fig. 996 and one Fig. 997. Double Studs used with two Fig. 996 and two Fig. 997.

Fig.	Per 100
991	\$36.00
994	27.00
995	30.00
996	·6.00
997	3.00

Standard Package 100 Pieces.



### PERKINS MARINE LAMP & DARDWARE CORF

#### ALL BRASS "DURABLE TYPE" FASTENERS **Nickel Plated**

Stud Fig. 900 has brass 3/8" No. 7 wood screw. Stud Fig. 906 has steel 3/8" No. 7 self-tapping screw. Stud Fig. 917 has brass 8-32 machine screw 3/8" long. For canvas to wood, use Figs. 896, 898 and 900. For canvas to canvas, use Figs. 896, 898, 901 and 907.

Fig.	Per 100
896	\$3.50
898	3.00
900	10.00
901	1.85
906	6.75
907	1.85
917	8.00

Standard Package, 100 Pieces.

#### "LIFT TYPE" ALL BRASS FASTENERS Nickel Plated

Stud Figs. 114 & 115 have brass 3/8 inch No. 8 wood screw. Stud Fig. 156 is tapped for No. 6-32 screw.

Stud Fig. 90 has steel 3/8 inch No. 8 self tapping screw. Single Studs are used with one Fig. 116 and one Fig. 118. Double Studs are used with two Fig. 117 and two Fig. 118.

Fig.	Per 100
60	\$ 7.85
61	23.00
62	2.40
90	8.70
114	10.85
115	12.50
116	11.00
117	12.50
118	3.00
156	23.00

Note - Price of Fig. 156 does not include machine screw, just the tapped stud only.

Standard Package, 100 Pieces.

HAND SCREW DRIVER-Fig. 290 For "Lift Type" Studs - Steel With Wood Handle

Each . . . . . . . . . . . . . . \$6.75

HAND PUNCH-Fig. 285 For "Lift Type" Fasteners - Cast Iron With Steel Cutters Each . . . . . . . . . . . . . . \$12.00

HAND SET TOOL-Fig. 905 For "Durable Type" Buttons and Eyelets - Steel Each . . . . . . . . . . . . . . \$4.50



With Wood Screw With Tapping Screw With Machine Screw Fig. 900 Fig. 906

Fig. 917



STUD With Wood Screw Single Fig. 114 Double Fig. 115



Single Fig. 90



With Tapping Screw For Machine Screw Single Fig. 156



Clinch Stud Single Fig. 60 Double Fig. 61



Clinch Washer Fig. 62



SOCKET Single Fig. 116 Double Fig. 117



Clinch Plate Fig. 118




Fig. 905

# PERKINS MARINE LAMP & HARDWARE CORP.



Fig. 612



Fig. 613



Fig. 1289



Fig. 659



Fig. 1041



Fig. 842



Fig. 1042



Fig. 606

#### FAST EYE BOAT SNAPS-Fig. 612 Galvanized Malleable Iron Or Bronze

Size No.	Galv. Each	Plain Bronze Each	Diam. Eye Inches	Extreme Length Inches	Standard Package	Weight Per 100 Pounds
0	\$ .67	\$ .90	3/8	2-1/16	24	6-1/4
1	.81	1,10	5/8	2-7/8	24	12
2	.98	1.32	3/4	3	24	13-1/2
3	1.18	1.87	3/4	3-7/8	12	24
4	1.48		7/8	4-1/2	12	40
5	1,90		1-1/8	5	12	50
6	2.30		1-1/8	5-1/4	12	68-3/4

#### SWIVEL EYE BOAT SNAPS-Fig. 613 Galvanized Malleable Iron Or Bronze

Size No.	Galv. Each	Plain Bronze Each	Diam. Eye Inches	Extreme Length Inches	Standard Package	Weight Per 100 Pounds
1	\$1.18	\$1.76	9/16	3-1/4	24	12-1/2
2	1.40	2.20	11/16	3-5/8	24	16
3	1.77	3.00	3/4	4-5/8	12	30
4	2.16	1:00	13/16	4-7/8	12	42
5	2,66	and	1-1/16	5-3/4	12	61
		M.				

#### SWIVEL EYE SNAP-Fig. 1289

Zamak Die Castings - Chromium Plated - Stainless Steel

Has an interlocking device on tongue and hook, adding considerable strength.

Each \$1.00	Diam. Eye Inches 5/8	Extreme Length Inches 3	Standard Package 25	Weight Per 100 Pound: 12-1/2
	Eye Inches	Length Inches	Package	Per

#### SWIVEL EYE SNAP-Fig. 659

#### Cast Bronze

Each Inches Inches Package Of	eight unces -1/2
-------------------------------	------------------------

### FAST EYE BABY SNAPS-Figs. 842 & 1041

#### **Cast Brass**

Fig.	Each	Size of Eye Inches	Length Inches	Standard Package	Weight Ounces
842	\$ .35	3/8	1-7/8	50	1/2
1041	.34	5/8×3/16	1-5/8	50	1/2

#### SWIVEL EYE BABY SNAPS-Fig. 1042

Cast	Brass	

Each	Length	of Eye	Standard	Weight
	Inches	Inches	Package	Ounces
\$ .43	2-5/8	3/8	50	1/2

#### SAFETY MOORING HOOKS-Fig. 606

**Drop Forged Steel - Stainless Steel Spring** 

These hooks, although light in design, have exceptional strength.

No.	Galvanized Each	of Eye Inches	Length Overall Inches	Throat Opening Inches	Standard Package	Weight Per 100 in Lbs.
1-1/2	\$ .95 1.30	3/4 1-1/8	4-3/4	3/4 3/4	10 10	25 32
2	3.75	1	5-3/8	13/16	5	100



# PERKINS MARINE LAMP & DARDWARE CORP.

#### WIRE ROPE CLIPS-Fig. 333

#### Malleable Iron Saddle - Steel U-Bolt And Nuts

Size Wire Rope Inches	Cadmium Plated Per 100	Est. Wt. Per 100 in Lbs.	Size Wire Rope Inches	Cadmium Plated Per 100	Est. Wt. Per 100 in Lbs.
1/8 3/16 1/4 5/16	\$18.50 18.50 21.50 22.75	4·1/4 7 14·1/2 16	3/8 1/2 5/8	\$32.85 42.25 56.00	24 37 59

#### AXE BRACKETS-Fig. 325

#### 18-8 Stainless Steel - Polished

A set consists of one blade socket and one handle bracket as illustrated.

Complete Per Set	Blade Sockets Only Each	Handle Brackets Only Each	For Blade Width Inches	Weight Per Set Ounces
\$2.00	\$1.50	\$ .60	6	4-1/2

Standard Package, 10 Sets.



Fig. 333







Galvanized Sheet Metal — With No. 100 Mesh Bronze Removable Strainer

Each	Diam. Top Inches	Height Inches	Capacity Pints	Weight Ounces
\$3.50	8	8-1/2	2	8



Fig. 81

#### BRASS ACORN NUTS-Fig. 465

#### Milled Finish

No.	Size Thread	Plain Each	Brass Each	Plated Each	Hexagon Inches	Weight Ounces
1	8 -32	\$ .11	\$ .17	\$ .32	5/16	1/8
2	1/4 -20	,13		-)	7/16	1/4
3	5/16-18	.45	.58	.75	5/8	5/8
5	3/8 -16	.60			5/8	1
7	1/2 -13	1.00			3/4	2
8	1/2 -13	1.20	1.50	1.70	- 1	2-1/2
9	5/8 -11	1.90	2.40	2.60	1-1/4	5
5124		7	<u> </u>			



Fig. 469

#### BRASS WING NUTS-Fig. 453

#### U. S. S. Thread

For Diam. Bolt Inches	Threads Per Inch	Plain Brass Each	For Diam. Bolt Inches	Threads Per Inch	Plain Brass Each
3/16	24	\$.14	3/8	16	\$ .30
1/4	20	.14	1/2	13	1.00
5/16	18	.20			



rig. 453

#### ASSORTED BRASS PINS - Fig. 1176

No.	Each	Diam. Pin Inches	Length Under Head Inches	Diam. Head Inches	Type Head
1	\$ .40	3/16	5/8	1/4	Flat
2	.40	3/16	3/4	1/4	Flat
4	.48	3/16	1	1/4	Flat
5	.48	1/4	5/8	5/16	Round
6	.50	1/4	3/4	5/16	Flat
7	.53	1/4	7/8	5/16	Flat
8	.58	1/4	1-1/16	5/16	Flat
10	.58	1/4	1-1/4	5/16	Flat
11	.58	5/16	7/8	3/8	Flat
15	.60	5/16	1-1/4	3/8	Flat
16	.60	5/16	1-1/2	3/8	Flat
18	.79	3/8	15/16	7/16	Flat
27	1.20	1/2	1-1/4	5/8	Flat



Fig. 1176





# P



Fig. 314



Fig. 466

#### SHACKLES - Fig. 314

Galvanized Drop Forged Steel Or Bronze - Screw Pin Anchor

Inches Each Each	7
3/16 \$ .63 \$1.50	
1/4 .75 2.10	11
5/16 .82 2.65	20
3/8 .91 3.30	31
7/16 1.15	47
1/2 1.40	68
5/8 2.25	137
3/4 3.05	220
7/8 4.10	320
1 5.70	500

### WIRE ROPE THIMBLES—Fig. 466 Galvanized Steel, Brass Or Stainless Steel

For Size Rope Inches	Galv. Per 100	Brass Each	Stainless Steel Each	Wt. Per 100 in Lbs.
1/8 3/16 1/4 5/16 3/8 1/2 5/8 3/4 7/8	\$12.00 12.00 12.00 14.00 14.00 30.00 45.00 65.00 90.00	\$ .27 .27 .33 .46 .77 1.10	\$ .27 .27 .33 .46 .77 1.10	2-5/8 2-5/8 4-3/8 5-1/2 10-5/8 15-1/2 27-1/2 40 55 79

### CONNECTING OR MISSING LINKS—Fig. 319 Drop Forged Steel — With Interlocking Lugs

Size Inches	Galv. Each	Overall Dimensions Inches	Weight Per 100 Pounds
3/16	\$ .52	1-3/16x 3/4	3-3/4
1/4	.54	1-1/2 x1	7-1/2
5/16	.59	1-3/4 x1-3/16	10-3/4
3/8	.66	2-1/8 x1-3/8	18-3/4
7/16	.86	2-3/8 x1-1/2	38-1/2



Fig. 319



Fig. 785

### LAP LINKS—Fig. 785 Galvanized Wrought Steel

Size Inches	Each	Inside Dimensions of Link Inches	Size Inches	Each	Inside Dimensions of Link Inches
3/16 1/4 5/16	\$ .14 .16 .28	1 x1/2 1-1/2x1/2 1-1/2x7/8	3/8 1/2	\$ .40 .68	1-9/16x13/16 2 x1

"S" HOOKS-Fig. 680
Galvanized Wrought Steel

Nominal Size Inches	Per 100	Length Overall Inches	Weight Per 100 Pounds
3/16 1/4 5/16 3/8	\$ 8.50 11.50 18.00	1-1/2 2 2-1/2	2-3/4 7 14-1/2
3/0	30.00	3	18-3/4






0

## PERKINS MARINE LAMP & NARDWARE CORF

## OPEN TURNBUCKLES— Figs. 390 & 394 Drop Forged Steel — Hot Galvanized

All turnbuckles have right and left hand threads.

Diameter and Take-Up Inches	Fig. 390 Each	Fig. 394 Each	Overall Length Closed Inches	Approx. Weight Pounds
1/4 ×4	\$1.85	\$2.65	7-1/2	3/8
5/16x4-1/2	2.25	2.80	8-1/2	1/2
3/8 x6	2.80	3.60	11	1
1/2 ×6	3.60	4.35	12	1-3/4



No.	Each	Diam. Thread Inches	Length Extended Inches	Takeup Inches	Weight Per 100 in Lbs.
1	\$1.00	1/8	3	3/4	3
2	1.05	5/32	4	1-1/8	6-1/4
3	1,25	3/16	5	1-1/2	11-1/2
4	1.70	1/4	5-3/4	1-7/8	15
5	2.00	5/16	6-7/8	2-1/4	24-1/2
Stand	ard Packao	a 10 Piece			

## PETITE TURNBUCKLES—Fig. 397 Bronze — S.A.E. Threads — Jaw and Eye

No.	Each	Diameter Thread Inches	Length Extended Inches	Take-up Inches	Width Jaws Inches	Weight Per 100 In Pounds
4	\$2.65	1/4	5-3/4	1-7/8	1/4	17
5	3.00	5/16	6-7/8	2-1/4	1/4	26
Stan	dard Pa	ckage, 10	Pieces			

## PETITE TURNBUCKLES—Fig. 398 Bronze — S.A.E. Threads — Jaw and Jaw

No.	Each	Diameter Thread Inches	Length Extended Inches	Takeup Inches	Width Jaws Inches	Weight Per 100 in Lbs.
4	\$3.40	1/4	5-3/4	1-7/8	1/4	19
5	3.85	5/16	6-7/8	2-1/4	1/4	28
Stan	dard Pa	ckage, 10	Pieces.			

## BRONZE RIGGING TURNBUCKLES—Fig. 459 S.A.E. Threads

Size Inches	Plain Each	Jaw Opening Inches	Diam. Pin Inches	Weight Each Pounds
1/4	\$ 5.75	1/4	1/4	3/8
5/16	7.20	5/16	5/16	1/2
3/8	8.65	3/8	3/8	3/4
1/2	16.15	1/2	1/2	1-1/2

HOOK AND EYE



Fig. 390

JAW AND JAW



Fig. 394




Fig. 396

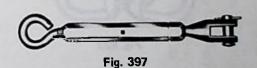




Fig. 398



Fig. 459

Check nuts are not included or available.

# PERKINS MARINE LAMP & HARDWARE GORP.



Fig. 500



With Shoulder - Fig. 523



Fig. 622



Fig. 623



## SCREW EYE BOLTS-Fig. 500 Without Shoulder - Galv. Drop Forged Steel - Large Eye

No.	Size Inches	Each	Inside Diam. Eye Inches	Galv. Weight Per 100 in Lbs.
1	1/4x2	\$ .52	1/2	6
2	5/16x2-1/4	.64	5/8	9
3	3/8x2-1/2	.69	3/4	16
4	1/2×3-1/4	1.00	1	35

#### NUT EYE BOLTS—Fig. 523

Galv. Drop Forged Steel Or Bronze - Large Eye

Sizes are diameter and length of shank.

No. Size Galv. Bronze No. Inches Each I	Eye Per I00 nches in Lbs.
1 1/4 x2 \$ .54 \$1.32	1/2 7
2 1/4 ×4 .64 1.54	1/2 10
3 5/16x2-1/4 .68 1.82	5/8 13
4 5/16×4-1/4 .77 2.05	5/8 17
5 3/8 x2-1/2 .73 2.30 6 3/8 x4-1/2 .93 2.65	3/4 21
6 3/8 x4-1/2 .93 2.65	3/4 27
7 1/2 x3-1/4 1,10	1 45
8 1/2 x6 1.45	65

#### SWIVELS—Fig. 622 Drop Forged Steel

No.	Size Inches	Galv. Each	Length Inches	Width Inside Inches	Weight Each in Lbs.
1	1/4	\$1.98	3-3/8	3/4	1/4
2	5/16	2.10	4-1/8	15/16	3/8
3	3/8	2.50	5-1/4	1-3/8	3/4
4	1/2	3.30	6-3/16	1-1/2	1-1/4

## SWIVEL WITH JAW END-Fig. 623 Drop Forged Steel

No.	Size Inches	Galv. Each	Length inches	Width Between Jaws Inches	Inside of Bail Inches	Weight Each in Lbs.
1	1/4	\$2.50	4	9/16	1-1/8 x 15/16	3/8
2	5/16	2.50	4-1/8	9/16	1-1/4 x1	1/2
3	3/8	3.10	5	5/8	1-5/16x1-1/16	3/4
4	1/2	3.70	6	13/16	1-9/16x1-1/16	1-3/8

## SWIVELS-Fig. 624 Galvanized Malleable Iron Or Bronze

No. 0 1 2 3 4 5	Galv. Each \$ .33 .35 .48 .67 .95 1.25	Plain Bronze Each \$.85 .85	Size Inches 3/16 3/16 1/4 1/4 5/16 3/8	I.D. Eye Inches 1/4 5/16 3/8 7/16 1/2 5/8	Inside Width Swivel Inches 1/4 3/8 7/16 1/2 9/16 3/4	Overall Length Inches 1-5/8 1-3/4 2-1/8 2-1/2 3-1/4 3-1/2	Weight Per 100 in Lbs. 2-3/4 4 7-1/2 10 19-1/2 24-1/2
-----------------------------------	---	---	--	---	---	---	---



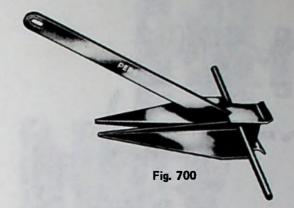
()

(

## EBKINS MABINE LAMP & DABDWABE COBF

"PERKO" ANCHORS-Fig. 700 Hot Galvanized Steel Flukes And Shank Of High Strength Alloy Steel

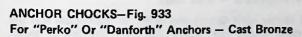
Weight Pounds	Length Overall Inches	Each
4	19	\$11.50
8	24	16.00
13	28-1/2	22.00
22	35	36.00
<b>2</b> 30	37-1/2	46.00



#### NAVY TYPE ANCHORS-Fig. 45 Drop Forged Shank - Galvanized

Each	Weight Pounds	Each
\$ 6.30	20	\$17.00
10,00	25	23.00
13.40	30	26.50
	\$ 6.30 10.00	\$ 6.30 Pounds \$ 6.30 20 10.00 25





Consists of four parts illustrated. Head of shank is held fast by slotted casting and thumb screw.

No. 1 weight per set, 1-3/4 pounds. No. 2 weight per set, 2-1/4 pounds.

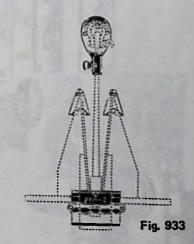
	No. 1		No. 2	
	Plain Bronze	Plain Chromium Plated	Plain Bronze	Plain Chromium Plated
Complete, per set	\$7.80	\$8.60	\$9.00	\$9.80
Shank support only, ea.	3.25	3.60	3.90	4.25
Fluke supports only, pair	2.40	2.75	2.75	3.10
Crown support only, ea.	2.40	2.75	2.75	3.10

Standard Package, 5 Sets.

No. 2 size for anchors 30 lbs. and larger.



Fig. 45



#### DOCK LINE SPRINGS-Fig. 759 Steel - Zinc Plated


A very strong compression spring for dock and mooring lines. It cushions the strain and contributes greatly to the life of the line. Size No. 1 will accommodate 1/2 inch diameter rope, No. 2 for 3/4 inch rope.

No.	Each	Length Overali Inches	Diameter Spring Inches	Olameter Metal Inches	Compression Inches	Weight Pounds
1	\$1.85	10	1-1/2	3/16	4-1/2	7/8
2	5.25	18	2	1/4	8	2.3/4



Fig. 759

## PERKINS MARINE LAMP & DARDWARE GORP,



RIM LATCH SET-Fig. 928

Zamak Die Casting - Chromium Plated - Reversible

With round knob and lever handle, no keys. Locked by thumb bolt inside. Box type strike.

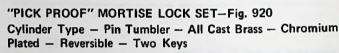
Per Set Inches Dimensions Escutcheon Inches Inches Diameter Knob Inches Ounces S9.50 2-1/8x1-3/4 4-3/8x1-1/4 1-3/4 1-3/8 11

RIM LATCH SET-Fig. 930

Zamak Die Casting - Chromium Plated - Reversible

This is set Fig. 928 but with reversed bevel and flush strike.

Per Set \$9.50 Dimensions of Strike Inches 1-3/4x5/8



A good sturdy lock design and built for marine use and the better class craft. For doors 3/4 to 1-3/8 inches thick. Backset 1-5/8 inches.

Size Size Size Size Diameter Knob Weight Per Set Inches Inches Inches Inches Size Escutcheon Inches Pounds

\$32.00 3x2-1/8 4-1/2x11/16 4x1-3/16 1-9/16 1-1/2

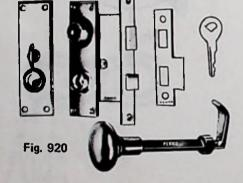


Fig. 960

Fig. 927


MORTISE LOCK SETS-Fig. 927

knob and lever handle, two keys.

Zamak Die Casting — Chromium Plated — Reversible

Five disc tumbler type with dead bolt for inside. With round

For door 1 to 1-5/8 inches thick. Backset 1-3/8 inches.



MORTISE LATCH SETS-Fig. 960

Zamak Die Castings - Chromium Plated - Reversible

Locked by dead bolt inside, no keys, with round knob and lever handle.

For door 1 to 1-5/8 inches thick. Backset 1-3/8 inches

Size Case Per Set Inches \$9.00 2-1/4x1-13/16 Size Facing Inches 3-1/2x13/16 Size Escutcheon inches 4-3/8x1-1/4

Weight Ounces 15



## ERKINS MARINE LAMP & DARDWARE CORP.

#### TUBULAR LATCH SETS-Fig. 567

Brass - For Small Cabin Doors - With Screws - Polished Or Chromium Plated

Polished Brass Each	Chromium Plated Each	For Thickness Doors Inches	Size Escutcheon Inches	Size Knob Inches	Back- set Inches
\$7.00	\$10.50	7/8 to 1-3/8	4x1-1/2	1-7/8	1-1/4



Zamak Die Casting - Chromium Plated - With Sliding Safety Catch

**Dimensions** Without Strike Inches

Weight Ounces 5 2-1/8×1-3/4

\$3,75 Standard Package, 10 Pieces.

Each

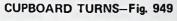


Wrought Brass

Furnished complete with screws.

Polished Chromium Without Plated Each Strike Inches Weight Ounces \$3.10 \$3.95 2-1/4x1-1/2

Standard Package, 10 Pieces.



**Cast Brass** 

No.	Polished Brass Each	Chromium Plated Each	Strike Inches	Weight Ounces
1	\$4.05	\$4.80	1-3/4x1-1/8	4
2	5.00	5.95	2-1/8x1-7/16	7
Stand	ard Package,	10 Pieces.		

NEW HEAVY DUTY CUPBOARD TURNS-Fig. 978

Zamak Die Casting - Chromium Plated

High Quality in Design and Smooth Operation

**Dimensions** Without Strike Inches Weight Ounces Each 5 \$3.75 2-1/8×1-3/4

Standard Package, 10 Pieces.

CUPBOARD CATCHES-Fig. 1102

Die Cast Zamak - Chromium Plated

Without Strike Inches Weight Each 3 \$3,60 1-3/8×1-7/16


Standard Package, 10 Pieces. Supplied complete with flush and 3/8 inch offset strike.

CUPBOARD BOLT-Fig. 1101

Die Cast Zamak - Chromium Plated

Without Strike 1-1/2×1-1/2 \$2.25

Standard Package, 10 Pieces.






Fig. 948




Fig. 1105




Fig. 949




Fig. 978




Fig. 1102




Fig. 1101

## PERKINS MARINE LAMP & HARDWARE CORP.



Fig. 947



Fig. 1053







Fig. 1199





#### BARREL BOLTS-Fig. 947

Cast Bronze

No.	Polished Each	Chromium Plated Each	Length Rod Inches	Without Strike Inches	Weight Ounces
0	\$2.90	\$3.00	2-1/4	1-15/16x1-1/4	3-1/2
1	3.10	3.25	2-3/4	2- 1/2 x1-3/16	4
2	3.25	3.40	3-1/4	2-15/16x1-1/4	4-1/2
3	3.60	3.80	4-1/4	4 x1-3/8	6

Standard Package, 5 Pieces.

## SHIP BOLTS—Fig. 1053 Pressure Cast Silicon Bronze

Pressure Cast Silicon Bronze

Burnished Each	Polished Each	Chromium Plated Each	Without Strike Inches	Weight Ounces
\$2.85	\$3.25	\$3.75	2-3/8×1-1/4	2
Standard F	Package, 5 Pi	eces.		

#### CABIN DOOR HOOKS-Fig. 956

Pressure Cast Silicon Bronze

Lgth. Hook In.	Polished Each	Chromium Plated Each	Wt. Ozs.	Lgth. Hook In.	Polished Each	Chromium Plated Each	Wt. Ozs.
1-1/2	\$1.75	\$1.90	1	3-1/2	\$1.95	\$2.15	2-1/2
2	1.75	1.90	1-1/2	4	2.70	2.90	3
2-1/2	1.80	1.95	1-3/4	5	2.90	3.35	3-1/2
3	1.90	2.05	2	l 6	3,10	3.60	4

Standard Package, 10 Pieces.

#### CABIN DOOR HOOKS-Fig. 957

Double Jointed - Cast Brass

No.	Length Overall Inches	Polished Brass Each	Chromium Plated Each	Weight Ounces
1	2-1/2	\$4.10	\$4.85	2-1/2
2	3-1/2	4.70	5.75	3

Standard Package, 5 Pieces.

#### CABIN DOOR HOOKS-Fig. 1199

Zamak Die Castings - Chromium Plated

No.	Length Hook Inches	Each	Weight Ounces
1	1-3/4	\$1.05	1-1/4
2	2-1/4	1.10	1-3/8
3	3	1.15	1-1/2
4	4	1.20	1-3/4

Standard Package, 20 Pieces.

## MODERN DESIGN CABIN DOOR HOOKS—Fig. 1287 Patent Applied for #75,268

Zamak Die Castings - Chromium Plated

No.	Length Hook Inches	Each	Dimensions Eye Plate Inches	Weight Ounces
1	2	\$1.05	1-1/4×11/16	1-1/4
2	2-1/2	1.10	1-1/4×11/16	1-1/2
3	3	1.15	1-1/4x11/16	1-3/4

Standard Package, 20 Pieces.

#### IMPROVED DOOR STOP AND HOLDER-Fig. 574

Pressure Cast Silicon Bronze

No.	Polished Each	Chromium Plated Each	Length Inches	Diameter Base Inches	Weight Ounces
1	\$6.75	\$7.25	2-3/8	1-3/4	4-1/2
2	7.00	7.50	3-1/4	1-3/4	5-1/4
Stand	ard Package	, 5 Pieces.			



## PERKINS MARINE LAMP & HARDWARE GORP.=

#### DOOR STOP-Fig. 1177

Rubber Bumper with Zamak Die Cast Holder - Chromium Plated

Each	Diameter	Length	Standard	Weight
	Inches	Inches	Package	Ounces
\$1.05	1-1/4	1	10	1

#### DOOR HOLDERS-Fig. 1065

#### Stainless Steel Clip - Chromium Plated Arrow

Per Set \$2.50	Base of Arrow Inches 1-5/8x3/4	Base of Clip Inches 1-3/8x7/16	Projection Inches 1-3/4	Weight Ounces 2

Standard Package, 10 Sets.

#### "FLEXA" DOOR CATCHES-Fig. 554

White Nylon Catch — Stainless Steel Spring — With Brass, Chromium Plated Screws — Positive Grip — 18 Pound Pull

Each Complete	Length Catch Inches	Ball Head Screw Inches	Standard Package	Weight Ounces
\$ .50	1-3/16	3/4	25	1/4

#### "POLYDEL" DOOR CATCHES-Fig. 559

Grey Delrin Ball Stud - Polyethylene Catch - Holds Door Firmly in Place Against Vibration and Motion

Each	Stud Size Inches	Size Inches	Standard Package	Per 100 Pounds
\$ .34	1-1/8×3/8	1-3/8×7/8	25	1

#### CUPBOARD DOOR HOLDERS-Fig. 1178

#### **Brass Plated**

P

A useful little friction catch for use on cabinets, closets, cupboards and all small doors, size overall — 1-1/2x1-3/8 inches. Standard Package, 25.

- \*

Each - \$ .13

#### IMPROVED ELBOW CATCHES-Fig. 1056

#### Zamak Die Casting - Chromium Plated

Each \$1.55	Size Base Inches 1-1/8x9/16	Standard Package 25	Weight Ounces 3/4
Φ1.55	1-1/0/3/10	20	

#### FRICTION CATCHES-Fig. 178

#### All Brass - Adjustable Tension

Illustrations are full size. Supplied complete with oblong strike.

Per Set - \$ .30

Standard Package, 25 Sets.

#### FLUSH RING CATCHES-Fig. 1051

Die Cast Zamak — Chromium Plated — Phosphor Bronze Spring



Weight Ounces 1-1/2



Fig. 1177





Fig 554

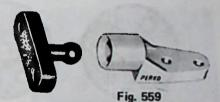




Fig 1178



Fig 1056

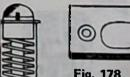


Fig. 178




Fig. 1051

## PERKINS MARINE LAMP & HARDWARE CORP.



Fig. 1112
Flat Mounting



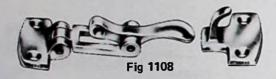




Fig. 1216 With Spring



Fig. 1216-B Without Spring



Fig. 1064



Fig 1063

## NEW HATCH HOLD-DOWN CLAMPS-Figs. 1112 & 1113 Pressure Cast Silicon Bronze — Polished Chromium Plated

An excellent item with many uses, on hatch covers, windshields, windows, bait and fish boxes, etc.

Fig. 1112 1113	Each \$6.50 6.50	Length Inches 2-7/8 2-1/4	Width Inches 1-1/2 1-1/2	Standard Package 5 5	Weight Ounces 6 5
	0.00	- 17.1	,_	•	

#### ANTI-RATTLE DOOR OR HATCH FASTENER-Fig. 1108

Pressure Cast Silicon Bronze

Burnished Each	Polished Each	Chromium Plated Each	Size Base Inches	Standard Package	Weight Ounces
\$5.20	\$6.00	\$6.75	3x2	5	6

Has 1/4 inch hole in lever for padlock.

#### SPRING TYPE DOOR BUTTON-Fig. 1216

#### Zamak Die Casting - Chromium Plated

Eliminates rattling doors. Phosphor bronze coil spring under knob holds button snugly against the plate. Nylon tips under button prevent marring of chrome surface. Drilled and countersunk for #6 screw.

Fig. 1216 Fig. 1216-B	Each \$1.40 1.35	Plate Diameter Inches 1-11/16	Width Less Keeper Inches 1-3/16	Standard Package 10	Weight Ounces 1-1/2 1-1/2
Fig. 1216-B	1.35	1-11/16	1-3/16	10	1-1/2

#### CABINET LATCHES-Fig. 1064

#### Cast Brass - Chromium Plated

With flush striking plate and brass pin, spring closing. Made either right or left hand.

Each \$3.25	Length Overall Inches 2-1/2	Length Lever Inches 2	Standard Package 5	Weight Ounces 6-1/2
-------------	--------------------------------------	--------------------------------	--------------------------	---------------------------

Specify right or left hand.

#### REFRIGERATOR FASTENERS-Fig. 1063

#### Cast Brass - Chromium Plated

Made either right or left hand with flush striking plate. Holds door without strain on the rivet. Has brass pin. Illustration shows right hand.

Each	Length Overall Inches	Size Lever Inches	Standar Package
\$6.20	5	4	5

Specify right or left hand.



## PERKINS MARINE LAMP & DARDWARE CORP.

#### FLUSH RING PULLS-Fig. 841

Die Cast Zamak - Chromium Plated

Each	Size Plate Inches	Standard Package	Weight Ounce
\$1.60	1-3/4×1-3/8	10	1-1/4



Fig. 841

Fig 575

#### FLUSH RING PULLS-Fig. 1103

Pressure Cast Silicon Bronze

Burnished	Polished	Plated	Size Plate	Standard	Weight
Each	Each	Each	Inches	Package	Ounce
\$2.75	\$3.20	\$3.60	2-5/8×2	5	3-1/2



Fig. 1103

#### FLUSH HATCH LIFTING RING-Fig. 575

Safety Type - Pressure Cast Silicon Bronze

No recess to catch heels, chair or table legs, etc.

Burnished	Polished	Plated	Plate	Ring	Standard	Weight
Each	Each	Each	Inches		Package	Ounces
\$2.75	\$3.20	\$3.60	2-5/8×2	1	5	3-1/2



Zamak Die Casting - Chromium Plated

No large recess to catch chairs, heels, table legs, etc.

Plate Inches	Handle Inches	Standard Package	Weight Ounces
3×2-1/4	1-7/8×1	5	3
	Plate Inches	Plate Handle Inches Inches	Inches Inches Package



Fig. 1220

## NEW HEAVY DUTY FLUSH HATCH LIFTING HANDLE-Fig. 776

Cast Bronze - With Stainless Steel Pin

No. 1 is Pressure Cast Silicon Bronze.

No. 2 is Sand Cast Bronze

No.	Burnished Each	Polished Each	Chromium Plated Each	Dimensions Plate Inches	Inside Handle Inches
1 2	\$3.50	\$4.00	\$4.50	3 x2-1/4	1-7/8×1-1/4
	4.65	5.30	6.00	3-3/4x2-3/4	2-1/4×1-1/4

Weight - No. 1, 3-1/2 Ozs. No. 2, 8 Ozs.

Standard Package, 5 Pieces.


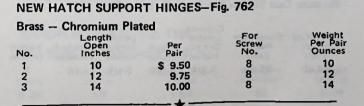
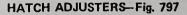



Fig. 776





Chromium Plated — Improved With Stop Teeth in Back of Slide.

Chromium Plated Each	Length Arm Inches	Length Adjust- ment Inches	Length Slide Inches	Weight Ounces
\$8.25	10	9-1/2	10-3/4	13












Fig. 935



Fig. 954



Fig. 937



Fig. 934



Fig. 770



Fig. 719

#### SLIDING WINDOW HANDLE-Fig. 954

18-8 Stainless Steel - Polished - For 1/4 Inch Glass

A useful handle made for easier operation of sliding windows.

Each \$1.10	Length Inches 3	Standard Package 10	Ounces 1
		reference in the	

#### SLIDING WINDOW STOP-Fig. 935

Zamak Die Casting - Chromium Plated

Each	Mounting Plate Inches	Stopping Plate Inches	Standard Package	Weight Ounces
\$1.80	1-7/8×3/4	1-1/2x3/4	10	2

#### SLIDING WINDOW LOCK AND ANTI RATTLER-Fig. 937

Zamak Die Casting — Chromium Plated — Bakelite Knob — Plastic Tip

Each	Height Overall Inches	Mounting Plate Inches	*Length Screw Inches	Standard Package	.veight Ounces
\$1.75	1-5/8	1x5/8	1-1/8	10	1-3/4

#### SLIDING WINDOW LOCK AND ANTI-RATTLER-Fig. 934

Zamak Die Casting — Chromium Plated — Bakelite Knob — Plastic Tip

Each	Height Overall Inches	Dimensions Base Inches	*Length Screw Inches	Standard Package	Weight Ounces
\$1.50	1	2x5/8	1-1/8	10	1-1/2
*Betwee	en knob an	d tip.			

#### IMPROVED SASH OR HATCH FASTENERS-Fig. 770

Pressure Cast Silicon Bronze - Stainless Steel Pin

Burnished Finish Each	Chromium Plated Each	Extreme Length Overall Inches	Width Inches	Length Thread Inches	Standard Package	Weight Ounces
\$4.40	\$5.60	3-3/4	1-5/8	2-1/4	10	6

#### TABLE LEG FASTENERS-Fig. 719

Brass - For Fastening Table Leg To Deck

urnished Each	Chromium Plated Each	Length Angle Inches	Width Angle Inches	Standard Package	Weight Ounces
\$2.50	\$3.75	1-1/2	1	10	3



# PERKINS MARINE LAMP & NARDWARE CORP.

#### DRAWER PULLS-Fig. 958

**Pressed Brass** 

Polished Chromium Brass Plated Each Each \$1.05 \$1.55

Width Overall Inches 3-7/16 Width Inside Inches 2-5/16

Standard Package 10 Weight Ounces 1



Fig. 958

#### DRAWER KNOBS-Fig. 925

Brass — Chromium Plated — For Drawers Up To 1-1/8" Thick

> Each \$1.05

Diameter Inches 1 Standard Package 10

Weight Ounces



#### FLUSH PULLS-Fig. 1110

Die Cast Zamak - Chromium Plated - For Drawers, Sash Or Sliding Doors

Each \$2.05 Dimensions Overall Inches 3-11/16x1-11/16

Depth Inches 7/16 Standard Package 10 Weight Ounces

Inside recessed for finger grip as illustrated.


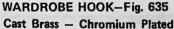


Fig. 1110

#### COAT AND HAT HOOKS-Figs. 959 & 975

#### **Chromium Plated**

Fig.	Each	Projection Inches	Width Base Inches	Standard Package	Weight Ounces
959	\$ .90	2-1/8	1-1/8	10	1-3/4
975	.45	2	1-3/16	10	1



Cast Brass — Chromium Plated

Each Projection Inches \$ .90 2

Width Inches 1-1/4 Standard Package 10 Weight Ounces




Fig. 635

### WARDROBE HOOK-Fig. 1106

Cast Brass - Chromium Plated

Each \$.90 Projection Inches 7/8 Width Base Inches 3-1/8 Standard Package 10

Weight Ounces 1-1/4

#### UTILITY HOOK-Fig. 610

Cast Brass - Chromium Plated

Each \$ .70

Inches 1-1/8 Width Base Inches 1-3/16 Standard Package 20 Weight Ounces



Fig. 610







Fig. 1293


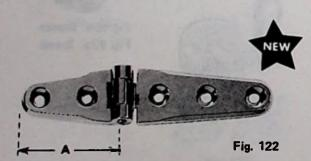



Fig. 952







#### **BUTT HINGES-Fig. 1293**

Zamak Die Castings - Chromium Plated Stainless Steel Removable Pin and Nylon Spacers -Smooth Operation

No.	Per Pair	Size Open Inches	Screw No.	Per Pair Ounces
1 2	\$2.00 2.10	1-1/2x1-1/2 2 x1-1/2	8	3 3-1/2
3	2.20	2 x2	8	4
	2.30	2-1/2x2	8	4-1/2
5	2.80	2-1/2x2-1/2	8	5
6	3.15	3 x3	10	5-1/2

Standard Package, 5 Pairs.

#### IMPROVED BRONZE BUTT HINGES-Fig. 952

Pressure Cast Silicon Bronze - Very Strong Stainless Steel Removable Pin

No.	Smooth Bronze Finish Per Pair	Polished Chromium Plated Per Pair	Size Open Inches	For Screw No.	Weight Per Pair Ounces
1	\$2.85	\$3.75	1-1/2×1-1/4	8	2
2	2.95	3.85	1-1/2x1-1/2	8	2-1/2
3	3.30	4.50	2 x1-1/2	8	2-3/4
	3.80	5.10	2 x2	8	4
5	4.25	5.50	2-1/2x2	8	5
6	4.90	6.25	2-1/2×2-1/2	8	6-1/4
7	6.25	7.75	3 x3	10	9-1/2
Stand	lard Package,	5 Pairs,			

#### IMPROVED STRAP HINGES-Fig. 120

Pressure Cast Silicon Bronze - Stainless Steel Pin

No.	Burnished Per Pair	Chromium Plated Per Pair	Length Open Inches	Width At Pin Inches	Weight Per Pair Ounces
1	\$4.10	\$6.00	4	1-1/8	5
2	4.75	6.75	6	1-3/16	10
3	6.80	9.80	8	1-1/2	14
Stand	ard Package, 5	Pairs.			

#### NEW SHORTSIDE STRAP HINGES-Fig. 122

Pressure Cast Silicon Bronze - 18-8 Stainless Steel Pin

Length Open Inches 4-7/8	Burnished Per Pair \$4.35	Polished Bronze Per Pair \$6.50	Chromium Plated Per Pair \$7.25	Width Inches 1-1/8	Weight Per Pair Ounces 6
Dimensio	on "A" to Cer	ter of Pin 2	"		

Screw Size No. 10 - Standard Package, 5 Pairs.

#### "T" HINGES-Fig. 197 Cast Bronze - Stainless Steel Pin

No.	Burnished Per Pair	Chromium Plated Per Pair	Length Open Inches	Width Overall Inches	Weight Per Pair Pounds
1	\$4.70	\$ 9.75	4	2-1/2	1/2
2	5.75	11.00	6	3	7/8
3	9.50	15.85	8	4	1-1/2

Standard Package, 5 Pairs.



## PERKINS MARINE LAMP & HARDWARE CORP.

#### CUDDY DOOR HINGES-Fig. 808

Zamak Die Castings — Chromium Plated — With Stainless Steel Pins

Per Pair	Length	Extreme	For	Weight
	Open	Width	Screw	Per Pair
	Inches	Inches	No.	Ounces
\$2.90	3	1-1/2	8	3-1/2

Standard Package, 5 Pairs.



Fig. 808

### NEW HEAVY DUTY CUDDY DOOR HINGES-Fig. 951-PC

Pressure Cast Silicon Bronze - 18-8 Stainless Steel Pin - Great Strength - Fine Finish

No.	Length Open Inches	Burnished Per Pair	Chromium Plated Per Pair	Width Inches	For Screw No.	Weight Per Pair Ounces
1	3	\$3.80	\$5.30	1-1/2	8	4-1/2
2	4	4.10	6.00	1-1/2	8	5-1/2

Standard Package, 5 Pairs. For 5 Inch Size See Fig. 951-SC.




Fig. 951-PC

#### NEW HEAVY DUTY CABINET HINGES-Fig. 987

Surface Type — Pressure Cast Silicon Bronze — 18-8 Stainless Steel Pin

No.	Length Open Inches	Burnished Per Pair	Chromium Plated Per Pair	Width	For Screw No.	Weight Per Pair Ounces
1	2-1/4	\$3.75	\$5.20	1-1/2	8	3-1/2
2	2-3/4	3.85	5.50	1-1/2	8	4


Dimension "A" - 9/16" Standard Package, 5 Pairs.



## NEW HEAVY DUTY CABINET HINGES—Fig. 988 3/8" Offset Type — Pressure Cast Silicon Bronze 18-8 Stainless Steel Pin

No.	Length Open Inches	Burnished Per Pair	Chromium Plated Per Pair	Width Inches	For Screw No.	Weight Per Pair Ounces
1	2-1/4	\$3.80	\$5.30	1-1/2	8	4-1/2
2	2-3/4	4.00	5.60	1-1/2	8	5

Dimension "A" - 11/16" Standard Package, 5 Pairs.





#### NEW HEAVY DUTY SHORTSIDE HINGES-Fig. 999

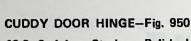
Pressure Cast Silicon Bronze - 18-8 Stainless Steel Pin

	urnished Per Pair \$3.85	Chromium Plated Per Pair \$5.65	Width Inches 1-1/2	For Screw No. 8	Weight Per Pair Ounces 5
--	--------------------------------	--	--------------------------	--------------------------	-----------------------------------

Dimension "A" - 1-5/16" Standard Package, 5 Pairs.



## PERKINS MARINE LAMP & HARDWARE CORP.



18-8 Stainless Steel — Polished — Stainless Steel Pin — Thickness .075 Inches

A good sturdy hinge strong enough for all doors but lightweight for cupboard and closet doors.

Per Pair \$2.65	Length Open Inches	Width Inches 1-1/2	Diam. Pin Inches 3/16	Standard Package 5 Pairs	Weight Per Pair Ounces 3



### CUDDY DOOR HINGES-Fig. 924

#### Wrought Brass - Thickness .051 Inches - Stainless Steel Pin

Polished Brass Per Pair	Chromium Plated Per Pair	Length Open Inches	Extreme Width Inches	Standard Package	Weight Per Pair Ounces
\$1.90	\$2.20	3	1-1/2	10 Pairs	2-1/2
				-	



#### Fig. 951 SC

#### CAST BRONZE CUDDY DOOR HINGE-Fig. 951-SC

#### Traditional Style - Stainless Steel Pin

Length Open Inches 5	Burnished Per Pair \$3.00	Chromium Plated Per Pair \$6,30	Width Inches	For Screw No. 8	Weight Per Pair Ounces 8
	Package, 5 Pai				



#### BUTTERFLY HINGES—Fig. 1058 Wrought Brass

1 \$ .62 \$ .75 \$1.10 2 .90 1.10 1.50 Length Wighth	
Length Wigth	
	Weight Per Pair Ounces
1 2-1/4 3/4 .040	1/2
2 3-1/8 1-1/16 .045	1-1/2
Standard Package, 20 Pairs.	



Fig. 768

#### CABINET HINGES-Fig. 768

#### Brass - Chromium Plated - Offset Is 3/8 Inches

No.		Chromium Plated Per Pair	Size Open Inches	Gauge	Weight Per Pair Ounces
1	Flush	\$1.80	2-3/16x1-1/2	14	2
2	Offset	1.80	2-3/16×1-1/2	14	2
Stand	ard Packag	e, 10 Pairs.			



Fig. 772

#### **CABINET HINGES-Fig. 772**

## Brass - Chromium Plated - Flush Or Offset Complete with screws. Offset is 3/8 inch.

No.		Chromium Plated Per Pair	Size Open Inches	Gauge	Weight Per Pair Ounces
1	Flush	\$3.15	2x1-1/2	14	2
2	Offset	3,15	2x1-1/2	14	2
Stand	ard Package,	10 Pairs.			



Fig 929

#### FLAP HINGES-Fig. 929

Stainless S	teel — F	Polished —	Thickness	.050	Inches
-------------	----------	------------	-----------	------	--------

er Pair	Length Open Inches	Extreme Width Inches	Standard Package	Weight Per Pair Ounces
\$1.45	2-1/16	3/4	20 Pairs	1-1/4



1

## ERKINS MARINE LAMP & HARDWARE GORP

#### "PULL-OUT" HINGE-Fig. 149

#### Cast Bronze

A useful and functional piece of hardware for use on motor box covers.

Plain Bronze Each \$4,20


Chromium Plated Each \$6.50

Length Inches

Width Inches 2

Standard Package 5

Weight Ounces 6-1/2



#### HATCH HINGES-Fig. 773

#### Cast Bronze

For use with flush hatch cover.

Burnished Per Pair \$10.50

Chromium Plated Per Pair \$19.75

Length Inches 3-1/8

Width Overall 2-5/8

Weight Per Pair **Pounds** 1-3/4

Illustration shows one half pair.



Fig. 773

#### "SEMI-CONCEALED" HINGE-Fig. 271

#### Wrought Brass - Chromium Plated

For use on doors with 3/8" inset.

Dimensions Per Pair

\$1.95

Overall Inches 2-3/4x2-1/8 Standard Package 10 Pairs

Weight Ounces 2-1/2



#### LADDER HINGES-Fig. 556

#### Cast Manganese Bronze - Chromium Plated

Per Pair \$8.75

Length Open Inches 5-3/4

Width Inches 3/4

Standard Package 5 Pairs

Weight Per Pair Ounces 9



#### SECURITY HINGED HASPS-Fig. 979

#### Wrought Brass - 14 B. & S. Gauge

A lightweight but strong hasp. Ideal for lockers, cupboards, chests, etc.

Polished Brass Each

\$1.30

Chromium Plated Each \$1.75

Length Closed Inches 2-7/8

Width

Standard Package 10

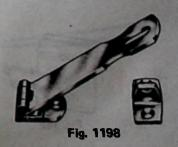
Weight Ounces 1-1/4



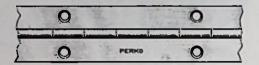
#### SECURITY HINGED HASPS-Fig. 1198

#### Zamak Die Casting - Chromium Plated


No.	Closed Inches	Each	Width inches	Standard Package	Weight Ounces
1	2	\$1.95	1	10	2
2	3	2.00	1	10	2-1/4
3	3-3/4	2.05	1	10	2-1/2







Brass, Chromium Plated - Fig. 211 Stainless Steel, Polished - Fig. 212



Stainless Steel, Polished - Fig. 258

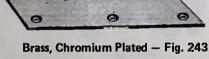






Fig. 192

#### CONTINUOUS OR PIANO HINGE-Figs. 211 & 212

For use on Hatch Covers, Locker Doors, Windshields, etc. Countersunk holes are two inches apart, center to center.

BRASS - FIG. 211

No.	Chromium Plated Each	Width Open Inches	Length Inches	Thickness Inches	For Screw No.	Weight Pounds
2	\$ 9.20	1-1/4	72	.040	5	1-1/2
4	10.00	1-1/2	72	.040	5	2
6	12.60	2	72	.045	6	2-1/2

Standard Package, 10 Pieces.

STAINLESS STEEL - FIG. 212 Type No. 304, 18-8, Polished

No.	Each	Width Open Inches	Length Inches	Thickness Inches	For Screw No.	Weight Pounds
2	\$ 8.95	1-1/4	72	.040	6	1-1/3
4	10.50	1-1/2	72	.040	6	2

Standard Package, 10 Pieces.

#### FLAT HATCH TRIM-Figs, 243 & 258

For finishing around edges of hatch. Drilled and countersunk off center for No. 6 flat head screws.

**BRASS - FIG. 243** 

CI	romium					
No.	Plated Each	Width Inches	Length Inches	Thickness Inches	Standard Package	Weight Pounds
2	\$6.30	1-1/4	72	.040	10	1
4	7.20	1-1/2	72	.040	10	1-1/2

#### STAINLESS STEEL - FIG. 258 Type 304-18-8 - Polished

No.	Each	Width Inches	Length Inches	Thickness Inches	Standard Package	Weight Pounds
2	\$4.95	1-1/4	72	.040	10	1
	5.50	1-1/2	72	.040	10	1-1/2

#### RUBBER FENDER MOULDING-Fig. 158

Half Round - White

Width Thickness Inches Per Foot \$.43 1/2 22

Supplied only in 50 foot lengths.

RUBBER DRIP MOULDING-Fig. 192 White Synthetic Rubber - Not Effected By Sun Or Weather

Weight Per Foot Ounces Extension Inches \$.40 7/8

Supplied only in standard lengths of 10 feet.



## PEBKINS MABINE LAMP & DARDWARE CORP.

#### PAINT SCRAPER SET-Fig. 1015

Set consists of handle with 3 blades illustrated, and nut to change and attach blades.

Packed, 1 set to a box.

No. 1 Blade, Triangular-2-3/8x2-3/8 inches.

No. 2 Blade, Triangular-3x3 inches

No. 3 Blade, Oval-2-1/2x1-1/4 inches.

Length Handle-8-1/2 inches. Weight Per Set, 9 Ounces

Per Set - \$5.00

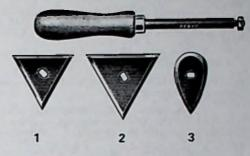



Fig. 1015

#### DOUBLE END SCRAPERS—Fig. 1175 Fine Grade Tool Steel — Heat Treated

Each	Length Inches	Width Inches	Thick- ness Inches	Width Blade Inches	Weight Pounds
\$1.80	15	1	1/4	1-3/4	1



## CAULKING IRONS—Fig. 307 Malleable Iron

Size No.	Per Dozen	Thickness Inches	Length Inches	Width Blade Inches	Weight Per Dozen in Lbs.
00	\$34.50	1/32	5	2	3-1/2
0	34.50	1/16	5-5/8	2-1/2	4-1/2
1	34.50	1/8	5-7/8	2-1/4	5-1/4

Standard Package, 1 Dozen.



Fig. 307

#### SAIL MAKERS PALMS—Fig. 411 Hide Mounted — Right Hand Only

Per Dozen \$28.80

Standard Package, 1 Dozen.



Fig. 411

## MARLINE SPIKES—Fig. 921 Polished Steel — For Wire Rope

Length Inches	Each	Weight Pounds
10	\$ 5.75	7/8
12	6.00	1
14	7.50	1-1/4
16	8.75	2
18	10.30	2-1/2



Fig. 921

#### MAPLE HAND FIDS-Fig. 923

For use in splicing ropes and light flexible cables, has a rounded end for hand use; varnished finish.

No.	Each	Size Inches	Weight Per Dozen Pounds
0	\$1.80	12x1-3/4	4-1/2
1	2.00	14x1-3/4	4-1/2
2	2,25	16x2	6
3	2.65	18×2	7-1/2
4	3.95	20x2-1/4	10-1/2



Fig. 923

#### CLOUD FORMATIONS AND SYMBOLS

- 1. Cirrus, (Ci.)—Detached clouds, delicate and fibrous looking, taking the form of feathers, generally of a white color, sometimes arranged in belts which cross a portion of the sky in great circles, and, by an effect of perspective, converging toward one or two opposite points of the horizon.
- 2. Cirro-Stratus, (Ci-S.)—A thin, whitish sheet, sometimes completely covering the sky and only giving it a whitish appearance, or at others presenting, more or less distinctly, a formation like a tangled web. This sheet often produces halos around the sun and moon.
- 3. Cirro-Cumulus, (Ci-Cu.)—Small globular masses or white flakes, having no shadows, or only very slight shadows, arranged in groups and often in lines.
- 4. Alto-Cumulus, (A-Cu.)—Rather large globular masses, white or grayish, partially shaded, arranged in groups or lines, and often so closely packed that their edges appear confused. The detached masses are generally larger and more compact at the center of the group; at the margin they form into finer flakes. They often spread themselves out in lines in one or two directions.
- 5. Alto-Stratus, (A-S.)—A thick sheet of gray or bluish color, showing a brilliant patch in the neighborhood of the sun or moon, and which, without causing halos, may give rise to coronae. This form goes through all the changes like the Cirro-Stratus, but its altitude is only half as great.
- 6. Strato-Cumulus, (S-Cu.)—Large globular masses or rolls of dark cloud, frequently covering the whole sky, especially in winter, and occasionally giving it a wavy appearance. The layer of Strato-Cumulus is not, as a rule, very thick, and patches of blue sky are often visible through the intervening spaces. All sorts of transitions between this form and the Alto-Cumulus are noticeable. It may be distinguished from Nimbus by its globular or rolled appearance and also because it does not bring rain.
- 7. Nimbus, (N.)—Rain clouds; a thick layer of dark clouds, without shape and with ragged edges, from which continued rain or snow generally falls. Through the openings of these clouds an upper layer of Cirro-Stratus or Alto-Stratus may almost invariably be seen. If the layer of Nimbus separates into shreds or if small loose clouds are visible floating at a low level underneath a large Nimbus, they may be described as Fracto-Nimbus (Fr.-N.), the "scud" of sailors.
- 8. Cumulus, (Cu.)—Woolpack clouds; thick clouds of which the upper surface is domeshaped and exhibits protuberances, while the base is horizontal. When these clouds are opposite the sun the surfaces usually presented to the observer have a greater brilliance than the margins of the protuberances. When the light falls aslant, they give deep shadows; when, on the contrary, the clouds are on the same side as the sun, they appear dark with bright edges. The true Cumulus has clear superior and inferior limits. It is often broken up by strong winds, and the detached portions undergo continual changes. These may be distinguished by the name of Fracto-Cumulus (Fr.-Cu.).
- 9. Cumulo Nimbus, (Cu.-N.)—The thunder-cloud or shower-cloud; heavy masses of clouds rising in the form of mountains, turrets, or anvils, generally having a sheet or screen of fibrous appearance above, and a mass of clouds similar to Nimbus underneath. From the base there usually fall local showers of rain or of snow (occasionally hail or soft hail).
- 10. Stratus, (S.)—A horizontal sheet of lifted fog; when this sheet is broken up into irregular shreds by the wind or by the summits of mountains, it may be distinguished by the name of Fracto-Stratus (Fr.-S.).
  - 11. Fracto-Stratus, (Fr.-S.)-A horizontal sheet of lifted fog broken into irregular shreds by wind or the summits of mountains.
- 12. Fracto-Cumulus, (Fr.-Cu.)—Cumulus, when broken up by strong winds, undergo continued changes. These are distinguished by the name of Fracto-Cumulus (Fr.-Cu.).

#### RULES OF THE ROAD

- A power boat gives way to a sail boat except when being overtaken.
- Power boats meeting head on pass portside to portside, unless signaled otherwise.
- Any vessel being overtaken by another has the right of way.
- Any vessel having right of way shall hold her course and speed, unless such action would cause a collision.
- The danger zone is from dead ahead to two points abaft the starboard beam.
- Any power boat having another in its danger zone shall give way to the other and shall, if necessary, alter course, slacken speed, stop or reverse.
- A vessel (under 65 ft.) using both sail and power, acts as a power boat by day, but as a sail boat by night.
- A sail boat running free gives way to the one close hauled.
- A sail boat running free with the wind on the port, gives way to one running free with the wind on the starboard.
- A sail boat close hauled with wind on the port, gives way to one close hauled with wind on the starboard.
- When two sail boats are running alike, the one to the windward gives way.

#### WHISTLE SIGNALS FOR POWER BOATS

- A vessel's rights cannot be altered by whistle signals, the one which whistles first gains no rights over another, cross signals are unlawful.
- If the signal is correct for the circumstances, answer it, if it is not give the danger signal, stop, and come to an understanding.
- 1-Short blast-I wish to leave you on my port.
- 2-Short blasts-I wish to leave you on my starboard.
- 3-Short blasts-My engines are going astern. I am doing my best to stop.
- 4-Short blasts-Danger, stop, your signals are not clear or are not satisfactory to me.
- 4-Long blasts-Raise the bridge.
- Whistle signals are never given to or by a sail boat.

#### FOG SIGNALS FOR POWER BOATS

1-Long blast—I am under way.
1—Long and 2 Short blasts—I am towing something.

#### FOR HORN SIGNALS FOR SAIL BOATS

- 1-Short blast-I am on the starboard tack.
- 2-Short blasts-I am on the port tack.
- 3-Short blasts-I am running free.
- 1—Long and 2 Short blasts—I am being towed (any vessel). Rapid bell—I am at anchor (any vessel).



# FISHING EQUIPMENT





FOR SPORT FISHING BOATS












Fig. 417

#### FIBER GLASS OUTRIGGERS-Fig. 460

Telescopic - Hollow - Tapered - Reinforced Joints - Less Whip Than Previous Type.

This sturdy model is impervious to heat, cold, moisture and sun. Each section is fully tapered. Joints are reinforced to prevent splitting. They bind together tightly yet are easily disengaged. Base and tip are equipped with plugs.

No.	Per Pair	Diameter Base Inches	Overall Length Open Feet	Number of Sections	Weight Pounds
3	\$38.00	1-1/8	15	3	2-1/2
4	80.00	1-7/8	20	4	6-1/2

#### RECOMMENDED FOR SIZE BOAT

No. 3 - 16 to 25 feet No. 4 - 26 to 39 feet

#### OUTRIGGER TROLLING PIN OR CLIP-Fig. 469

High Impact Plastic - Orange Color - Stainless Steel Eyes and Spring - All Salt Water Resistant - High Visibility

Each	Dimensions	Standard	Weight
	Inches	Package	Ounces
\$1.25	3-1/2×1-1/2	10	2-1/4

#### NEW ADJUSTABLE TENSION TROLLING PIN-Fig. 454

High Impact Plastic - Orange Color - Stainless Steel Bolt, Washer and Spring - Brass Wing Nut

To meet the need for a pin which can be adjusted in accordance with the type of fishing planned.

Each \$2.50	Length Inches 3-1/2	Width Inches 1-1/2	Standard Package 6	Weight Ounces 2-1/2

#### **OUTRIGGER POLE LINE GUIDES-Fig. 468**

White Nylon - Stainless Steel Headless Set Screw

For use with our Fig. 460 Outriggers

Set A - For No. 2 Outries	<b>¢</b> E 7E
Set A - For No. 3 Outriggers, per set	
Consists of 2 each Nos.	1-2-3-4

Set B - For No. 4 Outriggers, per set ............\$6.50 Consists of 2 each Nos. 2-3-5-6

No.	Each	I.D. Ring Inches	I.D. Guide Inches	Weight Ounces
1	\$.65	9/16	1/2	1/4
2	.65	3/4	1/2	1/4
3	.85	1	1/2	1/4
4	.85	1-1/8	1/2	1/4
5	.95	1-1/4	1/2	5/16
6	.95	1-5/8	1/2	5/16
Standar	d Package 6	Pieces		

RKW22	MINGS-Fig. 417		
No.	Per Dozen	Inside Diam. Inches	Thickness
3	\$3.12	1	3/16
1 79	3.84	1-1/4	3/16



## PERKINS MARINE LAMP & DARDWARE CORP.


#### OUTRIGGER POLE HOLDERS-Figs. 444 and 451

#### **Bronze Chromium Plated**

Lift holder and turn for 3 different positions, vertical, fishing and lowered for bridges.

	Complete	Spare Plates	Spare Holders	Inside Diameter Tube	Dimensions Plate	Weight Per Pair
Fig.	Per Pair	Each	Each	Inches	Inches	Pounds
444	\$48.50	\$14.50	\$10.00	1-1/8	5x2-1/2	5-3/4
451	44.00	12.00	10.00	1-1/8	5x2-1/2	5-1/2

A pair consists of 2 plates and 2 holders. Spare "Holders Only" Specify Port or Starboard.



#### **HEAVY DUTY OUTRIGGER POLE HOLDERS-Fig. 445**

Heavy Brass Tubing — Cast Bronze Fittings — All Chromium Plated

Made to take the strain and produce the results desired in deep sea sport fishing.

The type of mounting and quick easy method of adjustment are features of great merit.

The sliding clamp and large strong knob provide quick adjustment of angle for fishing, cruising or passing under bridges, a folding hook is supplied for supporting the holder when in down position.

No.	Per Pair	Inside Diameter Outrigger Tube Inches	Length Outrigger Tube Inches	Weight Per Pair Pounds
1	\$185.00	1-7/8	18-1/2	18-1/2
2	200.00	1-7/8	33-1/2	22

No. 1 will support poles about 20 feet long. No. 2 for poles about 25 or more feet long.



#### SOLID BASE CLEATS-Fig. 544-A

Cast Bronze - For Outrigger Line

Length Inches	Polished Bronze Each	Chromium Plated Each	For Screw No.	Packed Per Box	Weight Ounces
3 4	\$2.10	\$2.20	8	10	2-1/2
	2.50	2.75	10	10	4



Fig. 544-A

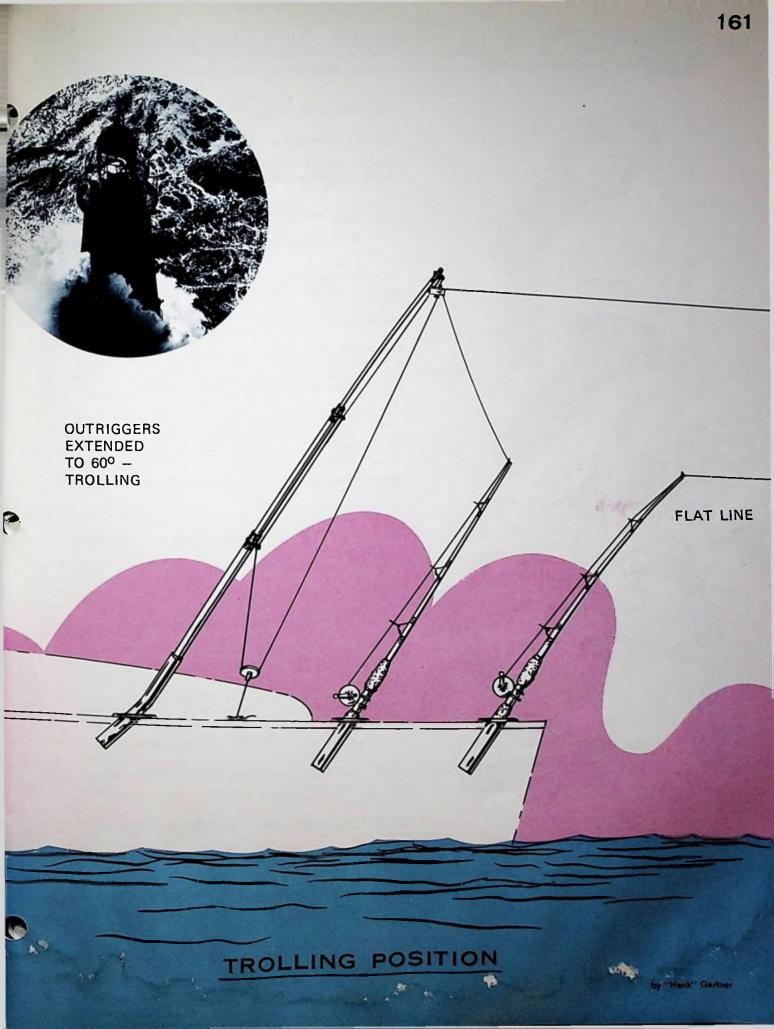
#### PULLEY FOR OUTRIGGER LINE-Fig. 564-F

Swivel Type with White Nylon Sheave — Stainless Steel Body, Pin and Eye

Complete Each	Length Overall Inches	Diam. Sheave Overall Inches	Weight Ounces
\$1.00	3:	1-3/4	1-1/2



Fig. 564-F



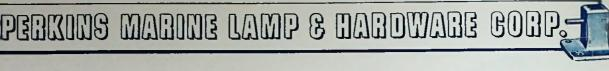




Fig. 452



Fig. 448

#### STAINLESS STEEL FISHING ROD HOLDERS-Fig. 452

#### 18-8 SS - Polished

Complete with Vinyl Liner and Cross Bar for butt of pole. Also a heavy under-flange gasket.

No.	Each	Inside Diameter Inches	Length Overall Inches	Flange Dimensions Inches	Weight Pounds
1	\$8.50	1-7/8	9	4-1/8×3-3/8	1

#### FISHING ROD HOLDERS-Fig. 448

#### Cast Bronze - Chromium Plated

For mounting in covering board or catwalk. Has white polyvinyl liner.

No.	Chromium Plated Each	*Inside Diameter Inches	Length Overall Inches	Flange Dimensions Inches	Weight Pounds
1	\$12.50	1-7/8	9	4 x3-1/8	1-1/2
3	16.00	2-3/32	11	5-1/8x4	2-1/4

\*Note: Subtract 1/4" from above dimensions to allow for



#### FISHING ROD HOLDERS-Fig. 449

All Brass - Chromium Plated - With White Vinyl Lip

Adaptable to any desired part of the boat, this holder is easily removed when not in use, leaving no projecting hardware.

Complete Each \$19.00	Spare Mounting Brackets Each \$4.20	Inside Diameter Holder Inches 1-7/8	Dimensions Mounting Bracket Inches 4x3-3/4	Weight Complete Pounds 2
		. 770	720,014	-

#### ADJUSTABLE FISHING ROD HOLDERS-Fig. 475

Heavy Brass Tubing - Manganese Bronze Castings - With

May be adjusted quickly to any desired angle or position vertically and horizontally. Locked by large thumb bolt illustrated.

Plain Finish Each	Chromium Plated Each	Inside Diam- Socket Inches	Length Socket Inches	Dimensions Base Inches	Weight
\$20.00	\$33.50	1-7/8	9-1/2	3-5/8×2-1/4	3-3/4





#### FISHING ROD HOLDERS-Fig. 1100

#### Brass - Chromium Plated - With White Vinyl Lip

Complete Each	Brackets Only Per Pair	Inside Diam, Inches	Length Overall inches	Width Bracket Inches	Weight Oz.
\$6.25	\$2.20	1-7/8	9	3	16

#### VINYL FISHING ROD HOLDERS-Fig. 1104

#### With Chromium Plated Brass Brackets

Each \$3.75	Length Overall Inches 9	Inside Diameter Inches 1-3/4	Outside Diameter Inches 2	Width Bracket Inches 3-1/4	Weight Ounces 12
----------------	----------------------------------	---------------------------------------	------------------------------------	-------------------------------------	------------------------

Spare Brackets, \$2,20 Per Pair

#### **HEAVY DUTY FISHING ROD HOLDERS-Fig. 1107**

#### Brass Tube - Cast Bronze Brackets - Chromium Plated

Complete Each	Length Overall Inches	Inside Diameter Inches	Width Mounting Bracket	Weight Pounds
\$15.75	10-1/2	2-1/8	4-5/16	2-1/2

Supplied complete with gray polyvinyl liner, full length.

#### FISHING ROD RACKS-Figs. 591 and 592

## 18-8 Stainless Steel - Rods Protected by Rubber Inserts in

Made to hold 4 rods. Fig. 592 is flexible to fit curve of bulkhead. Space behind is useful to store charts, rules, protractors, etc.

Per Pair	Overall Inches	Per Pair Ounces
\$8.35	12	5
9.40	15	6
	\$8.35	Per Pair Inches \$8.35 12

#### RUBBER LINERS FOR FISHING ROD HOLDERS-Fig. 648

Each	Length Inches	Outside Diameter Inches	Inside Diameter Inches	Weight Ounces
\$3.50	9	1-3/4 to 2	1-1/2 to 1-3/4	6-1/2

#### POLYVINYL LIPS AND LINERS FOR FISHING ROD HOLDERS

Fig.	Size No.	Each	Inside Diameter Inches	Outside Diameter Inches	Length Inches	Weight Ounces
483		\$ .75	1-3/4	2-1/4	1	1/2
484		1.75	1-7/8	2-1/8	11-1/2	10
487	0	1.25	1-5/8	1-7/8	8-1/4	4-1/2
487	1	1.25	1-5/8	1-7/8	8-1/8	5-1/2
487	3	1.75	1-3/4	2-3/32	10-1/2	R

Fig. 483 fits Figs. 449, 475 and 1100 Fig. 484 fits Fig. 1107 Fig. 487 No. 0 fits Fig. 452 Fig. 487 No. 1 fits Fig. 448 No. 1 Fig. 487 No. 3 fits Fig. 448 No. 3




Fig. 648













Fig: 591



Fig. 484 Gray





THE USAGE OF OUTRIGGERS

by "Hank" Gartner

Outriggers for sport fishing boats were devised some time ago when it was observed that many members of the billfish family would strike sharply at a trolled bait, literally destroying it, then proceed on their way without getting hooked. With the use of outriggers, the fishing line after leaving the rod tip leads to the "trolling pin" in its raised position.

The line after leaving the pin proceeds aft to the proper position in the wake of the boat that the captain deems best to give the proper trolling action to the bait being trolled whether it be mullet, balao, squid, line bait, etc.

Using outriggers, the fish after striking vigorously at the trolled bait releases the line from the pin permitting a slack loop of line, which in turn lets the struck bait lie motionless in the water.

In theory, the fish believing his prey stunned, grabs the bait and attempts to make off with it. When the fish runs out of the slack loop of line and is brought up by that taut line, theoretically he should be hooked.

Outriggers with their "trolling pin" lead lines and guides should be installed on the boat as indicated in the accompanying diagrams (See center spread). Modifications may be necessary to accommodate each individual owner's boat. It is recommended to have the top guide (Perko Fig. #468) a few inches down from the extreme tip of the pole, this precludes the possibility of the pin wrapping around and tangling on the pole.

Should the owner wish to install dual pins they should be approximately 3' apart on the same lead line.


Outrigger poles (Perko Fig. #460, #3 & #4) should be parallel when in their vertical position. To accomplish this, it may be necessary to build up the deck under the bases of the outrigger pole holders with small teak wedges or fiberglass putty.

The small cleats (Perko Fig. #544-A-3") should be secured aft of the outrigger base, thus keeping the "trolling pin" line clear of the outrigger pole and the return line.

## PERKINS MARINE LAMP & HARDWARE CORP.



# SKIN-PACKED ITEMS



# EBKING MADINE LAMP & HARDWARE GORF





Fig. 1218 SP

"RANGER" COMBINATION BOW LIGHT-Fig. 1218 SP Zamak Die Casting — Chromium Plated — Red and Green Fresnel Lenses — Rebulbing Feature — Double Contact Electric Socket — With 12 Volt, 6 C.P. Bulb

Height Inches Each \$6.75 3-1/2

Size Base Inches 6-1/4x3-7/8

Height Staff Socket Inches Lens 3/4 2-1/2

Weight Per Package Pounds

Dealer Package 3 pieces.





Fig. 1146 SP


"LITTLE JOE" COMBINATION BOW LIGHT-Fig. 1146 SP Zamak Die Casting - Chromium Plated - With 12 Volt, 2

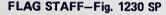
Height Inches Each \$5.30 2-1/4

Inches 4-1/2x2-3/8 Inches Inches 1-7/8 1/2

Weight Per Package Pounds 1-3/4

Dealer Package 3 pieces.





Ultra Modern Dynaform Taper Design - Zamak Die Cast -


Neoprene Rubber "O" Ring in base for holding in Flag Pole

Each \$3.30 Length Overall Inches 14

Diameter Base Inches 3/4

Weight Per Package Pounds 3-3/4

Dealer Package 6 pieces.





#### **ELECTRIC CABIN FIXTURE-Fig. 217 SP** MEDIUM SCREW SOCKET Zamak Die Casting - Chromium Plated

Each \$2.85

Inches 2-1/2x2-1/4 Projection Less Lamp . Inches 2-1/2

Pounds 3-1/2

Dealer Package 6 pieces.





Fig. 36 SP

MARINE SHIELDS FOR FIXTURES-

Figs. 33 SP, 34 SP, 36 SP

The latest nautical designs - Suitable for hanging and upright bulb

> Painted Each \$2.80

4-1/2

4-5/8

Weight r Package Pounds

Fig. 33 SP Fig. 34 SP Dealer Package 6 pieces.



## PERKINS MARINE LAMP & HARDWARE GORP:

## STREAMLINE CLEATS—Fig. 566 SP Zamak Die Castings — Chromium Plated

Length Inches	Per Pair	Size Base Inches	Diam. Rope Inches	Weight Per Package Pounds	Dealer Package
2 3	\$1.60 2.10	2-3/16×1-1/8 3-1/8 ×1-1/2	5/16 3/8	3-1/2 5-1/2	12 Prs. 12 Prs.
4-1/2 6	Each \$1.65 2.45	4-7/16x1-7/8 5-1/2 x2	1/2 3/4	8-1/2 13	12 Pcs. 12 Pcs.





Fig. 566 SP

#### YACHT CLEATS-Fig. 1188 SP

Zamak Die Castings - Chromium Plated

Length Inches	Each	Width Base Inches	Weight Per Package Pounds	Dealer Package
4	\$2.25	1-5/8	2-1/2	6 Pcs.
6	2.65	1-3/4	4	6 Pcs.
6	2.65	1-3/4	4	6 Pcs





Fig. 1188 SP

## MODERN DESIGN CLEATS—Fig. 1250 SP Zamak Die Castings — Chromium Plated

Length Inches	Per Pair \$2.25	Size Base Inches 1-1/2×1-1/4	For Diam. Rope Inches 3/8	Weight Per Package Pounds 2-1/2	Dealer Package 6 Prs.
4-1/2 6	Each \$1.75 2.60	1-7/8×1-1/2 2-1/4×2-1/8	1/2 3/4	3 5	6 Pcs. 6 Pcs.





Fig. 1250 SP

#### SKENE BOW CHOCKS—Fig. 1223 SP Zamak Die Casting — Chromium Plated

Per Overall Base Rope Per Package Dealer Pair Inches Inches Inches Pounds \$1.65 3-1/2 7/8 1/2 4-1/2 12 Prs.





Fig. 1223 SP

## MODERN DESIGN BOW CHOCKS—Fig. 1253 SP Zamak Die Castings — Chromium Plated

Per Pair \$2.20	Length Overall Inches	Width Base Inches 13/16	For Diam. Rope Inches	Weight Per Package Pounds 3-1/2	Dealer Package 6 Prs.
-----------------------	-----------------------------	----------------------------------	--------------------------------	--	-----------------------------



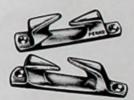


Fig. 1253 SP

### BOAT COVER SOCKETS—Fig. 578 SP

Zamak Die Casting - Chromium Plated

				144-1-64	
Per Pair	Length Overall Inches	Size Opening Inches	Width Overall Inches	Weight Per Package Pounds	Dealer Package
\$1.10	3-1/4	1-7/8×7/16	5/8	3	12 Prs.







#### SWIVEL EYE SNAP-Fig. 1289 SP Zamak Die Castings - Chromium Plated

Has an interlocking device on tongue and hook, adding considerable strength.

Inside Diam. Eye Inches	Extreme Length Inches	Weight Per Package Pounds	Dealer Package
5/8	3	2-1/2	12 Pcs.
	Diam. Eye Inches	Diam. Extreme Eye Length Inches Inches	Dlam. Extreme Weight Eye Length Per Package Inches Inches Pounds





Fig. 1289 SP












Fig. 546 SP





Fig. 119 SP







Fig. 339 SP











Fig. 330 SP

SOLID BASE CLEAT-Fig. 544A SP Cast Bronze - Chromium Plated

> For Length Screw No. Fach 4 \$3.10 10

Dealer Package 6 pieces.

BOW CHOCKS-Fig. 546 SP Cast Bronze - Chromium Plated

Length Inches

4

\$5.50

For Screw No. 10

Weight Per Package Pounds 4

Weight Per Package Pounds

2-1/2

Dealer Package 6 pair.

STERN CHOCK-Fig. 119 SP Cast Bronze - Chromium Plated

> Length 4

\$4.65

For Screw No. 8

Weight Per Package Pounds 2-1/2

Dealer Package 6 pieces.

CLAM SHELL VENTILATOR-Fig. 339 SP

Brass - Chromium Plated

Beautifully styled to enhance the appearance of any boat. Bored and countersunk for No. 6 screw.

Each \$3.50 Width Opening Inches 2-1/2

inches 1-5/8

Base Dimensions Inches 4x3-3/4

Weight Per Package Pounds

Dealer Package 6 pieces.

MIDGET CLAM SHELL VENTILATOR—Fig. 315 SP 18-8 Stainless Steel - Polished

Here's a streamlined, midget ventilator with many uses including shielding gas tank vents.

No. 2

Each \$ .95 Base Dimensions Inches 2 x 2

Height 9/16

Weight Per Package Pounds 1-1/2

Dealer Package 12 pieces.

LOCKER VENTILATORS-Fig. 330 SP 18-8 Stainless Steel - Polished

No. 2

Each \$1,10 Diameter Inches 3-1/4

Weight r Package Pounds 1-1/2

Dealer Package 12 pieces.



## ERKINS MARINE LAMP & HARDWARE GORP



Complete Per Pair \$2.70

Length Overall Inches 3-3/4

Diam. Sheave Overall 2-3/8

Length Strap Inches 1-5/8

Weight Per Package Pounds 4-1/2

Dealer Package 12 pairs. -★

IMPROVED SNAP HOOK PULLEYS-Fig. 634 SP All 18-8 Stainless Steel except the sheave which is white nylon.

Length Overall Inches Complete Per Pair \$3.40 4-5/8

Snap Throat Opening Inches

Diam. Sheave Overall Inches 2-3/8

Weight Per Package Pounds 5-1/4

Dealer Package 12 pairs. - \* -



Fig. 565 SP



FRERKI



Fig. 634 SP

#### TILLER ROPE TIGHTENERS-Fig. 732 SP

Cadmium Plated Steel Per Pair \$1.10

Stainless Steel Per Pair \$2.10

Length

Length Com-pressed Inches 5

Outside Diameter 1-1/16

Weight Per Package Pounds 5-1/2

Dealer Package 12 pairs. \*



Fig. 732 SP





\$1.00

For Rope Diam. Inches 3/16

Length Inches 1-1/4

Width Inches 11/16 Weight Per Package Pounds 2-1/2

Dealer Package 12 pairs.



Fig. 1226 SP

### TRANSOM PLATES-Fig. 1224 SP

Zamak Die Castings - Chromium Plated

No.

\$1.60

Length Overall inches 3-1/2 Dealer Package 12 pairs.

-★

Inside 1-7/8

Weight Per Package Pounds 3-1/4



Fig. 1224 SP

#### FENDER HOOKS-Fig. 1246 SP Zamak Die Casting -- Chromium Plated

Per Pair \$1.35 For Rope Diameter Inches 3/8

Plate Inches 1-3/4x1-1/4 For

Weight Per Package Pounds 2-3/4

Dealer Package 12 pairs.





Fig. 1246 SP

FENDER LOCK-Fig. 1299 SP Zamak Die Casting - Chromium Plated

Attach and detach fenders instantly, eye is permanently fastened to fender line, it quickly engages the deck flange and stays there until its job is done.

> Per Pair \$2.15

Flange Inches 1-1/2 I.D. Eye Inches 3/8

Weight Per Package Pounds 2-1/4

Dealer Package 12 pairs.







# PERKINS MARINE LAMP & NARDWARE GOR




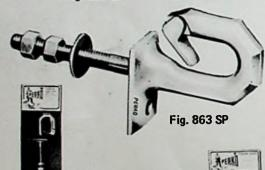


Fig. 1235 SP










Fig. 1225 SP



#### BOW EYES-Fig. 1232 SP

Die Cast Zamak Eye — Chromium Plated — Forged Steel Shank, Nut and Washer

No.	Each	Length Shank Inches	Length Thread Inches	Diameter Shank Inches	Inside Eye Inches	Weight Per Package Pounds
1	\$2.00	3	2-1/2	3/8	1	4
		Deat	er Package	e 6 pieces.		

#### BOW EYES-Fig. 1235 SP

Die Cast Zamak Eye — Chromium Plated — Forged Steel Shanks, Nut and Washer — Shanks Are One Continuous "U" Bolt Cast Inside Eye

No.	Each	Length Shank Inches	Length Thread Inches	Diameter Shank Inches	Inside Eye Inches	Weight Per Package Pounds
1	\$2.15	3	2-3/4	5/16	1	4-1/4

Dealer Package 6 pieces.

### BOW EYES—Fig. 237 SP

18-8 Stainless Steel - Polished

No.	Each	Length Shank Inches	Diameter Metal Inches	Length Thread Inches	Inside Eye Inches	Weight Per Package Pounds
1	\$2.75	3	5/16	2-1/16	1	2
		Deal	or Package	6 nieces		

#### WATER SKI TOWING HOOK-Fig. 863 SP

For Mounting Through Transom — Zamak Hook — Steel Bolt — All Chromium Plated

Each <b>\$3.10</b>	Length	Diameter	Length	Length	Weight
	Overall	Bolt	Boit	Thread	Per Package
	Inches	Inches	Inches	Inches	Pounds
	6	5/16	3-1/4	2-1/2	3-3/4
		Dealer Packa	ge 6 pieces	:	

## ROUND GRIP TRANSOM HANDLE—Fig. 1231 SP Zamak Die Casting — Chromium Plated

Per Pair \$2.85	Length Overall Inches 6	Length Inside Inches 3-1/2	Height Inside Inches 1-5/16	For Screw No.	Weight Per Package Pounds 6-3/4
		ealer Pack	age 6 pairs.		

#### STEP PLATES-Fig. 1225 SP

Zamak Die Casting - Chromium Plated - With White Moulded Rubber Step Pads

No.	Complete Per Pair	Overall Dimensions Inches	For Screw No.	Weight Per Package Pounds
0	\$3.60	8-3/8×2-1/4	6	3
1	4.30	8-3/4x3-1/4	6	4-3/4
	De	aler Package 3 pa	irs.	

## TRANSOM DRAIN PLUGS-Fig. 414 SP For Outboard Boats — Plain Brass — With Safety Chain

To tighten plug, raise handle to position illustrated. Remove plug while boat is in motion and water will drain out. Install in lowest part of transom. Watertight when closed.

No.	Each	Tube Inches	Overall Inches	Tube Inches	Per Package Pounds
1	\$2.20	1	2-1/2	2	4



## BRING MARINE LAMP & DARDWARE CORP.

#### NORTH RIVER ROWLOCKS-Fig. 1228 SP Zamak Die Casting - With Delrin Bearing in Socket Between Horns, 1-3/4 Inches

Complete Per Pair

Dealer Package 6 Prs.

Weight Per Package Pounds 8-1/2

Chromium Plated

\$5.20

RIBBED SIDE PLATE ROWLOCKS-Fig. 1263 SP Zamak Die Castings - With Delrin Bearing in Socket

Between Horns, 1-3/4 Inches

Complete Per Pair

Dealer

Weight Per Package Pounds

Chromium Plated

\$5.00

6 Prs.

8

**ROUND ROWLOCKS** WITH FANCY SOCKET-Fig. 1268 SP

Zamak Die Castings - Delrin Bearing in Socket - Inside Diameter Horns, 2 Inches

Chromium Plated

Complete Per Pair \$5.10

Package 6 Prs.

Weight Per Packas Pounds

8-3/4

#### HAND WINDSHIELD WIPERS-Fig. 533 SP

The arm is extensible from 9 to 12 inches, spring tension is adjustable for best wiping pressure.

\$7.50

Length Overall Inches 15 to 18 Diam. Shaft Inches 3/8

Length Handle Inches 2-3/8

Weight Per Package Pounds

For thickness of wood up to 1-1/8 inches.

Dealer Package 3 pieces.

#### BOAT HOOK HOLDERS-Fig. 492 SP 18-8 Stainless Steel - Polished

Will accommodate poles up to 1-1/2 inch in diameter, and hold them firmly in place.

Per Pair \$1.50

Length 3-1/2

Width 1

Weight r Package Per Pack Pounds

Dealer Package 12 pairs.

"HOLDALL" SPRING CLAMPS-Fig. 502 SP 18-8 Stainless Steel - Polished

Excellent for stowing fishing rods, boat hooks, oars, swab, broom, flashlight, flagstaff, pump, etc.

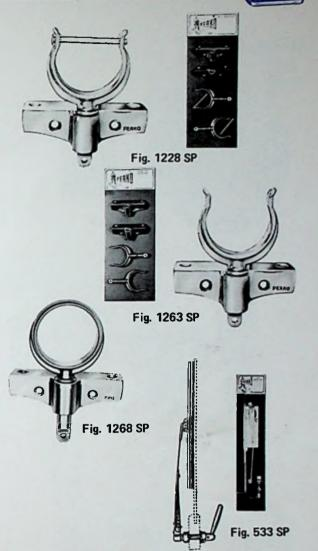
Per Pair \$1.15

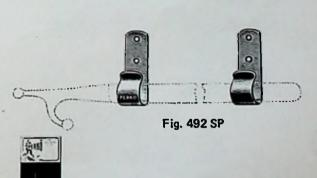
5/8 to 1-1/4

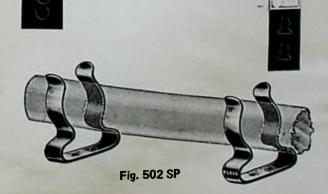
1-1/2

1/2


Dealer Package 12 pairs.







## PERKINS MARINE LAMP & HARDWARE GORF





#### IMPROVED SAFETY MAIN SWITCH-Fig. 85-A SP

Red Lexan Plastic Housing - Vapor Tight - Bakelite Control Knob - Copper Contacts - Brass Terminals - Stainless Steel Spring.


For Use With Alternators or Generators.

Rated at 210 amperes continuous, 315 amperes intermittent. (6, 12, and 32 volts)

Supplied for flush mounting with battery cable through bulkhead.

Tested and accepted for labeling and listing by the Yacht Safety Bureau, Inc.

For 2 or more batteries.



Each	Diameter Inches	Depth Inches	Weight Per Package Pounds
\$14.25	5	1-3/4	4

Dealer Package 3 pieces.

PUSH AND PULL SWITCHES-Fig. 105 SP All Brass - 3/4 Inch Knob - 20 Amp.

No.	Chromium	Diam.	For Wood	Length	Diam.	Weight
	Plated	Neck	Thickness	Overall	Knob	Per Package
	Each	Inches	Inches	Inches	Inches	Pounds
1	\$1.95	3/8	1	3	3/4	3

Dealer Package 12 pieces.



#### MOMENTARY STARTER SWITCH OR DASHBOARD HORN BUTTON-Fig. 255 SP

All Brass - Push Button Type - 2 Point, 2 Terminal Spring Action - Chromium Plated Button - 20 Amp.

> Diameter For Wood Neck Inches Pounds Each \$2.30 5/8 Dealer Package 6 pieces.



IGNITION LOCK SWITCH-Fig. 316 SP Brass - Face Plate Chromium Plated - 2 Terminal - 2 Keys - 30 Amp.

Weight Per Package Diameter Neck Inches Length Neck Inches \$3.00 3/4 3/4 Dealer Package 6 pieces.

TRIPLEX MOTOR BOAT WHISTLE-Fig. 167 SP **Plastic** 



Pounds

Dealer Package 12 pieces.



Fig. 167 SP

...1-3/4

1-1/2

## PEDKINS MADINE LAMP & HADDWADE GODP,

#### VINYL FISHING POLE HOLDER-Fig. 1104 SP With Brass Chromium Plated Brackets

Each \$4.40 9

Length Overall Inches

Inside Diameter Inches 1-3/4

Outside Diameter 2

Weight Per Packag Pounds Width Bracket Inches 3-1/4 6

Dealer Package 6 pieces.

#### OUTRIGGER TROLLING PIN OR CLIP-Fig. 469 SP

High Impact Plastic - Orange Color - Stainless Steel Eyes and Spring - All Salt Water Resistant - High Visibility

> Per Pair \$2.95

Dimensions Inches

Weight Per Package Pounds 3

3-1/2×1-1/2

Dealer Package 6 pairs.



Stainless Steel

Will fit various sizes of deck plates up to 3 inches.

Each \$1.45 Length Overall Inches 5-3/4

Diameter Metal Inches 3/16

Weight Per Package Pounds 1-1/2

Dealer Package 6 pieces.

#### WIND PENNANTS-Fig. 435 SP

Adjustable Counterbalance - Aluminum Pennant - Brass Standard - Red Anodized Finish

Pennant swings and has an adjustable counterbalance should the weight of the pennant change from the application of paint or attachments of any kind.

Perfect balance makes this pennant instantly responsive to the lightest of winds.

For Mast 1 inch Diam. at Top, 5/16" Hole

Each \$5.15

Size of Pennant Inches 6-1/2x3 Height Overall Inches 6-1/2

Weight Per Package Pounds 3

Dealer Package 6 pieces.

### SAFETY MOORING HOOKS-Fig. 606 SP

Drop Forged Steel - Stainless Steel Spring

These hooks, although light in design, have exceptional

strength.

No.

1

Galvanized Each \$1.25

3/4

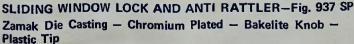
Length Overall Inches 4

Throat Opening Inches 3/4

Weight Per Package Pounds

2-1/2

Dealer Package 12 pieces.



\$3.85

1-5/8 Dealer Package 6 pairs.

Mounting Plate Inches 1 x 5/8

Inches 1-1/8

Pounds

Fig. 937-SP














Fig. 435-SP







## PEDKINS MARINE LAMP & NARDWARE GORP





Fig. 776 SP



No.

Each \$5.00 Dimensions Plate Inches 3x2-1/4 Inside Handle Inches 1-3/4x1 Weight Per Package Pounds 1-1/4

Dealer Package 6 pieces.





Fig. 575 SP

FLUSH HATCH LIFTING RING—Fig. 575 SP Silicon Bronze — Chromium Plated

No recess to catch heels, chair or table legs, etc.

Plate Inches

Each \$3.90 Inside Ring Inches Weight Per Package Pounds 1-1/2

2×2-5/8 1 1-Dealer Package 12 pieces.





Fig. 841 SP

FLUSH RING PULLS—Fig. 841 SP Die Cast Zamak — Chromium Plated

> Each \$1.90

Size Plate Inches Weight Per Package Pounds 1

1-3/4×1-3/8

Dealer Package 12 pieces.






Fig. 1102 SP

CUPBOARD CATCHES —Fig. 1102 SP Die Cast Zamak — Chromium Plated

Each \$3.95

Without Strike Inches 1-3/8x1-7/16 Weight Per Package Pounds

Supplied complete with flush and 3/8 inch offset strike.

Dealer Package 6 pieces.







CUPBOARD BOLT—Fig. 1101 SP Die Cast Zamak — Chromium Plated

Each \$2.60

Without Strike Inches 1-1/2x1-1/2 Weight Per Package Pounds 1-1/4

Dealer Package 6 pieces.





Fig. 1216 SP

SPRING TYPE DOOR BUTTON—Fig. 1216 SP Zamak Die Casting — Chromium Plated

Eliminates rattling doors. Phosphor bronze coil spring under knob holds button snugly against the plate. Nylon tips under button prevent marring of chrome surface. Drilled and countersunk for #6 screw.

Each \$1.70 Plate Diameter Inches 1-11/16 Width Less Keeper inches 1-3/16 Weight
Per Package
Pounds
1-3/4

Dealer Package 12 pieces.



### PERKINS MARINE LAMP & HARDWARE CORP.

#### CABIN DOOR HOOKS—Fig. 1199 SP Zamak Die Castings — Chromium Plated

Length Hook Inches Weight Per Package Pounds

Each \$1,30

1-3/4

2

Dealer Package 12 pieces.







#### SECURITY HINGED HASPS-Fig. 1198 SP

Zamak Die Casting - Chromium Plated

Clo tno

Length Closed Inches

Width Inches 1 Weight Per Package Pounds 2-1/2

Dealer Package 12 pieces.





### IMPROVED ELBOW CATCHES—Fig. 1056 SP Zamak Die Casting — Chromium Plated

Siz Bas Weight Per Package Pounds

Each \$1.85

Each \$2,30

1-1/8x9/16

Pound:

Dealer Package 12 pieces.



Fig. 1056-SP



Grey Delrin Ball Stud — Polyethylene Catch — Holds Door Firmly in Place Against Vibration and Motion

Per Pair \$.95 Stud Size Inches 1-1/8x3/8 Catch Size Inches 1-3/8×7/8 Weight Per Package Pounds

Dealer Package 25 pairs.





Œ

0.0



Fig. 559-SP

CUDDY DOOR HINGE-Fig. 950 SP

18-8 Stainless Steel - Polished - Stainless Steel Pin - Thickness .075 Inches

A good sturdy hinge strong enough for all doors but lightweight for cupboard and closet doors.

Per Pair \$3.10 Length Open Inches

Width Inches 1-1/2 Diam. Pin Inches 3/16 Weight Per Package Pounds 2

Dealer Package 12 pairs.



Fig. 950-SP



TRANSOM HANDLES—Fig. 775 SP Silicon Bronze — Chromium Plated

No.

Per Pair \$6.60 Length Overall Inches 5-3/4

Dealer Package 6 pairs.

Length Inside Inches 3-3/4 Weight Per Package Pounds 4





Fig. 775-SP

### PERKINS MARINE LAMP & HARDWARE CORP.

Litho Arts, Inc., Miami. PRINTED IN U.S.A.




Figure Number	Page	Figure Number	Page	Figure Number	Page
•	23	56 59		115 116	
	27	60			135
	24	61		118	
	27	62		119	112
0-8	25	64	87	120	150
	25	65		121	49
0-10	23	66		122	
	24	67		124 125	
0-50	24	68		125	37
0.80	25	69		126	
0-90	25	70		127	
		72	00	128 129	
		73		129	
4	26	74-1			
5	26	75		133	
		76		138 141	
		77		142	
		79		144	
18	26	70			T ME
19	26	80		145	
20	26	81		146	
		82		147	
		84	00	149	
23	31	<b>U</b>			
27	59		53	150	
28	59	86		151	
		87		153 154	
		88			127
31					
32	30	• • • • • • • • • • • • • • • • • • • •	135		135
	59	91		157	
_		93		159	
		94	40	160	113
30			100	404	440
		95		161	
	22	96		163	
		98		164	-
	133	99		165	
77			100	407	
45	141	100		167	
		101		168	
	22	104	• • • • • • • • • • • • • • • • • • • •	176	
		105		177	
30		400	AF	470	145
• • • • • • • • • • • • • • • • • • • •	133	106		178	
	47	108		180	
		113			125
	4		135	186-P	
33					



Figure	Dana	Figure Number	Page	Figure Number	Page
Number	Page	IAGILIDE	Paye	Number	raye
190	89	254	109	312	62
	54	255	53	313	65
	154	256	44	314	138
193		257		315	73
194	4.00	258		316	53
104		100			
196	49	259	44	317	93
	150	260		318	61
	80	261		319	
202		262	100	320	
203	00	263		321	
204	80	264	42	322	87
205		265	22	323	73
	80	266		324	73
208		267	Total Control of the	325	137
209		268		326	101
		101 1-11 11 11 11 11 11			
211	154	269	44	328	98
212		270	48	329	13
	79	271		330	- 4
214		272		331	86
215	404	274	40	332	
217	58	275	55	333	137
218		276	48	334	
219	128	277		335	75
220	128	279	133		75
221	128	280	133	337	46
222	48	282	43	338	73
224	109	285	135	339	73
228	62	286	43	340	46
229	129	287	43	341	59
230	42	288	43	342	75
231	42	290	135	343	128
233	122	291	43	344	115
234	9	292	43	345	109
235	9	293	43	346	48
236	117	294	60	347	84
	116	295	98	349	90
238		296	60	350	87
040	116	297	67	351	115
240		298	98	352	98
242	42	299	103	353	98
243	Sales Sales				
	154		60	354	
245			42	356	85
		303		357	
	42		53		130
	106	305	65	359	126
248-P	45	207	With	000	27 15 1
	45		155	360	
	45		60	361	
	108		14	000	13
	108			363	
	THE REL	311	87	364	69



### PERKINS MARINE LAMP & DARDWARE CORP.

Figure

Figure Number	Page	Figure Number	Page	Figure Number	Page
365	69	441	92	503	. 106
366		442		506	
367		443		507	
368		444		508	
370		445	*	509	
3/0		440	133	303	. 100
371	13	447	117	510	. 76
372	59	448	162	511	. 51
375	15	449	162	512	. 51
379	125	450	58	513	. 76
380	124	451	159	515	. 106
381	52	452	162	517	. 50
382		453		519	
385		454		520	
		455		521	
390	139	456	102	523	. 140
391	85	457	102	525	. 109
392		458	102	526	. 104
394		459		527	
395		460		528	0.00
396		461	0.91	529	
397		464		530	. 111
398	139	465	137	531	. 51
400	118	466	138	532	. 46
401	118	467	83	533	. 128
402	118	468	158	534	. 64
403	33	469	150	ESE	CA
				535	
				536	
405		472	1000	538	
406		473		539	
407	108	474	35	540	. 33
409	117	475	162	541	. 33
410		483		542	
411		484		544	
413		485		544-A	
414		487		545	
Mary Committee of the C	2012	UK-way was a second	027	ISTORIO CONTRACTORIO	100
414-A		488		546	
417		489		550	
419		490		554	145
420	90	491	12	555	60
421-A	12	492	109	556	153
422	12	493	103	559	145
422		493-A		562	
	55	494		564	
424	13	495			
428	112	496			-
431	113			565	132
432	124	497	125	566	110
433		498	125	567	143
435		500	140	570	
		501		571	76
		502		572	111
440		617	, BK 55		100



Figur Numb			Figu	re		Figu		
Numb	er	Page	Num	ber	Page	Num	Der P	age
574		144	669		. 115	742		114
575		147	671		. 100	744		7 <b>7</b>
578		134	672		. 100	745		52
			673			747		47
		_	_			748		
586		84	674		. 94	748		77
589 .		100	675		. 94	749		47
		163	677		. 83	750		114
			678			751		47
			679			752		113
		-				753		
596-A		27	680		. 138	753		61
604 .		45	681		. 82	754		130
605 .		8	682		. 82	755		107
			684		. 82	757		114
			686		. 91	759		141
608 .		113	687		. 11	761	• • • • • • • • • • • • • • • • • • • •	61
609 .		9	886		. 52	762		147
610 .		149	692		. 98	763		61
			693			765		110
			694			766		110
						767		
613 .		136	597		. 127	/0/		112
622 .		140	700		. 141	768		152
623 .		140	701		. 81	769		127
624 .		140	702		. 81	770		148
626 .		50	704		. 79	771		77
			705		1 11	772		152
027 .		30	,00		. 13	112		132
000								
		•	706		. 91	773		153
		91 7	707		. 22	775		119
634 .		132 7	708		. 91	776		147
635 .	1	149 7	709		. 79	778		70
638 .	1	121 7	714			780		82
								-
639 .	1	21	117		445	704		00
			117	• • • • • • • • • • • • • • • • • • • •	1 1 1 1	781		82
						782		77
642 .	1	72 7	21		. 79	783		74
643 .	1	22 7	22		. 79	784		71
644 .	1	22 7	23		. 80	785		138
						111		
645 .		8 7	27		. 84	786		55
			28		I I I	787		71
				• • • • • • • • • • • • • • • • • • • •				
			29 .	• • • • • • • • • • • • • • • • • • • •	. 78	789		72
	122, 1		30 .		. 94	790		71
650 .	************	72 7	31 .		. 94	791		70
1								
651		72 7	32		. 130	792		97
652			33			793		97
653								
654		70	35	• • • • • • • • • • • • • • • • • • • •		795	**************	89
657		05		• • • • • • • • • • • • • • • • • • • •		796	• • • • • • • • • • • • • • • • • • • •	92
His Bar		7	36	• • • • • • • • • • • • • • • • • • • •	. 43	797	************	147
658		14	40-					
		100	737		. 78	800		68
659		136	738		. 107	801	*************	68
		11	739			802	******************	68
661		94				803		92
662 .		00	741			804	***************	
		Marie Control				00-1	**************	89



Figure Number	Page	Figure Number	Page	Figure Number	Page
805	68	905	135	962	17
806		906		963	
807		907		964	
808	151	908	73	965	
809	68	910-A	19	966	
810	68	911-A	19	967	127
811		912-A	19	968	
815	96	913-A	19	969	54
818	96	914	95	970	54
819	99	915	16	971	54
821	86	916	125	972	17
823		917	135	973	
825	84	920	142	974	54
826	106	921	155	975	149
827	106	923	155	976	95
834	86	924	152	977	123
835		925	149	978	
838	93	927	142	979	153
841	147	928	142	980	75
842	136	929	152	981	123
850	110	930	142	982	31
851	110,	931	73	983	
852	112	932	129	984	75
853	119	933	141	985	31
854	119	934	148	986	30
857	130	935	148	987	151
861		936	125	988	
863	4.00	937	148	989	
865	97	938	19	990	123
866	72	939	15	991	134
867	72	940	89	992	123
868		943		993	
869	_	944	17	994	
870	72	945	16	995	134
871	71	946	98	996	134
872	71	947	144	997	134
873		948		999	
877		949		1001	
881		950		1002	
882		951-PC	151	1003	
883	66	951-SC	152	1005	37
884	11 11	952		1006	
885		954	148	1008	
896		955	20	1010	
898		956	144	1011	
900	135	957	144	1012	39
901		958		1013	
902		959		1014	
903		960	142	1015	
904		961	99	1016	



Figure Number	al series	Figure	STATE OF THE PARTY	Figure Number	
Number	Page	Number	Page	Number	Page
1017	109	1131	57	1194	6
1018		1132	57	1195	_
1019	101	1133	56	1196	6
1020	117	1134	10	1197	7
1023	41	1135	10	1198	153
1024	41	1137	10	1199	144
1025		1138	19	1200	
1032	41	1139	19	1201	18
1040	83	1144	4	1202	3
1041	136	1146	3	1203	3
1042	136	1147	9	1204	110
1043		1148-A		1206-A	
1044		1150		1207	
1045		1151	28	1208	
1051	145	1152	28	1209	_
1053	144	1153	28	1210	105
1055		1154		1210	
1056		1155		1216	
1058		1156		1216-B	
1062		1157		1217	
					_
1063	1 1 1 1 1	1158	29	1218	3
1064		1159	· · · · · · · · · · · · · · · · · · ·	1219	58
1065		1160		1220	147
1069		1164	· · ·	1221	
1082	43	1165	32	1222	119
1087	33	1166	32	1223	112
1088	96	1167	32	1224	
1089	96	1168	32	1225	
1090		1169	32	1226	130
1092	100	1170	32	1227	120
1100	163	1171	32	1228	120
1101	143	1172		1229	
1102	143	1173	32	1230	
1103	147	1174	32	1231	
1104	163	1175	155	1232	116
1105	143	1176	137	1233	8
1106		1177		1234	_
1107	163	1178		1235	
1108	146	1179	126	1236	
1110	149	1180	126	1237	
1112	146	1181	7	1238	74
1113		1182		1238	
1116		1183		1240	
1122	57	1184		1241	
1123	57	1188		1242	
1124	.: 57	1100	STEE	1243	Time
1125		1189			
1126		1190		1244	
1127		1192		1246	
1128		1193		1247	
			RECEIVED A		



### PERKINS MARING LAMP & HARDWARE CORP.

#### INDEX OF FIGURE NUMBERS

Figure Number	Page	Figure Number	Page	Figure Number	Page
1248	104	1264	20	1283	18
1249		1265			
		1000	-		120
					120
1251			121		144
1252	54	1268	121	1288	132
1253	112	1269	121	1289	136
1254	58	1271	74	1290	
1255	132	1275	105	Mill	126
1256	129	1276	105	1292	112
1258	10	1277	132	1293	150
1259-A	10	1278	18	1294	8
1260	2	1279	18	1295	58
1261	129	1280	18	1296	132
1262	120	1281	18	1297	124
1263	120	1282	18		124
				1299	114
				6400	

#### INDEX OF FIGURE NUMBERS OF SKIN PACK ITEMS AVAILABLE

Figure Number	Paye	Figure Number Page	Figure Number Pag	je
33 SP	166	544-A SP 168	1104 SP 17	3
34 SP	166	546 SP 168		
36 SP	166	559 SP 175		
85-A SP	172	565 SP 169	1198 SP 17	
105 SP		566 SP 167	1199 SP 17	
119 SP	168	575 SP 174	1216 SP 17	14
167 SP	172	578 SP 167	1218 SP 16	36
217 SP	166	606 SP 173	1223 SP 16	37
237 SP	170	634 SP 169	1224 SP 16	
255 SP	172	732 SP 169	1225 SP 17	
315 SP	168	775 SP 175	1226 SP 16	6 <del>9</del>
316 SP	172	776 SP 174	1228 SP 17	71
330 SP	168	827 SP 173	1230 SP 16	66
339 SP	168	841 SP 174	1231 SP 17	70
414 SP	170	863 SP 170	1232 SP 17	70
435 SP	173	937 SP 173	1235 SP 17	70
469 SP	173	950 SP 175	1246 SP 16	59
492 SP	171	1056 SP 175		
502 SP		1101 SP 174	1253 SP 16	57
533 SP		1102 SP 174	1263 SP 17	/1
sell abs velor			1268 SP 17	11
			1289 SP 16	57
			1299 SP 16	19



Α	В	С
Page	Page	Page
Acorn Nuts 137	Top Fittings 134	Chain —
Adapters -	Bolts —	Deck Pipe 114
Electric 43, 48	Barrel 144	Portlight 92
For Exhaust Duct 71	Cupboard 143	Roller 94
Pipe to Hose 88	Eye 140	Steerers 94
Adjusters —	Ship 144	Cheek Blocks 132
Hatch	Books, Log 91 Bow –	Chimneys 42 Chocks —
Alcohol -	& Anchor Lights,	Anchor 141
Stove Parts 69	Combination 6, 7	Bow 112, 113
Stove 69	Chocks 112, 113	Stern 112, 113
Anchor & Bow Lights,	Eyes	Choke Controls 98
Combination 6, 7	Lights 2 to 7 16 to 26	Clam Shell Ventilators 72, 73 Clamps —
Anchor Chocks 141	Lights 2 to 7, 16 to 26  Bowden —	Bowden Casing 98
Anchor Lights 6, 7, 12 14, 18, 19, 27 to 35	Wire and Casing 98	Gas Tank 105
Anchor Shackles 138	Wire Clamps 98	Hatch Hold-Down 146
Anchors 141	Boxes	Hose 100, 107
Anti-Rattles 148	Stuffing 96, 100	Spring 109
Arresters, Flame 102	Watertight Connection 54	Tiller Rope 130
Ash Trays 89	Brackets —	Cleaners, Windshield 128
Axe Brackets 137	Axe 137	Cleats 110, 111
	Table 114	Clips —
	Windshield Mounting 127	Flag Pole
В	Breakdown Lights . 28 to 31	Line Support 49 Wire Rope 137
	Bridge Lights 36 to 39	Clutch Control Handle 98
Bailers, Boat 79	Bulbs, Electric 46, 68 Bulkhead Lantern 40	Coaming Pulleys 132
Ball Joints 97	Buoy Holders, Ring 109	Coat & Hat Hooks 149
Barge Lights	Burners —	Cockpit Scupper 107
Basin Pumps 83 Basins 84	For Alcohol Stoves 69	Cocks, Sea 86
Basins 84 Battery –	Hinge 42	Collars —
Lights 22, 34, 35	Oil 42	Electrolysis 108, 109
Switches 54	Butt Hinges 150	Rudder 96
Bells —	Buttons —	Combination
Fog 90	Door 146	Bow & Anchor Lights 6, 7
Smoke 62	Horn Push 55	Bow Lights 2 to 7, 16 17, 21, 23
Berth Lights 59		Bitt & Rope Deck
Bilge Pump —		Pipes 113
Parts 80, 81	C	Flag Pole & Light 8, 9
Switches 82 Bilge Pumps 80 to 82	Cabin	Oar Sleeve & Stop 122
Bitts 112	Cabin — Door Hooks 144	Transom Vent &
Blinker	Fixtures 58, 59	Stern Light 75
Signal Light 33	Lamps, Oil 62	Companion way Step 115
Blocks 131, 132, 133	Windows 92	Compass Light 22
Blower & Ignition	Cabinet Hinges 151, 152	Connecting Links 138 Connection Box 54
Switches 70	Cabinet Latches 146	Connections —
Blowers 70	Cable —	Electric 47,48,54 to 57
Boarding Steps 115	Outlets 55	Ship to Shore 56, 57
Boat —	Straps 49	Thru-Hull 86, 87
Bailers	Can Holder	Watertight 54, 55
Cover Sockets 134	Cans, Oil 101	Connectors, Electric 47 to 57
Drainers 79	Caps, Gas Tank 105 Casing —	Continuous Hinge 154
Hook Holders 109	Bowden 98	Control —
Hooks 109	Clamps 98	Handles, Clutch 98 Parts 97
Scrapers 155	Catches, Door 143, 145	Parts 97 Rod Sockets 98
Snaps	Cattleing Leans 155	Hod Sockets 90



## PERKINS MARINE LAMP & DARDWARE CORP.

С	E	
Page	Page	Page
Wire Sockets 98	Cabin Fixtures 58, 59	Fixtures —
Controls, Throttle 94	Connections 47, 48	Electric Cabin 58, 59
Convertible Boat Top	54 to 57	House 40, 41
Fittings 134	Connectors 47 to 57	Truck 13
Course Protractors 91	Plugs 47, 54	Vapor-Proof 33
Cowl Ventilators 76	Sockets 43, 48, 49	Flag Pole —
Crank Case Pump 80	Switches 52 to 55	Clips 9
Cuddy Door Hinges 151, 152	Water Faucets 84	Lights 8 to 11
Cupboard —	Water System Pump 82	Sockets 128
Bolts 143	Electrolysis Eliminators	Flag Poles 5, 8, 9
Catches 143	108, 109	Flag Staffs 5
Door Holders 145	Exhaust	Flame Arresters 102
Turns 143	Blowers 70	Flange —
Cups, Grease 99	Duct 72	Eyes 131
Curtain-Fasteners 134, 135	Fittings 107	Nuts 87
odi will i dottollo i i i i o i,	Pipe Flanges 107	Flanges —
	Tube Flanges 107	Exhaust Pipe 107
	Eye —	Exhaust Tube 107
D	Bolts 140	Flap Hinges 153
	Straps 131	Floodlights 22, 62
Control of the same of	Eyes —	Flush
Deck –	Bow 116	Drop Handles 147
Blocks 131	Flange 131	Hatch Lifting Handles 147
Lights 93	Halyard 9	Hatch Lifting Rings 147
Pipes, Rope & Chain . 114	Lashing 117	Pulls 147
Plate Keys 104, 106	Lifting 117	Ring Catch 145
Plates 104	Transom 117	Fog Bells 90
Straps		Fog Horns 90
		Founts, Oil 43
Dock Line Springs 141	Fire more	Frames for Sink 84
Dome – Glasses 45		Frames for Windows 92
Lights 60, 61	Fore Eubourt 70	Fresnel —
Door –	Fans, Exhaust 70	Globes 45
Buttons 146	Fasteners — Curtain 134, 135	Lenses 44
Catches 145	Door 146	Friction Catches 145
Fasteners 145, 146	"Durable Type" 135	Fuel Filter 103
Hinges 151, 152	Hatch 127	Fuel Tank Filler 105
Holders 145	"Lift Type" 135	Fuel Strainer 103
Hooks 144	Refrigerator 146	Funnels 69, 137
Stops 144	Sash	Fuse —
Drain Fittings for Sink 84	Table Leg 148	Holder 50
Drain Plugs 78	Faucets 84	Panels 50
Drainers, Automatic Boat 79	Fender -	
Drawer —	Hooks 114	
Knobs 149	Locks 114	Market and the second s
Pulls 149	Moulding 154	G
Drip Moulding 154	Fids, Hand 155	
Drop Handles 147	Filter, Fuel 103	Galley-
Duct, Adapters 71	Filters, Water 103	Pumps
Duct, Exhaust 72	Fishing —	Sinks 85
Duct, Exhaust	Pole Holders 159, 162, 163	Gas —
	Pole Liners 163	Strainers 103
E	Rod Racks 163	Tank Caps 105
	Rod Sockets 159, 162, 163	Tank Clamps 105
TH. 0 4.1	Fittings —	Tank Vents 106
Elbow Catches 145	For Boat Tops 134	Gasoline —
Electric —	For Bow and Stern	Funnel 137
Adapters 43, 48	Rails 123	Lock Off Valve 102
Bilge Pumps 82	For Sinks 84	Strainers 103
Bulbs 46	I OI OIIINS	Off diliona sassassassassassassassassassassassassa

186




G	Н	K
Page	Page	Page
Gear Pumps 82	Shortside 150, 151	Keel Plates 117
Glass Holders 89	Strap 150	Keys, Deck Plate 104, 106
Glasses —	"T"	Knobs, Drawer 149
Dome Light 45	Holders —	SV
Globes 42, 45	Boat Hook 109	
Grab Rail Posts 124	Can 89	SELLEN Bright Local grant
Grab Rails 125	Door 144, 145	
Grease Cups 99	Fishing Pole 159, 162, 163	Ladder
Guides, Tiller Rope 129	For Ring Buoy 109	Hinges 153
Guides, Pole Line 158	Fuse 50	Hooks 115
	Glass 89	Locks 115
	Outrigger Pole 159	Lamps —
Н	Pot 69	Cabin
The state of the s	Spring 109	Dashboard 55
The state of the s	Hooks —	Wall 41, 62
Halyard Eyes 9	Boat 109	Lanterns —
Hand —	Cabin Door 144	Bulkhead 40
Fids 155	Curtain 134, 135	Navy or Lifeboat 27
Punches 135	Coat & Hat 149	Ships 40, 41
Rail Sockets 124	Fender 114	Lap Links 138
Screw Drivers 135	Ladder 115	Lashing Eyes 117
Searchlight 63	Lashing 134	Lashing Hooks 134
Tool	"S"	Latches —
Windshield Cleaners 127	Safety Mooring 136	Cabinet 146
Handles —	Ski Towing 116, 128	Door 142, 143
Bow	Snap 136	Rail 125
Clutch Control 98 Drop 147	Utility 149 Wardrobe 149	Refrigerator 146
For Control Wire 98	Horn Push Button 55	Lavatory Pumps 83
Hatch Lifting 147	Horns, Fog 90	Lavatories 84
Sliding Window 148	Hose Clamps 100, 107	Lead Lines 89
Transom 119	Hose, Rubber 79	Leads, Sounding 89
Hasps 153	House Fixtures 40, 41	Leathers, Oar 122
Hatch —	Hull Connections 86, 87	Lenses, Fresnel 44
Adjusters 147	the state of the s	Lifting Eyes 117
Fasteners 127, 146		Lighting Switches 52, 53, 54 Lights —
Hinges 153		Anchor 6, 7, 12, 14, 18
Hold-Down Clamps 146	HAT MAS	19, 22, 27 to 35
Lifting Handles 147	Totale Lon.	Barge
Lifting Rings 147		Battery 22, 34, 35
Moulding 154	Ignition Switches 53	Berth 59
Support Hinges 147	Ignition & Blower	Blinker
Trim 154	Switches 70	Bow 2 to 7, 16 to 26
Hawse Hole Plate 113	Inlet —	Breakdown 28 to 31
Hinges —	Connections 86, 87, 88	Bridge 36, 37, 38, 39
Butt	Strainers 88	Combination 2 to 7, 21, 23
Butterfly 152	Intake Water Strainer 103	Compass 22
Cabinet 151, 152	International Lights 16 to 21	Deck 93
Continuous 154 Cuddy Door 151, 152	Irons, Caulking 155	Distress or Globe 40
Flap 151, 152		Dome 60, 61
Hatch		Double Lens 32
Hatch Support 147		Flag Pole 8 to 11
Ladder 153	THE REPORT OF THE PARTY OF THE	Flashing 22, 35
Piano 154	** ** ** ** ** ** ** ** ** ** ** ** **	Flood 22, 62
Pull-Out 153	Chine mand une would vo?	For Windshield Mounting
Rail 125	Joints —	6 to 10
Semi-Concealed 153	Ball	International 16 to 21
	Universal 96	Mast 13, 14, 15



### PERKINS MARINE LAMP & DARDWARE CORP.

	IAI	1007
Page	Page	Page
Masshand 17 to 19	Mouldings 154	Switch 50
Masthead 17 to 19		
28 to 34	Mounting Brackets 127	Parallel Rules 91
Meal & Absent 13		Parts —
Mid-Channel 38, 39	50	Bilge Pump 79 to 82
Not-Under-Command	No N	Control 97
28 to 31		Gear Pump 82
Obstruction 36, 37	Name Plates, Switch 49	Steerer 97
Overtaken 28 to 34	Navy	Stove 69
Pier 36, 37, 38, 39		Pennants, Wind 89
Pole 6 to 13	Anchors 141	Piano Hinge 154
Range 18, 19, 28 to 34	Bilge Pump 81	Pier Lights 36 to 39
Cail Boot 4 22	Lantern 27	Pins, Brass 137
Sail Boat	Not Under-Command	Pipe, Flange 107
Searchlights 63 to 67	Lights 28 to 31	Pipes, Rope Deck . 113, 114
Side 16 to 34	Nut Eye Bolts 140	Plastic Whistles 90
Signal 33, 40, 41	Nuts —	riastic villisties 90
Sixty Day Anchor . 22, 35	Acorn 137	Plates —
Span 37 to 39	Flanged 87	Deck 104
Spreader 22	Lock 99	Hawse Hole 113
Stern 8 to 19, 28 to 34	Packing 99	Keel 117
Ten-Day Anchor 27		Ring on 117
Thirty-Day Anchor 35	Wing 137	Step 118
Towing 28 to 34		
Twenty-One Day		Switch Name 49
	0	Transom 122
		Plugs
Utility 58	Oar —	Drain
Whistle Signal 32	Leathers & Buttons 122	Electric 47, 54
Yardarm 13	Locks 120, 121, 122	Watertight 54
ine Support Clips 49		Pole Holders, Boat Hook 109
iners, Plastic 163	Sleeve, "Sav-or" 122	Pole Holders,
iners, Rubber 163	Obstruction Light 36, 37	Outrigger 159
ines, Lead 89	Oil_	Pole Lights 6 to 13
inks 138	Founts 43	Pole Sockets 128
ocker Ventilators 74	Lamps 62	Poles —
ocknuts 99	Pressure Switch 102	Flag 5 to 11
ocks —	Pumps 82	
	Oilers, Zinc 101	Outrigger158
Door 142, 143	Outboard Motor —	Portlights 92, 93
Fender 114	Transom Plates 122	Ports, Rudder 96
Ladder 115	Outlet Connections 86,87,88	Posts —
Oar 120, 121, 122	Outlets —	Grab Rail 124
Window 148	Cable 55	Stanchion 124
.og Books 91		Pot Holders 69
.ogs, Shaft 100	Water 88	Protractors, Course 91
ouver Ventilators 75	Outrigger —	Pulleys 132, 133
	Holders 159	Pulls —
	Pole Line Guides 158	Drawer 149
	Poles 158	Flush 147, 149
	Trolling Pin 158	Pump —
I have been a supplied that	Overtaken Lights 28 to 34	
M	CET SUSE WHIT SHIPS	Parts 79 to 8
		Strainers 79
Viarline Spikes 155	Signalidament	Switches 8
	Starte Switch Parkett servert	Pumps —
Wast Lights 13, 14, 15		Basin
Wasthead Lights 17 to 19	Packing Nute 00	Bilge 80 to 82
28 to 34	Packing Nuts 99	
Meal & Absent Light 13	Pads, Step 118	
Mid-Channel Lights 38, 39	Paint Scraper 155	Electric 82
Mirrors, Rear View 118	Palms, Sewing 155	Galley 83
Mooring —	Panels —	Gear 82
Bitts 113	Fuse 50	Lavatory 83
Hook Safety 136	Modular Switch 51	Wing 82

188



n	3	O O
Page	Page	Page
	Corone	Cham
Rail — 122 124 125	Screw	Stern 112 113
Fittings 123, 124, 125	Drivers	Chocks 112, 113
Hinges and Locks 125	Eye Bolts 140	Lights 8 to 19, 28 to 34
Rails, Grab 125	Scupper, Cockpit 107	Pole Lights 6 to 11
Range Lights 19, 28 to 34	Sea Cocks 86	Stop –
Receptacles, Wall 57	Sealed Beam Unit 63	Door 144
Receptacles, Watertight . 54	Searchlight Bulbs 46, 68	Window 148
Refrigerator —	Searchlights 63 to 67	Stoves —
Fasteners146	Shackles 138	Alcohol 69
Latches 146	Shades for Cabin Fixtures 59	Parts 69
Regulations for	Shaft —	Strainers —
Motor Boats IV-V	Logs 100	Fuel 103
Rigging Turnbuckles 139	Sheaves, Rope 129	Gasoline 103
Rim Locks 142	Shields —	Hull 88
Ring —	For Combination Bow	Inlet 88
And Deck Straps 117	and Anchor Light . 7	Pump 79
Buoy Holders 109	For Fixtures 59	Round 88
Catches, Flush 145	For Int'l Lights 11	Scoop 88
On Plate 117	Glare 7	Water 88, 103
Pulls 147	Ship to Shore —	Strap Hinges 150
Rings —	Connectors 56, 57	Straps —
Brass 129, 158	Side Lights 16 to 34	Cable 49
Hatch Lifting 147	Signal Lights 33	Deck 131
Ventilator 104	Sink Frames 84	Eye 131
Rope -	Sinks, Galley 85	Struts
Clamps 130		
Clips 137	Ski Towing Hooks . 116, 128	Stuffing Boxes 96, 99, 100
Deck Pipe 113, 114	Skin Pack Section 165 to 175	Stuffing Box Nuts 99
Guides 129	Sleeve, Oar 122	Switch —
Pulleys 131, 132, 133	Smoke Bell & Arm 62	Name Plates 49
	Snap Hooks 136	Oil Pressure 102
Thimbles 138	Sockets —	Panels 50
Tighteners 130	Boat Cover 134	Switches –
Tiller	Control Rod 98	Blower & Ignition 70
Rowlocks 120, 121, 122	Control Wire 98	Electric 52, 53, 54
Rubber –	Electric 43, 47, 48	Panels, Modular 51
For Portlights 93	Fishing Rod. 159,162,163	Pump 82
Hose 79	Flag Pole 128	Safety Main 53
Liners for Outriggers . 163	Hand Rail 124	Swivel —
Moulding 154	Outrigger Pole 159	Eye Blocks 133
Step Pads 118	Watertight 55	Eye Mooring Hooks 136
Rudder —	Sounding Leads 89	Eye Pulleys 132
Collars 96	Span Lights 37 to 39	Eye Snaps 136
Ports 96	Spikes, Marline 155	Swivels 140
Stuffing Boxes 96	Spotlight Unit 63	
Rudders 96	Spotlights 62 to 67	
Rules, Parallel 91	Spreader Lights 22	T
	Spring Clamps 109	
THE STATE OF THE S	Springs for Dockline 141	"T" Hinges 150
S	Spring, Tiller Rope 130	Table Brackets 114
"S" Hooks 138	Staffs, Flag 5 Stanchions 124	Table Leg Fasteners 148
Safety Main Switches 53		Tail Pieces
Sailboat Lights 4, 23	Starter Switches 52, 53	
Sash 4, 23	Steerer Parts 97	Caps 105
Anti-Rattler 148	Steerers 94	Clamps 105
Fasteners 148	Steering Wheels 95	Filler 105
"Sav-Or", Oar Sleeves . 122	Steps —	Vents 106
	Boarding 115	Terminal Blocks 55
Scrapers 155	Folding 115	Thimbles, Rope 138
Screens, Portlight 92	Sten Plates 118	Throttle Controls 94



# PERKINS MARINE LAMP & NARDWARE CORP.

T	U	W
Page	Page	Page
Thru-Hull Connections 86, 87 Tiller	Universal Struts 101 Utility Light 58	Wheels, Steering 95 Whistle Signal Light 32
Rope	V	Whistles
Rope Pulleys 132 Rope Tighteners 130		Window — Adjusters 126, 127
Toggle Switches 52 Tools, Hand 135 Towing -	Valve — Gasoline Lock off 102 Vapor-Proof Fixtures 33	Handle, Sliding 148 Lock
Hooks 116, 128 Lights 28 to 34 Trailer –	Ventilator – Cowl	Windows
Four-Way Connector . 48 Transom —	Gas Tank 106 Locker 74	Anchor Light 6, 7 Adjusters 126, 127
Drain Plugs       78         Eyes       117         Handles       119         Plates       122	Shell Type 72, 73 Transom 74, 75 Turbine 77	Keeper & Plate 127 Mounting Brackets 127 Pole Light for 10, 11 Wipers 128
Pole Lights 11 Stern Light 15, 16 Ventilators 74, 75	Ventilators 71 to 77	Wing Nuts 137 Wing Pumps 82 Wire —
Trays, Ash	W	Bowden
Trolling Pin       158         Truck Fixtures       13         Tube Flanges       107         Tubing, Grab Rail       125	Wall Lamps 41, 62 Wardrobe Hooks 149 Water —	Rope Thimbles 138
Turbine Ventilators	Faucets	Y
	Strainers 88, 103 Watertight — Cable Outlets 55 Connection Box 54	Yardarm Lights 13
U	Connections 54, 55 Dome Lights 61 Receptacles 54	Z
Universal Joints 96	Switches 54	Zincs 108, 109




		RESER	VED FOR		
NOTES	AND	NEW	<b>PRODUCTS</b>	TO	COME

The second secon		The second second	Sur Control of the Co
the second street	201	Very Fresh Hammer	GEO CONTROL OF THE CO
Consumer Consta		- spectrust	EA retained y
CST platf & region (CST) areals (CST)		Sec Ign.	
Sun graft Sun graft graft - suft Mer graft graft			AT AT A STREET AND
EST THE APPLICATION OF THE PARTY OF THE PART	8.4	form 3 Yests ersort sometrum	For the property of the proper
	acres (	Tables Tables Tables Tables	Across Code of the
	12 20	- Machania 	
- TO 100		History PH	36 constant



# PERKINS MARINE LAMP & DARDWARE GORP.

NO	RESERVED TES AND NEW PRO		
		No. in St.	



RESERVED FOR NOTES AND NEW PRODUCTS TO COME

# PERKI



1907

The Perko heritage dates back to 1907 when the late Frederick Perkins with his son, Louis, founded a small shop in Brooklyn, N. Y. to manufacture oil lanterns and navigational lights for the maritime industry. Soon the quality of their products became recognized and the company prospered to the point where it incorporated in 1917. During the decades to follow, the original Brooklyn shop was expanded many times to keep pace with the growing demand for the ever broadening Perko line. By 1960 further plant expansion was no longer feasible because of property limitations.

At this point the surviving Co-Founder, Louis Perkins, decided to move the entire operations to its present 105,000 square foot facility in Miami, Florida. He coordinated and supervised the monumental relocation and played a vital role in planning the highly efficient plant layout.

As a result of his vision and determination, all manufacturing facilities in the Miami plant are effectively arranged under one roof. Every step of production from the bronze and die cast foundry to final assembly and inspection is completely coordinated.

Before his passing in 1964, Louis E. Perkins devoted his efforts to making sure his new plant, the most modern in the industry, produced quality products worthy of the Perko name he founded.

1969

